

16 NATIONAL CHAMPIONSHIPS  $\,\,$  24 First team all-americans  $\,$  66 Postseason appearances  $\,$  36 Bowl victories  $\,$  26 Sec championships

# A GAME 10

# ALABAMA 📨 MISSISSIPPI STATE

## NOV. 11, 2017 / 6 P.M. CT / STARKVILLE, MISS. DAVIS WADE STADIUM (61,337)

### TV: ESPN

(Play-By-Play: Dave Pasch, Analyst: Greg McElroy, Sideline: Tom Luginbill)

### RADIO: CRIMSON TIDE SPORTS NETWORK

(Play-By-Play: Eli Gold, Analyst: Phil Savage, Sideline: Chris Stewart)

#### NATIONAL RADIO: ESPN

(Play-By-Play: Marc Kestecher, Analyst: Barrett Jones) National Broadcast on: Sirius: 80/XM: 80

## **CRIMSON TIDE**

### BULLDOGS

2017 Record/SEC Record:	7-2/3-2
CFP/AP/Amway Coaches Poll:	16/18/18
Head Coach:	.Dan Mullen
Record at MSU (Years):	. 67-44 (9th)
Career Record (Years):	. 67-44 (9th <mark>)</mark>

## **INSIDE THE SERIES**

Overall: 102nd Meeting (Alabama leads 81-17-3 (79-18-3 after vacations and forfeits))


In Starkville: Alabama leads, 18-4

Current Streak: Alabama, Won 9

Last Meeting: Nov. 12, 2017 (W, 51-3)

**Series Notes:** Alabama and Mississippi State will meet for the 102nd time on Saturday. The Crimson Tide leads the all-time series, 81-17-3 (79-18-3 after vacations and forfeits), and won last year's meeting, 51-3, in Tuscaloosa. The Tide has played more games against Mississippi State than any other opponent and the series, which began in 1896, is the fifth-oldest in UA history. Alabama has won the last nine meetings between the two schools, including a 31-6 win in the Tide's last visit to Starkville in 2015. Alabama head coach Nick Saban is 14-1 in his career against State, including a 9-1 mark at Alabama. Mississippi State head coach Dan Mullen is 0-8 all-time against the Crimson Tide.

## SOCIAL MEDIA:



Follow us on Twitter at @AlabamaFTBL

Follow **ALABAMA FOOTBALL** on the social media sites listed for up-to-date news, exclusive content and more.

# 2017 SCHEDULE

### 2/1/1 ALABAMA (9-0, 6-0 SEC)

S2	\$vs. 3/3 Florida State	ABC	W, 24-7
S9	FRESNO STATE	ESPN2	W, 41-10
<b>S16</b>	COLORADO STATE	ESPN2	W, 41-23
S23	*at RV/RV Vanderbilt	CBS	W, 59-0
<b>S</b> 30	*OLE MISS	ESPN	W, 66-3
07	*at RV/RV Texas A&M	ESPN	W, 27-19
014	*ARKANSAS	ESPN	W, 41-9
021	*TENNESSEE	CBS	W, 45-7
N4	*19/19/20 LSU	CBS	W, 24-10
N11	*at 16/18/18 Mississippi State	ESPN	6 p.m.
N18	MERCER	SECN	11 a.m.
N25	*at Auburn	TBD	TBA

#### 16/18/18 MISISSIPPI STATE (7-2, 3-2 SEC) -

SECN	W, 49-0
CBSSN	W, 57-21
ESPN	W, 37-7
ESPN	L, 3-31
ESPN	L, 10-49
SECN	W, 35-10
SECN	W, 45-7
ESPN	W, 35-14
SECN	W, 34-23
ESPN	6 p.m.
TBD	TBA
ESPN	6:30 p.m.
	CBSSN ESPN ESPN ESPN SECN SECN ESPN SECN ESPN TBD

\$ Mercedes-Benz Stadium - Atlanta, Ga.

\* Conference game

**BOLD** indicates home game

Rankings listed are College Football Playoff/AP/Coaches All times Central

**RANKINGS:** Alabama remains No. 1 in the Associated Press and Amway Coaches polls this week following its 24-10 win over LSU last Saturday. Mississippi State sits at No. 18 in both polls coming off a 34-23 win over UMass. The Crimson Tide was ranked second in last week's initial College Football Playoff rankings while the Bulldogs were tabbed 16th overall. The second set of CFP rankings will be released on Tuesday, Nov. 7.

**NEXT GAME:** Alabama will host Mercer of the Southern Conference on Senior Day at Bryant-Denny Stadium on Nov. 18. The matchup will be the final home game of the 2017 season. The Crimson Tide and the Bears have met twice, with Alabama coming away with a pair of 20-0 victories in Tuscaloosa in 1939 and 1940. Mercer is in its fifth season since reviving its football program in 2013. The school previously competed in football from 1892-1941 before discontinuing the sport from 1942-2012.



FOOTBALL

	C	rimson tide i	FOOTBALL ME	DIA SERVICES	;	
Monday	Tuesday	Wednesday	Thursday	Friday	Saturday	Sunday
MEDIA DAY Noon - Coach Saban 12:30 p.m Players 4:15 p.m Viewing	PRACTICE 1 p.m Players 3:40 p.m Viewing	SEC COACHES TELECONFERENCE 10:40 a.m. PRACTICE 3:40 p.m Viewing 6 p.m Coach Saban	NO MEDIA AVAILABILITY	NO MEDIA AVAILABILITY	MISSISSIPPI STATE 6 p.m. CT ESPN	OFF DAY

#### All times CT

#### MONDAY

**Noon** - Coach Saban Press Conference – Alabama head coach Nick Saban will be available to the media for his weekly press conference in the Naylor Stone Media Room in the Mal Moore Building at 12 p.m. Media unable to attend the press conference may view it live or access an archived version on <u>RollTide.com</u>. Selected players that have been requested 24 hours in advance will be available in the Naylor Stone Media Room following Coach Saban's press conference at 12:30 p.m. Player requests should be made by contacting Josh Maxson or Alex Thompson. Josh can be reached by e-mail (jmaxson@ia.ua.edu) or phone (205) 348-3631. Alex can be reached by e-mail (athompson@ia.ua.edu) or phone (205) 348-6084. Requests must be made no later than 5 p.m. CT on Sunday.

#### **MONDAY PRESS CONFERENCE SCHEDULE**

Noon - Coach Saban 12:30 p.m. - Selected -players

**3 p.m.** – Game notes and press conference quotes/video posted on RollTide.com.

**4 p.m.** – Practice at the Thomas-Drew Practice Fields (limited viewing period at beginning; no media availability following practice).

#### **TUESDAY**

1 p.m. – Selected players available in the Naylor Stone Media Room.

**3:40 p.m.** – Practice at the Thomas-Drew Practice Fields (limited viewing period at beginning).

#### WEDNESDAY

**10 a.m.-12:10 p.m.** – SEC Weekly Teleconference – Nick Saban (10:40-10:50 a.m.) - 1-877-381-5694 (Confidential). Contact SEC Office 1-205-458-3000 for weekly passcode to access the call.

**3:40 p.m.** – Practice at the Thomas-Drew Practice Fields (limited viewing period at beginning).

**6 p.m.** – Coach Saban available to the media following practice in the Naylor Stone Media Room.

#### THURSDAY

No media availability

#### FRIDAY

No media availability

#### **ON THE INTERNET**

**RollTide.com** – Alabama's official athletics website serves as a resource for in-depth information on current and historical Crimson Tide student-athletes, coaches and teams. The football page includes links to rosters, coaching staff, notes packages, practice reports and schedules as well as Tide TV and all of Alabama's rich football history and tradition.

**SECsportsmedia.com** – Media covering the Southeastern Conference have its own website to get the latest information on the league. Through the services of Sports Systems, Inc., the site has the latest updated standings, results, schedules, statistics, notes and PDF versions of all SEC releases and media guides. On the site, the SEC has a digital image platform that provides access to the SEC's latest photographs, images, logos and links to all of the SEC school media web sites and home pages.

**CRIMSON TIDE VIDEO FTP** – Links to download footage for broadcast television use only will be emailed when footage is made available. For questions or to be added to the list, please contact Christopher England by e-mail at cengland@ia.ua.edu.

**ALABAMA PLAYERS** – Interview requests for Alabama players should be made through Alex Thompson (athompson@ia.ua.edu). Player interviews are usually conducted at Monday's press conference beginning at 12:30 p.m. and before practice on Tuesday. All player requests for Monday's press conference need to be made by 5 p.m. on the Sunday before so that proper notice can be given to the players. Players are off limits for interviews beginning Thursday.

**GAME CREDENTIALS** – Media should apply for credentials at www.RollTide.com/ media. All credentials are held at media will call, which is located in the northwest corner of Bryant-Denny Stadium at Ticket Window 8, located next to Gate 3. The media will call window opens three hours prior to kickoff. Any questions can be directed to Roots Woodruff (rwoodruff@ia.ua.edu).

### ALABAMA ATHLETICS COMMUNICATIONS Phone: 205-348-6084 Fax: 205-348-8841

Assistant Athletics Director, Football Communications: Josh Maxson

Office: (205) 348-3631

e-mail: jmaxson@ia.ua.edu

Assistant Director of Athletics Communications: Todd Bell (Notes/Game Program) Phone: (972) 825-6686 e-mail: tbell@ia.ua.edu

Associate Athletics Director, Athletics Communications: Jessica Paré (Logistics/Credentials) Phone: (205) 394-5985 e-mail: ipare@ia.ua.edu

Assistant Director of Athletics Communications: Alex Thompson (Football Players) Phone: (440) 666-7615 e-mail: athompson@ia.ua.edu Director of Athletics Communications: Aaron Jordan (Football Stats) Phone: (205) 913-1979 e-mail: aiordan@ia.ua.edu

Associate Director of Athletics Communications: Roots Woodruff (Football Credentials) Phone: (205) 394-2758 e-mail: rwoodruff@ia.ua.edu Assistant Director of Athletics Communications: Nathan Sheehan Phone: (847) 846-9894 e-mail: nsheehan@ia.ua.edu

Athletics Communications Intern: Nia Barnes Phone: (205) 348-6084 e-mail: nbarnes@ia.ua.edu

Athletics Communications Intern: Zach Rhodes Phone: (205) 348-6084 e-mail: zrhodes@ia.ua.edu





DOMINANT ON BOTH SIDES OF THE BALL: Alabama enters Saturday's game with Mississippi State as the only team in the country ranked in the top 20 in scoring defense (first), scoring offense (ninth), rushing defense (second), rushing offense (ninth), total defense (second) and total offense (17th). The Crimson Tide is outscoring its opponents by a margin of 31.1 points per game (40.9-9.8), outrushing the opposition by 202.6 yards per game (278.4-75.8) and has a total offense advantage of 233.6 yards per game (477.4-243.8).

PLAYING FROM AHEAD: Alabama has trailed for a total of two minutes and 26 seconds in 540 minutes of play this season. The Tide trailed Florida State, 7-3, for 2:13 in the first quarter on Sept. 2 before Jalen Hurts hit Calvin Ridley with a 53-yard touchdown pass. UA also trailed Texas A&M, 3-0, for 13 seconds in the opening quarter on Oct. 7 before Damien Harris gave the Tide a 7-3 lead on a 75-yard touchdown run.

ROAD SUCCESS: Alabama has won 13 consecutive true road games dating back to a 23-17 loss at Ole Miss on Oct. 4, 2014. It is the second longest winning streak in true road games to Oklahoma's 15 straight. During the Tide's streak, it has two wins at Arkansas, Texas A&M, Tennessee and LSU. It has also won at Georgia, Mississippi State, Auburn, Ole Miss and Vanderbilt.

TIDE SENIORS RECORD 49th WIN: Alabama's win over LSU on Nov. 4 was the 49th for members of Alabama's senior class. The group boasts a four-year record of 49-4 (.925) and one national championship. The 49 wins is two shy of the NCAA record of 51 set by Alabama's 2016 senior class, which posted a 51-6 (.895) career record...

ALABAMA AS THE NATION'S NO. 1: Alabama has played 83 games as the nation's top-ranked team since the inception of the Associated Press Poll in 1936. In those games, the Crimson Tide boasts a 72-11 (.867) record. Those numbers are even more impressive when you look at the 11 seasons under the direction of head coach Nick Saban (2007-present). Since the ninth game of the 2008 season (125 games), Alabama has played 59 games while being ranked No. 1, posting a 53-6 (.898) record during that span.

CRIMSON TIDE NO. 3 ALL-TIME AT NO. 1: Alabama's No. 1 ranking in the Associated Press Top 25 this week marks the 100th week the Crimson Tide has topped the AP rankings since the poll's inception in 1936, which is No. 3 all-time in poll history. Only Ohio State (105) and Oklahoma (101) have made more appearances at No. 1 in the AP poll.

DECADE AT NO. 1: With Alabama's preseason No. 1 ranking, the Crimson Tide has now been ranked No. 1 in the Associated Press poll at least once each season since 2008. The 10-year streak is the longest in the history of the AP rankings. The previous long streak was seven seasons by Miami (Fla.) from 1986-92.

SABAN'S 60th GAME AS AP NO. 1: The matchup with Mississippi State on Saturday will be Nick Saban's 60th career game coaching Alabama as the Associated Press No. 1 team, the most games coached as No. 1 at one school. At 53-6 (.898), Saban has won more games coaching as the No. 1 team at one school than any other coach in college football history. Woody Hayes (Ohio State) and Bobby Bowden (Florida State) are tied for second with 40 wins apiece. Bowden was 40-5 at Florida State as No. 1 and Hayes went 40-6 with Ohio State.

## PRONUNCIATION GUIDE

1/20 Anthans AVEDETT	A
#28 Anthony AVERETT	A-vrett
#65 <b>DEONTE</b> Brown	dee-ON-tay
#48 <b>MEKHI</b> Brown	Muh-KI
#97 Joseph <b>BULOVAS</b>	Bull-uh-VUS
#5 SHYHEIM Carter	Shuh-HEEM
#7 <b>TREVON</b> Diggs	Tray-VON
#22 NAJEE Harris	NAH-gee
#63 J.C. HASSENAUER	HAAS-en-our
#84 Hale <b>HENTGES</b>	HEN-chess
#4 Jerry <b>JEUDY</b>	Judy
#81 Derek KIEF	Keef
#93 PHIDARIAN Mathis	fuh-DARIAN
#26 <b>KYRIQ</b> McDonald	Ky-REEK
#25 XAVIER McKinney	ZAVIER
#92 Andy PAPPANASTOS	Pap-uh-NASS-tis
#94 <b>DA'RON</b> Payne	Duh-RON
#72 Richie <b>PETITBON</b>	PETTY-bone
#71 Ross PIERSCHBACHER	PEERSCH-baker
#13 TUA TAGOVAILOA	TOO-uh Tongue-OH-vai-LO-uh
#14 DEIONTE Thompson	dee-ON-tay
#12 CHADARIUS Townsend	CHA-darius

## ALABAMA FOOTBALL

#### **QUICK FACTS** Location Tuscaloosa, Ala Enrollment April 12, 1831 Founded Conference Southeastern (West) Colors Crimson and White Nickname Crimson Tide President Dr. Stuart Bell

38,563

Greg Byrne

Dr. James King

#### **FOOTBALL HISTORY**

Faculty Athletics Representative

Athletic Director

First Season	1892
All-Time Record	887-327-43 (.723)
All-Time SEC Record	400-167-20 (.699)
National Championships	16
SEC Championships	26
First Team All-Americans	124 players, 143 times
First Team All-Conference	244 players, 326 times
Bowl Appearances	64
Bowl Victories	36

#### **COACHING STAFF**

Head Coach	Nick Saban
Alma Mater	Kent State, 1973
Collegiate Career Record (Years)	214-61-1 (22nd)
Alabama Record (Years)	123-19 (11th)
Offensive Coordinator	Brian Daboll
Alma Mater	Rochester, 1997
Defensive Coordinator	Jeremy Pruitt
Alma Mater	West Alabama, 1999

#### **TEAM INFORMATION**

2016 Overall Record	14-1
2016 SEC Record/Finish	8-0/First (West)
2016 Bowl	Chick-fil-A Peach Bowl (CFP Semifinal)
Bowl Result	Alabama 24, Washington 7
CFP National Championship	Clemson 35, Alabama 31
Final Ranking	No. 2 Associated Press
	No. 2 USA TODAY Coaches

#### 2017 SOUTHEASTERN CONFERENCE STANDINGS

#### **EASTERN DIVISION**

School	Overall	SEC
Georgia	9-0	6-0
South Carolina	6-3	4-3
Kentucky	6-3	3-3
Florida	3-5	3-4
Missouri	4-5	1-4
Tennessee	4-5	0-5
Vanderbilt	4-5	0-5

#### WESTERN DIVISION

School	Overall	SEC
Alabama	9-0	6-0
Auburn	7-2	5-1
Mississippi State	7-2	3-2
LSU	6-3	3-2
Texas A&M	5-4	3-3
Ole Miss	4-5	2-4
Arkansas	4-5	1-4





## PRESEASON HONORS

# Bradley Bozeman Outland Trophy Watch List Rimington Trophy Watch List Rashaan Evans

Second Team Preseason All-America (Phil Steele) Butkus Award Watch List Nagurski Trophy Watch List

#### Minkah Fitzpatrick

First Team Preseason All-America (Associated Press)
First Team Preseason All-America (Athlon)
First Team Preseason All-America (CBS Sports)
First Team Preseason All-America (Sporting News)
First Team Preseason All-America (Sports Illustrated)
First Team Preseason All-America (Phil Steele)
Bednarik Award Watch List
Paul Hornung Award Watch List
Lott IMPACT Trophy Watch List
Maxwell Award Watch List
Nagurski Trophy Watch List
Jim Thorpe Award Watch List
Walter Camp Player of the Year Watch List
AFCA Good Works Team Nominee
Wuerffel Trophy Watch List

#### Shaun Dion Hamilton

Fourth Team Preseason All-America (Athlon)
Butkus Award Watch List
Damien Harris
Doak Walker Award Watch List
Ronnie Harrison
Second Team Preseason All-America (Sporting News)
Second Team Preseason All-America (Phil Steele)
Third Team Preseason All-America (Athlon)
Nagurski Trophy Watch List
Jim Thorpe Award Watch List
Hale Hentges
Mackey Award Watch List
Jalen Hurts
Davey O'Brien National Quarterback Award Watch List
Maxwell Award Watch List
Walter Camp Player of the Year Watch List

#### Do'Pon Pouno

Da Kon Payne
Second Team Preseason All-America (CBS Sports)
Second Team Preseason All-America (Phil Steele)
Third Team Preseason All-America (Athlon)
Bednarik Award Watch List
Nagurski Trophy Watch List
Outland Trophy Watch List

#### **Calvin Ridley**

First Team Preseason All-America (Phil Steele)
First Team Preseason All-America (Sports Illustrated)
Second Team Preseason All-America (Associated Press)
Second Team Preseason All-America (Athlon)
Second Team Preseason All-America (CBS Sports)
Second Team Preseason All-America (Sporting News)
Biletnikoff Award Watch List
Maxwell Award Watch List
Walter Camp Player of the Year Watch List

#### **Bo Scarbrough**

Second Team Preseason All-America (Associated Press)
Second Team Preseason All-America (Sporting News)
Doak Walker Award Watch List
Maxwell Award Watch List
Walter Camp Player of the Year Watch List

#### JK Scott

Second Team Preseason All-America (Associated Press)
Second Team Preseason All-America (Athlon)
Second Team Preseason All-America (CBS Sports)
Second Team Preseason All-America (Phil Steele)
Second Team Preseason All-America (Sporting News)
First Team Preseason All-America (Sports Illustrated)
Ray Guy Award Watch List

#### Jonah Williams

PAGE 4

Second Team Preseason All-America (Associated Press)
Second Team Preseason All-America (Athlon)
Second Team Preseason All-America (CBS Sports)
Second Team Preseason All-America (Sporting News)
Third Team Preseason All-America (Phil Steele)
Outland Trophy Watch List

**SABAN LEADS IN WINS VS. TOP-5 TEAMS:** Alabama's 24-7 win over No. 3 Florida State on Sept. 2 was Nick Saban's 19th career victory against a team ranked in the top 5 of the Associated Press Top 25, the most in college football history. Saban's career winning percentage in those contests (.613) is also college football's best. Following Saban on the all-time victory list are Bobby Bowden (18/.378 winning percentage), Barry Switzer (15/.516), Woody Hayes (15/.516), Steve Spurrier (15/.429) and Lou Holtz (15/.419).

**BEATING THE BEST:** The Crimson Tide is 50-13 (.794) against the Associated Press Top 25, including a 27-7 (.794) mark against AP top-10 teams since the start of 2008. Alabama opened the 2017 season with a 24-7 win over then-No. 3 Florida State on Sept. 2 and posted a 24-10 over No. 19 LSU on Nov. 4. In 2016, the Tide faced 10 teams ranked in the AP poll, going 9-1 and outscoring those opponents by an average score of 38.0-17.3. Alabama finished 8-1 in 2015 against the AP Top 25 after going 5-2 in 2014, 3-2 in 2013 and 5-1 in 2012. The Tide held a 4-1 mark vs. top-25 teams in 2011 and went 5-3 in 2010.

**NON-OFFENSIVE TDS IN THE SABAN ERA:** Levi Wallace's 35-yard interception return for a touchdown against Ole Miss on Sept. 30 was Alabama's 60th non-offensive touchdown during the Nick Saban era and the first of 2017. Alabama totaled a single-season record 15 non-offensive scores in 2016. The 15 non-offensive touchdowns led the Football Bowl Subdivision and are the most in a season by an FBS team in the last 20 years. The Tide led the FBS with 123 points off turnovers in 2016 and scored at least one touchdown on defense or special teams in the first eight games of the season, including multiple non-offensive scores in the first three SEC road contests of 2016 (Ole Miss, Arkansas and Tennessee). Alabama scored a non-offensive touchdown in 10 consecutive games dating from to the CFP semifinal vs. Michigan State on Dec. 31, 2015, to the Texas A&M game on Oct. 22, 2016 and had 14 non-offensive touchdowns in that span – four interceptions, four punt returns, five fumble recoveries and a kickoff return.

#### Non-Offensive TDs in the Saban Era

Season	INT	FR	KOR	PR	BkPR	Totals
2017	1	_				1
2016	6	5	_	3	1	15
2015	4	_	1	4	1	10
2014		1	_	_		1
2013	3	_	1	2	1	7
2012	1	1	1			3
2011	3	_		1	1	5
2010	2	_	1		1	4
2009	2	1	_	1		4
2008	4	1	_	4		9
2007		_	_	1		1
TOTALS	26	9	4	16	5	60

**ALABAMA HAS MOST WINS SINCE 2008:** Dating back to the start of the 2008 season, Alabama has won 121 games, which is the most in the Football Bowl Subdivision. The Crimson Tide won 12 games in 2008, followed by a perfect 14-0 record in 2009, a 10-3 mark in 2010 and a 12-1 record in 2011. Alabama finished 13-1 in 2012, 11-2 in 2013, 12-2 in 2014, 14-1 in both 2015 and 2016, and is 9-0 this season. Ohio State and Boise State are second with 107 victories, Oklahoma is fourth with 101 while Clemson is fifth with 100.

#### Total Wins (since 2008)

Team		Wins	2008+09+10+11+12+13+14+15+16+17	
1.	ALABAMA	121	12+14+10+12+13+11+12+14+14+9	
2	Ohio State	107	10+11+12+6+12+12+14+12+11+7	
	Boise State	107	12+14+12+12+11+8+12+9+10+7	
4.	Oklahoma	101	12+8+12+10+10+11+8+11+11+8	
5.	Clemson	100	7+9+6+10+11+11+10+14+14+8	

## **COACHING ASSIGNMENTS**

Derrick Ansley - Defensive Backs	Booth
Burton Burns - Associate Head Coach/Running Backs	Booth
Brian Daboll - Offensive Coordinator/Quarterbacks	Sideline
Karl Dunbar - Defensive Line	Sideline
Brent Key - Offensive Line	Sideline
Michael Locksley - Co-Offensive Coordinator/Wide Receivers	Booth
Tosh Lupoi - Co-Defensive Coordinator/Outside Linebackers	Sideline
Joe Pannunzio - Special Teams Coordinator/Tight Ends	Sideline
Jeremy Pruitt - Defensive Coordinator/Inside Linebackers	Sideline





**ALWAYS IN THE HUNT:** Since the 2008 season, Alabama has played in 114 of 117 regular season games that have hadnational championship implications. Following the Crimson Tide's 24-21 loss to LSU during the 2010 calendar year, UA was essentially eliminated from a chance to keep itself in the national championship discussion. The final three games of that season mark the only three regular season contests without direct national championship implications over the last 10 seasons.

**TIDE TO FACE NINE BOWL TEAMS IN 2017:** Alabama's 2017 schedule includes nine bowl teams, tied for the third-most in the country. In addition to opening the season against Florida State, the remaining bowl teams on the Tide's schedule are Colorado State, Vanderbilt, Texas A&M, Arkansas, Tennessee, LSU, Mississippi State and Auburn. The nine teams combined for a 4-5 record in bowl play last season. Only Notre Dame and Syracuse (11 each), Duke, Ole Miss and South Carolina (10 each) meet more teams that appeared in the 2016 postseason.

**RETURNING SUCCESS:** The Crimson Tide returns 13 starters and 51 letterwinners from its 2016 squad that finished 14-1 as the SEC Champion and advanced to a second consecutive College Football Playoff National Championship Game. The 2017 team returns six starters apiece on both sides of the ball. The defensive unit is highlighted by a veteran secondary featuring starters Minkah Fitzpatrick, Ronnie Harrison, Anthony Averett and Tony Brown. Seniors Shaun Dion Hamilton and Rashaan Evans return to lead the linebacking corps while Da'Ron Payne stands out along the defensive front. Alabama's offense features second-year starter Jalen Hurts at quarterback with Calvin Ridley the leader among the wideouts. The Tide's standout backfield features veterans Damien Harris and Bo Scarbrough and will have an experienced offensive line unit to run behind that includes Bradley Bozeman, Ross Pierschbacher and Jonah Williams.

**TIDE AMONG LEADERS IN TRUE FRESHMEN DEBUTS:** Linebacker VanDarius Cowan became the 17th true freshman to see action for the Crimson Tide this season with his appearance against Tennessee on Oct. 21. The 17 first-year players to debut this season ranks as the fourth-most in the Football Bowl Subdivision. Illinois (22), LSU (20) and Texas A&M (18) are the only schools to play more true freshmen so far this season. Freshmen who have seen action for the Tide in addition to Cowan include: Christopher Allen (LB), Thomas Fletcher (SN), Najee Harris (RB), Kedrick James (TE), Jerry Jeudy (WR), Alex Leatherwood (OL), Xavier McKinney (DB), Dylan Moses (LB), LaBryan Ray (DL), Brian Robinson Jr. (RB), Henry Ruggs III (WR), DeVonta Smith (WR), Tua Tagovailoa (QB), Major Tennison (TE), Jedrick Wills Jr. (OL) and Daniel Wright (DB).

**LEADING THE WAY TO THE NFL:** Alabama has had more draft picks over the last nine drafts (65) than any other college in the nation. Twenty-two of those picks have been first-round selections and 37 have gone in the first two rounds. The list of 65 features four Super Bowl champions, nine Pro Bowl selections, six All-Pro members and one Offensive Rookie of the Year.

**NFL DRAFT:** The Crimson Tide saw 10 former UA players selected in the 2017 NFL Draft, including four firstround picks in Marlon Humphrey (No. 16, Baltimore Ravens), Jonathan Allen (No. 17, Washington Redskins), O.J. Howard (No. 19, Tampa Bay Buccaneers) and Reuben Foster (No. 31, San Francisco 49ers). Cam Robinson (No. 34, Jacksonville Jaguars) was next to go as the second pick of the draft's second round. Joining Robinson in the second round were Ryan Anderson (No. 49, Washington Redskins) and Dalvin Tomlinson (No. 55, New York Giants). The third round saw Tim Williams (No. 78, Baltimore Ravens) and ArDarius Stewart (No. 79, New York Jets) go in consecutive order, before Eddie Jackson's fourth-round selection (No. 112, Chicago Bears) rounded out the former Alabama players taken. The 10 selections was the most UA players taken in one draft under head coach Nick Saban and represented the most Alabama players selected in a seven-round draft in program history.

## OFF-THE-FIELD NOTES

**SCOTT A FINALIST FOR THE SENIOR CLASS AWARD:** Alabama senior punter JK Scott was selected as one of 10 finalists for the 2017 Senior CLASS Award it was announced Nov. 8. The Senior CLASS Award focuses on the total student-athlete and encourages students to use their platform in athletics to make a positive impact as leaders in their communities. In the classroom, Scott maintains a 3.12 grade point average in general business and is on pace to graduate in December after only three and a half years. He was selected to the SEC Academic Honor Roll each of the last two years and was tabbed to the league's First Year Academic Honor Roll as a freshman. Scott has ranked near the top of the Crimson Tide roster for hours worked in the community each of his first three years at UA. He spends extensive time working with the Fellowship of Christian Athletes, speaking at local schools and working with youth groups. The senior also participates each year in Alabama Athletics' Halloween Extravaganza, efforts with Project Angel Tree during the holiday season and has volunteered his time at local hospitals during the Tide's bowl trips during his career. The Senior CLASS Award winner will be announced during the football bowl season in early January.

FOOTBALL

## ALABAMA IN THE CFP RANKINGS

The College Football Playoff was introduced during the 2014 season with the first ever rankings being released on Oct. 28, 2014. The selection committee members meet weekly, in person, on Mondays and Tuesdays to produce rankings. The committee's rankings are announced on ESPN each Tuesday evening for the final six weeks of this season. The initial set of rankings for the 2017 campaign were released on Oct. 31, with the final rankings announced on Dec. 3.

#### COLLEGE FOOTBALL PLAYOFF TOP 25 (NOV. 7)

			Previous
Rank	Team	Record	Rank
1	Georgia	9-0	1
2	ALABAMA	9-0	2
3	Notre Dame	8-1	<b>2</b> 3 4 5 8 10
4	Clemson	8-1	4
5	Oklahoma	8-1	5
6	TCU	8-1	8
7	Miami (Fla.)	8-0	10
8	Wisconsin	9-0	9
9	Washington	8-1	12
10	AUBURN	7-2	14
11	USC	8-2	17
12	Michigan State	7-2	24
13	Ohio State	7-2	6
14	Penn State	7-2	7
15	Oklahoma State	7-2	11
16	MISSISSIPPI STATE	7-2	16
17	Virginia Tech	7-2	13
18	UCF	8-0	18
19	Washington State	8-2	25
20	lowa	6-3	-
21	lowa State	6-3	15
22	Memphis	8-1	23
23	N.C. State	6-3	20
24	LSU	6-3	19
25	Northwestern	6-3	-

2017 Opponents in BOLD

#### SABAN AMONG THE BEST

#### TOP WINNING PERCENTAGE (DIVISION I) BY ACTIVE COACHES (10+ YEARS)

Urban Meyer	Ohio State (16th)	172-31	.847
Chris Petersen	Washington (12th)	127-27	.825
NICK SABAN	ALABAMA (22ND)	219-61-1	.781
Mark Richt	Miami (17th)	162-55	.747
Gary Patterson	TCU (17th)	157-55	.741



## ALABAMA IN THE AP POLL

Alabama has been ranked in 769 of the 1,131 Associated Press college football polls since 1936, according to the AP Poll Archive. The Crimson Tide owns a 463-128-8 (.780) all-time record in games when ranked in the Associated Press college football poll, including a 105-16 (.868) mark under head coach Nick Saban. The Crimson Tide is also ranked in the AP poll for the 143rd consecutive week, topping its previous streak set in the mid 1990s when UA was ranked for 71 straight weeks under head coach Gene Stallings. Alabama has started six seasons at No. 1 (2017, 2016, 2013, 2010, 1978, 1966).

#### ASSOCIATED PRESS TOP 25 - WEEK 11 (NOV. 5)

				Previous
Rank	Team (FPV)	Record	Points	Rank
1	ALABAMA (56)	9-0	1,520	1
2	Georgia (5)	9-0	1,468	2
3	Notre Dame	8-1	1,357	2 5 6
4	Clemson	8-1	1,289	6
5	Oklahoma	8-1	1,258	8
6	Wisconsin	9-0	1,256	8 4 9
7	Miami (Fla.)	8-0	1,220	
8	TCU	8-1	1,087	10
9	Washington	8-1	1,061	12
10	AUBURN	7-2	875	16
11	Ohio State	7-2	781	3
12	Oklahoma State	7-2	766	11
13	Michigan State	7-2	760	24
14	UCF	8-0	736	15
15	USC	8-2	718	17
16	Penn State	7-2	717	7
17	Virginia Tech	7-2	537	13
18	MISSISSIPPI STATE	7-2	464	21
19	Washington State	8-2	420	25
20	Memphis	8-1	376	22
21	Michigan	7-2	184	-
22	USF	8-1	177	-
23	West Virginia	6-3	163	-
24	lowa State	6-3	155	14
25	lowa	6-3	147	-

**Others Receiving Votes: LSU 142**, N.C. State 101, Toledo 31, Stanford 22, Boise State 14, Arizona 14, Northwestern 6, Army 2, San Diego State 1.

2017 Opponents in BOLD

**ALABAMA DEGREES:** Alabama's success on the field over the past 10 seasons under Nick Saban has coincided with the Crimson Tide's success in the classroom. The 2017 squad features 12 players who already had degrees in hand going into the season opener with Florida State, which is tops among teams ranked in the Associated Press Preseason Top-25. The 12 Tide graduates are Anthony Averett, Bradley Bozeman, Tony Brown, Hunter Bryant, Bo Grant, Shaun Dion Hamilton, J.C. Hassenauer, Vohn Keith Jr., Derek Kief, Andy Pappanastos, Ross Pierschbacher and Levi Wallace. Over the previous nine seasons (2008-16) Alabama saw 116 degrees earned (graduate and undergraduate) by players who were still suiting up for the Crimson Tide after having graduated. Since the 2010 season, Alabama has seen an impressive 14 players earn a master's degree before stepping foot on the field for the final time. In 2016, the Crimson Tide tied for second among all bowl teams with a total of 22 players who earned their degrees prior to the start of postseason play. Three of the 22 earned their master's degrees during the 2016 campaign.

**GRADUATING WITH THE BEST:** The Alabama football team has not only been dominant on the field, but also in the classroom. The Crimson Tide is tied for sixth among Associated Press Preseason Top 25 teams for its graduation rate of 80 percent. Ahead of Alabama are only Stanford (99 percent), Virginia Tech (89 percent), Miami (Fla.) (86), Clemson (84) and South Florida (82). Florida and Penn State are tied with the Tide for sixth place. Alabama's percentage tied for fourth among Southeastern Conference football programs.

**ACADEMIC PROWESS:** The Tide has been a model of success on the football field, but the team has generated plenty of accolades in the classroom as well. Below are some of the academic highlights under Nick Saban.

- A total of 12 Crimson Tide players will take the field with their degrees in hand for the season opener with Florida State.
- Earned Graduation Success Rate (GSR) of 80 this year is tied for fourth among SEC football programs.
- In 2016, Alabama tied for second nationally with 22 graduates on its roster during postseason play. The Tide led the nation in graduates on its roster during postseason play in 2015 (29), 2014 (22) and 2013 (28).
- Alabama's last four national title football teams (2009, 2011, 2012, 2015) included 89 players who had earned their degrees prior to game time.
- The 2014 team was recognized as one of the nation's top academic programs, ranking third in the annual academic rankings of the top 25 college football teams produced by New America, a Washington D.C. think-tank.
- The 2011 BCS national championship team had 21 graduates playing in the bowl game, which was the second most in the country.
- That 2011 team led the SEC with 38 student-athletes being named to the SEC Academic Honor Roll.
- The 2009 BCS national championship team led the country with 11 graduates playing in the bowl game.
- In 2016-17, Alabama finished second in the number of football student-athletes being named to the SEC First-Year Academic Honor Roll with 11 honorees. Alabama topped that list in 2009, 2010 and 2011 and shared the top spot in the 2015-16 academic year

**CRIMSON TIDE IN THE COMMUNITY:** Last season, Alabama worked 400-plus hours of community service in Tuscaloosa and the surrounding areas. The team volunteered its time across numerous areas during the 2016 season including in schools, hospitals, with Habitat for Humanity and on campus.

**ALABAMA ATHLETICS AS A WHOLE:** The University of Alabama has built a total program, winning championships on the field and bringing home plenty of academic awards in the classroom.

- Since 2008, Crimson Tide athletics teams have won 10 national championships in five different sports and 23 SEC championships in seven different sports.
- Alabama claimed another SEC team title during the 2016-17 academic year with football winning its 26th championship.
- The overall cumulative grade-point average of UA student-athletes in 2016-17 was 3.25.
- Fourteen Crimson Tide teams had cumulative GPAs above 3.0 for 2016-17
- Seven UA teams posted cumulative GPAs above 3.5 for 2016-17.
- Alabama student-athletes earned SEC Academic Honor Roll recognition 372 times during the 2016-17 academic year. The Crimson Tide had 78, 65 and 127 student-athletes named to the SEC Fall, Winter and Spring Academic Honor Rolls and 102 named to the First-Year Academic Honor Roll.
- Since 2009-10, UA leads all NCAA Division I schools with 77 Academic All-America honors. Stanford is second over that span with 72, while Nebraska is third at 58.
- Since 2000, UA has produced 123 Academic All-America honorees, which is third nationally behind only Nebraska (142) and Notre Dame (129). Stanford (117) and Penn State (104) round out the top five.





**WUERFFEL TROPHY NOMINEE - MINKAH FITZPATRICK:** Minkah Fitzpatrick has been nominated for the 2017 Wuerffel Trophy. The Wuerffel Trophy is named after 1996 Heisman Trophy winner Danny Wuerffel of Florida and is presented to the college football player who best combines exemplary community service with academic and athletic achievement. Alabama's Barrett Jones was the 2010 recipient of the award. While at UA, Fitzpatrick has been a team leader in the community and on campus. He has given his time to several groups in his two years with the football program, including the YMCA, TAP, Inc. and the Fellowship of Christian Athletes, mentoring at-risk youth in the Tuscaloosa area. Most recently, he spent his spring break with a group of Alabama student-athletes as part of an FCA mission trip that did relief work in Costa Rica.

## **DEFENSIVE NOTES**

**RETURNING DEFENSE:** The 2017 Alabama defense includes six starters from a season ago. Those six return a combined career 462 total tackles, 33 tackles for loss, 10 sacks and 16 interceptions to this year's team. Of those returning starters, four come from the Tide secondary, including junior Minkah Fitzpatrick, who recorded 66 tackles, 5.5 tackles for loss, 1.5 sacks and six interceptions in 2016. Fitzpatrick holds the school record for career interception returns for touchdowns with four. Junior Ronnie Harrison leads all returnees with 85 total tackles from a season ago, while senior linebacker Shaun Dion Hamilton recorded 9.0 tackles for loss in 2016.

**EVANS, HAMILTON NAMED BUTKUS AWARD SEMIFINALISTS:** Alabama seniors Rashaan Evans and Shaun Dion Hamilton have been named semifinalists for the 2017 Dick Butkus Award, the Butkus Foundation announced Oct. 30. The two are among 15 linebackers from around the country named to the semifinalist list. Reuben Foster (2016), C.J. Mosley (2013), Rolando McClain (2009) and Derrick Thomas (1988) are Alabama's previous Butkus Award winners. Evans has collected 36 tackles on the season, and despite missing two games due to injury, is tied for the team lead with seven tackles for loss (-31 yards). He has also registered four sacks (-28 yards), five quarterback hurries, a pass breakup, a forced fumble and one fumble recovery. Hamilton is tied for second on the Crimson Tide in total tackles (40) and tied for third on the team in tackles for loss with 5.5 (-22 yards). He has added 2.5 sacks (-17 yards), two quarterback hurries, two pass breakup and one forced fumble to his senior numbers.

**FITZPATRICK NAMED BEDNARIK AND LOTT IMPACT AWARD SEMIFINALIST:** Alabama defensive back Minkah Fitzpatrick is one of 18 semifinalists for the Chuck Bednarik Award, the Maxwell Football Club announced Oct. 30, The junior is also one of nine semifinalists for the Lott IMPACT Award. Already regarded as one of the top defensive backs in the nation, Fitzpatrick is the Tide's fourth-leading tackler with 38 stops and has added 5.5 tackles for loss (-25 yards), 1.5 sacks (15 yards), five pass breakups, two quarterback hurries, one forced fumble and a blocked kick through nine games this season.

**FITZPATRICK AND WALLACE AMONG SEMIFINALISTS FOR THORPE AWARD:** Alabama junior Minkah Fitzpatrick and senior Levi Wallace have been named semifinalists for the 2017 Jim Thorpe Award, the Oklahoma Sports Hall of Fame announced Oct. 23. The two are among 13 defensive backs from around the country named to the semifinalist list. Antonio Langham previously won the award for Alabama in 1993 and is the Crimson Tide's lone Thorpe honoree to date. Fitzpatrick, who is also a semifinalist for the Maxwell Award and a Lott IMPACT Award quarterfinalist, was aslo a semifinalist for the Thorpe Award as a sophomore in 2016. A former walk-on, Wallace earned a scholarship last season and worked his way into the starting lineup in 2017. Wallace leads the team in pass breakups with 10 and is tied for the team lead in interceptions with three. The Tucson, Ariz., native has added 29 tackles, 4.5 tackles for loss (-22 yards), two sacks (-18 yards) and one quarterback hurry. Wallace's 13 passes defended leads the SEC (1.44 per game) and ranks No. 11 nationally.

**ALABAMA BOASTS THE NATION'S TOP DEFENSE:** Through nine games, Alabama is ranked in the top 10 in every significant defensive category in the FBS. The Crimson Tide leads the country in scoring defense (9.8) and pass efficiency defense (97.80) and is second in total defense (243.8 ypg) and rushing defense (75.8 ypg). The Tide also ranks ninth both in third-down conversion defense (28.3 percent) and pass yards allowed (168.0 ypg).

**TURNOVER STREAK STANDS AT 36 GAMES:** Junior Ronnie Harrison's first quarter interception against LSU on Nov. 4 extended Alabama's streak of games forcing at least one turnover to 36. The streak began in Alabama's 34-0 win over ULM on Sept. 26, 2015. During the current run, the Crimson Tide has forced 67 turnovers (45 interceptions, 22 fumbles) and returned 16 of those miscues for touchdowns. Alabama is 35-1 during this run. Alabama's last game without a forced turnover was a 43-37 loss to Ole Miss on Sept. 19, 2015.

**GETTING TO THE QUARTERBACK:** Over the first four games of 2017, Alabama recorded a total of 5.0 sacks for an average of 1.25 per game. Since then, the Crimson Tide has amassed 24.0 sacks, averaging out to 4.8 sacks per game over the five-game span.

FOOTBALL

## ALABAMA IN THE COACHES POLL

The Crimson Tide has enjoyed much success in the coaches rankings over the past half century. The United Press International debuted the coaches poll in 1950 and ran the poll through the 1990 season. USA TODAY has administered the poll for the past 27 seasons (1991-2017), and in 2014, Amway became the title sponsor. Alabama was ranked No. 1 in the 2010 preseason coaches' poll after starting out the 2009 preseason poll at No. 5. Alabama remained in the top five the entire season, reaching No. 1 after defeating Florida in the SEC Championship and holding the position to claim the national championship after defeating Texas in Pasadena. The Tide then claimed the No. 1 spot to close out the 2011, 2012 and 2015 seasons. The Tide has compiled five UPI (1961, 1964, 1973 & 1979) and five USA TODAY (1992, 2009, 2011, 2012 & 2015) coaches poll national titles.

#### AMWAY COACHES TOP 25 - WEEK 11 (NOV. 5)

				Previous
Rank	Team (FPV)	Record	Points	Rank
1	ALABAMA (64)	9-0	1,624	1
2	Georgia (1)	9-0	1,560	2
3	Wisconsin	9-0	1,392	4
4	Clemson	8-1	1,379	4 5 8 6
5	Notre Dame	8-1	1,367	8
6	Miami (Fla.)	8-0	1,326	6
7	Oklahoma	8-1	1,314	<u> </u>
8	Washington	8-1	1,154	11
9	TCU	8-1	1,143	12
10	AUBURN	7-2	900	15
11	Ohio State	7-2	881	3
12	UCF	8-0	854	14
13	Penn State	7-2	817	7
14	USC	8-2	778	17
15	Oklahoma State	7-2	764	10
16	Michigan State	7-2	609	26
17	Virginia Tech	7-2	555	13
18	<b>MISSISSIPPI STATE</b>	7-2	462	22
19	Memphis	8-1	457	21
20	Washington State	8-2	376	27
21	USF	8-1	306	23
22	Michigan	7-2	261	24
23	lowa Štate	6-3	150	16
24	N.C. State	6-3	149	19
25	LSU	6-3	136	20

**Others Receiving Votes:** West Virginia 120, Iowa 112, Stanford 58, Toledo 31, Boise State 29, Arizona 25, San Diego State 18, South Carolina 6, Northwestern 5, Troy 4, Army 3.

2017 Opponents in BOLD



### 2017 COACHING STAFF PLAYERS OF THE WEEK

The Alabama coaching staff recognizes players of the week after each game. Below is a game-by-game look at the winners.

#### FLORIDA STATE (ANNOUNCED SEPT. 4)

Offense	Damien Harris, Calvin Ridley
Defense	Shaun Dion Hamilton, Levi Wallace
Specialists	Keaton Anderson, Minkah Fitzpatrick, Thomas Fletcher,
	Domion Horris

#### FRESNO STATE (ANNOUNCED SEPT. 11)

Offense	Jalen Hurts, Matt Womack
Defense	Anthony Averett
Specialists	Keith Holcombe, Mack Wilson

#### **COLORADO STATE (ANNOUNCED SEPT. 18)**

Offense	Bradley Bozeman, Damien Harris, Jalen Hurts, Bo Scarbrough
Defense	Keith Holcombe, Da'Ron Payne, Levi Wallace
Specialists	Andy Pappanastos, JK Scott, Mack Wilson

#### **VANDERBILT (ANNOUNCED SEPT. 25)**

Offense	Travel Squad
Defense	Travel Squad
Specialists	Hootie Jones, Dylan Moses, Daniel Wright

#### **OLE MISS (ANNOUNCED OCT. 2)**

Offense	Hale Hentges, Josh Jacobs, Jerry Jeudy, Jonah Williams
Defense	Minkah Fitzpatrick, Anfernee Jennings, Levi Wallace
Specialists	Keith Holcombe, JK Scott, Mack Wilson

#### TEXAS A&M (ANNOUNCED OCT. 9)

Offense	Damien Harris
Defense	Minkah Fitzpatrick, Anfernee Jennings, Da'Ron Payne
Specialists	Minkah Fitzpatrick, Andy Pappanastos, Daniel Wright

#### **ARKANSAS (ANNOUNCED OCT. 16)**

Offense	Damien Harris, Calvin Ridley, Jonah Williams	
Defense	Rashaan Evans, Shaun Dion Hamilton, Ronnie Harrison	
Specialists	Josh Jacobs, Andy Pappanastos, JK Scott, Daniel Wright	
TENNESSEE (ANNOLINCED OCT 23)		

#### TENNESSEE (ANNOUNCED OCT. 23)

Offense	Hale Hentges, Ross Pierschbacher
Defense	Raekwon Davis, Levi Wallace
Specialists	Keith Holcombe, Hootie Jones, Deionte Thompson

#### LSU (ANNOUNCED NOV. 6)

Offense	Jalen Hurts, Irv Smith Jr.
Defense	Rashaan Evans, Ronnie Harrison, Da'Ron Payne
Specialists	Keaton Anderson, Thomas Fletcher, Keith Holcombe, JK Scott

#### **MISSISSIPPI STATE (ANNOUNCED NOV. 13)**

Offense Defense Specialists

#### **MERCER (ANNOUNCED NOV. 20)**

Offense Defense Specialists

#### AUBURN (ANNOUNCED NOV. 27)

Offense Defense Specialists **SEASON-HIGH SACKS FOR TIDE:** Alabama finished with a season-high six sacks against LSU on Nov. 4. Freshman Dylan Moses led the way with 1.5 and was followed by senior Rashaan Evans, sophomore Raekwon Davis and redshirt freshman Quinnen Williams, who finished 1.0 each. Juniors Ronnie Harrison, Da'Ron Payne and Minkah Fitzpatrick each added half a sack against the Tigers.

**DAVIS DOMINANT UP FRONT:** Defensive lineman Raekwon Davis recorded a career-high nine tackles in Alabama's 24-10 win over LSU on Nov. 4. The nine stops gives the Meridian, Miss., native 40 for the season, which ties him for second on the team in that category. Davis also leads the Tide in sacks with 6.5 (-30) and shares the UA lead in tackles for loss with 7.0 (-31 yards). The performance against the Tigers continues a hot streak that began with the Ole Miss game on Sept. 30 as Davis has recorded 27 tackles, 5.5 sacks and 5.5 tackles for loss over the last five games.

**HARD TO FIND THE END ZONE AGAINST THE TIDE:** Since the start of the 2009 season, no defense has allowed fewer touchdowns than the Crimson Tide. Alabama's defense has surrendered only 176 touchdowns over the last 120 games. That is 51 fewer than the second most in the nation (LSU with 227).

#### Fewest TDs Allowed since 2009

Team	Touchdowns	
1. ALABAMA	176	
2. LSU	227	
3. Florida	245	

**HOLDING OPPONENTS UNDER 200:** Tennessee's 108 yards in total offense on Oct. 21 marked the 46th time in the last 130 games under Nick Saban (since the start of the 2008 season) that the Crimson Tide defense has held the opposition to fewer than 200 yards of total offense. The 108 yards surrendered by the Tide against the Vols is the sixth-lowest total allowed by Alabama under Nick Saban. The total is also the third-lowest allowed against an SEC opponent in the Saban era, trailing only the 78 yards totaled by Vanderbilt on Sept. 23 this season and the 92 yards surrendered to LSU in the 2011 BCS National Championship Game on Jan. 9, 2012.

#### Fewest Total Yards Allowed under Nick Saban

Yards Allowed	Opponent	Date	
78	at Vanderbilt	Sept. 23, 2017	
84	Chattanooga	Nov. 21, 2009	
90	Kent State	Sept. 3, 2011	
92	ULM	Sept. 26, 2015	
92	LSU	Jan. 9, 2012	
108	Tennessee	Oct. 21, 2017	

**HOLDING OPPONENTS UNDER 300:** The Crimson Tide's defensive performance against Tennessee on Oct. 21 marked the 94th time in 146 games (64.4 percent) under head coach Nick Saban that the Tide has held an opponent to less than 300 yards of total offense. The Tide has now held six of its first nine opponents this season - Florida State (250), Fresno State (274), Vanderbilt (78), Ole Miss (253), Arkansas (227) and Tennessee (108) below 300. In 2016, Alabama limited its opponents to less than 300 yards 12 times.

**10 POINTS OR LESS:** Alabama's 24-10 win over LSU on Nov. 4 marked the 78th time under head coach Nick Saban that the Crimson Tide has held opponents to 10 points or less, the seventh time in nine games this season and the 22nd time in the last 39 games dating to the start of the 2015 season.

#### **Opponents Held to 10 Points or Less Under Nick Saban**

Year	10 Points or Less	Shutouts	
		Silutouts	
2017	7/9	1	
2016	9/15	2	
2015	6/15	2	
2014	7/14	2	
2013	9/13	3	
2012	7/14	4	
2011	9/13	3	
2010	8/13	0	
2009	7/14	1	
2008	7/14	2	
2007	2/13	0	



**TOUGH SLEDDING ON THE GROUND:** Alabama has allowed three rushing touchdowns this season and has permitted just 15 scores on the ground in its last 39 games dating to the start of the 2015 season. Alabama allowed only five rushing touchdowns in 2016 to lead the nation. In 2015, the Crimson Tide allowed just seven rushing touchdowns in 15 games, the second-lowest total in the country. The Tide leads the nation in allowing the fewest rushing touchdowns since the start of the 2005 season, surrendering only 84. Since head coach Nick Saban arrived in 2007, the Crimson Tide has allowed 71 rushing touchdowns. Ohio State is No. 2 in that category, giving up 113 since 2007, followed by lowa (127), TCU (133) and Utah (135).

**DEFENSIVE DOMINANCE:** Through nine games this season, Alabama leads the nation in scoring defense at 9.8 points per game and is second nationally in rushing defense at 75.8 yards allowed per game. Under head coach Nick Saban, Alabama's defense has finished in the top 10 nationally in rushing defense and scoring defense in each of the last nine seasons. During the current run, Alabama has led the nation in rushing defense four times (2016, 2015, 2012, 2011) and finished second twice (2009, 2008). The Tide has topped the nation in scoring defense three times (2016, 2012, 2011) and has held the opposition to less than two touchdowns per game in a season six of the last nine seasons (2016, 2013, 2012, 2011, 2010, 2009). No other FBS program has a current streak in both categories. Boston College has finished in the top 10 in rushing defense in each of the last three seasons. Ohio State, Michigan and Wisconsin have appeared in the top 10 in scoring defense in the previous two seasons.

Year	Rushing Defense Rank	Scoring Defense Rank
2017	2 (75.8 ypg)	1 (9.8 ppg)
2016	1 (63.9 ypg)	1 (13.0 ppg)
2015	1 (75.7 ypg)	3 (15.1 ppg)
2014	4 (102.4 ypg)	6 (18.4 ppg)
2013	7 (106.2 ypg)	4 (13.9 ppg)
2012	1 (76.36 ypg)	1 (10.93 ppg)
2011	1 (72.15 ypg)	1 (8.15 ppg)
2010	10 (110.15 ypg)	T-3 (13.54 ppg)
2009	2 (78.14 ypg)	2 (11.71 ppg)
2008	2 (74.14 ypg)	7 (14.29 ppg)

**3-AND-OUT:** The Alabama defense has totaled 50 three-and-outs in 2017 (5.56 per game) to rank fourth nationally through nine games. The Tide has forced a three-and-out on 44.6 percent of its defensive drives this season (50 of 112), which ranks No. 2 nationally behind Michigan (53.2).

#### 3-and-Outs

Average	Team (Total/Games)	Percentage of Drives
6.56	Michigan (59/9)	59-111 (53.2)
6.22	Indiana (56/9)	56-133 (42.1)
5.78	Northern Illinois (52/9)	52-133 (39.1)
5.56	ALABAMA (50/9)	50-112 (44.6)
5.56	Auburn (50/9)	50-114 (43.9)
5.56	Texas A&M (50/9)	50-124 (40.3)

**RUSHING DEFENSE:** Alabama has surrendered only 17 individual 100-yard rushing performances dating back to the 2005 season, a mark that is the lowest in the nation. Since head coach Nick Saban's arrival in 2007, the Tide has allowed 12 players to rush for more than 100 yards in a game: Ole Miss' Jordan Wilkins (101 on Sept. 30, 2017), Georgia's Nick Chubb (146 on Oct. 3, 2015), Ohio State's Ezekiel Elliott (230 on Jan. 1, 2015), Auburn's Tre Mason (164 on Nov. 30, 2013), Virginia Tech's Trey Edmunds (132 on Aug. 31, 2013), Georgia's Todd Gurley (122 yards on Dec. 1, 2012), LSU's Jeremy Hill (107 on Nov. 3, 2012), Georgia Southern's Dominique Swope (153 on Nov. 19, 2011), Tennessee's Tauren Poole (117 on Oct. 23, 2010), Ole Miss' BenJarvus Green-Ellis (131 on Oct. 13, 2007), Houston's Anthony Alridge (100 on Oct. 6, 2007) and Darren McFadden of Arkansas (195 on Sept. 15, 2007).

#### Fewest 100-Yard Rushers Allowed (FBS teams since 2005)

1.	ALABAMA	17
2.	Ohio State	28
3.	Boston College	32
4.	Boise State	41
5.	Penn State	47

**FITZPATRICK SECOND ON CAREER INTERCEPTION RETURN YARDS LIST:** Junior defensive back Minkah Fitzpatrick is in second place on the Alabama career interception return yards list. Fitzpatrick has 274 career return yards on nine total interceptions (30.4 ypr). Fitzpatrick already holds the career (4) and single-season (2) interception returns for touchdown records and longest interception return record (100 yards vs. Arkansas in 2016). Eddie Jackson (2013-16) is the UA career return yards leader with 303 yards on nine interceptions.

#### Alabama Career Interception Return Yards List

7110150							
Rank	Name	Years	Yards (Int.)				
1.	Eddie Jackson	2013-16	303 (9)				
2.	MINKAH FITZPATRICK	2015-present	274 (9)				
3.	Bobby Luna	1951-54	255 (11)				
4.	Harry Gilmer	1944-47	234 (16)				
5.	Antonio Langham	1990-93	229 (19)				

**ALABAMA STYMIES VOLUNTEER OFFENSE:** Alabama limited Tennessee to just 108 yards in total offense in the Crimson Tide's 45-7 win over the Volunteers on Oct. 21. The yardage total is the sixth-lowest allowed by the Tide in the 116-year history of the series and the fewest yards surrendered to the Vols by Alabama in the Nick Saban era. Tennessee's seven first downs marks the seventh time in the last 38 games - and the second time this season - that the Tide has held an opponent to fewer than 10 first downs.

EVANS SETS CAREER-HIGH IN TACKLES FOR LOSS IN ARKANSAS WIN:

Senior linebacker Rashaan Evans recorded a career-high 3.5 tackles for loss in the Crimson Tide's 41-9 win over Arkansas on Oct. 14. Evans' previous high was 2.0 against Clemson in the 2016 CFP National Championship Game. Evans also equaled his career quarterback sack high of two against the Razorbacks, which he also accomplished in the Clemson game.

## 2017 PRESEASON ALL-SEC TEAMS

COACHES First Team (9) Minkah Fitzpatrick Da'Shawn Hand Ronnie Harrison Jalen Hurts Da'Ron Payne Ross Pierschbacher Calvin Ridley JK Scott Jonah Williams Second Team (2) Rashaan Evans Bo Scarbrough

FOOTBALL

Third Team (4) Anthony Averett Bradley Bozeman Trevon Diggs Shaun Dion Hamilton

MEDIA First Team (10\*)

First Team (10\*) Rashaan Evans Minkah Fitzpatrick Da'Shawn Hand Ronnie Harrison Jalen Hurts Calvin Ridley Da'Ron Payne Ross Pierschbacher JK Scott Jonah Williams Second Team (3) Bradley Bozeman Shaun Dion Hamilton Bo Scarbrough Third Team (2) Anthony Averett Lester Cotton

\* 10 first-team selections is an SEC Media Day record

PAGE 9

WALLACE, RECORDS FIRST TOUCHDOWN AND MULTIPLE INTERCEPTION GAME VS. OLE MISS: Senior Levi Wallace helped Alabama get off to a fast start against Ole Miss on Sept. 30 when he returned his second career interception 35 yards for a touchdown in the first quarter of the Crimson Tide's 66-3 win. The Tucson, Ariz., native added his third career pick late in the third quarter and returned it 31 yards to set up another Alabama score. Wallace is the first UA player to record multiple interceptions in a game since Minkah Fitzpatrick had three at Arkansas on Oct. 8, 2016. His return for a score was the first since Ryan Anderson's 26-yard return against Washington in the College Football Playoff Semifinal at the Chick-fil-A Peach Bowl on Dec. 31, 2016.

**FITZPATRICK SETS CAREER HIGH IN TACKLES AGAINST THE REBELS:** Junior Minkah Fitzpatrick led Alabama in tackles with a career-high eight in the Crimson Tide's 66-3 win over Ole Miss on Sept. 30. Fitzpatrick's previous high was seven against ULM in 2015. Fitzpatrick also finished with a career-best 2.0 tackles for loss (-17 yards) and picked up his fourth career sack.

**DEFENSE THROTTLES VANDERBILT:** The Alabama defense turned in one of the most dominant performances in school history in the Crimson Tide's 59-0 win over Vanderbilt on Sept. 23. UA limited the Commodores to just 78 yards on 38 plays and held VU to just three first downs, which is the fewest allowed by an SEC team in the last 20 years. The three first downs equals the fourth-fewest surrendered by an Alabama defense and the fewest allowed since Mississippi State was held to three on Sept. 12, 1992. The 78 yards of offense is the fewest given up by the Tide under Nick Saban. The total is the eighth-lowest ever allowed by Alabama against an SEC opponent and the fourth-lowest UA has allowed in an SEC road game. The 'Dores' 38 plays is the fewest run against a Saban-coached Alabama defense, besting the previous low of 43 run by Florida Atlantic in a weather-shortened game in 2014 and Vanderbilt in 2011, and the third-fewest ever allowed by Alabama in an SEC game (33 - Arkansas, 1993; 36 - Mississippi State, 1940) and the fewest in an SEC road contest.

**HAMILTON CAREER-HIGH IN TACKLES FOR LOSS VS. FLORIDA STATE:** Senior linebacker Shaun Dion Hamilton finished with a career-high 3.5 tackles for loss vs. Florida State on Sept. 2. Hamilton's previous high was 2.0, which he had achieved three times in his career, most recently against Tennessee in 2016. The total is also the most by a Tide defender since Javier Arenas recorded 4.5 vs. the Vols in 2009.

HARRISON NAMED SEC CO-DEFENSIVE PLAYER OF THE WEEK FOR LSU PERFORMANCE: Alabama junior defensive back Ronnie Harrison was named Southeastern Conference co-Defensive Player of the Week for his performance in the Crimson Tide's 24-10 win over LSU on Nov. 4. Harrison was a force for the Alabama defense on Saturday, as he finished with six tackles, half a sack and half a tackle for loss for a Crimson Tide secondary that held the Tiger receiving corps in check to allow for a season-high six sacks by the Tide defense. His first quarter interception set up Alabama's second touchdown drive of the evening on the way to the win.

## WALLACE NAMED SEC CO-DEFENSIVE PLAYER OF THE WEEK FOR THE SECOND TIME THIS SEASON FOR PERFORMANCE AGAINST TENNESSEE:

Alabama senior defensive back Levi Wallace was named Southeastern Conference co-Defensive Player of the Week for the second time this season for his performance in the Crimson Tide's 45-7 win over Tennessee on Oct. 21. Wallace helped key another strong defensive performance for the Crimson Tide in the victory over Tennessee. The Tucson, Ariz., native finished with six tackles, including four solo stops, as the Tide held the Volunteers to just 108 total yards and no offensive points. Wallace also notched the first two sacks of his career (-18 yards) and a career-high three tackles for loss (-19) in addition to a quarterback hurry as UA limited the Vols to just 44 yards passing. Wallace earned his first career SEC Defensive Player of the Week award following UA's 66-3 win over Ole Miss on Sept. 30.

**PERFORMANCE AT TEXAS A&M EARNS FITZPATRICK MULTIPLE DEFENSIVE PLAYER OF THE WEEK HONORS:** Alabama defensive back Minkah Fitzpatrick's performance in the Crimson Tide's 27-19 win at Texas A&M on Oct. 7 earned the junior Chuck Bednarik Award, Bronko Nagurski and Lott IMPACT national defensive player of the week honors along with Southeastern Conference Defensive Player of the Week recognition. The SEC selection is the second conference defensive player of the week award – and third weekly conference honor overall – of Fitzpatrick's career. The Old Bridge, N.J., native lived up to his billing as one of the nation's most versatile defenders against the Aggies, lining up at safety, cornerback, nickel back and dime linebacker for the Crimson Tide. He accounted for five tackles, including three tackles for loss, one forced fumble, a pass breakup and a fourth quarter interception that thwarted an Aggie drive at the Tide one-yard line. Fitzpatrick also recovered a late Texas A&M onside kick attempt to seal the win. Alabama held the Aggies to 308 yards in total offense, 140 yards below their season average, and just 19 points, A&M's lowest output of the 2017 campaign.

WALLACE EARNS SEC DEFENSIVE PLAYER OF THE WEEK HONORS FOLLOWING OLE MISS VICTORY: Alabama senior defensive back Levi Wallace was named Southeastern Conference Defensive Player of the Week following his performance in UA's 66-3 win over Ole Miss on Sept. 30. The selection is the first of Wallace's career. The Tucson, Ariz., native sparked an impressive defensive showing by the Crimson Tide in its win over Ole Miss with two interceptions, including the first defensive touchdown of his career. His 35-yard first quarter interception return was the 60th non-offensive touchdown scored by Alabama during the Nick Saban era and the first in 2017. Thanks in part to Wallace's efforts Alabama allowed just 253 total yards to the Rebels.

**HAMILTON NAMED SEC DEFENSIVE PLAYER OF THE WEEK FOR FLORIDA STATE PERFORMANCE:** Alabama senior linebacker Shaun Dion Hamilton was named the Southeastern Conference Defensive Player of the Week following his performance against Florida State on Sept. 2. Hamilton led an Alabama defense that limited the third-ranked Seminoles to 250 yards in total offense in the top-ranked Tide's 24-7 win. The 'Noles' lone touchdown marked the 16th time in the last 31 games that the Crimson Tide limited an opponent to 10 points or less. The senior finished with a teamhigh eight tackles, a career-high 3.5 tackles for loss and one sack, as the Tide limited an FSU offense that averaged 202 yards rushing in 2016 to just 40 yards on the ground.

## **OFFENSIVE NOTES**

**HURTS NAMED DAVEY O'BRIEN AWARD SEMIFINALIST:** Alabama sophomore quarterback Jalen Hurts has been named a semifinalist for the 2017 Davey O'Brien Award, the Davey O'Brien Foundation announced Nov. 7. Hurts is among 16 quarterbacks from around the country named to the semifinalist list. The appearance among the semifinalists is the second of Hurts' career. He was also a candidate for the award as a freshman in 2016. The Houston, Texas, native already ranks among the top quarterbacks in Alabama history just 24 games into his career with the Tide. Hurts is the school record-holder in quarterback rushing touchdowns (20) and ranks No. 2 in quarterback career rushing (1,570 yards), third in career touchdown responsibility (53), sixth in career total offense (5,756 yards), seventh in career. This season Hurts has completed 106 of 175 passes for 1,406 yards and 10 touchdowns with just one interception. He is also the Tide's second-leading rusher with 616 yards and seven touchdowns on 98 carries.

**HURTS AMONG MAXWELL AWARD SEMIFINALISTS:** Quarterback Jalen Hurts is one of 18 semifinalists for the Maxwell Award, the Maxwell Football Club announced Oct. 30. Previous Alabama players who have been honored with the award include Derrick Henry (2015) and AJ McCarron (2013). A dynamic athlete who can hurt teams with his arm and his feet, Hurts became the first freshman quarterback to start under Nick Saban a season ago and led one of the most prolific offenses in UA history.





**TIDE TOPS THE SEC IN OFFENSE:** Through nine games in 2017, Alabama tops the Southeastern Conference in scoring offense (40.9 ppg) and ranks No. 2 in total offense (477.4) and rushing offense (278.4). Nationally, the Tide ranks ninth, 17th and ninth, respectively, in the three categories. In Southeastern Conference play only, the Tide leads the league in scoring (43.7 ppg) and total offense (507.3 ypg) and is No. 2 in rushing (298.2 ypg) through six conference contests.

**THIRD TIME OVER 600 YARDS IN 2017:** Alabama's 604 yards of total offense against Tennessee on Oct. 21 marked the 18th time in school history and the third time the Crimson Tide has surpassed 600 yards in a game this season. Alabama posted 677 yards of total offense against Vanderbilt on Sept. 23 and 613 total yards against Ole Miss on Sept. 30. Under Nick Saban, the Tide has recorded 11 600+-yard total offense games, including a single-season record four games in 2014.

**POINTS, POINTS:** Through nine games in 2017, Alabama has scored at least once in all 36 quarters of play and has scored at least one touchdown in 31 of 36 quarters this season. The Tide's season-high for points in a quarter is 24 in the third quarter of UA's 66-3 win over Ole Miss on Sept. 30. Alabama has also scored 21 points in a quarter three times this season - the first and third quarters at Vanderbilt on Sept. 23 and the first quarter against the Rebels. Alabama has scored in 41 consecutive quarters dating back to the third quarter against Washington in the 2016 College Football Playoff Semifinal at the Chick-fil-A Peach Bowl on Dec. 31, 2016

**SCORING STREAK CONTINUES:** Alabama's school record consecutive games scoring streak was extended to 222 games against LSU on Nov. 4 with Jalen Hurts' four-yard touchdown pass to Irv Smith Jr. on Alabama's second possession. The Crimson Tide was last held off the scoreboard in a 9-0 loss to Auburn on Nov. 18, 2000. Alabama has a 171-51 (.770) record over the course of the current streak.

**RUSHING TO SUCCESS:** Alabama rushed for 272 yards against Tennessee on Oct. 21 and is now 99-5 (.952) since the start of the 2008 season when rushing for at least 140 yards. The only losses were at Auburn in 2013, at Ole Miss and vs. Ohio State in 2014, against Ole Miss in 2015 and against Clemson in 2016. The Tide has topped the 140-yard mark 31 times in its last 38 games dating to the start of the 2015 season. UA rushed for 140 yards or more 10 times in 2015 and 13 times in 2016 and has done so in all eight games this season.

**BALL PROTECTION:** In the last 134 games dating to the start of the 2008 season, Alabama has turned the ball over only 151 times (83 fumbles, 68 interceptions) for 1.13 turnovers per game. Since 2009, the Tide has turned the ball over only 133 times in 119 games (1.11/game). That number since 2009 includes 54 interceptions in 3,089 attempts (1 INT every 57.2 attempts) by UA starting quarterbacks and 21 fumbles in 3,307 carries (one fumble every 157.5 carries) by the Tide's top two running backs.

**FAST STARTERS:** Alabama has now outscored its opponents 114-9 (12.7-1.0) in the first quarter and 204-29 (22.7) in the first half this season. The 204 first-half points surpasses the full-game season total of 25 other FBS teams. The 114 points in nine opening quarters is 26 points better than the 88 points surrendered by the Tide in 36 quarters this season. In SEC play this season, UA's scoring advantage is 78-6 in the first quarter and 142-9 in the first half.

**FOURTH DOWN EXECUTION:** Alabama is a perfect 11-for-11 on fourth down attempts this season after scoring two fourth-down touchdowns against Tennessee on Oct. 21. The Crimson Tide was 2-for-2 against Florida State, 1-for-1 against Fresno State, 2-for-2 at Vanderbilt, 3-for-3 against Ole Miss and 1-for-1 at Texas A&M.

**HARRIS FIFTH NATIONALLY IN YARDS PER CARRY:** Damien Harris is averaging an SEC-best 8.1 yards per carry to rank No. 5 nationally in that category. Harris also ranks fourth in the league and is tied for 20th nationally in rushing touchdowns with 10. The Madison, Ky., native has rushed for a team-high 730 yards on 90 attempts. In 36 career games, Harris has now run for 1,924 yards to rank No. 21 on the UA career rushing list. HARRIS NO. 2 ON UA CAREER YARDS PER CARRY LIST: Through 36 career games, junior running back Damien Harris is averaging 6.8 yards per carry, ties him for No. 2 all-time at Alabama with Eddie Lacy (2010-12) for backs with at least 200 career carries. Harris has rushed for 1,924 yards and 13 touchdowns on 282 career attempts. Wilbur Jackson (1971-73) is the UA career leader at 7.2 yards per carry (1,529 yards on 212 attempts).

#### Alabama Career Yards Per Rush List (minimum 200 carries)

Rank	Running Back	Years	Att./Yards	YPC
1.	Wilbur Jackson	1971-73	212/1,529	7.2
2.	DAMIEN HARRIS	2015-present	282/1,924	6.8
	Eddie Lacy	2010-12	355/2,402	6.8
4.	Tony Nathan	1975-78	310/1,997	6.4
5.	Dixie Howell	1933-34	238/1,508	6.3

**HARRIS RANKS AMONG THE SEC'S BEST:** Though he does not yet have enough career attempts to qualify for the SEC career yards per carry list (minimum 400 attempts), Damien Harris' 6.8 yards per carry average ranks with the conference career leaders when compared to similar points at the start of their respective college careers. Harris' current average over his first 282 career carries trails only Auburn's Bo Jackson, who averaged 7.2 yards over his first 285 collegiate attempts.

#### SEC Career Yards Per Rush Average (minimum 200/400 carries)

Rank	Running Back	School	Carries/200 Avg.	Carries/400 Avg.
1.	Bo Jackson	Auburn	285/7.2	650/6.6*
2.	<b>DAMIEN HARRIS</b>	Alabama	282/6.8	n/a
3.	Leonard Fournette	LSU	286/6.7	616/6.2
4.	Todd Gurley	Georgia	285/6.2	510/6.4
5.	Bobby Marlow	Alabama	294/6.2	480/6.3
*_ SEC	caroor rocord			

SEC career record

**HURTS NO. 2 ON UA QUARTERBACK CAREER RUSHING LIST:** Jalen Hurts' 44 rushing yards against LSU on Nov. 4 gives him 1,570 yards rushing for his career, which ranks No. 2 all-time for quarterbacks at Alabama. The sophomore is now averaging of 65.4 yards per game and 5.4 yards per carry in 24 career games. Harry Gilmer (1944-47) tops the chart with 2,025 yards. Hurts' total also ranks No. 27 on Alabama's all-time career rushing list.

#### Alabama Career Quarterback Rushing List

Thabanna Garoor adartorbaok haoning not					
Quarterback	Years	Games	Yards		
Harry Gilmer	1944-47	38	2,025		
JALEN HURTS	2016-present	24	1,570		
Dixie Howell	1933-34	18	1,508		
Walter Lewis	1980-83	44	1,433		
Steadman Shealy	1977-79	33	1,395		
	Quarterback           Harry Gilmer           JALEN HURTS           Dixie Howell           Walter Lewis	QuarterbackYearsHarry Gilmer1944-47JALEN HURTS2016-presentDixie Howell1933-34Walter Lewis1980-83	Quarterback         Years         Games           Harry Gilmer         1944-47         38           JALEN HURTS         2016-present         24           Dixie Howell         1933-34         18           Walter Lewis         1980-83         44		

#### HURTS SETS UA QUARTERBACK CAREER RUSHING TOUCHDOWN HIGH: Based

on records dating to 1944, Jalen Hurts' 20 career rushing touchdowns is a new Alabama career high for quarterbacks, breaking the previous career best of 19 established by Harry Gilmer from 1944-47.

#### Alabama Career Quarterback Rushing Touchdown List

Rank	Quarterback	Years	Games	Touchdowns
1	JALEN HURTS	2016-present	24	20
2.	Harry Gilmer	1944-47	38	19
3.	Steadman Shealy	1977-79	33	17
	Ed Salem	1948-50	32	17
5.	Richard Todd	1973-75	33	16
	Terry Davis	1970-72	33	16

**HURTS' CLIMBING SINGLE-SEASON OB RUSHING LIST AGAIN:** Jalen Hurts has rushed for 616 yards through nine games this season to move into third place on the UA single-season quarterback rushing list. Hurts already holds the school record after rushing for 954 yards as a freshman in 2016. That performance broke Steadman's Shealy's 37-year-old school record of 791 yards, set in 1979.

#### Alabama Single-Season Quarterback Rushing List

Rank	Quarterback	Season	Yards
1.	Jalen Hurts	2016	954
2.	Steadman Shealy	1979	791
3	JALEN HURTS	2017	616
4.	Walter Lewis	1982	572
5.	Tyler Watts	2001	564

**HURTS' CAREER TOUCHDOWN RESPONSIBILITY:** Jalen Hurts' two touchdowns (one passing, one rushing) against LSU on Nov. 4 moved the sophomore into third place on the Alabama career touchdown responsibility list with 53. John Parker Wilson (2005-08) is second with 58 in 45 games. AJ McCarron (2010-13) is the UA career leader with 80 in 53 games. Hurts has thrown 33 career touchdown passes and rushed for 20 career scores.

#### Alabama Career Touchdown Responsibility List

Rank	Name	Years	Games	Touchdowns
1.	AJ McCarron	2010-13	53	80
2.	John Parker Wilson	2005-08	45	58
3.	JALEN HURTS	2016-present	24	53
4.	Harry Gilmer	1944-47	38	52
5.	Shaun Alexander	1996-99	42	50

**HURTS NOW 10th ON UA CAREER PASSING YARDS LIST:** With 183 passing yards against LSU on Nov. 4, Jalen Hurts moved into 10th place on the Alabama career passing yards list with 4,186 yards in 24 career games. Walter Lewis (1980-83) is ninth with 4,257 yards. AJ McCarron (2010-13) is the UA career leader with 9,019 yards.

#### **Alabama Career Passing Yards List**

mubu	ina oaroor raconig re			
Rank	Name	Years	Games	Yards
1.	AJ McCarron	2010-13	53	9,019
2.	John Parker Wilson	2005-08	45	7,924
3.	Brodie Croyle	2002-05	39	6,382
4.	Andrew Zow	1998-2001	38	5,983
5.	Greg McElroy	2007-10	35	5,691
6.	Jay Barker	1991-94	42	5,689
7.	Scott Hunter	1968-70	31	4,899
8.	Freddie Kitchens	1993-97	36	4,668
9.	Walter Lewis	1980-83	44	4,257
10.	JALEN HURTS	2016-present	24	4,186

**HURTS SEVENTH ON UA CAREER TOUCHDOWN PASSES LIST:** Jalen Hurts' four-yard touchdown pass to Irv Smith Jr. against LSU on Nov. 4 was the 33rd scoring toss of the sophomore's 24-game career, the seventh-most in Alabama history. Mike Shula (1983-86) and Andrew Zow (1998-2001) are tied for fifth with 35. AJ McCarron is Alabama's career leader with 77 touchdown passes from 2010-13.

#### **Alabama Career Touchdown Passes**

Rank	Name	Years	Games	Touchdowns
1.	AJ McCarron	2010-13	53	77
2.	John Parker Wilson	2005-08	45	47
3.	Brodie Croyle	2002-05	39	41
4.	Greg McElroy	2007-10	35	39
5.	Andrew Zow	1998-2001	38	35
	Mike Shula	1983-86	32	35
7.	JALEN HURTS	2016-present	24	33
8.	Freddie Kitchens	1993-97	36	30
	Jeff Rutledge	1975-78	44	30
	Blake Sims	2011-14	37	30

**HURTS NOW SIXTH ON UA CAREER TOTAL OFFENSE LIST:** With 227 yards of total offense against LSU on Nov. 4, quarterback Jalen Hurts now has 5,756 total offensive yards in his 24-game career to move into sixth place on the school career total offense list. Greg McElroy is fifth with 5,762 yards in 35 games. Hurts is averaging 239.8 yards in total offense per contest for his career.

#### Alabama Career Total Offense List

Rank	Name	Years	Games	Yards
1.	AJ McCarron	2010-13	53	8,969
2.	John Parker Wilson	2005-08	45	8,099
3.	Brodie Croyle	2002-05	39	6,205
4.	Andrew Zow	1998-2001	38	5,958
5.	Greg McElroy	2007-10	35	5,762
6.	JALEN HURTS	2016-present	24	5,756
7.	Walter Lewis	1980-83	44	5,690
8.	Jay Barker	1991-94	42	5,409
9.	Scott Hunter	1968-70	31	4,785
10.	Tyler Watts	1999-2002	32	4,668

**HURTS OVER THE CENTURY MARK ON THE GROUND AGAINST OLE MISS:** Alabama sophomore quarterback Jalen Hurts rushed for 101 yards on 10 carries against Ole Miss on Sept. 29, his third game with 100+ yards this season and the seventh 100yard rushing game of his career. Hurts rushed for a career-high 154 yards on 10 carries against Fresno State on Sept. 9 and 103 yards on 11 carries against Colorado State on Sept. 16. In his two career appearances against Ole Miss, the Houston, Texas, native has rushed for 247 yards on 28 carries (8.82 ypr) with one touchdown.

**HURTS' CAREER LONG TOUCHDOWN PASS:** Jalen Hurts' first quarter 78-yard touchdown pass to junior Calvin Ridley against Colorado State on Sept. 16 is a new career long pass for the sophomore signal-caller. Hurts' previous career long pass (and touchdown pass) was 71 yards to ArDarius Stewart vs. USC on Sept. 3, 2016.

**HURTS CAREER HIGH IN RUSHING YARDS:** Quarterback Jalen Hurts' 154 yards rushing against Fresno State on Sept. 9 is a new career high and ranks No. 5 all-time at Alabama for rushing yards by a quarterback in a single game. Hurts' previous best was 146 yards at Ole Miss in 2016.

#### Top Quarterback Rushing Performances in Alabama History

······································					
Date	Quarterback/Opponent	Yards			
Nov. 3, 1945	Harry Gilmer at Kentucky	216			
Nov. 3, 1979	Steadman Shealy vs. Mississippi State	190			
Sept. 29, 2001	Tyler Watts at South Carolina	162			
Oct. 23, 1982	Walter Lewis vs. Cincinnati	156			
Sept. 9, 2017	JALEN HURTS vs. Fresno State	154			

**RIDLEY FOURTH IN CAREER RECEIVING YARDS AT UA:** Calvin Ridley's 584 receiving yards on 44 catches through nine games this season gives the junior 2,398 yards for his career, which ranks No. 4 all-time at Alabama. Julio Jones is third with 2,653 yards while D.J. Hall ranks No. 2 with 2,923 yards. Amari Cooper (2012-14) is Alabama's all-time leader with 3,463 yards.

#### Alabama Career Receiving Yards List

Rank	Name	Years	Yards
1.	Amari Cooper	2012-14	3,463
2.	D.J. Hall	2004-07	2,923
3.	Julio Jones	2008-10	2,653
4.	CALVIN RIDLEY	2015-present	2,398
5.	Ozzie Newsome	1974-77	2,070





**RIDLEY NOW NO. 2 ON ALABAMA CAREER RECEPTIONS LIST:** With three receptions against LSU on Nov. 4, Calvin Ridley is remains No. 2 on the UA career receptions list with 205 catches. Amari Cooper is the Alabama leader with 228 from 2012-14.

#### **Alabama Career Receptions List**

Rank	Name	Years	Receptions
1.	Amari Cooper	2012-14	228
2.	CALVIN RIDLEY	2015-present	205
3.	D.J. Hall	2004-07	194
4.	Julio Jones	2008-10	179
5.	Freddie Milons	1998-2001	152

**RIDLEY TIED FOR FIFTH IN CAREER TOUCHDOWN RECEPTIONS:** Calvin Ridley's 78-yard, first-quarter touchdown catch against Colorado State on Sept. 16 was his second of the season and 16th of his career. The catch moved Ridley into a tie with Ozzie Newsome (1974-77) for fourth on the Alabama career touchdown receptions list. Amari Cooper is Alabama's career leader with 31 from 2012-14

#### **Alabama Career Touchdown Receptions List**

Rank	Name	Years	Touchdowns
1.	Amari Cooper	2012-14	31
2.	Dennis Homan	1965-67	18
3.	D.J. Hall	2004-07	17
4.	Ozzie Newsome	1974-77	16
	CALVIN RIDLEY	2015-present	16

**RIDLEY THIRD ON NCAA ACTIVE GAMES WITH A RECEPTION LIST:** Calvin Ridley has at least one reception in all 39 games of his Alabama career and ranks No. 3 in consecutive games with a reception among active players in the Football Bowl Subdivision. Iowa State's Allen Lazard is the active leader with a streak of 44 games. The FBS record for most games with a reception is 54 by Bryan Anderson of Central Michigan from 2006-09.

#### NCAA Consecutive Games w/Reception- Active Streak

Rank	Name	School	Games
1.	Allen Lazard	Iowa State	44
2.	James Washington	Oklahoma State	41
3.	CALVIN RIDLEY	ALABAMA	39*
* 1	1 1 1 1 1 1 1 1 1 1 1 1 1 1 1 1 1 1 1	C 1 1	

\*- has at least one reception in every game of his career at UA

**SCARBROUGH'S FIFTH TWO-TOUCHDOWN GAME:** Junior Bo Scarbrough's two one-yard touchdown plunges in the first half against Tennessee on Oct. 21 marked the fifth time the Northport, Ala., native has rushed for two or more scores in a game in his career and the second time this season. Scarbrough also tallied two against Vanderbilt on Sept. 23.

**FIRST PLAY SCORE:** Alabama scored on its first play from scrimmage for the fifth time in the Nick Saban era against Arkansas on Oct. 14 when Damien Harris found the end zone on a 75-yard touchdown run to open the game. Previous first-play scorers for the Tide under Saban were Amari Cooper on an 80-yard pass from Blake Sims at Tennessee on Oct. 25, 2014; Kenyan Drake on an 87-yard touchdown pass from Sims against Florida on Sept. 20, 2014; Mark Ingram on a 48-yard touchdown run at Duke on Sept. 18, 2010 and Terry Grant on a 47-yard run against Western Carolina in Saban's first game at Alabama on Sept. 1, 2007. The touchdown runs by Harris, Ingram and Grant all occurred on the first play of the game. Cooper and Drake's scores were on the first play of Alabama's first possession in each game.

**HARRIS OVER 100 YARDS FOR THIRD TIME IN FOUR GAMES:** With 125 yards rushing on nine attempts against Arkansas on Oct. 14, junior Damien Harris has surpassed the 100-yard mark for the third time this season and the seventh time in his career. The Madison, Ky., native had a career-high 151 yards on 12 carries against Vanderbilt on Sept. 23 and finished with 124 yards on 14 attempts at Texas A&M on Oct. 7. Harris has now rushed for 625 yards and nine touchdowns on 68 carries this season and is averaging 9.2 yards per attempt.

**HARRIS EQUALS WEEK-OLD CAREER-LONG TOUCHDOWN RUN:** Junior Damien Harris' 75-yard touchdown run on the first play from scrimmage against Arkansas on Oct. 14 equals his previous career-long run set in Alabama's 27-19 win at Texas A&M on Oct. 7. His previous career-long prior to his scamper against the Aggies was 61 yards at Vanderbilt on Sept. 23 this season.

**11 PLAYERS SCORE IN WIN OVER OLE MISS:** Alabama had 11 different players put up points in the Crimson Tide's 66-3 win over Ole Miss on Sept. 30. The Tide got touchdowns from senior Levi Wallace, juniors Bo Scarbrough, Hale Hentges and Ronnie Clark, sophomores Josh Jacobs and Jalen Hurts and freshmen Najee Harris, Tua Tagovailoa and Henry Ruggs III. In addition, senior JK Scott connected on a 48-yard field goal, and senior Andy Pappanastos was 9-for-9 in PATs.

**MOST POINTS SINCE 1979:** Alabama's 66 points scored in its 66-3 win over Ole Miss on Sept. 30 marked the highest point total for the Crimson Tide since it won by the same score at Vanderbilt on Sept. 29, 1979. The victory was also the 28th game in Alabama history scoring 60 points or more and the first 60-point game for the Tide since a 63-7 win over Georgia State on Nov. 18, 2010 at Bryant-Denny Stadium. Alabama last scored 60 points in an SEC contest in a 62-27 win over Ole Miss on Oct. 7, 1989, in Jackson, Miss.

**ALABAMA'S 66 POINTS TIES FOR SECOND MOST IN AN SEC GAME:** Alabama's 66 points against Ole Miss on Sept. 30 is tied for second in program history for points scored in a Southeastern Conference game. The UA record for an SEC game is 71 points in a 71-0 win at Vanderbilt on Nov. 17, 1945.

**FIFTY POINTS IN CONSECUTIVE GAMES:** Alabama's 66-3 win over Ole Miss on Sept. 30 gave the Crimson Tide consecutive games with 50+ points for the first time since 1991 when the Tide defeated Chattanooga, 53-7, on Oct. 5 at Legion Field and Tulane, 62-0, on Oct. 12 at Bryant-Denny Stadium. The Ole Miss and Vanderbilt victories also marks the first time Alabama has scored more than 50 points in consecutive SEC games since defeating Kentucky, 60-19, and Vanderbilt, 71-0, on Nov. 3 and Nov. 17, 1945. Both of those contests were on the road. Alabama last defeated consecutive opponents by 50+ points in 1945 when the Tide downed Howard (now Samford), 63-7, and Millsaps, 55-0, on Oct. 7 and Oct. 14.

**CONSECUTIVE GAMES WITH 600+ YARDS FOR THE FIRST TIME:** Alabama's 677 yards of total offense aganist Vanderbilt on Sept. 23 and 613 total yards against Ole Miss on Sept. 30 marks the first time in UA history that the Crimson Tide has surpassed the 600-yard mark in back-to-back games.

**TIDE OFFENSE HAS RECORD-SETTING PERFORMANCE AT VANDERBILT:** Alabama's 59-0 win at Vanderbilt on Sept. 23 was a record-breaking day for the Crimson Tide offense. The Tide's 677 yards in total offense is the most ever recorded by UA against an SEC opponent and trails only the 833 yards accumulated by Alabama against Virginia Tech in a 77-6 win in 1973. The total offense differential with the Commodores (677-78) is the largest in a single game for UA. The 38 first downs is also a school record and ties for third-most in SEC history. Alabama's 496 rushing yards is the most by a Tide team under Nick Saban, the sixth-most in school history and fourth-best total against an SEC opponent. The 93 plays run (66 rush/27 pass) ties for No. 5 all-time in school annals.

**HARRIS' CAREER DAY AGAINST THE COMMODORES:** Junior Damien Harris recorded career highs in rushing yards (151) and rushing touchdowns (3) and rushed for a then-career long touchdown run (61 yards) against Vanderbilt on Sept. 23. Harris' previous single-game rushing high was 144 yards at Ole Miss on Sept. 17, 2016. The performance against the Commodores was also Harris' fifth career 100-yard rushing game and his first of the 2017 season.





**WILLIAMS NAMED SEC OFFENSIVE LINEMAN OF THE WEEK FOR ARKANSAS PERFORMANCE:** Alabama sophomore offensive lineman Jonah Williams was named Southeastern Conference Offensive Lineman of the Week for his performance in UA's 41-9 win over Arkansas on Oct. 14. The selection is the second conference offensive lineman of the week award – and third weekly conference honor overall – of Williams' career. Williams anchored an offensive front that cleared a path for 308 rushing yards and 496 yards of total offense in a 41-9 victory over the Razorbacks. He graded out at a team-high 92 percent in 56 snaps at left tackle and did not miss an assignment. Williams added four knockdown blocks and did no surrender a sack or quarterback hurry. Alabama averaged 7.2 yards per rush in the game and 7.8 yards per snap while the offense finished with 23 first downs. Williams was previously honored as the league's offensive lineman of the following the Tennessee game in 2016 and was named SEC Freshman of the Week for his performance against USC in his collegiate debut in 2016..

HARRIS AND PIERSCHBACHER EARN SEC WEEKLY HONORS FOLLOWING

**VANDERBILT WIN:** Alabama junior running back Damien Harris and redshirt junior left guard Ross Pierschbacher were named Southeastern Conference Players of the Week for their performances in Alabama's 59-0 win over Vanderbilt on Sept. 23. Harris was chosen on offense, while Pierschbacher was selected as the league's top offensive lineman. Harris finished his day in Nashville setting new career-best marks in rushing yards (151) and touchdowns (3), all coming on only 12 carries. The junior averaged 12.6 yards per carry, as he led an Alabama rushing attack that compiled 496 rushing yards in the win. Pierschbacher played a key role along the offensive front, opening up holes and picking up key blocks to help the Crimson Tide offense amass nearly 700 yards of total offense. The Tide was able to rack up 496 yards on the ground and 181 yards through the air in what would finish as the second-most offensive yards in a single game in Alabama history at 677. The Cedar Falls, Iowa, native did not allow a sack and played a penalty-free game in the victory on his way to the league honors.

**WOMACK NAMED SEC OFFENSIVE LINEMAN OF THE WEEK FOR FRESNO STATE PERFORMANCE:** Alabama redshirt sophomore offensive tackle Matt Womack was named the Southeastern Conference Offensive Lineman of the Week following his performance against Fresno State on Sept. 9. The conference award is the first of Womack's career. Womack did not allow a sack or quarterback hurry and played a penalty-free game in the Tide's 41-10 win over the Bulldogs. He graded out at 90 percent and recorded three knockdown blocks against Bulldog defenders. The Hernando, Miss., native helped open holes for an Alabama running game that finished with 305 rushing yards and three touchdowns. Quarterback Jalen Hurts recorded his fourth career 100-yard rushing game with a career-high 154 yards and freshman Najee Harris added 70 yards on 13 carries to pace the running backs.

## SPECIAL TEAMS NOTES

**LSU PERFORMANCE EARNS SCOTT SEC AND NATIONAL HONORS:** Alabama senior punter JK Scott earned SEC Special Teams Player of the Week and Ray Guy Award Punter of the Week honors for performance against LSU on Nov. 4. The Denver, Colo., native averaged 51.6 yards per attempt against the Tigers and pinned LSU on or inside its 20-yard line with six of his eight boots to help the Tide to a 24-10 win over the Tigers. The SEC selection is the fourth for Scott in his career.

**SCOTT FLIPS THE FIELD AGAINST LSU:** Punter JK Scott was a field position weapon in Alabama's 24-10 win over LSU on Nov. 4. The senior booted eight punts for 413 yards (51.6 yards per attempt), including five of 50 yards or more, and dropped six of his kicks on or inside the LSU 20-yard line with five fair catches and two punts downed by the Tide coverage unit. Through nine games this season, The Denver, Colo., native is averaging 42.5 yards per punt with a long of 59 yards and has placed 62.5 percent of his kicks inside the 20.

**SCOTT AMONG THE NATION'S BEST:** Senior JK Scott is again a candidate for the Ray Guy Award, presented annually to the nation's top punter. So far this season, Scott has only been asked to punt 32 times and is averaging 42.5 yards per kick. He has placed 62.5 percent of his kicks inside the 20 (20 of 32), which ranks No. 3 nationally. He has a fair catch percentage of 59.38 (19 of 32), which is No. 2 nationally and ranks second in punts returned (one return for two yards). In 2016, the Denver, Colo., native averaged 47.2 yards per punt on 64 attempts, a mark that ranked No. 4 nationally. Scott forced 15 fair catches and dropped 25 punts inside the 20. Twenty-five of his 64 punts traveled more than 50 yards, including six of 60 yards or more, which was second nationally. Scott is averaging 45.8 yards per punt in his career on 231 attempts, an average that ranks No. 1 all-time at Alabama. He has placed 95 punts inside the 20 (44.6 percent) and booted 78 punts of 50 yards or more in 51 career games.

**THE 12TH MAN ON DEFENSE:** Punter JK Scott has been a defensive weapon for the Crimson Tide this season, consistently flipping the field and pinning opposing offenses deep in their own territory. Ten of Scott's punts (31.25 percent) have been downed inside the 10-yard line while 16 of his kicks (50 percent) have been downed at or inside the 15-yard line. Twenty of Scott's 32 punts have resulted in the opposition punting right back to the Tide with 17 of those opposition possessions gaining fewer than 10 yards. In SEC play, Alabama has allowed just three points on 20 possessions following a Scott punt.

**STRONG SHORT GAME:** The Alabama offense has averaged and end-of-drive field position of the Crimson Tide 40-yard line on JK Scott's 32 punts this season. But a closer look at the numbers reveals that on his 11 punts under 40 yards, the Tide's end-of-drive field position is the opponent's 49-yard line. Scott's 11 short field punting attempts have resulted in seven punts placed inside the opponent's 15-yard line and six inside the 10-yard line.

**POINT OF NO RETURN:** Through nine games this season, Alabama's JK Scott is averaging 42.4 yards per punt, but lost in that number is the fact Crimson Tide opponents have returned only one of his 32 kicks for a total of two yards. Nineteen of his 32 punts have resulted in fair catches, six have landed out-of-bounds, three have been downed on or inside the opponent 10-yard line by the Tide punt coverage unit and two have gone for a touchback. Dating to his final attempt against Florida State on Sept. 2, 14 of Scott's last 27 punts have resulted in fair catches inside the opponents' 20-yard line, including five inside the 10-yard line, and one punt out of bounds at the opponent four-yard line.

**SCOTT CLIMBING TIDE CAREER PUNTING LISTS:** Punter JK Scott's 413 punting yards against the Tigers on Nov. 4 gives him 10,113 yards for his career to extend his UA career record and make him the first punter in UA history to surpass the 10,000-yard mark. Scott's eight punting attempts against the Volunteers gives the senior 221 for his career, the second-most in Alabama history behind P.J. Fitzgerald (2006-09), who punted 238 times in his career.

#### **Alabama Career Punting Yards List**

Rank	Name	Years	Yards
1	JK SCOTT	2014-present	10,113
2.	P.J. Fitzgerald	2006-09	9,485
3.	Chris Mohr	1985-88	8,636

#### **Alabama Career Punting Attempts List**

Rank	Name	Years	Attempts
1.	P.J. Fitzgerald	2006-09	238
2.	JK SCOTT	2014-present	221
3.	Chris Mohr	1985-88	203

**FIRST CAREER FIELD GOAL FOR SCOTT:** Senior punter JK Scott's third quarter 48yard field goal against Ole Miss on Sept. 30 was the first field goal of his career. Scott is now 1 for 4 all time at Alabama and 1 for 3 this season.





## UNIVERSITY OF ALABAMA / CRIMSON TIDE / FOOTBALL

**PAPPANASTOS TOPS THE SEC:** Through nine games, senior placekicker Andy Pappanastos leads the SEC in kick scoring and is second in overall scoring at 9.7 ppg. Pappanastos is also sixth in the league in field goals per game (1.56). He is fifth nationally in kick scoring and 13th in total scoring. Pappanastos has converted 14-of-17 field goal attempts and 45-of-45 PATs so far this season and hit a career-long 46-yard kick against Colorado State on Sept. 16.

**FITZPATRICK BLOCKS SECOND CAREER KICK IN FLORIDA STATE WIN:** Junior defensive back Minkah Fitzpatrick recorded the second blocked kick of his career in the Tide's win over Florida State on Sept. 2. With Alabama leading 10-7 late in the first half, Florida State was attempting to tie the game with a 37-yard try that was foiled by the Old Bridge, N.J. native to preserve the lead for UA heading into the locker room. Fitzpatrick posted his first block as a freshman when he stuffed a punt attempt against Georgia in 2015 and recovered it in the end zone for his first career touchdown.

**CAREER FIRSTS ON SPECIAL TEAMS FOR HARRIS AND HOLCOMBE:** Junior Damien Harris and junior Keith Holcombe posted career firsts in consecutive special teams appearances during a crucial stretch in the Tide's win over Florida State on Sept. 2. With the Tide leading, 10-7, late in the third quarter, Harris broke free on a Seminole punt attempt to record his first career blocked kick. Alabama extended its lead to 13-7 on the ensuing possession on a 25-yard Andy Pappanastos field goal. Holcombe then recovered a fumble by the 'Noles on the following kickoff at the Florida State 11-yard line to set the stage for an 11-yard touchdown run by Harris on the next play.

## SERIES NOTES

THE ALABAMA-MISSISSIPPI STATE SERIES: Alabama holds an 81-17-3 (79-18-3 after vacations and forfeits) lead over Mississippi State in a series that dates back to the 1896 season. The Mississippi State series is tied for the second-longest continuously played series in the Alabama record book, dating back to the 1948 season. The two border rivals will be meeting for the 102nd time this weekend in Starkville. Alabama has played more games (101) and has more wins (81) against Mississippi State than any other opponent on record. The Tide and Bulldogs first met in 1896 with the Crimson Tide posting a 20-0 win in Tuscaloosa. Mississippi State posted its first win with an 11-0 victory in Columbus, Miss., during the 1903 season. The Crimson Tide's 21-10 win in 1975 was the school's 750th all-time football game. From 1958-79, Alabama posted a 22-game winning streak in the series. That streak is the longest in series history. State ended that streak by upsetting No. 1 ranked Alabama, 6-3, on Nov. 1, 1980, at Mississippi Memorial Stadium in Jackson. That 6-3 win also snapped Alabama's school and SEC-record 28-game winning streak. The Tide won the next 15 games in the series from 1981-95 before MSU ended the streak with a 17-16 win on Nov. 16, 1996, at Scott Field. The one-point win was State's first on-campus win over the Tide and first in the state of Mississippi since 1980. Mississippi State followed up that victory with wins in 1997 and 1998, giving the Bulldogs three straight wins over Alabama. The three-game winning streak from 1996-98 equaled the longest in series history by the Bulldogs. State also won three straight games from 1912-14. Alabama ended a two-game series losing streak with a 32-7 win on Nov. 15, 2008, at Bryant-Denny Stadium and have won nine straight in the series by an average of 31.3-7.8 ppg (231-67). Most recently, the Crimson Tide defeated the Bulldogs, 51-3, in Tuscaloosa last season.

Mississippi State	e (UA leads 81-17-3	3, 79-18-3 after	vacations and forfeits)
-------------------	---------------------	------------------	-------------------------

Date	Result	Site	Score	Total
Nov. 14, 1896	W	Н	20-0	20-0
Nov. 16, 1901	W	Н	45-0	65-0
Nov. 8, 1902	W	Н	27-0	92-0
Oct. 16, 1903	L	A*	0-11	92-11
<u>Oct. 15, 1904</u>	W	A*	6-0	98-11
Oct. 14, 1905	W	Н	34-0	132-11
Nov. 3, 1906	W	А	16-4	148-15
Oct. 21, 1911	Т	A*	6-6	154-21
<u>Oct. 18, 1912</u>	L	A**	0-7	154-28
Nov. 1, 1913	L	H***	0-7	154-35
Nov. 26, 1914	L	H***	0-9	154-44
Nov. 27, 1919	W	H***	14-6	168-50
Nov. 25, 1920	W	H***	24-7	192-57

Nov. 24, 1921	Т	H***	7-7	199-64
Nov. 30, 1922	Ŵ	H***	59-0	258-64
Oct. 31, 1925	W	Н	6-0	264-64
Oct. 9, 1926	Ŵ	A****	26-7	290-71
Oct. 29, 1927	Ŵ	Н	13-7	303-78
Oct. 13, 1928	Ŵ	A	46-0	349-78
Oct. 10, 1931	Ŵ	A****	53-0	402-78
Oct. 1, 1932	Ŵ	H****	53-0	455-78
Oct. 14, 1933	Ŵ	H	18-0	473-78
Oct. 13, 1934	W	H	41-0	514-78
Oct. 12, 1935	L	H	7-20	521-98
Oct. 10, 1936	W	H	7-0	528-98
Oct. 28, 1939	W	H	7-0	535-98
Nov. 30, 1940	V	H	0-13	535-111
Oct. 4, 1941	L	H	0-14	535-125
Oct. 3, 1942	W	H	21-6	556-131
Nov. 18, 1944	W	H	19-0	575-131
	W	H	55-13	630-144
<u>Dec. 1, 1945</u> Nov. 30, 1946	W	Н	24-7	654-151
· · · · · ·				
Oct. 23, 1948	W	<u> </u>	<u>10-7</u> 35-6	664-158
Oct. 22, 1949		<u> </u>		699-164
Oct. 28, 1950	W	H	14-7	713-171
Oct. 27, 1951	W	A	7-0	720-171
Oct. 25, 1952	W	<u>H</u>	42-19	762-190
Oct. 24, 1953	T	H	7-7	769-197
Oct. 23, 1954		<u>H</u>	7-12	776-209
Oct. 22, 1955	L	H	7-26	783-235
<u>Oct. 27, 1956</u>	W	H	13-12	796-247
<u>Oct. 26, 1957</u>	L	H	13-25	809-272
<u>Oct. 25, 1958</u>	W	A	9-7	818-279
Oct. 31, 1959	W	Н	10-0	828-279
<u>Oct. 29, 1960</u>	W	A	7-0	835-279
Nov. 4, 1961	W	Н	24-0	859-279
Nov. 3, 1962	W	A	20-0	879-279
Nov. 2, 1963	W	Н	20-19	899-298
<u>Oct. 31, 1964</u>	W	A*****	23-6	922-304
<u>Oct. 30, 1965</u>	W	A*****	10-7	932-311
<u>Oct. 29, 1966</u>	W	Н	27-14	959-325
<u>Nov. 4, 1967</u>	W	Н	13-0	972-325
Nov. 2, 1968	W	Н	20-13	992-338
Nov. 1, 1969	W	A*****	23-19	1,015-357
<u>Oct. 31, 1970</u>	W	Н	35-6	1,050-363
<u>Oct. 30, 1971</u>	W	A*****	41-10	1,091-373
Nov. 4, 1972	W	Н	58-14	1,149-387
Nov. 3, 1973	W	A*****	35-0	1,184-387
Nov. 2, 1974	W	Н	35-0	1,219-387
Nov. 1, 1975	W	A*****	21-10	1,240-397
<u>Oct. 30, 1976</u>	W	Н	34-17	1,274-414
<u>Oct. 29, 1977</u>	W	A*****	37-7	1,311-421
Nov. 4, 1978	W	H***	35-14	1,346-435
Nov. 3, 1979	W	Н	24-7	1,370-442
Nov. 1, 1980	L	A*****	3-6	1,373-448
<u>Oct. 31, 1981</u>	W	Н	13-10	1,386-458
<u>Oct. 30, 1982</u>	W	A*****	20-12	1,406-470
Oct. 29, 1983	W	Н	35-18	1,441-488
Nov. 3, 1984	W	A*****	24-20	1,465-508
Nov. 2, 1985	W	Н	44-28	1,509-536
Nov. 1, 1986	W	А	38-3	1,547-539
Oct. 31, 1987	W	H***	21-18	1,568-557
Oct. 29, 1988	W	А	53-34	1,621-591
Nov. 4, 1989	W	H***	23-10	1,644-601
Nov. 3, 1990	W	А	22-0	1,666-601
Nov. 2, 1991	W	Н	13-7	1,679-608
Nov. 14, 1992	W	А	30-21	1,709-629
-				



Nov. 13, 1993%	W	Н	36-25	1,745-654
Nov. 12, 1994	W	А	29-25	1,774-679
Nov. 11, 1995	W	Н	14-9	1,788-688
Nov. 16, 1996	L	А	16-17	1,804-705
Nov. 15, 1997	L	Н	20-32	1,824-737
Nov. 14, 1998	L	А	14-26	1,838-763
Nov. 13, 1999	W	Н	19-7	1,857-770
Nov. 11, 2000	L	А	7-29	1,864-799
Nov. 10, 2001	W	Н	24-17	1,888-816
Nov. 9, 2002	W	Н	28-14	1,916-830
Nov. 8, 2003	W	А	38-0	1,954-830
Nov. 6, 2004	W	Н	30-14	1,984-844
Nov. 5, 2005&	W	А	17-0	2,001-844
Nov. 4, 2006	L	Н	16-24	2,017-868
Nov. 10, 2007	L	А	12-17	2,029-885
Nov. 15, 2008	W	Н	32-7	2,061-892
Nov. 14, 2009	W	А	31-3	2,092-895
Nov. 13, 2010	W	Н	30-10	2,122-905
Nov. 12, 2011	W	А	24-7	2,146-912
Oct. 27, 2012	W	Н	38-7	2,184-919
Nov. 16, 2013	W	А	20-7	2,204-926
Nov. 15, 2014	W	Н	25-20	2,229-946
Nov. 14, 2015	W	А	31-6	2,260-952
Nov. 12, 2016	W	Н	51-3	2,311-955

\*---Columbus, Miss.

\*\*---Aberdeen, Miss.

\*\*\*---Birmingham, Ala.

\*\*\*\*---Meridian, Miss.

\*\*\*\*\*---Montgomery, Ala.

\*\*\*\*\*\*---Jackson, Miss.

%----Later forfeited by NCAA ruling

&---Result vacated by NCAA ruling

**SABAN VS. MISSISSIPPI STATE:** Crimson Tide head coach Nick Saban is 14-1 in his career against Mississippi State, with his only loss coming in his first visit to Starkville as the Tide's head coach in 2007. Saban is 9-1 against the Bulldogs in his first 10 years at Alabama, winning 51-3 last season in Tuscaloosa. Prior to that victory, Saban posted 31-6 win over State in Starkville in 2015. Saban and the Tide recorded a 25-20 win over the No. 1-ranked Bulldogs in Tuscaloosa in 2014. UA earned a 20-7 win in Starkville in 2013 and a 38-7 win in Tuscaloosa during the 2012 season. The Tide posted a 24-7 verdict in Starkville in 2011 with a 30-10 victory during the 2010 season in Tuscaloosa. Alabama posted a 31-3 victory in Starkville in 2009 after winning 32-7 on Nov. 15, 2008, in Tuscaloosa. The Tide fell 17-12 in Starkville in 2007. Saban was 5-0 against Mississippi State while serving as head coach at LSU from 2000-04. The Tigers outscored the Bulldogs, 214-57, in those five games. Alabama has outscored MSU, 262-63 (32.8-7.9), in the last eight games and 274-90 (27.4-9.0) during Saban's tenure.

Date	Result	Site	Score
<u>Oct. 21, 2000</u>	W (OT)	Н	45-38
Oct. 20, 2001	W	А	42-0
Sept. 28, 2002	W	Н	31-13
Sept. 27, 2003	W	А	41-6
Sept. 25, 2004	W	Н	51-0
Nov. 10, 2007	L	А	12-17
Nov. 15, 2008	W	Н	32-7
Nov. 14, 2009	W	А	31-3
Nov. 13, 2010	W	Н	30-10
Nov. 12, 2011	W	А	24-7
Oct. 27, 2012	W	Н	38-7
Nov. 16, 2013	W	А	20-7
Nov. 15, 2014	W	Н	25-20
Nov. 14, 2015	W	А	31-6
Nov. 12, 2016	W	Н	51-3

**ALABAMA-MISSISSIPPI STATE AT VARIOUS SITES:** The Alabama-Mississippi State series has been played in eight different cities since the initial meeting on the Quad in Tuscaloosa in 1896. Tuscaloosa has hosted the most games in the series (53), with Alabama posting a 44-8-1 (43-9-1 after forfeits) record on its campus. UA is also 6-2-1 all-time in Birmingham and 1-0 in Montgomery. The Tide and the Bulldogs have met 22 times in Starkville, where UA is 18-4 (17-4 after vacations). Four other Mississippi cities have played host to this rivalry, including Jackson (9-1), Meridian (2-0), Columbus (1-1-1) and Aberdeen (0-1).

**STATE IS TIDE'S MOST REGULARLY PLAYED FOE:** Alabama has played more games against Mississippi State than any other opponent. The two border rivals will be meeting for the 102nd time on the gridiron this Saturday. Mississippi State (101), Tennessee (100), Vanderbilt (84), LSU (82) and Auburn (81) are the only opponents the Crimson Tide has played at least 80 times. In addition, the Mississippi State game is the fifth-oldest series in the UA record books as the two teams first met in 1896. The Mississippi State and Auburn series' are tied for the second-longest running series in the UA record books (69 games), both starting in 1948. Alabama will face Auburn at Jordan-Hare Stadium on Nov. 25. The Tennessee game is the longest current running series in the UA record books. Tennessee and Alabama met for the 89th consecutive year (neither team fielded a squad in 1943) earlier this year in Tuscaloosa.

#### **MOST GAMES VS. ALL OPPONENTS**

<b>Opponent</b>	Games	First Meeting	
Mississippi State	101	1896	
Tennessee	100	1901	
Vanderbilt	84	1903	
LSU	82	1895	
Auburn	81	1892	

#### ALABAMA'S OLDEST FOOTBALL SERIES

Opponent	First Meeting
Auburn	1893
Ole Miss	1894
Georgia	1895
LSU	1895
Mississippi State	1896

#### LONGEST CONSECUTIVE GAME STREAKS

Opponent	Streak	Series Began
Tennessee	89	1928
Mississippi State	69	1948
Auburn	69	1948

#### ALABAMA SINGLE-GAME RECORDS VS. MISSISSIPPI STATE

Category	Record	Holder (Year)	
Passing Yards:	347	by Jalen Hurts (2016)	
Completions:	28	by Jalen Hurts (2016)	
Rushing Yards:	284	by Bobby Humphrey (1986)	
Rushing Attempts:	38	by Dennis Riddle (1995)	
Rushing TD:	4	by David Casteal (1988)	
Most Receiving Yards:	171	by David Palmer (1993)	

### **GENERAL NOTES**

**SABAN'S ROAD RECORD:** Head coach Nick Saban owns a 66-29-1 (.693) mark in road games across his four career stops, including a 38-6 (.864) mark while at Alabama. Saban has notched six perfect road seasons (2008, 2009, 2011, 2012, 2015, 2016) and has lost more than one game on the road in only two seasons (2007, 2010). Alabama has won 25 of its last 27 road games dating back to the start of the 2011 season and is riding a 12-game road winning streak.





**SABAN IN SEC ROAD GAMES:** Head coach Nick Saban owns a 48-14 (.774) mark in SEC road games across his time at LSU and Alabama, including a 36-6 (.857) mark with the Crismon Tide. Saban has notched seven perfect SEC road seasons (2003, 2008, 2009, 2011, 2012, 2015, 2016).

**SABAN MOVING UP SEC WINS LIST:** Alabama head coach Nick Saban's 106 conference wins (including SEC championship games) ties him for third place on the SEC career conference wins list with Johnny Vauht. Saban ranks first in league history in SEC regular season winning percentage at .809 (106-25). He is also first in SEC history in winning percentage in all games at .831 (171-35). Saban is eighth on the SEC career wins list at 171. Tennessee's Robert Neyland is seventh at 173.

#### SEC Regular Season Conference Victories\*

	Coach	School(s)	Wins
1.	Paul "Bear" Bryant	Kentucky 1946-53/Alabama 1958-82	159
2.	Steve Spurrier	Florida 1990-2001/South Carolina 2005-15	131
3.	Johnny Vaught	Ole Miss 1947-70, 1973	106
	NICK SABAN	LSU 2000-04/Alabama 2007-present	106
5.	Vince Dooley	Georgia 1964-88	105

#### SEC Regular Season Conference Winning Percentage\*

		Pct.
NICK SABAN	LSU 2000-04/Alabama 2007-present	.809
Robert Neyland	Tennessee 1926-34, 1936-40, 46-52	.787
Frank Thomas	Alabama 1931-46	.765
Paul "Bear" Bryant	Kentucky 1946-53/Alabama 1958-82	.764
Urban Meyer	Florida 2005-10	.750
	Robert Neyland Frank Thomas	Robert NeylandTennessee 1926-34, 1936-40, 46-52Frank ThomasAlabama 1931-46Paul "Bear" BryantKentucky 1946-53/Alabama 1958-82

#### **Regular Season Victories - All Games\***

	Coach	School(s)	Wins
1.	Paul "Bear" Bryant	Kentucky 1946-53/Alabama 1958-82	292
2.	Steve Spurrier	Florida 1990-2001/South Carolina 2005-15	206
3.	Vince Dooley	Georgia 1964-88	201
4.	Dan McGugin	Vanderbilt 1904-17, 1919-34	197
5.	Johnny Vaught	Ole Miss 1947-70, 1973	190
6.	Ralph "Shug" Jordan	Auburn 1951-74	176
7.	Robert Neyland	Tennessee 1926-34, 1936-40, 1946-52	173
8.	NICK SABAN	LSU 2000-04/Alabama 2007-present	171

\*- all categories include SEC Championship Games

**SABAN AMONG 20-YEAR LEADERS:** Alabama's 45-40 win over Clemson in the 2016 College Football Playoff Championship Game was head coach Nick Saban's 191st victory in his first 20 years as a college head coach. That total is the second-most in FBS history for a coach in the first 20 seasons of his career. Former Nebraska head coach Tom Osborne won 195 games in the opening two decades of his tenure in Lincoln. Long-time Penn State head coach Joe Paterno ranks third with 187. Saban's five national championships in 20 seasons tops both Osborne (none) and Paterno (1).

**115-7 UNDER SABAN WHEN LEADING AT THE HALF:** Under head coach Nick Saban, the Crimson Tide is 115-7 (.943) when leading at the half. Alabama led LSU, 14-3, at the half on Nov. 4 and has held the lead in 33 of its last 39 games dating back to the start of the 2015 season, including 13 of 15 games in 2016 and all nine games this season.

**UNRANKED, NO PROBLEM UNDER SABAN:** Alabama has defeated 72 consecutive unranked teams under head coach Nick Saban, tying Miami (Fla.) (1985-95) and Florida (1990-2000) for the most in FBS history. Alabama's last loss to an unranked team came against Auburn to close out the 2007 season. The current streak began with a win over Colorado on Dec. 30, 2007, in the Independence Bowl. Under Saban, Alabama holds a 76-3 (.962) (72-3, .960 after vacations) mark against unranked opponents, including a perfect mark in unranked matchups since 2008.

**FACING OFF WITH THE BEST:** The Crimson Tide has the second-toughest schedule in college football this season according ESPN.com's Preseason College Football Power Index. By season's end, Alabama will have faced off with at least nine teams who participated in a bowl game a season ago and will meet at least four teams who were ranked in the Associated Press Preseason Top 25.

**FIRST TIME STARTERS:** Offensive tackle Jedrick Wills Jr. became the 13th Crimson Tide player to make his first career start this season when he lined up at right tackle for the first offensive snap against Ole Miss on Sept. 30. The Crimson Tide had four student-athletes make their first career start vs. Fresno State, all on defense. Making their first starts were defensive back Levi Wallace. Eight student-athletes made their first career start vs. Florida State, including two on offense, three on defense and two specialists. Getting their first career nod on offense were tight end Irv Smith Jr. and offensive tackle Matt Womack. Making their first start on defense were defensive back Trevon Diggs, linebacker Anfernee Jennings and defensive lineman Isaiah Buggs. Placekicker Andy Pappanastos and long snappers Scott Meyer and Thomas Fletcher started for the first time on special teams.

**MIDSEASON ALL-AMERICANS:** Five Alabama players were recognized as midseason All-Americans by multiple media outlets following the Arkansas game. Redshirt senior offensive lineman Bradley Bozeman received first-team honors from CBS, Sports Illustrated and The Athletic and a second-team nod from the Associated Press. Junior defensive back Minkah Fitzpatrick was a first-team honoree by CBS, SI, The Athletic, AP and USA Today. Junior defensive lineman Da'Ron Payne was a second-team pick by Sports Illustrated and AP. Senior defensive back Levi Wallace was a first-team choice by AP and The Athletic and a second-team selection by SI. Sophomore offensive lineman Jonah Williams was a USA Today first-team pick and a second-team selection by AP.

**ALL-AMERICANS:** Under head coach Nick Saban, 36 Crimson Tide players have earned 40 first-team All-America honors since 2008, including an FBS-best 29 consensus All-Americans. Florida State is second with 12 consensus picks. Oklahoma (11) and Texas (10) are the only other programs with double-digit totals in that span. Of the Tide's 29 consensus selections under Saban, 16 were unanimous picks.

**10-WIN SEASONS:** With last season's 51-3 victory over Mississippi State, Alabama reached the 10-win milestone for the ninth consecutive season. The nine straight years with 10 wins extends the school record. The previous total for most consecutive 10-win seasons was five, set by coach Paul "Bear" Bryant's teams from 1971-75. In 121 seasons, the Tide has won 10 or more games 36 times, equaling Oklahoma for the most 10-win seasons in college football history. Alabama has produced 11 10-win seasons at Alabama, while Saban is second with nine.

**SEC RECORD:** In 2016, Alabama extended its record for most consecutive 10-win seasons in SEC history when it defeated Mississippi State on Nov. 12, 2016, to improve to 10-0 on the year and finished 14-1. UA had a 12-2 record in 2008, 14-0 in 2009, 10-3 in 2010, 12-1 in 2011, 13-1 in 2012, 11-2 in 2013, 12-2 in 2014 and 14-1 in 2015.

**ALABAMA'S TV RECORD:** Alabama has compiled a 262-132-4 (.663) all-time record in 398 televised games (not including pay-per-view, tape-delayed or closed circuit telecasts). The Crimson Tide was 14-1 in televised games in 2015 and in 2016 and is 9-0 this season.





**117 NATIONAL TV APPEARANCES IN 134 GAMES:** With the Tide's appearance on CBS against LSU on Nov. 4, Alabama has played in 117 nationally televised games since the start of the 2008 season, including every contest since the start of the 2014 season. This season, Alabama appeared on ABC against Florida State on Sept. 2, on ESPN2 against Fresno State on Sept. 9 and Colorado State on Sept. 16, CBS against Vanderbilt on Sept. 23, Tennessee on Oct. 21 and LSU on Nov. 4 and ESPN vs. Ole Miss on Sept. 30, at Texas A&M on Oct. 7 and against Arkansas on Oct. 14. In 2016, Alabama appeared on CBS six times (Ole Miss, Tennessee, Texas A&M, LSU, Auburn and the SEC Championship Game). ESPN aired five Tide contests (Kentucky, Arkansas, Mississippi State, the CFP Semifinal at the Chick-fil-A Peach Bowl vs. Washington and CFP National Championship Game vs. Clemson). ESPN2 carried the Western Kentucky and Chattanooga games and the SEC Network broadcast the Kent State matchup. The Tide opened 2016 vs. USC on ABC.

**ALABAMA-FLORIDA STATE DRAWS HUGE RATINGS:** The season-opening matchup on ABC's "Saturday Night Football" between Alabama and Florida State was college football's highest-rated game of the day, achieving a 7.3 overnight rating nationally and had a streaming audience of 237,000 viewers, making it ESPN's highest-rated and most-streamed kickoff weekend game ever.

ALABAMA AND MIAMI (FLA.) TO MEET IN 2021 CHICK-FIL-A KICKOFF GAME:

For the first time in 28 years, Alabama and Miami (Fla.) will face off on the gridiron when the two programs meet in the 2021 Chick-fil-A Kickoff Game at Mercedes-Benz Stadium in Atlanta, game organizers announced Sept. 5. The exact date, start time and television network will be finalized at a later date. The two programs have met 17 times, with the Tide holding a 14-3 advantage. Their most recent meeting is one of the more memorable games in UA history as Alabama defeated the Hurricanes, 34-13, in the 1993 Sugar Bowl to win the school's 12th national title. Alabama defeated Florida State, 24-7, in the 2017 Chick-fil-A Kickoff Game on Sept. 2 for its fifth win in five appearances in the game. The Tide is also scheduled to meet the Duke Blue Devils in the 2019 edition of the contest.

**NEW HIRES:** Nick Saban made three new additions to his 2017 staff during the offseason, hiring Brian Daboll as offensive coordinator, Michael Locksley as wide receivers coach and co-offensive coordinator and bringing back Joe Pannunzio to coach tight ends and special teams. Daboll was tapped to coordinate the Alabama offense in February after spending 17 years in the National Football League with New England, Kansas City, Miami, Cleveland and the New York Jets. Locksley spent the 2016 season as an offensive analyst at UA and has previous head coaching experience at New Mexico and Maryland. Pannunzio returns to Alabama after spending the last two seasons as the Philadelphia Eagles' director of personnel operations. He served as Alabama's director of football operations from 2011-14.

**ALABAMA AMONG NFL COACHING EXPERIENCE LEADERS:** The Alabama coaching staff ranks fifth among all Football Bowl Subdivision programs - and leads the SEC - in years of National Football League coaching experience among its on-field coaching staff. The Crimson Tide boast 36 years of NFL experience between head coach Nick Saban (eight years), offensive coordinator Brian Daboll (17) and defensive line coach Karl Dunbar (11). Illinois ranks No. 1 with 56 years followed by UCLA (45), Michigan (40), Baylor (38) and the Tide.

FBS Coaching Staffs with Most Years of NFL Experience
---

School	Years of NFL Experience
1. Illinois	56
2. UCLA	45
3. Michigan	40
4. Baylor	38
5. ALABAMA	36

**SABAN AND FIRST ROUND NFL DRAFT PICKS:** Since the advent of the NFL Draft, Alabama head coach Nick Saban ranks third all-time among college coaches who have tutored first round draft picks. Saban has coached a total of 27 players who were chosen in the opening round of the draft, including 22 from Alabama. Florida State's Bobby Bowden is the career leader with 35, followed by Penn State's Joe Paterno at 32. **ALABAMA IN THE NFL (WEEK 9):** The ninth week of the 2017 season in the National Football League wrapped up on Monday. Below is a look at some of the week-nine highlights from former Crimson Tide players currently in the NFL.

In his first full game of the season, rookie linebacker **Reuben Foster** posted an impressive performance, finishing with a career-high 14 tackles, including one tackle for loss, as the San Francisco 49ers fell to the Arizona Cardinals, 20-10. With the effort, Foster became the second NFL player to record more than 12 solo tackles in a game this season.

**Kenyan Drake** enjoyed a career day, tallying over 100 all-purpose yards as the Miami Dolphins fell to the Raiders, 27-24. The second-year running back notched career highs in rushing yards, receptions and receiving yards, as he finished with 69 yards on nine carries and added six catches for 35 yards. Drake busted out for a 42-yard run in the third quarter, Miami's longest offensive play of the season.

A trio of former Crimson Tide standouts met in New York, as **Landon Collins**, **Dalvin Tomlinson** and the Giants welcomed **Mark Barron** and the Los Angeles Rams. Collins finished with a team-high seven tackles, while Tomlinson contributed four stops in the Giants' 51-17 loss to the Rams.

Opposite of Collins and Tomlinson, Barron made his presence known, leading the Los Angeles defense with eight tackles to go along with a pass breakup. Barron currently ranks seventh in the league in solo tackles with 51 on the season.

**C.J. Mosley** provided another strong effort for the Baltimore defense, recording a team-high eight tackles, including half of a sack, in the Ravens' 23-20 loss to the Tennessee Titans. Mosley currently ranks second in the league in total tackles with 76 entering week 10.

In that same game between the Ravens and Titans, **Derrick Henry** notched his third rushing touchdown of the year. The Tennessee tailback finished with 26 yards and his score on eight carries, while adding a pair of catches for 10 yards in the Titan's win.

**Julio Jones** continued his impressive play, catching six passes for a team-high 118 yards as the Atlanta Falcons came up short against the Carolina Panthers, 20-17. Jones currently ranks third in the league in receiving yards per game, averaging 82.2 on the season.

**CRIMSON TIDE PLAYERS ON NFL ROSTERS:** The Alabama football program is again well-represented in the NFL heading into the 2017 with numerous former players dotting league rosters. The Tide has 46 former players (active, injured reserve, practice squad) working on an NFL roster. In the last nine NFL Drafts (including the 2017 Draft), Alabama has had 65 players selected, including 22 players in first round, 22 in the second and third rounds, six in the fourth, seven in the fifth, one in the sixth and seven in the seventh round.

#### Alabama Players in the NFL

Alaballia i layers ili ul		
Ryan Anderson	Washington Redskins	Linebacker
Mark Barron	Los Angeles Rams	Linebacker
James Carpenter	New York Jets	Offensive Guard
Ha Ha Clinton-Dix	Green Bay Packers	Safety
Landon Collins	New York Giants	Safety
Amari Cooper	Oakland Raiders	Wide Receiver
Marcell Dareus	Jacksonville Jaguars	Defensive Tackle
Quinton Dial	Green Bay Packers	Defensive Tackle
Kenyan Drake	Miami Dolphins	Running Back
D.J. Fluker	New York Giants	Offensive Guard
Reuben Foster	San Francisco 49ers	Linebacker
Jalston Fowler	Tennessee Titans	Fullback
Derrick Henry	Tennessee Titans	Running Back
Dont'a Hightower	New England Patriots	Linebacker
0.J. Howard	Tampa Bay Buccaneers	Tight End
Marlon Humphrey	Baltimore Ravens	Cornerback
Mark Ingram	New Orleans Saints	Running Back
Eddie Jackson	Chicago Bears	Defensive Back
Kareem Jackson	Houston Texans	Cornerback
Julio Jones	Atlanta Falcons	Wide Receiver
Ryan Kelly	Indianapolis Colts	Center
Dre Kirkpatrick	Cincinnati Bengals	Cornerback
Arie Kouandjio	Washington Redskins	Offensive Lineman
Eddie Lacy	Seattle Seahawks	Running Back
AJ McCarron	Cincinnati Bengals	Quarterback
C.J. Mosley	Baltimore Ravens	Linebacker
Reggie Ragland	Kansas City Chiefs	Linebacker
Jarran Reed	Seattle Seahawks	Defensive Tackle
A'Shawn Robinson	Detroit Lions	Defensive Tackle
Cam Robinson	Jacksonville Jaguars	Offensive Lineman
Andre Smith	Cincinnati Bengals	Offensive Tackle
Damion Square	Los Angeles Chargers	Defensive Tackle
Anthony Steen	Miami Dolphins	Center/Guard
ArDarius Stewart	New York Jets	Wide Receiver
Ed Stinson	New York Jets	Defensive Lineman
Dalvin Tomlinson	New York Giants	Defensive Tackle
Courtney Upshaw	Atlanta Falcons	Defensive Tackle
Chance Warmack	Philadelphia Eagles	Offensive Guard
Tim Williams	Baltimore Ravens	Linebacker
T.J. Yeldon	Jacksonville Jaguars	Running Back
	· · · · · ·	· · · · ·

#### Alabama Players in NFL (IR/PUP/Practice Squad)

Jonathan Allen	Washington Redkins	Defensive Tackle
Gehrig Dieter	Kansas City Chiefs	Wide Receiver
Brandon Greene	Chicago Bears	Offensive Lineman
Cyrus Jones	New England Patriots	Cornerback
Kevin Norwood	New York Giants	Wide Receiver
Carson Tinker	Jacksonville Jaguars	Long Snapper

FOOTBALL



## UNIVERSITY OF ALABAMA / CRIMSON TIDE / FOOTBALL

<u>CADAWA I OUII</u>	DALL <u>lar</u> i	LLK <u>pari</u>	ICIPATION	LHARI				
	Career G-GS	2017 G-GS	2016 G-GS	2015 G-GS	2014 G-GS	2013 G-GS	Consecutive Games	Consecutive Starts
ristopher Allen	6-0	6-0	<u> </u>	<u> </u>	<u> </u>			
eaton Anderson	24-0	9-0	15-0	RS	_		24	
thony Averett	31-22	9-9	15-13	6-0	1-0		24	18
adley Bozeman	48-26	9-9	15-15	15-0	9-2	_	39	24
eonte Brown	9-0	9-0	RS		_	_	9	
ekhi Brown	12-0	9-0	3-0	RS			9	
nv Brown	46-10	9-0	11-7	13-0	13-2		20	
iah Buggs	9-8	9-8	JC	_	_	_	9	7
vheim Carter	18-0	9-0	9-0				12	·
sh Casher	11-0	5-0	5-0	1-0	RS	_		
nnie Clark	8-0	4-0	1-0	3-0	RS		_	_
ster Cotton	25-14	9-9	12-5	4-0			9	9
nDarius Cowan	2-0	2-0	12-5	4-0			2	J
ekwon Davis	16-5	9-5	7-0	_	_		9	4
von Diggs	23-1	8-1	15-0				3	+ 
nny Dwight	5-0	4-0	15-0	1-0	RS		J	_
shaan Evans	48-9	7-7	14-2	14-0	<u> </u>		6	6
nkah Fitzpatrick	38-34	9-9	15-15	14-10			28	26
omas Fletcher (LS)	9-9	9-9	15.0				9	9
ller Forristall	18-2	3-0	15-2				10	
pert Foster	31-11	9-8	10-0	3-3	9-0	RS	10	4
shua Frazier	35-0	9-0	14-0	6-0	6-0		22	
Grant	1-0	1-0						
aun Dion Hamilton	51-26	9-9	13-12	15-5	14-0		9	9
'Shawn Hand	45-5	6-5	15-0	15-0	9-0		1	_
mien Harris	36-21	9-9	15-12	12-0	_		30	9
jee Harris	9-0	9-0					9	
nnie Harrison	39-25	9-9	15-15	15-1			39	24
. Hassenauer	21-0	4-0	9-0	7-0	1-0	—	—	
le Hentges	38-13	9-8	15-3	14-2			36	6
th Holcombe	39-2	9-2	15-0	15-0	RS		39	
en Hurts	24-23	9-9	15-14				23	23
sh Jacobs	22-2	7-1	15-1	_	_	_	7	
drick James	4-0	4-0					_	
fernee Jennings	22-7	7-7	15-0	RS			6	6
ry Jeudy	9-0	9-0			_	_	9	
otie Jones	40-10	9-8	15-2	9-0	7-0	_	24	2
andon Kennedy	11-0	3-0	8-0	RS			<u></u>	
rek Kief	31-0	9-0	12-0	10-0	RS		15	
mar King	8-0	6-0	2-0					_
gel Knott	2-0	2-0	RS	_	_		_	_
ott Lashley	2-0	2-0	RS					_
ex Leatherwood	5-0	5-0						
rell Lewis (Hall)	12-0	1-0	11-0	_	_			
vian Marks				1-0				
	11-0	6-0	4-0				3	—
ed Mayden	8-0	4-0	4-0		—		9	—
vier McKinney	9-0	9-0			_	_	9	—
hua McMillon	6-0	6-0		RS	—			
ott Meyer (LS)	9-9	9-9	RS 15 0	12.0			9	9
ristian Miller	28-0	1-0	15-0	12-0	RS			_
lan Moses	8-0	8-0					6	—
ney Mosley	13-3	8-3	5-0	SQ			4	
is Owens	2-0	2-0	RS	_	—			
dy Pappanastos (PK)	14-9	9-9	5-0		—		9	9
Ron Payne	39-27	9-9	15-15	15-3	—		39	24
nie Petitbon	4-0	3-0	1-0	RS				
s Pierschbacher	39-39	9-9	15-15	15-15	RS		39	39
Bryan Ray	5-0	5-0		<u> </u>			5	
vín Ridley	39-35	9-9	15-15	15-11			39	25
an Robinson Jr.	6-0	6-0	_	_	_		6	
nry Ruggs III	9-0	9-0		—	—		9	
Scarbrough	29-2	9-0	13-2	7-0	_		13	_
Scott (P)	53-53	9-9	15-15	15-15	14-14		53	53
n Sims	48-9	9-6	14-3	13-0	12-0		22	3
/onta Smith	9-0	9-0					9	
Smith Jr.	18-3	9-3	9-0	_	_		9	_
Taqovailoa	7-0	7-0	<u> </u>				J	
jor Tennison	4-0	4-0					_	
		9-0	14-0	RS			13	
onte Thompson	23-0			0 0	—	—		
i Wallace	20-8	9-8	11-0	SQ			16	8
llas Warmack	16-0		9-0	7-0	_			—
nnen Williams	9-0	9-0	RS	—	—		9	
nah Williams	24-24	9-9	15-15	—	_		24	24
lrick Wills Jr.	8-1	8-1			—		8	—
ick Wilson	24-0	9-0	15-0	_	_		24	
tt Womack	18-9	9-9	9-0	RS	—		9	9
niel Wright	9-0	9-0	_	_			9	



()

#### ALABAMA'S MILESTONE VICTORIES

<b>Win</b> 1	Result of Game (Date and Site) Alabama 56, Birmingham HS 0
	Nov. 11, 1892 - Birmingham, Ala.
<u>100</u>	Alabama 49, Ole Miss 0 Oct. 11, 1919 - Tuscaloosa, Ala.
150	<u>Alabama 34, Florida 0</u> Nov. 14, 1925 - Montgomery, Ala.
200	Alabama 28, George Washington 6 Oct. 8, 1932 - Washington, D.C.
250	Alabama 26, Kentucky 6 Oct. 29, 1938 - Lexington, Ky.
<u>300</u>	Alabama 54, SW Louisiana 0 Oct. 12, 1946 - Tuscaloosa, Ala.
<u>350</u>	Alabama 33, Georgia 12 Oct. 31, 1953 - Athens, Ga.
400	Alabama 36, Miami (Fla.) 3 Nov. 10, 1962 - Tuscaloosa, Ala.
450	Alabama 17, Southern Miss 14 Sept. 28, 1968 - Mobile, Ala.
500	Alabama 21, LSU 7 Nov. 22, 1973 - Baton Rouge, La.
550	Alabama 35, Virginia Tech 0 Oct. 28, 1978 - Tuscaloosa, Ala.
<u>600</u>	Alabama 28, Southern Miss 16 Nov. 12, 1983 - Birmingham, Ala.
<u>650</u>	Alabama 32, LSU 16 Nov. 11, 1989 - Baton Rouge, La.
700	Alabama 23, Ole Miss 9 Oct. 21, 1995 - Oxford, Miss.
<u>750</u>	Alabama 34, Tennessee 14 Oct. 26, 2002 - Knoxville, Tenn.
800	Alabama 30, Mississippi State 10 Nov. 13, 2010 - Tuscaloosa, Ala.
<u>850</u>	Alabama 42, Missouri 13 Dec. 6, 2014 - Atlanta, Ga.

#### ALABAMA'S 10-WIN FOOTBALL SEASONS

1920       1925       1930       1934	10-1 10-0 10-0 10-0 10-0 10-0
<u>1930</u> 1934	<u>10-0</u> 10-0
1934	10-0
1015	10-0
1945	
1952	10-2
1961	11-0
1962	10-2
1964	10-1
1966	11-0
1971	11-1
1972	10-2
1973	11-1
1974	11-1
1975	11-1
1977	11-1
1978	11-1
1979	12-0
1980	10-2
1986	10-3
1989	10-2
1991	11-1
1992	13-0
1994	12-1
1996	10-3
1999	10-3
2002	10-3
2008	12-2
2009	14-0
2010	10-3
2011	12-1
2012	13-1
2013	11-2
2014	12-2
2015	14-1
2016	14-1

#### BRYANT-DENNY STADIUM ALL-TIME OPPONENTS

Opponent ARKANSAS	Record 11-2
Arkansas State	1-0
Auburn	4-5
BYU	1-0
Central Florida	0-1
Charleston Southern	<u> </u>
<u>Chattanooga</u> Cincinnati	2-0
Clemson	6-0
COLORADO STATE	2-0
Duke	1-0
Duquesne	2-0
Florida	8-4
Florida Atlantic	2-0
<u>Florida International</u> Florida State	2-0
FRESNO STATE	1-0
Furman	3-0
Georgia	5-2
Georgia Southern	1-0
Georgia State	2-0
Hawai'i	1-0
Houston	5-0
Howard	9-0
Kent State	2-0
Kentucky ULM	<u>8-0</u> 2-1
LSU	9-8
Louisiana Tech	0-1
Louisville	2-0
MERCER	2-0
Memphis State	4-0
Miami (Fla.)	6-0
Middle Tennessee	2-0
Millsaps OLE MISS	1-0 18-2
Mississippi College	10-2
Mississippi State	37-8-1
N.C. State	4-0
North Texas	4-0
Northern Illinois	0-1
Oglethorpe	1-0
Oklahoma	0-1
Penn State Pensacola N.A.S.	<u> </u>
Richmond	1-0
Rutgers	1-0
San Jose State	1-0
Sewanee	1-0
South Carolina	8-1
Southern Miss	
Southwestern Louisiana	
Southwestern Presbyterian	
Tampa Tampla	<u> </u>
Temple TENNESSEE	7-3
Texas A&M	2-1
TCU	0-2
Tulane	2-0
Tulsa	3-0
UCLA	0-1
Utah State	
Vanderbilt	15-1
Villanova Virginia Tash	0-1
Virginia Tech Washington	<u> </u>
Washington Western Carolina	4-0
Western Kentucky	3-0



111



#### PREVIOUS COACHING EXPERIENCE

Miami Dolphins	Head Coach (2005-06)
LSU	Head Coach (2000-04)
Michigan State	Head Coach (1995-99)
Cleveland Browns	Def. Coordinator (1991-94)
Toledo	Head Coach (1990)
Houston Oilers	Secondary (1988-89)
Michigan State	Defensive Coordinator
	Secondary (1983-87)

#### **YEAR-BY-YEAR RECORD**

TOLEDO (9-2, .818)						
Year	Overall	Conf.	Notes			
1990	9-2	7-1	MAC Champs			

#### MICHIGAN STATE (34-24-1, .585)

Year	Overall	Conf.	Notes
1995	6-5-1	4-3-1	Independence Bowl
1996	6-6	5-3	Sun Bowl
1997	7-5	4-4	Aloha Bowl
1998	6-6	4-4	
1999	9-2	6-2	Second Place Big Ten

#### LSU (48-16, .750)

Year	Overall	Conf.	Notes
2000	8-4	5-3	Peach Bowl
2001	10-3	5-3 S	EC Champions; Sugar Bowl
2002	8-5	5-3	SEC West Champions
2003	13-1	7-1	BCS and SEC Champions
2004	9-3	6-2	Capital One Bowl

#### MIAMI DOLPHINS (15-17, .469)

Notes	Overall	Year
Dolphins' 5-game improvement	9-7	2005
was among NFL's best	6-10	2006

#### ALABAMA (123-19, .866) [128-19, .871]

Year	Overall	Con	f. Notes
2007	%2-6 (7-6)	1-4 (	4-4) Independence Bowl
2008	12-2	8-0	Sugar Bowl
2009	14-0	8-0	BCS and SEC Champions
2010	10-3	5-3	Capital One Bowl Champs
2011	12-1	7-1	BCS National Champions
2012	13-1	7-1	BCS and SEC Champions
2013	11-2	7-1	Sugar Bowl
2014	12-2	7-1	SEC Champions; CFB Playoff
2015	14-1	7-1	CFP and SEC Champions
2016	14-1	8-0	SEC and Peach Bowl Champions
2017	9-0	6-0	
% Five wi	ns later vacated b	y NCAA	<b>\</b> .
COLLEC	GE: 21	4-61-	1 (.777) [219-61-1, .781]
TOTAL:	22	29-78-	1 (.745) [234-78-1, .749]

### ALABAMA HEAD COACH NICK SABAN

• Saban has a 219-61-1 (.781) record as a college head coach to date (214-61-1, .777 after vacations). He has five national championships - four at Alabama - eight conference championships and 18 of his teams have played in postseason bowl games, including a trip to the BCS National Championship Game following the 2003, 2009, 2011 and 2012 seasons and the College Football Playoff Seminfinals each of the last three seasons including the CFP National Championship Game in 2015 and 2016.

· Saban is the only coach to win four BCS national championships and the only coach to win back-to-back BCS national championships. He has won five titles in his last 13 years coaching college football after capturing CFP National Championship following the 2015 season. Saban is one of three college coaches in the poll era (since 1936) to win three national championships in four years, joining Frank Leahy (Notre Dame - 1946-47, 1949) and Tom Osborne (Nebraska - 1994-95, 1997). He is also just the second coach in he poll era to win five national championships (Paul "Bear" Bryant).

• In 2009, Saban produced Alabama's first national championship in 17 years by guiding the Crimson Tide to a 14-0 season with dominant wins over Florida in the SEC championship and Texas in the Citi BCS National Championship Game. He then followed that up with his second BCS championship in three years with a 21-0 shutout of LSU following the 2011 season at the Allstate BCS National Championship Game. He made it back-to-back BCS national championships in 2012 with a 42-14 win over Notre Dame in the Discover BCS National Championship Game. He then took down Clemson 45-40 to capture title No. 5 following the 2015 season in the CFP National Championship Game.

• In addition to the on-field success, the 2011 team was also recognized with the Disney Spirit Award, which was presented to snapper Carson Tinker, for the team's response to the community following the tornado that devastated Tuscaloosa on April 27. 2011. The Tide also had extensive success in the classroom that year with 38 SEC Academic Honor Roll selections, a league record, and produced an Academic All-American in Barrett Jones.

• His most recent college head coaching stint, a five-season run at LSU, produced a record of 48-16 (.750), one national championship (2003), two Southeastern Conference championships, three SEC West Division championships, and a 3-2 record in bowl games including two Sugar Bowl victories and a Peach Bowl win. The Tigers constructed a 28-12 (.700) record against SEC opponents under Saban's guidance. He was named the 2003 National Coach of the Year by the Associated Press and earned both the Paul W. "Bear" Bryant National Coach of the Year Award and the Eddie Robinson Coach of the Year Award by the Football Writers Association of America. Saban was named SEC Coach of the Year twice (by the Birmingham News in 2001 and by the Associated Press in 2003).

 Saban served as head coach at Michigan State from 1995-99, his second stint at the East Lansing school as he also spent 1983-87 as the Spartans' defensive coordinator/secondary coach. After playing in just one bowl game in the previous four years, Michigan State made four postseason appearances in Saban's five years at the helm. Saban led MSU to a 34-24-1 (.585) record as head coach

• In 1999, Saban led his final Spartans team to a No. 7 national ranking as MSU finished in a tie for second in the Big Ten. The Spartans defeated Notre Dame, Michigan, Ohio State and Penn State in the same year for the first time since 1965 and recorded six wins at home for the first time since the 1912 season. The Spartans' performance that year landed them a spot in the Citrus Bowl. The Spartans led the Big Ten in rushing defense (77.0 yards per game) and total defense (299.0 yards per game) while ranking fifth nationally in rushing defense and 11th in total defense. The Michigan State offense averaged 31.0 points per game.

 Saban's first head coaching position came at the University of Toledo in 1990, as he guided the Rockets to a record of 9-2 that year, finishing as co-champions of the Mid-American Conference. The Rockets ranked among the NCAA leaders in both total defense (12th at 284.8 yards) and scoring defense (16th at 16.2 points), and missed posting an undefeated record by a mere five points

• A native of Fairmont, W.Va., Saban is a 1973 graduate of Kent State University where he earned a bachelor's degree in business. He earned a master's degree in sports administration from Kent State in 1975. Born October 31, 1951, Saban and his wife, the former Terry Constable, have two children, Nicholas and Kristen. They have one granddaughter, Amélie, and a daughter-in-law, Kelsé.

• At Michigan State, Saban started the "Nick's Kids" Foundation, which the Sabans continue here in Tuscaloosa. Since their arrival at the University of Alabama, the Saban's have helped raise more than \$7 million for "Nick's Kids" that has been distributed to more than 250 charities and organizations throughout the state of Alabama and the Southeast. The Sabans also built 16 homes, one for each of the Tide's national championships, with Habitat for Humanity following the April 27, 2011, tornado that struck Tuscaloosa.

• In June of 2008, the Sabans announced a \$1 million gift to benefit Alabama's first-generation scholarship program. The gift has a special meaning to the Sabans as both Nick and Terry were both first-generation graduates.

#### SABAN PERSONAL QUICK FACTS

Born:	
Wife:	
Children:	
Education:	

October 31, 1951 Terry Nicholas and Kristen Kent State Bachelor's Degree Business (1973)

Kent State Master's Degree Sports Administration (1975)





## SABAN YEAR-BY-YEAR RESULTS [PRIOR TO ALABAMA]

#### 1990 - TOLEDO (9-2-0, 7-1 MAC)

Date	Opponent	Score
Sept. 8	at Miami (Ohio)	W, 20-14
Sept. 15	Northern Illinois	W, 23-14
Sept. 22	at Ball State	W, 28-16
Sept. 29	at Ohio	W, 27-20
Oct. 6	Eastern Michigan	W, 37-23
<u>Oct. 13</u>	Bowling Green	W, 19-13
Oct. 20	at Central Michigan	L, 12-13
<u>Oct. 27</u>	Kent State	W, 28-14
Nov. 3	at Western Michigan	W, 37-9
Nov. 10	Navy	L, 10-14
Nov. 17	Arkansas State	W, 43-28

#### 1995 - MICHIGAN STATE (6-5-1, 4-3-1 Big 10)

Opponent	Score
Nebraska	L, 10-50
at Louisville	W, 30-7
at Purdue	T, 35-35
Boston College	W, 25-21
lowa (HC)	L, 7-21
at Illinois	W, 27-21
Minnesota	W, 34-31
at Wisconsin	L, 14-45
Michigan	W, 28-25
at Indiana	W, 31-13
Penn State	L, 20-24
LSU (Independence Bowl)	L, 26-45
	Nebraska at Louisville at Purdue Boston College lowa (HC) at Illinois Minnesota at Wisconsin Michigan at Indiana Penn State

#### 1996 - MICHIGAN STATE (6-6, 5-3 Big 10)

Date	Opponent	Score
Aug. 31	Purdue	W, 52-14
Sept. 7	at Nebraska	L, 14-55
Sept. 21	Louisville	L, 20-30
Sept. 28	Eastern Michigan	W, 47-0
Oct. 5	at lowa	L, 30-37
Oct. 12	Illinois (HC)	W, 42-14
Oct. 19	at Minnesota	W, 27-9
<u>Oct. 26</u>	Wisconsin	W, 30-13
Nov. 2	at Michigan	L, 29-45
Nov. 9	Indiana	W, 38-15
Nov. 23	at Penn State	L, 29-32
Dec. 31	Stanford (Sun Bowl)L, 0-38	

## 1997 - MICHIGAN STATE (7-5, 4-4)

Date	Opponent	Score
Sept. 6	Western Michigan	W, 42-10
Sept. 13	Memphis	W, 51-21
Sept. 20	at Notre Dame	W, 23-7
Oct. 4	Minnesota (HC)	W, 31-10
<u>Oct. 11</u>	at Indiana	W, 38-6
<u>Oct. 18</u>	at Northwestern	L, 17-19
<u>Oct. 25</u>	Michigan	L, 7-23
Nov. 1	Ohio State	L, 13-37
Nov. 8	at Purdue	L, 21-22
Nov. 22	at Illinois	W, 27-17
Nov. 29	Penn State	W, 49-14
Dec. 25	Washington (Aloha Bowl)	L, 23-51

## 1998 - MICHIGAN STATE (6-6, 4-4 Big 10)

Date	Opponent	Score
<u>Aug. 29</u>	Colorado State	L, 16-23
Sept. 5	at Oregon	L, 14-48
Sept. 12	Notre Dame	W, 45-23
Sept. 26	at Michigan	L, 17-29
Oct. 3	Central Michigan	W, 38-7
Oct. 10	Indiana (HC) (2 OT)	W, 38-31
<u>Oct. 24</u>	at Minnesota	L, 18-19
Oct. 31	Northwestern	W, 29-5
Nov. 7	at Ohio State	W, 28-24
Nov. 14	Purdue	L, 24-25
Nov. 21	Illinois	W, 41-9
Nov. 28	at Penn State	L, 28-51

#### 1999 - MICHIGAN STATE (9-2, 6-2 Big 10)

Date	Opponent	Score
Sept. 2	Oregon	W, 27-20
Sept. 11	Eastern Michigan	W, 51-7
Sept. 18	at Notre Dame	W, 23-13
Sept. 25	at Illinois	W, 27-10
Oct. 2	lowa (HC)	W, 49-3
<u>Oct. 9</u>	Michigan	W, 34-31
Oct. 16	at Purdue	L, 28-52
<u>Oct. 30</u>	at Wisconsin	L, 10-40
Nov. 6	Ohio State	W, 23-7
Nov. 13	at Northwestern	W, 34-0
Nov. 20	Penn State	W, 35-28

#### 2000 - LSU (8-4, 5-3 SEC)

Date	Opponent	Score
Sept. 2	Western Carolina	W, 58-0
Sept. 9	Houston	W, 28-13
Sept. 16	at Auburn	L, 17-34
Sept. 23	Alabama-Birmingham (HC)	L, 10-13
Sept. 30	Tennessee (OT)	W, 38-31
Oct. 7	at Florida	L, 9-41
Oct. 14	Kentucky	W, 34-0
<u>Oct. 21</u>	Mississippi State (OT)	W, 45-38
Nov. 4	Alabama	W, 30-28
Nov. 11	at Ole Miss	W, 20-9
Nov. 24	at Arkansas	L, 3-14
Dec. 29	Georgia Tech (Peach Bowl)	W, 28-14

#### 2001 - LSU (10-3, 5-3 SEC)

Date	Opponent	Score
Sept. 1	Tulane	W, 48-17
Sept. 8	Utah State	W, 31-14
Sept. 29	at Tennessee	L, 18-26
Oct. 6	Florida	L, 15-44
<u>Oct. 13</u>	at Kentucky	W, 29-25
Oct. 20	at Mississippi State	W, 42-0
<u>Oct. 27</u>	Ole Miss	L, 24-35
Nov. 3	at Alabama	W, 35-21
Nov. 10	Middle Tennessee (HC)	W, 30-14
Nov. 23	Arkansas	W, 41-38
Dec. 1	Auburn	W, 27-14
Dec. 8	Tennessee (SEC Champ.)	W, 30-21
Jan. 1	Illinois (Sugar Bowl)	W, 47-34

#### 2002 - LSU (8-5, 5-3 SEC)

2002 - 13	U (0-3, 3-3 3EC)	
Date	Opponent	Score
Sept. 1	at Virginia Tech	L, 8-26
Sept. 7	The Citadel	W, 35-10
Sept. 14	Miami (Ohio)	W, 33-7
Sept. 28	Mississippi State	W, 31-13
Oct. 5	Louisiana-Lafayette (HC)	W, 48-0
Oct. 12	at Florida	W, 36-7
Oct. 19	South Carolina	W, 38-14
Oct. 26	at Auburn	L, 7-32
Nov. 9	at Kentucky	W, 33-30
Nov. 16	Alabama	L, 0-31
Nov. 23	Ole Miss	W, 14-13
Nov. 29	at Arkansas	L, 20-21
Jan. 1	Texas (Cotton Bowl)L, 20-35	

#### 2003 - LSU (13-1, 7-1 SEC)

Date	Opponent	Score
<u>Aug. 30</u>	Louisiana-Monroe	W, 49-7
Sept. 6	at Arizona	W, 59-13
Sept. 13	Western Illinois	W, 35-7
Sept. 20	Georgia	W, 17-10
Sept. 27	at Mississippi State	W, 41-6
Oct. 11	Florida	L, 7-19
<u>Oct. 18</u>	at South Carolina	W, 33-7
Oct. 25	Auburn	W, 31-7
Nov. 1	Louisiana Tech (HC)	W, 49-10
Nov. 15	at Alabama	W, 27-3
Nov. 22	at Ole Miss	W, 17-14
Nov. 29	Arkansas	W, 55-24
Dec. 6	Georgia (SEC Champ.)	W, 34-13
Jan. 4	Oklahoma (BCS Champ.)	W, 21-14

#### 2004 - LSU (9-3, 6-2 SEC)

Date	Opponent	Score
Sept. 4	Oregon State (OT)	W, 22-21
Sept. 11	Arkansas State	W, 55-3
Sept. 18	at Auburn	L, 9-10
Sept. 25	Mississippi State	W, 55-0
Oct. 2	at Georgia	L, 16-45
<u>Oct. 9</u>	at Florida	W, 24-21
Oct. 23	Troy State (HC)	W, 24-20
<u>Oct. 30</u>	Vanderbilt	W, 24-7
Nov. 13	Alabama	W, 26-10
Nov. 20	Ole Miss	W, 27-24
Nov. 26	Arkansas	W, 43-14
Jan. 1	lowa (Capital One Bowl)	L, 25-30

## SABAN YEAR-BY-YEAR RESULTS [AT ALABAMA]

### 2007 - ALABAMA (2-6, 1-4 SEC) [7-6, 4-4 SEC]

Date	Opponent	Score
Sept. 1	Western Carolina	%W, 52-6
Sept. 8	at Vanderbilt	%W, 24-10
Sept. 15	Arkansas	%W, 41-38
Sept. 22	Georgia (OT)	L, 23-26
Sept. 29	Florida State (Jacksonville)	L, 14-21
Oct. 6	Houston (HC)	%W, 30-24
Oct. 13	at Ole Miss	%W, 27-24
Oct. 20	Tennessee	W, 41-17
Nov. 3	LSU	L, 34-41
Nov. 10	at Mississippi State	L, 12-17
Nov. 17	Louisiana-Monroe	L, 14-21
Nov. 25	at Auburn	L, 10-17
Dec. 30	Colorado (Independence Bowl)	W, 30-24

% Later vacated by NCAA ruling.

#### 2008 - ALABAMA (12-2, 8-0 SEC)

Date	Opponent	Score
<u>Aug. 30</u>	Clemson (Atlanta)	W, 34-10
Sept. 6	Tulane	W, 20-6
<u>Sept. 13</u>	Western Kentucky	W, 41-7
Sept. 20	at Arkansas	W, 49-14
Sept. 27	at Georgia	W, 41-30
Oct. 4	Kentucky	W, 17-14
Oct. 18	Ole Miss	W, 24-20
Oct. 25	at Tennessee	W, 29-9
Nov. 1	Arkansas State (HC)	W, 35-0
Nov. 8	at LSU (OT)	W, 27-21
Nov. 15	Mississippi State	W, 32-7
Nov. 29	Auburn	W, 36-0
Dec. 6	Florida (SEC Champ.)	L, 20-31
Jan. 1	Utah (Sugar Bowl)	L, 17-31

#### 2009 - ALABAMA (14-0, 8-0 SEC)

Date	Opponent	Score
Sept. 5	Virginia Tech (Atlanta)	W, 34-24
Sept. 12	Florida International	W, 40-14
Sept. 19	North Texas	W, 53-7
<u>Sept. 26</u>	Arkansas	W, 35-7
Oct. 3	at Kentucky	W, 38-20
<u>Oct. 10</u>	at Ole Miss	W, 22-3
<u>Oct. 17</u>	South Carolina (HC)	W, 20-6
<u>Oct. 24</u>	Tennessee	W, 12-10
Nov. 7	LSU	W, 24-15
Nov. 14	at Mississippi State	W, 31-3
Nov. 21	Tennessee-Chattanooga	W, 45-0
Nov. 27	at Auburn	W, 26-21
Dec. 5	Florida (SEC Champ.)	W, 32-13
Jan. 7	Texas (BCS Champ.)	W, 37-21

#### 2010 - ALABAMA (10-3, 5-3 SEC)

Date	Opponent	Score
Sept. 4	San Jose State	W, 48-3
Sept. 11	Penn State	W, 24-3
Sept. 18	at Duke	W, 62-13
Sept. 25	at Arkansas	W, 24-20
Oct. 2	Florida	W, 31-6
<u>Oct. 9</u>	at South Carolina	L, 21-35
Oct. 16	Ole Miss (HC)	W, 23-10
Oct. 23	at Tennessee	W, 41-10
Nov. 6	at LSU	L, 21-24
Nov. 13	Mississippi State	W, 30-10
Nov. 18	Georgia State	W, 63-7
Nov. 26	Auburn	L, 27-28
Jan. 1	Michigan State (Capital One E	3owl) W, 49-7

2011 - AL	ABAMA (12-1, 7-1 SEC)	
Date	Opponent	Score
Sept. 3	Kent State	W, 48-7
Sept. 10	at Penn State	W, 27-11
Sept. 17	North Texas	W, 41-0
Sept. 24	Arkansas	W, 38-14
Oct. 1	at Florida	W, 38-10
Oct. 8	Vanderbilt	W, 34-0
<u>Oct. 15</u>	at Ole Miss	W, 52-7
Oct. 22	Tennessee	W, 37-6
Nov. 5	LSU (OT)	L, 6-9
Nov. 12	at Mississippi State	W, 24-7
Nov. 19	Georgia Southern	W, 45-21
Nov. 26	at Auburn	W, 42-14
Jan. 9	vs. LSU (BCS Champ.)	W, 21-0

#### 2012 - ALABAMA (13-1, 7-1 SEC)

Date	Opponent	Score
Sept. 1	vs. Michigan (Arlington)	W, 41-14
Sept. 8	Western Kentucky	W, 35-0
Sept. 15	at Arkansas	W, 52-0
Sept. 22	Florida Atlantic	W, 40-7
Sept. 29	Ole Miss	W, 33-14
Oct. 13	at Missouri	W, 42-10
Oct. 20	at Tennessee	W, 44-13
Oct. 27	Mississippi State	W, 38-7
Nov. 3	at LSU	W, 21-17
Nov. 10	Texas A&M	L, 24-29
Nov. 17	Western Carolina	W, 49-0
Nov. 24	Auburn	W, 49-0
Dec. 1	vs. Georgia (SEC Champ.)	W, 32-28
Jan. 7	vs. Notre Dame (BCS Champ.)	W, 42-14

#### 2013 - ALABAMA (11-2, 7-1 SEC)

Date	Opponent Score	
Aug. 31	vs. Virginia Tech (Atlanta)	W, 35-10
Sept. 14	at Texas A&M	W, 49-42
Sept. 21	Colorado State	W, 31-6
Sept. 28	Ole Miss	W, 25-0
Oct. 5	Georgia State	W, 45-3
Oct. 12	at Kentucky	W, 48-7
Oct. 19	Arkansas	W, 52-0
Oct. 26	Tennessee	W, 45-10
Nov. 9	LSU	W, 38-17
Nov. 16	at Mississippi State	W, 20-7
Nov. 23	Chattanooga	W, 49-0
Nov. 30	at Auburn	L, 28-34
Jan. 2	vs. Oklahoma (Sugar Bowl)	L, 31-45

#### 2014 - ALABAMA (12-2, 7-1 SEC)

Date	Opponent	Score
Aug. 30	vs. West Virginia (Atlanta)	W, 33-23
Sept. 6	Florida Atlantic	W, 41-0
Sept. 13	Southern Miss	W, 52-12
Sept. 20	Florida	W, 42-21
Oct. 4	at Ole Miss	L, 17-23
Oct. 11	at Arkansas	W, 14-13
<u>Oct. 18</u>	Texas A&M	W, 59-0
Oct. 25	at Tennessee	W, 34-20
Nov. 8	at LSU (OT)	W, 20-13
Nov. 15	Mississippi State	W, 25-20
Nov. 22	Western Carolina	W, 48-14
Nov. 29	Auburn	W, 55-44
Dec. 6	vs. Missouri (SEC Champ.)	W, 42-13
Jan. 1	vs. Ohio State (CFP Semifinal)	L, 35-42

## 2015 - ALABAMA (14-1, 7-1 SEC)

2015 - AL	ABAIVIA (14-1, 7-1 SEC)	
Date	Opponent	Score
Sept. 5	vs. Wisconsin (Arlington)	W, 35-17
Sept. 12	Middle Tennessee	W, 37-10
Sept. 19	Ole Miss	L, 37-43
Sept. 26	Louisiana-Monroe	W, 34-0
Oct. 3	at Georgia	W, 38-10
Oct. 10	Arkansas	W, 27-14
Oct. 17	at Texas A&M	W, 41-23
Oct. 24	Tennessee	W, 19-14
Nov. 7	LSU	W, 30-16
Nov. 14	at Mississippi State	W, 31-6
Nov. 21	Charleston Southern	W, 56-6
Nov. 28	at Auburn	W, 29-13
Dec. 5	vs. Florida (SEC Champ.)	W, 29-15
Dec. 31	vs. Michigan State (CFP Semi.)	W, 38-0
Jan. 11	vs. Clemson (CFP Champ.)	W, 45-40

#### 2016 - ALABAMA (14-1, 8-0 SEC)

Date	Opponent	Score
Sept. 3	vs. USC (Arlington)	W, 52-6
Sept. 10	Western Kentucky	W, 38-10
Sept. 17	at Ole Miss	W, 48-43
Sept. 24	Kent State	W, 48-0
Oct. 1	Kentucky	W, 34-6
Oct. 8	at Arkansas	W, 49-30
Oct. 15	at Tennessee	W, 49-10
Oct. 22	Texas A&M	W, 33-14
Nov. 5	at LSU	W, 10-0
Nov. 12	Mississippi State	W, 51-3
Nov. 19	Chattanooga	W, 31-3
Nov. 26	Auburn	W, 30-12
Dec. 3	vs. Florida (SEC Champ.)	W, 54-16
Dec. 31	vs. Washington (CFP Semi.)	W, 24-7
Jan. 9	vs. Clemson (CFP Champ.)	L, 31-35

#### 2017 - ALABAMA (9-0, 6-0 SEC)

Date	Opponent	Score
Sept. 2	vs. Florida State (Atlanta)	W, 24-7
Sept. 9	Fresno State	W, 41-10
Sept. 16	Colorado State	W, 41-23
Sept. 23	at Vanderbilt	W, 59-0
Sept. 30	Ole Miss	W, 66-3
Oct. 7	at Texas A&M	W, 27-19
Oct. 14	Arkansas	W, 41-9
Oct. 21	Tennessee	W, 45-7
Nov. 4	LSU	W, 24-10

## INDIVIDUAL

INDIVIDUAL Vieleff Deturned for a Taughdown	Alabama	Konvon Drako vo Clamaan in Clandala, Jan 11, 2016 (0E vorda)
Kickoff Returned for a Touchdown	Alabama: Opponent:	Kenyan Drake vs. Clemson in Glendale, Jan. 11, 2016 (95 yards) Mario Alford, West Virginia in Atlanta, Aug. 30, 2014 (100 yards)
	opponent.	iviano Anolu, vvest virginia in Atlanta, Aug. 50, 2014 (100 yalus)
Punt Returned for a Touchdown	Alabama:	Eddie Jackson vs. Tennessee in Knoxville, Oct. 15, 2016 (79 yards)
	Opponent:	Antonio Callaway, Florida in Atlanta, Dec. 5, 2015 (85 yards)
Interception Returned for a Touchdown	Alabama:	Levi Wallace vs. Ole Miss in Tuscaloosa, Sept. 30, 2017 (35 yards)
	Opponent:	Daniel Bituli, Tennessee in Tuscaloosa, Oct. 21, 2017 (97 yards)
Fumble Return/Recovery for a Touchdown	Alabama:	Jonathan Allen vs. Texas A&M in Tuscaloosa, Oct. 22, 2016 (30 yards)
	Opponent:	John Youngblood, Ole Miss in Oxford, Sept. 17, 2016 (44 yards)
	opponent.	
Blocked Punt Returned for a Touchdown	Alabama:	Derrick Gore (blk)/Josh Jacobs (ret) vs. Florida in Atlanta, Dec. 3, 2016 (27 yards)
	Opponent:	Thomas Davis, Georgia in Athens, Oct. 4, 2003 (7 yards)
Blocked FG Returned for a Touchdown	Alabama:	Dont'a Hightower (blk)/Dre Kirkpatrick (ret) vs. Georgia Southern in Tuscaloosa, Nov. 19, 2011 (55 yards)
	Opponent:	Cornelius Washington (blk)/Alec Ogletree (ret), Georgia in Atlanta, Dec. 1, 2012 (55 yards)
Placked BAT for Two Point Conversion	Alahama	Kappy Smith & Kapple Dailou va E. Carolina in Typoplagas. Oct. 17, 1000
Blocked PAT for Two-Point Conversion	Alabama: Opponent:	Kenny Smith & Kecalf Bailey vs. E. Carolina in Tuscaloosa, Oct. 17, 1998 Jabari Zuniga (blk)/David Reese (ret), Florida in Atlanta, Dec. 3, 2016
	Opponent.	Jabali zuliiga (bik)/ David Heese (let), Holida ili Atlalita, Dec. 3, 2010
Blocked Punt	Alabama:	Damien Harris vs. Florida State in Atlanta, Sept. 2, 2017
	Opponent:	Cullen Gillaspia, Texas A&M in College Station, Oct. 7, 2017
	••	, · · · · · ·
Blocked PAT	Alabama:	A'Shawn Robinson vs. LSU in Tuscaloosa, Nov. 7, 2015
	Opponent:	Jabari Zuniga, Florida in Atlanta, Dec. 3, 2016
Blocked Field Goal	Alabama:	Minkah Fitzpatrick vs. Florida State in Atlanta, Sept. 2, 2017
	Opponent:	Cornelius Washington, Georgia in Atlanta, Dec. 1, 2012
300+ Yards Total Offense	Alabama:	351, Jalen Hurts vs. Colorado State in Tuscaloosa, Sept. 16, 2017 (248 passing, 103 rushing)
	Opponent:	390, Austin Allen, Arkansas in Fayetteville, Oct. 8, 2016 (400 passing, -10 rushing)
400+ Yards Total Offense	Alabama:	447, Jalen Hurts vs. Mississippi State in Tuscaloosa, Nov. 12, 2016 (347 passing, 100 rushing)
	Opponent:	463, Deshaun Watson, Clemson in Tampa, Jan. 9, 2017 (420 passing, 43 rushing)
100 Marcha Bracking		405 Design Harrison Advances in Translation Oct 44 0047
100 Yards Rushing	Alabama:	125, Damien Harris vs. Arkansas in Tuscaloosa, Oct. 14, 2017 101, Jordan Wilkins, Ole Miss in Tuscaloosa, Sept. 30, 2017
	Opponent:	101, Joruali Wilkins, ole Miss III Tuscaloosa, Sept. 30, 2017
200 Yards Rushing	Alabama:	271, Derrick Henry vs. Auburn in Auburn, Nov. 28, 2015
	Opponent:	230, Ezekiel Elliott, Ohio State in New Orleans, Jan. 1, 2015
	- 1111	
250 Yards Rushing	Alabama:	271, Derrick Henry vs. Auburn in Auburn, Nov. 28, 2015
	Opponent:	256, Bo Jackson, Auburn in Birmingham, Dec. 3, 1983
300 Yards Rushing	Alabama:	Has not occurred
	Opponent:	Has not occurred
Three Rushing Touchdowns	Alabama:	Damien Harris vs. Vanderbilt in Nashville, Sept. 23, 2017
	Opponent:	DeShaun Foster, UCLA in Los Angeles, Sept. 2, 2000
	opponont.	
Four Rushing Touchdowns	Alabama:	Trent Richardson vs. Ole Miss in Oxford, Oct. 15, 2011
	Opponent:	N/A
ive Rushing Touchdowns	Alabama:	Santonio Beard vs. Ole Miss in Tuscaloosa, Oct. 12, 2002
	Opponent:	N/A
Two 100 Vord Dushara	Alabama	Jolon Hurto (122) and Do Coorthrough (100) up Tonococci in Know ills. Oct. 45, 2040
Two 100-Yard Rushers	Alabama:	Jalen Hurts (132) and Bo Scarbrough (109) vs. Tennessee in Knoxville, Oct. 15, 2016 Marion Barber (187) and Laurence Maroney (105), Minnesota in Nashville, Dec. 31, 2004
	Opponent:	זיזמרוטה סמוטפר (דסר) מווע במערפוונים זיזמרטוופץ (דעס), זיזווווופגטנמ ווד אמאוזיזוופ, ספנ. 15, 2004
Three or More 100-Yard Rushers	Alabama:	4 (James Taylor, 142; Wilbur Jackson, 138; Calvin Culliver, 127; Richard Todd, 102), vs. Virginia Tech in Tuscaloosa, Oct. 27, 1973
	Opponent:	4 Journes Taylor, 142, White Bookson, 160, Outrin Colliner, 127, Hierard Todd, 162, 16. Wiginid Teerrin Taddided, 64. 27, 157
	oppononi.	



H

//

300-399 Yards Passing	Alabama:	347, Jalen Hurts vs. Mississippi State in Tuscaloosa, Nov. 12, 2016
	Opponent:	341, Chad Kelly, Ole Miss in Tuscaloosa, Sept. 19, 2015
400-499 Yards Passing	Alabama:	445, Blake Sims vs. Florida in Tuscaloosa, Sept. 20, 2014
¥	Opponent:	420, Deshaun Watson, Clemson in Tampa, Jan. 9, 2017
E00 E00 Vorda Pagaing	Alabama	
500-599 Yards Passing	Alabama: Opponent:	Has not occurred 528, Rohan Davey, LSU in Tuscaloosa, Nov. 3, 2001
	opponenti	
Three Passing Touchdowns	Alabama:	Jalen Hurts vs. Chattanooga in Tuscaloosa, Nov. 19, 2016
	Opponent:	Deshaun Watson, Clemson in Tampa, Jan. 9, 2017
Four Passing Touchdowns	Alabama:	Jalen Hurts vs. Mississippi State in Tuscaloosa, Nov. 12, 2016
	Opponent:	Deshaun Watson, Clemson in Glendale, Jan. 11, 2016
Five Dessing Toughdowns	Alabama:	Gary Hollingsworth, vs. Ole Miss in Oxford, Nov. 4, 1989
Five Passing Touchdowns	Opponent:	Johnny Manziel, Texas A&M in College Station, Sept. 14, 2013
	opponont.	
Six Passing Touchdowns	Alabama:	Has not occurred
	Opponent:	Danny Wuerffel, Florida in Atlanta, Dec. 7, 1996
Three Interceptions Thrown	Alabama:	Blake Sims vs. Ohio State in New Orleans, Jan. 1, 2015
	Opponent:	Austin Appleby, Florida in Atlanta, Dec. 3, 2016
	A I - I	
Four Interceptions Thrown	Alabama: Opponent:	Andrew Zow vs. Central Florida in Tuscaloosa, Oct. 28, 2000 Drew Little, Georgia State in Tuscaloosa, Nov. 18, 2010
	opponent.	
Five Interceptions Thrown	Alabama:	Jeff Rutledge vs. Nebraska in Lincoln, Sept. 17, 1977
	Opponent:	Kent Austin, Ole Miss in Tuscaloosa, Sept. 17, 1983
10 or More Receptions in a Game	Alabama:	10, ArDarius Stewart vs. Auburn in Tuscaloosa, Nov. 26, 2016
	Opponent:	10, Hunter Renfrow, Clemson in Tampa, Jan. 9, 2017
100-199 Yards Receiving	Alabama:	106, O.J. Howard vs. Clemson in Tampa, Jan. 9, 2017 146, Jared Cornelius, Arkansas in Fayetteville, Oct. 8, 2016
	Opponent:	140, Jareu Comenus, Arkansas in Layettevine, Oct. 0, 2010
200-299 Yards Receiving	Alabama:	208, O.J. Howard vs. Clemson in Glendale, Jan. 11, 2016
	Opponent:	206, Sammie Coates, Auburn in Tuscaloosa, Nov. 29, 2014
Two 100-Yard Receivers	Alabama:	139, DeAndrew White; 121, Amari Cooper vs. Oklahoma in New Orleans, Jan. 2, 2014
	Opponent:	Sammie Coates (206) & D. Williams (121), Auburn in Tuscaloosa, Nov. 29, 2014
	• •	
Four or More Field Goals in a Game	Alabama:	5, Adam Griffith vs. Auburn in Auburn, Nov. 28, 2015
	Opponent:	4, Daniel Carlson, Auburn in Tuscaloosa, Nov. 26, 2016
50-Yard or Longer Field Goal	Alabama:	50, Adam Griffith vs. Auburn in Tuscaloosa, Nov. 28, 2015
	Opponent:	52, Daniel LaCamera, Texas A&M in College Station, Oct. 7, 2017
Two Interceptions in a Game	Alabama:	Levi Wallace vs. Ole Miss in Tuscaloosa, Sept. 30, 2017
	Opponent:	Daniel Thomas, Auburn in Tuscaloosa, Nov. 26, 2016
Three Interceptions in a Game	Alabama:	Minkah Fitzpatrick vs. Arkansas in Fayetteville, Oct. 8, 2016
	Opponent:	Has not occurred
Three Quarterback Sacks in a Game	Alabama:	Jonathan Allen vs. Mississippi State in Starkville, Nov. 14, 2015
	Opponent:	Kevin Dodd, Clemson in Glendale, Jan. 11, 2016
Four Quarterback Sector in a Come		
	Alabama	Derrick Themas vs. Kentusky in Levington, Oct. 1, 1000
Four Quarterback Sacks in a Game	Alabama: Opponent:	Derrick Thomas vs. Kentucky in Lexington, Oct. 1, 1988 Has not occurred
	Alabama: Opponent:	Has not occurred
Five Quarterback Sacks in a Game		



TEAM Shutout (Defensive)	Alabama:	vs. Vanderbilt (59-0) in Nashville, Sept. 23, 2017
	Opponent:	Auburn (9-0) in Tuscaloosa, Nov. 18, 2000
Safety	Alabama:	vs. Florida in Atlanta, Dec. 5, 2015 (Keith Holcombe blocked punt out of the back of the end zone)
	Opponent:	vs. Texas A&M in College Station, Oct. 7, 2017 (blocked punt out of back of end zone)
Held to No Offensive Touchdowns	Alabama:	vs. LSU in Tuscaloosa, Nov. 5, 2011
	Opponent:	Tennessee in Tuscaloosa, Oct. 21, 2017
30 First Downs in a Game	Alabama:	35 vs. Tennessee in Tuscaloosa, Oct. 21, 2017
	Opponent:	31 by Clemson in Tampa, Jan. 9, 2017
Held Under 10 First Downs	Alabama:	8 vs. LSU in Baton Rouge, Nov. 13, 2004
	Opponent:	7 by Tennessee in Tuscaloosa, Oct. 21, 2017
450-499 Yards Total Offense	Alabama:	496 vs. Arkansas in Tuscaloosa, Oct. 14, 2017 (188 passing, 308 rushing)
	Opponent:	473 by Arkansas in Fayetteville, Oct. 8, 2016 (400 passing, 73 rushing)
500-599 Yards Total Offense	Alabama:	501 vs. Auburn in Tuscaloosa, Nov. 26, 2016 (298 passing, 203 rushing)
	Opponent:	511 by Clemson in Tampa, Jan. 9, 2017 (420 passing, 91 rushing)
600-699 Yards Total Offense	Alabama:	604 vs. Tennessee in Tuscaloosa, Oct. 21, 2017 (332 passing, 272 rushing)
	Opponent:	630 by Auburn in Tuscaloosa, Nov. 29, 2014 (456 passing, 174 rushing)
700+ Yards Total Offense	Alabama:	833 vs. Virginia Tech in Tuscaloosa, Oct. 27, 1973 (748 rushing, 85 passing)
	Opponent:	Has not occurred
800+ Yards Total Offense	Alabama:	833 vs. Virginia Tech in Tuscaloosa, Oct. 27, 1973 (748 rushing, 85 passing)
	Opponent:	Has not occurred
Held Under 200 Yards Total Offense in a Game	Alabama:	172 vs. Tulane in Tuscaloosa, Sept. 13, 2008 (73 passing, 99 rushing)
	Opponent:	108 by Tennessee in Tuscaloosa, Oct. 21, 2017 (44 passing, 64 rushing)
300+ Yards Rushing in a Game	Alabama:	308 vs. Arkansas in Tuscaloosa, Oct. 14, 2017
	Opponent:	302 by Georgia Southern in Tuscaloosa, Nov. 19, 2011
400+ Yards Rushing in a Game	Alabama:	409 vs. Tennessee in Knoxville, Oct. 15, 2016
	Opponent:	485 by USC in Birmingham, Sept. 12, 1970
450+ Yards Rushing in a Game	Alabama:	496 vs. Vanderbilt in Nashville, Sept. 23, 2017
	Opponent:	485 by USC in Birmingham, Sept. 12, 1970
500+ Yards Rushing in a Game	Alabama:	514 vs. Mississippi State in Starkville, Nov. 1, 1986
	Opponent:	Has not occurred
600+ Yards Rushing in a Game	Alabama:	748 vs. Virginia Tech in Tuscaloosa, Oct. 27, 1973
	Opponent:	Has not occurred
700+ Yard Rushing in a Game	Alabama:	748 vs. Virginia Tech in Tuscaloosa, Oct. 27, 1973
	Opponent:	Has not occurred
Held Under 100 Yards Rushing in a Game	Alabama	66 vs. Arkansas in Fayetteville, Oct. 11, 2014
	Alabama: Opponent:	64 by Tennessee in Tuscaloosa, Oct. 21, 2017
Negative Verde Ducking in a Comm		
Negative Yards Rushing in a Game	<u>Alabama:</u> Opponent:	Has not occurred -8 by Western Carolina in Tuscaloosa, Nov. 22, 2014
300-399 Yards Passing	Alabama: Opponent:	<b>332 vs. Tennessee in Tuscaloosa, Oct. 21, 2017</b> 304 by Mississippi State in Starkville, Nov. 14, 2015
400-499 Yards Passing	Alabama: Opponent:	430 vs. Florida Atlantic in Tuscaloosa, Sept. 6, 2014 420 by Clemson in Tampa, Jan. 9, 2017
	υμρυπεπι.	



//

500 Yards Passing	Alabama:	Has not occurred
	Opponent:	528 by LSU in Tuscaloosa, Nov. 3, 2001
leld Under 100 Yards Passing	Alabama:	57 vs. Washington in Atlanta, Dec. 31, 2016
¥	Opponent:	44 by Tennessee in Tuscaloosa, Oct. 21, 2017
00 Yards in Punt Returns	Alabama:	204 vs. LSU in Baton Rouge, Nov. 10, 1947
	Opponent:	Has not occurred
00 Yards in Kickoff Returns	Alabama:	250 vs. Boston College in Birmingham, Sept. 8, 1984
	Opponent:	243 (8) by Virginia Tech in Atlanta, Sept. 5, 2009
cored 50-59 Points in a Game	Alabama:	EQ. vs. Vandashilt in Nachvilla, Cant. 22, 2017
	Opponent:	59 vs. Vanderbilt in Nashville, Sept. 23, 2017 51 by Tennessee in Tuscaloosa, Oct. 26, 2003
cored 60-69 Points in a Game	Alabama: Opponent:	66 vs. Ole Miss in Tuscaloosa, Sept. 30, 2017 Has not occurred
	opponent.	
cored 70-79 Points in a Game	Alabama:	77 vs. Virginia Tech in Tuscaloosa, Oct. 27, 1973
	Opponent:	78 by Vanderbilt in Nashville, Oct. 20, 1906
Cored 80-89 Points in a Game	Alabama:	89 vs. Delta State in Tuscaloosa, Sept. 21, 1950
	Opponent:	Has not occurred
cored 90 or More Points in a Game	Alabama:	110 vs. Marion Institute in Tuscaloosa, Sept. 30, 1922
	Opponent:	Has not occurred
our Interceptions Thrown in a Game	Alabama:	vs. Kent State in Tuscaloosa, Sept. 3, 2011 (AJ McCarron, 2; Phillip Sims, 2)
	Opponent:	by Texas A&M in College Station, Oct. 17, 2015 (Kyle Allen 3; Kyler Murray 1)
ive Interceptions Thrown in a Game	Alabama: Opponent:	vs. Penn State in Tuscaloosa, Oct. 29, 1990 (Gary Hollingsworth, 4; Danny Woodson, 1) by Ole Miss in Tuscaloosa, Sept. 17, 1983 (Kent Austin, 5)
	opponenti	
ive or More Quarterback Sacks in a Game	Alabama:	<b>6 vs. LSU in Tuscaloosa, Nov. 4, 2017</b> 5 by Clemson in Glendale, Jan. 11, 2016
	Opponent:	
ive or More Fumbles	Alabama:	7 vs. South Carolina in Columbia, Sept. 29, 2001 (lost two)
	Opponent:	8 by Arkansas in Fayetteville, Sept. 15, 2012 (lost three)
0 Minutes Time of Possession	Alabama:	42:55 vs. Vanderbilt in Nashville, Sept. 23, 2017
	Opponent:	N/A
ive Turnovers	Alabama:	vs. Ole Miss in Tuscaloosa, Sept. 19, 2015
	Opponent:	by Arkansas in Fayetteville, Sept. 15, 2012
ix Turnovers	Alabama:	vs. Arkansas in Tuscaloosa, Sept. 25, 1999
	Opponent:	by Tennessee in Knoxville, Oct. 26, 2002
	••	
Penalized for 100 Yards	Alabama: Opponent:	120 vs. Wisconsin in Arlington, Sept. 5, 2015 106 by Mississippi in Tuscaloosa, Oct. 17, 2010
	opponent.	
enalized for Less Than 20 Yards	Alabama:	11 yards vs. LSU in Tuscaloosa, Nov. 4, 2017
	Opponent:	14 by Colorado State in Tuscaloosa, Sept. 16, 2017
5 or More Penalties	Alabama:	16 vs. Middle Tennessee in Tuscaloosa, Aug. 31, 2002
	Opponent:	15 by Mississippi State in Starkville, Nov. 11, 2000
Recovered On-side Kick	Alabama:	vs. Clemson in Glendale, Jan. 11, 2016 (Adam Griffith kick/Marlon Humphrey recovery)



W

## **CRIMSON TIDE SPORTS NETWORK**

The multimedia rights holder for The University of Alabama is Crimson Tide Sports Marketing. CTSM is a joint venture of Learfield Communications of Jefferson City, Mo., and IMG College, based in Winston Salem, N.C. Jim Carabin serves as the network's general manager. CTSM may be reached by calling (205) 348-9600.

	Alabama Football on Radio and TV											
Live Radio:	Crimsor	n Tide Sports Network (60-plus stations)										
Live TV:	ESPN Dave Pasch, Greg McElroy, Tom Luginbill											
		CTSM Media Services										
Saturday, Nov. 11	3 p.m. (CT)	Around the SEC Join Tyler Watts and Todd Robbins from Baumhower's Victory Grille										
	4 p.m.	Crimson Tide Tailgate Show Chris Stewart and Phil Savage preview today's game										
	5:20 p.m.	"Nick Saban Show" Eli Gold chats with Alabama head coach Nick Saban about today's game										
	5:30 p.m.	Alabama Football Pregame Show with Eli Gold and Phil Savage and Chris Stewart										
	6 p.m.	Kickoff										
	11 p.m.	Regions Bank 5th Quarter Show Postgame interviews from the Alabama locker room game analysis stats and more.										

## CTSN RADIO AFFILIATES

Anniston	WHMA-FM
Arab	WAFN-FM
Ashland	WCKF-FM
Birmingham	WJOX-AM
Birmingham	WJOX-FM
Brewton	WKNU-FM
Centre	WEIS-AM
Centre	WEIS-FM
Chattanooga, Tenn.	WUUQ-FM
Chattanooga, Tenn.	WUUQ-FM
Cookeville, Tenn.	WATX-AM
Cookeville, Tenn.	WATX-FM
Columbus, Ga.	WIOL-FM
Corinth, Miss.	WADI-FM
<u>Cowan, Tenn.</u>	WZYX-AM
Cullman	WFMH-AM
Decatur	WWTM-AM
Dothan	WBBK-FM
Eufaula	WULA-AM
Florence	WYTK-FM
Ft. Payne	WFPA-AM
Ft. Walton Beach, Fla.	WTKE-FM
Gadsden	WAAX-AM
Georgiana/Greenville	WFXX-FM
Haleyville	WWWH-FM
Hattiesburg, Miss.	WHSY-AM
Hiland, Fla.	W292DM-FM
Huntsville	WUMP-AM
Huntsville	WUMP-FM
Huntsville	WWFF-FM
Huntsville	WVNN-FM
Jackson, Ala.	WHOD-FM
Jackson, Miss.	WJQS-AM
Jackson, Miss.	WJQS-FM
Jasper	WJLX-AM
Jasper	WJLX-FM
Linden/Demopolis	WINL-FM
Lynchburg, Tenn.	WDUC-FM
Meridian	WALT-AM
Meridian	WALT-FM
Mobile	WZEW-FM
Monroeville	WMFC-FM
Montgomery	WLWI-AM
Montgomery	WXFX-HD3
Montgomery	WXFX-FM
Murfreesboro, Tenn.	WPRT-FM
Nashville, Tenn. (Pegram)	WPRI-FM
Nashville, Tenn. (Pegram)	WBUZ-HD2
Opelika/Auburn	WMXA-FM
Opp	WAMI-FM
Panama City Beach, Fla.	WBPC-FM
Port St. Joe / Apalachicola, Fla.	WTKP-FM
Rome, Ga.	WLAQ-AM
Russellville	WGOL-AM
Russellville	WGOL-FM
Scottsboro	WKEA-FM
Selma	WDXX-FM
Selma Spartanburg, S.C.	WDXX-FM WASC-AM
Selma Spartanburg, S.C. Sylacauga	WDXX-FM WASC-AM WFEB-AM
Selma Spartanburg, S.C. Sylacauga Tallassee	WDXX-FM WASC-AM WFEB-AM WTLS-AM
Selma Spartanburg, S.C. Sylacauga Tallassee Tallassee	WDXX-FM WASC-AM WFEB-AM WTLS-AM WTLS-FM
Selma Spartanburg, S.C. Sylacauga Tallassee Tallassee Tupelo, Miss.	WDXX-FM WASC-AM WFEB-AM WTLS-AM
Selma Spartanburg, S.C. Sylacauga Tallassee Tallassee Tupelo, Miss. Tuscaloosa	WDXX-FM WASC-AM WFEB-AM WTLS-AM WTLS-FM
Selma Spartanburg, S.C. Sylacauga Tallassee Tallassee Tupelo, Miss. Tuscaloosa Tuscaloosa	WDXX-FM WASC-AM WFEB-AM WTLS-AM WTLS-FM WZLQ-FM WFFN-FM WNPT-FM
Selma Spartanburg, S.C. Sylacauga Tallassee Tupelo, Miss. Tuscaloosa Tuscaloosa Vernon	WDXX-FM WASC-AM WFEB-AM WTLS-AM WTLS-FM WZL0-FM WFFN-FM WNPT-FM WJEC-FM
Selma Spartanburg, S.C. Sylacauga Tallassee Tallassee Tupelo, Miss. Tuscaloosa Tuscaloosa Vernon West Point, Ga.	WDXX-FM WASC-AM WFEB-AM WTLS-AM WTLS-FM WZL0-FM WFFN-FM WNPT-FM WNPT-FM WJEC-FM WCJM-FM
Selma Spartanburg, S.C. Sylacauga Tallassee Tupelo, Miss. Tuscaloosa Tuscaloosa Vernon	WDXX-FM WASC-AM WFEB-AM WTLS-AM WTLS-FM WZL0-FM WFFN-FM WNPT-FM WJEC-FM



# 2017 ALABAMA ROSTER

NU	UMERICAL ROSTER		No.	Name	Pos.	Class	Ht.	Wt.	Exp.	Hometown/Previous School
	Ben Davis	LB	4	Christopher Allen	LB	Fr.	6-4	239	HS	Baton Rouge, La./Southern Lab School
	Robert Foster	WR	31	Keaton Anderson	DB	R-So.	6-1	201	1L	Florence, Ala./Florence
2	Tony Brown	DB	28	Anthony Averett	DB	R-Sr.	6-0	185	2L	Woodbury, N.J./Woodbury
2	Jalen Hurts	QB	78	Elliot Baker	OL	Jr.	6-7	302	TR S	San Francisco, Calif./Archbishop Riordan/City College of SF
3	Calvin Ridley	WR	36	Markail Benton	LB	Fr.	6-2	237	HS	Phenix City, Ala./Central
3	Daniel Wright	DB	75	Bradley Bozeman	OL	R-Sr.	6-5	314	3L	Roanoke, Ala./Handley
4	Christopher Allen	LB	50	Hunter Brannon	OL	Fr.	6-4	290	HS	Cullman, Ala./Cullman
4	Jerry Jeudy	WR	65	Deonte Brown	OL	R-Fr.	6-4	350	RS	Decatur, Ala./Austin
5	Shvheim Carter	DB	48	Mekhi Brown	LB	R-So.	6-5	241	SQ	Columbus, Ga./Carver
5	Ronnie Clark	RB	2	Tony Brown	DB	Sr.	6-0	198	3L	Beaumont, Texas/Ozen
<u> </u>	Hootie Jones	DB	45	Hunter Bryant	TE	Sr.	6-5	226	SQ	Roswell, Ga./Fellowship Christian School
<u> </u>	DeVonta Smith	WR	49	lsaiah Buggs	DL	Jr.	6-5	293	TR	Ruston, La./Ruston/Mississippi Gulf Coast C.C.
7	Trevon Diggs	DB	97	Joseph Bulovas	PK	Fr.	6-0	212	HS	Mandeville, La./Mandeville
<u>/</u> 8	Josh Jacobs	RB	57	Ryan Burns	LB	So.	6-0	214	SQ	Dallas, Ga./Hillgrove
<u>9</u>	Da'Shawn Hand	DL	5	Shyheim Carter	DB	So.	6-0	195	1L	Kentwood, La./Kentwood
<u>9</u>	Bo Scarbrough	RB	67	Joshua Casher	OL	R-Jr.	6-1	291	1L	Mobile, Ala./St. Paul's
<u> </u>	Mac Jones	QB	5	Ronnie Clark	RB	R-Jr.	6-2	224	2L	Calera, Ala./Calera
10	JK Scott	<u>ир</u> Р	66	Lester Cotton Sr.	OL	Jr.	6-4	324	2L 2L	Tuscaloosa, Ala./Central
10		WR	43	VanDarius Cowan	LB	Fr.	6-4	236	HS	Palm Beach Gardens, Fla./Palm Beach Gardens
$\frac{TT}{12}$	Henry Ruggs III Andy Pappanastos	 PK	1	Ben Davis	LB	R-Fr.	6-4	230	RS	Gordo. Ala./Gordo
<u>12</u>			99	Raekwon Davis	DL	So.	6-7	306	1L	Meridian, Miss./Meridian
$\frac{12}{12}$	Chadarius Townsend	WR	7	Trevon Diggs	DB	So.	6-2	195	1L	Gaithersburg, Md./Avalon School
13	Nigel Knott	DB	<u>/</u> 95	Johnny Dwight	DL	R-Jr.	6-3	301	SQ	Rochelle, Ga./Wilcox County
13	Tua Tagovailoa		<u>95</u> 16			So.			SQ	
14	Tyrell Shavers	WR		Kyle Edwards	QB		6-1	216		Springfield, Va./Lake Braddock Secondary
14	Deionte Thompson	DB	<u>32</u>	Rashaan Evans	LB	Sr.	6-3	234	3L	Auburn, Ala./Auburn
15	Ronnie Harrison	DB	<u>29</u>	Minkah Fitzpatrick	DB	Jr.	6-1	202	2L	Old Bridge, N.J./St. Peter's Prep
16	Kyle Edwards	QB	45	Thomas Fletcher	SN	Fr.	6-2	220	HS	Georgetown, Texas/IMG Academy
16	Jamey Mosley	LB	1	Robert Foster	WR	R-Sr.	6-2	194	3L	Monaca, Pa./Central Valley
17	Cam Sims	WR	<u>69</u>	Joshua Frazier	DL	Sr.	6-4	315	3L	Springdale, Ark./Har-Ber
18	Wheeler Harris	QB	<u>45</u>	Bo Grant	DB	Sr.	6-2	201	SQ	Valley, Ala./Valley
18	Dylan Moses	LB	20	Shaun Dion Hamilton	LB	Sr.	6-0	235	3L	Montgomery, Ala./Carver
19	Xavian Marks	WR	9	Da'Shawn Hand	DL	Sr.	6-4	288	3L	Woodbridge, Va./Woodbridge
20	Shaun Dion Hamilton	LB	34	Damien Harris	RB	Jr.	5-11	221	2L	Richmond, Ky./Madison Southern
21	Jared Mayden	DB	22	Najee Harris	RB	Fr.	6-2	227	HS	Antioch, Calif./Antioch
22	Najee Harris	RB	<u>18</u>	Wheeler Harris	QB	Fr.	6-3	198	HS	Scottsdale, Ariz./Mountain View
23	Rogria Lewis	DB	<u>15</u>	Ronnie Harrison	DB	Jr.	6-3	214	2L	Tallahassee, Fla./FSU University School
24	Brian Robinson Jr.	RB	<u>63</u>	J.C. Hassenauer	OL	Sr.	6-2	295	3L	Woodbury, Minn./East Ridge
25	Xavier McKinney	DB	84	Hale Hentges	TE	Jr.	6-5	249	2L	Jefferson City, Mo./Helias
26	Kyriq McDonald	DB	<u>36</u>	Mac Hereford	WR	So.	6-2	215	SQ	Birmingham, Ala./Woodberry Forest
27	Austin Johnson	WR	<u>41</u>	Chris Herring	WR	So.	6-4	170	SQ	Tampa, Fla./Robinson
28	Anthony Averett	DB	<u>42</u>	Keith Holcombe	LB	R-Jr.	6-4	236	2L	Tuscaloosa, Ala./Hillcrest
29	Minkah Fitzpatrick	DB	2	Jalen Hurts	QB	So.	6-2	218	1L	Houston, Texas/Channelview
30	Mack Wilson	LB	8	Josh Jacobs	RB	So.	5-10	212	1L	Tulsa, Okla./McLain
31	Keaton Anderson	DB	44	Kedrick James	TE	Fr.	6-5	272	HS	Waco, Texas /La Vega
32	Rashaan Evans	LB	33	Anfernee Jennings	LB	R-So.	6-3	262	1L	Dadeville, Ala./Dadeville
33	Anfernee Jennings	LB	4	Jerry Jeudy	WR	Fr.	6-1	187	HS	Deerfield Beach, Fla./Deerfield Beach
34	Damien Harris	RB	27	Austin Johnson	WR	Sr.	6-2	202	SQ	Elba, Ala./Elba
36	Markail Benton	LB	6	Hootie Jones	DB	Sr.	6-2	215	3L	Monroe, La./Neville
36	Mac Hereford	WR	10	Mac Jones	QB	Fr.	6-2	190	HS	Jacksonville, Fla./The Bolles School
37	Donavan Mosley	DB	50	Vohn Keith Jr.	DL	Sr.	6-2	248	SQ	Mobile, Ala./Faith Academy
37	Jonathan Rice	WR	81	Derek Kief	WR	R-Jr.	6-4	204	2L	Cincinnati, Ohio/La Salle
										· · ·



# 2017 ALABAMA ROSTER

	No.	Name	Pos.	Class	Ht.	Wt.	Exp.	Hometown/Last School
RB	90	Jamar King	DL	Sr.	6-4	290	SQ	Detroit, Mich./Denby/Mendocino C.C.
	13	Nigel Knott	DB	R-Fr.	5-11	183	RS	Madison, Miss./Germantown
	76	Scott Lashley	OL	R-Fr.	6-7	310	RS	West Point, Miss./West Point
	70	Alex Leatherwood	OL	Fr.	6-6	322	HS	Pensacola, Fla./Booker T. Washington
	23	Rogria Lewis	DB	Sr.	5-11	196	SQ	Birmingham, Ala./Gardendale
	38	Zavier Mapp	RB	RJr.	5-9	206	SQ	Thomasville, Ga./Thomasville
		Xavian Marks	WR	Jr.	5-8	174	2L	Rosenberg, Texas/George Ranch
		Phidarian Mathis	DL	Fr.	6-4	306	HS	Monroe, La./Neville
		Jared Mayden	DB	So.	6-0	197	1L	Sachse, Texas/Sachse
		Kyrig McDonald	DB	Fr.	5-11	195	HS	Madison, Ala./James Clemens
			DB		6-1	197		Roswell, Ga./Roswell
		Joshua McMillon	LB		6-3	241		Memphis, Tenn./Whitehaven
								Alpharetta, Ga./Blessed Trinity Catholic
		,						Baton Rouge, La./IMG Academy
		1						San Antonio, Texas/James Madison
	-	1	LB		6-5		1L	Mobile, Ala./Theodore
		Chris Owens	OL		6-3	307		Arlington, Texas/Lamar
	-							Montgomery, Ala./Trinity Presbyterian/Ole Miss
					6-1			Meridianville, Ala./Westminster Christian
	-							Birmingham, Ala./Shades Valley
								Annapolis, Md./Gonzaga
	-							Cedar Falls, Iowa/Cedar Falls
								Aliceville, Ala./Pickens Academy
	-							Madison, Ala./Bob Jones
								Madison, Ala./James Clemens
								Madison, Ala./Bob Jones
								Alcoa, Tenn./Webb School of Knoxville
								Fort Lauderdale, Fla./Monarch
		1						Tuscaloosa, Ala./Hillcrest
								Montgomery, Ala./Lee
								Northport, Ala./Tuscaloosa County/IMG Academy
								Denver, Colo./Mullen
	-							Lewisville, Texas/Lewisville
								Monroe, La./Ouachita Parish
								Amite, La./Amite
								New Orleans, La./Brother Martin
	_							Linden, Ala./Linden
								San Jose, Calif./Valley Christian
								Ewa Beach, Hawai'i/St. Louis
								Flint, Texas/Bullard
								Orange, Texas/West Orange-Stark
								Tanner, Ala./Tanner
								Tucson, Ariz./Tucson
								Atlanta, Ga./Mays
								Folsom, Calif./Folsom
								Birmingham, Ala./Wenonah
								Lexington, Ky./Lafayette
								Montgomery, Ala./Carver
	68 77	Taylor Wilson Matt Womack	OL	So. R-So.	6-0 6-7		SU 1L	Huntington Beach, Calif./Mater Dei Hernando, Miss./Magnolia Heights
DL				H-50	h-/	324	11	
	RB           DB           DB           LB           TE           SN           DB           LB           TE           SN           DB           DL           DL           OL           DL	DB13DB76LB70WR23LB38TE19LB93TE21TE26SN25DB40LB52DB40LB52DL18OL37DL16SN79LB12DL37DL58OL58OL58OL58OL51OL31OL31OL11OL24OL11OL31OL31OL38TE13TE38TE12DL39DL59 </td <td>DB13Nigel KnottDB76Scott LashleyLB70Alex LeatherwoodWR23Rogria LewisLB38Zavier MappTE19Xavian MarksB93Phidarian MathisTE21Jared MaydenTE26Kyriq McDonaldSN25Xavier McKinneyDB40Joshua McMillonLB52Scott MeyerDL18Dylan MosesOL37Donavan MosleyDL16Jamey MosleySN79Chris OwensLB12Andy PappanastosDL42Jacob ParkerOL94Da'Ron PayneOL71Ross PierschbacherOL58Daniel PowellOL51Tucker RiddickOL32Jonathan RiceDL51Tucker RiddickOL3Calvin RidleyOL24Brian Robinson Jr.OL11Henry Ruggs IIIOL12SharersOL14Tyrell ShaversOL17Cam SimsOL18Jeffery Stacy Jr.WR83Cam StewartTE13Tua TagovailoaTE14Deionte ThompsonTE12Chadarius TownsendDL39Levi WallaceDL39Levi WallaceDL39Levi WallaceDL</td> <td>DB13Nigel KnottDBDB76Scott LashleyOLLB70Alex LeatherwoodOLWR23Rogria LewisDBB38Zavier MappRBTE19Xavian MarksWRLB93Phidarian MathisDLTE21Jared MaydenDBTE26Kyriq McDonaldDBTE26Kyriq McDonaldDBSN25Xavier McKinneyDBDB40Joshua McMillonLBESScott MeyerSNDL18Dylan MosesLBQL37Donavan MosleyDBDL16Jamey MosleyLBSN79Chris OwensOLLB12Andy PappanastosPKDL42Jacob ParkerTEOL94Da'Ron PayneDLOL71Ross PierschbacherOLOL72Richie PetitbonOLOL58Daniel PowellDLOL60Kendall RandolphOLOL37Jonathan RiceWROL31Calvin RidleyWROL24Brian Robinson Jr.RBOL10JK ScottPOL14Tyrell ShaversWROL14Henry Ruggs IIIWROL14Siterschacy Jr.DBWR83Cam StewartTE</td> <td>DB         13         Nigel Knott         DB         R-Fr.           DB         76         Scott Lashley         OL         R-Fr.           LB         70         Alex Leatherwood         OL         Fr.           WR         23         Rogria Lewis         DB         Sr.           LB         38         Zavier Mapp         RB         R.Jr.           TE         19         Xavian Marks         WR         Jr.           LB         93         Phidarian Mathis         DL         Fr.           TE         21         Jared Mayden         DB         So.           TE         26         Kyriq McDonald         DB         Fr.           DB         40         Joshua McMillon         LB         R-So.           LB         52         Scott Meyer         SN         R-Fr.           DL         16         Jamey Mosley         DB         Jr.           DL         18         Dylan Moses         LB         R-Jr.           SN         79         Chris Owens         OL         R-Fr.           DL         24         Jacob Parker         TE         Sr.           OL         24         Dariel Pow</td> <td>DB         13         Nigel Knott         DB         R-Fr.         5-11           DB         76         Scott Lashley         OL         R-Fr.         6-7           LB         70         Alex Leatherwood         OL         Fr.         6-6           WR         23         Rogria Lewis         DB         Sr.         5-11           LB         38         Zavier Mapp         RB         RJr.         5-9           TE         19         Xavian Marks         WR         Jr.         5-8           LB         93         Phidarian Mathis         DL         Fr.         6-4           TE         21         Jared Mayden         DB         So.         6-0           TE         25         Xavier McKinney         DB         Fr.         6-11           DB         40         Joshua McMillon         LB         R-So.         6-3           SZ         Scott Meyer         SN         R-Fr.         6-2           DL         18         Dylan Moses         LB         R-Jr.         6-10           Jacob Parker         SZ         Scott Meyer         SN         R-Fr.         6-3           J         Dariel Powell</td> <td>DB         13         Nigel Knott         DB         R-Fr.         5-11         183           DB         76         Scott Lashley         OL         R-Fr.         6-7         310           LB         70         Alex Leatherwood         OL         Fr.         6-6         322           VR         23         Rogria Lewis         DB         Sr.         5-11         196           B         Zavier Mapp         RB         R-Jr.         5-9         206           TE         19         Xavian Marks         WR         Jr.         5-8         174           B         Phidarian Mathis         DL         Fr.         6-4         306           TE         21         Jared Mayden         DB         So.         6-0         197           TE         26         Kyriq McDonald         DB         Fr.         6-3         241           LB         So         So.         6-0         197         7         6         306         241           LB         Daloha McMillon         LB         R-So.         6-3         241         LB         50         241         LB         23         201         23         201         &lt;</td> <td>BB         90         Jamar King         DL         Sr.         6-4         290         S0           DB         13         Nigel Knott         DB         R-Fr.         5-11         193         RS           DB         76         Scott Lashley         OL         R-Fr.         6-6         322         HS           VB         23         Rogria Lewis         DB         Sr.         5-11         196         SQ           LB         38         Zavier Mapp         RB         R-Jr.         5-9         206         SQ           TE         19         Xavian Marks         WR         Jr.         5-8         174         2L           LB         33         Phidmarian Mathis         DL         Fr.         6-1         197         1L           LE         Jared Mayden         DB         So.         6-0         197         1L           TE         21         Jared McMilon         LB         Fr.         6-1         197         HS           DB         40         Joshua McMillon         LB         Fr.         6-3         321         RS           DL         37         Donavan Mosley         DB         Jr.</td>	DB13Nigel KnottDB76Scott LashleyLB70Alex LeatherwoodWR23Rogria LewisLB38Zavier MappTE19Xavian MarksB93Phidarian MathisTE21Jared MaydenTE26Kyriq McDonaldSN25Xavier McKinneyDB40Joshua McMillonLB52Scott MeyerDL18Dylan MosesOL37Donavan MosleyDL16Jamey MosleySN79Chris OwensLB12Andy PappanastosDL42Jacob ParkerOL94Da'Ron PayneOL71Ross PierschbacherOL58Daniel PowellOL51Tucker RiddickOL32Jonathan RiceDL51Tucker RiddickOL3Calvin RidleyOL24Brian Robinson Jr.OL11Henry Ruggs IIIOL12SharersOL14Tyrell ShaversOL17Cam SimsOL18Jeffery Stacy Jr.WR83Cam StewartTE13Tua TagovailoaTE14Deionte ThompsonTE12Chadarius TownsendDL39Levi WallaceDL39Levi WallaceDL39Levi WallaceDL	DB13Nigel KnottDBDB76Scott LashleyOLLB70Alex LeatherwoodOLWR23Rogria LewisDBB38Zavier MappRBTE19Xavian MarksWRLB93Phidarian MathisDLTE21Jared MaydenDBTE26Kyriq McDonaldDBTE26Kyriq McDonaldDBSN25Xavier McKinneyDBDB40Joshua McMillonLBESScott MeyerSNDL18Dylan MosesLBQL37Donavan MosleyDBDL16Jamey MosleyLBSN79Chris OwensOLLB12Andy PappanastosPKDL42Jacob ParkerTEOL94Da'Ron PayneDLOL71Ross PierschbacherOLOL72Richie PetitbonOLOL58Daniel PowellDLOL60Kendall RandolphOLOL37Jonathan RiceWROL31Calvin RidleyWROL24Brian Robinson Jr.RBOL10JK ScottPOL14Tyrell ShaversWROL14Henry Ruggs IIIWROL14Siterschacy Jr.DBWR83Cam StewartTE	DB         13         Nigel Knott         DB         R-Fr.           DB         76         Scott Lashley         OL         R-Fr.           LB         70         Alex Leatherwood         OL         Fr.           WR         23         Rogria Lewis         DB         Sr.           LB         38         Zavier Mapp         RB         R.Jr.           TE         19         Xavian Marks         WR         Jr.           LB         93         Phidarian Mathis         DL         Fr.           TE         21         Jared Mayden         DB         So.           TE         26         Kyriq McDonald         DB         Fr.           DB         40         Joshua McMillon         LB         R-So.           LB         52         Scott Meyer         SN         R-Fr.           DL         16         Jamey Mosley         DB         Jr.           DL         18         Dylan Moses         LB         R-Jr.           SN         79         Chris Owens         OL         R-Fr.           DL         24         Jacob Parker         TE         Sr.           OL         24         Dariel Pow	DB         13         Nigel Knott         DB         R-Fr.         5-11           DB         76         Scott Lashley         OL         R-Fr.         6-7           LB         70         Alex Leatherwood         OL         Fr.         6-6           WR         23         Rogria Lewis         DB         Sr.         5-11           LB         38         Zavier Mapp         RB         RJr.         5-9           TE         19         Xavian Marks         WR         Jr.         5-8           LB         93         Phidarian Mathis         DL         Fr.         6-4           TE         21         Jared Mayden         DB         So.         6-0           TE         25         Xavier McKinney         DB         Fr.         6-11           DB         40         Joshua McMillon         LB         R-So.         6-3           SZ         Scott Meyer         SN         R-Fr.         6-2           DL         18         Dylan Moses         LB         R-Jr.         6-10           Jacob Parker         SZ         Scott Meyer         SN         R-Fr.         6-3           J         Dariel Powell	DB         13         Nigel Knott         DB         R-Fr.         5-11         183           DB         76         Scott Lashley         OL         R-Fr.         6-7         310           LB         70         Alex Leatherwood         OL         Fr.         6-6         322           VR         23         Rogria Lewis         DB         Sr.         5-11         196           B         Zavier Mapp         RB         R-Jr.         5-9         206           TE         19         Xavian Marks         WR         Jr.         5-8         174           B         Phidarian Mathis         DL         Fr.         6-4         306           TE         21         Jared Mayden         DB         So.         6-0         197           TE         26         Kyriq McDonald         DB         Fr.         6-3         241           LB         So         So.         6-0         197         7         6         306         241           LB         Daloha McMillon         LB         R-So.         6-3         241         LB         50         241         LB         23         201         23         201         <	BB         90         Jamar King         DL         Sr.         6-4         290         S0           DB         13         Nigel Knott         DB         R-Fr.         5-11         193         RS           DB         76         Scott Lashley         OL         R-Fr.         6-6         322         HS           VB         23         Rogria Lewis         DB         Sr.         5-11         196         SQ           LB         38         Zavier Mapp         RB         R-Jr.         5-9         206         SQ           TE         19         Xavian Marks         WR         Jr.         5-8         174         2L           LB         33         Phidmarian Mathis         DL         Fr.         6-1         197         1L           LE         Jared Mayden         DB         So.         6-0         197         1L           TE         21         Jared McMilon         LB         Fr.         6-1         197         HS           DB         40         Joshua McMillon         LB         Fr.         6-3         321         RS           DL         37         Donavan Mosley         DB         Jr.

FOOTBALL

## ALABAMA CRIMSON TIDE DEPTH CHART

DEFEN	SE						
DE	9	Da'Shawn Hand	6-4	288	Sr.	Woodbridge, Va.	OR
	49	Isaiah Buggs	6-5	293	Jr.	Ruston, La.	
10	89	LaBryan Ray	6-5	272	Fr.	Madison, Ala.	
NG	94 69	Da'Ron Payne Joshua Frazier	6-2 6-4	308 315	Jr. Sr.	Birmingham, Ala. Springdale, Ark.	
	95	Johnny Dwight	6-3	301	R-Jr.	Rochelle, Ga.	
DE	99	Raekwon Davis	6-7	306	So.	Meridian, Miss.	OR
	49	Isaiah Buggs	6-5	293	Jr.	Ruston, La.	
JACK	92 33	Quinnen Williams Anfernee Jennings	<u>6-4</u> 6-3	<u>285</u> 262	R-Fr. R-So.	Birmingham, Ala. Dadeville, Ala.	
UNUK	4	Christopher Allen	6-4	239	Fr.	Baton Rouge, La.	
SAM	16	Jamey Mosley	6-5	248	R-Jr.	Mobile, Ala./Theodore	
	48	Mekhi Brown	6-5 6-3	241	R-So.	Columbus, Ga.	OR
MIKE	40 42	Joshua McMillon Keith Holcombe	6-4	241 236	R-So. R-Jr.	Memphis, Tenn. Tuscaloosa, Ala.	OR
IVIIIL	18	Dylan Moses	6-3	232	Fr.	Baton Rouge, La.	011
WILL	32	Rashaan Evans	6-3	234	Sr.	Auburn, Ala.	
СВ	18 28	Dylan Moses Anthony Averett	<u>6-3</u> 6-0	<u>232</u> 185	Fr. R-Sr.	Baton Rouge, La. Woodbury, N.J.	
GD	20 39	Levi Wallace	6-0	183	Sr.	Tucson, Ariz.	
СВ	39	Levi Wallace	6-0	183	Sr.	Tucson, Ariz.	
	7	Trevon Diggs	6-2	195	So.	Gaithersburg, Md.	
SS	5 29	Shyheim Carter Minkah Fitzpatrick	<u>6-0</u> 6-1	<u>195</u> 202	So. Jr.	Kentwood, La. Old Bridge, N.J.	
00	6	Hootie Jones	6-2	215	Sr.	Monroe, La.	
	25	Xavier McKinney	6-1	197	Fr.	Roswell, Ga.	
FS	15	Ronnie Harrison	6-3	214 194	Jr. R-So.	Tallahassee, Fla.	
STAR	2	Deionte Thompson Tony Brown	<u>6-2</u> 6-0	198	n-su. Sr.	Orange, Texas Beaumont, Texas	OR
0.7.11	5	Shyheim Carter	6-0	195	So.	Kentwood, La.	0
OFFEN	SE						
LT	73	Jonah Williams	6-5	301	So.	Folsom, Calif.	
	70	Alex Leatherwood	6-6	322	Fr.	Pensacola, Fla.	
LG	71 67	Ross Pierschbacher	6-4	303	R-Jr.	Cedar Falls, Iowa	OD.
	67 59	Joshua Casher Dallas Warmack	6-1 6-2	291 308	R-Jr. Jr.	Mobile, Ala. Atlanta, Ga.	OR
С	75	Bradley Bozeman	6-5	314	R-Sr.	Roanoke, Ala.	
80	63	J.C. Hassenauer	6-2	295	Sr.	Woodbury, Minn.	
RG	66 63	Lester Cotton Sr. J.C. Hassenauer	6-4 6-2	324 295	Jr. Sr.	Tuscaloosa, Ala. Woodbury, Minn.	
	65	Deonte Brown	6-4	350	R-Fr.	Decatur, Ala.	
RT	77	Matt Womack	6-7	324	R-So.	Hernando, Miss.	
	74	Jedrick Wills Jr.	6-5	314	Fr.	Lexington, Ky.	
TE	76 84	Scott Lashley Hale Hentges	<u>6-7</u> 6-5	<u>310</u> 249	R-Fr. Jr.	West Point, Miss. Jefferson City, Mo.	
	82	Irv Smith Jr.	6-4	246	So.	New Orleans, La.	
TE-H	82	Irv Smith Jr.	6-4	246	So.	New Orleans, La.	
QB	2	Major Tennison Jalen Hurts	<u>6-5</u> 6-2	245 218	Fr. So.	Flint, Texas Houston, Texas	
QD	13	Tua Tagovailoa	6-1	219	50. Fr.	Ewa Beach, Hi.	
RB	34	Damien Harris	5-11	221	Jr.	Richmond, Ky.	OR
	9	Bo Scarbrough	6-2	235	Jr.	Northport, Ala.	OR
	8 22	Josh Jacobs Najee Harris	5-10 6-2	212 227	So. Fr.	Tulsa, Okla. Antioch, Calif.	OR
WR (Z)	3	Calvin Ridley	6-1	190	Jr.	Fort Lauderdale, Fla.	
	81	Derek Kief	6-4	204	R-Jr.	Cincinnati, Ohio	OR
WR (X)	11	Henry Ruggs III Robert Foster	<u>6-0</u> 6-2	175 194	Fr. R-Sr.	Montgomery, Ala. Monaca, Pa	
VVN (A)	6	DeVonta Smith	6-1	165	n-oi. Fr.	Amite, La.	
WR (H)	17	Cam Sims	6-5	214	Sr.	Monroe, La.	OR
	4	Jerry Jeudy	6-1	187	Fr.	Deerfield Beach, Fla.	
	19	Xavian Marks	5-8	174	Jr.	Rosenberg, Texas	
SPECH	L TEAMS						
PK	12	Andy Pappanastos	5-11	190	R-Sr.	Montgomery, Ala.	
КО	<u>10</u> 10	JK Scott JK Scott	<u>6-6</u> 6-6	204 204	Sr. Sr.	Denver, Colo. Denver, Colo.	
HOLD	10	JK Scott	6-6	204	Sr.	Denver, Colo.	
Р	10	JK Scott	6-6	204	Sr.	Denver, Colo.	
SN	52 45	Scott Meyer Thomas Fletcher	6-2 6-2	226 220	R-Fr.	Alpharetta, Ga.	OR
PR	45 19	Xavian Marks	<u> </u>	174	Fr. Jr.	Georgetown, Texas Rosenberg, Texas	
	7	Trevon Digas	6-2	195	So.	Gaithersburg, Md.	OR
105	11	Henry Ruggs III	6-0	175	Fr.	Montgomery, Ala.	
KOR	7 11	Trevon Diggs	6-2 6 0	195 175	So. Er	Gaithersburg, Md.	OR
	11 19	Henry Ruggs III Xavian Marks	6-0 5-8	175 174	Fr. Jr.	Montgomery, Ala. Rosenberg, Texas	OR
					- **		



CHEDULE/RESULTS/RECORD BREAKDOWN													
Date	Opponent		Score	Overall	Conference	Time	Attend						
Sep 02, 2017	vs #3 FSU	W	24-7	1-0	0-0	3:16	76330						
Sep 09, 2017	FRESNO STATE	W	41-10	2-0	0-0	3:01	101127						
Sep 16, 2017	COLORADO STATE	W	41-23	3-0	0-0	3:11	101821						
* Sep 23, 2017	at Vanderbilt	W	59-0	4-0	1-0	3:07	40350						
* Sep 30, 2017	OLE MISS	W	66-3	5-0	2-0	3:11	101821						
* Oct 07, 2017	at Texas A&M	W	27-19	6-0	3-0	3:18	101058						
* Oct 14, 2017	ARKANSAS	W	41-9	7-0	4-0	3:12	101821						
* Oct 21, 2017	TENNESSEE	W	45-7	8-0	5-0	3:22	101821						
* Nov 04, 2017	#19 LSU	W	24-10	9-0	6-0	3:07	101821						

## TEAM STATISTICS

Team Statistics	UA	OPP
SCORING	368	88
Points Per Game	40.9	9.8
Points Off Turnovers	70	17
FIRST DOWNS	216	123
Rushing	120	40
Passing	85	66
Penalty	11	17
RUSHING YARDAGE	2506	682
Yards gained rushing	2652	951
Yards lost rushing	146	269
Rushing Attempts	413	272
Average Per Rush	6.1	2.5
Average Per Game	278.4	75.8
TDs Rushing PASSING YARDAGE	30 1791	3 1512
Comp-Att-Int	134-217-2	153-282-12
Average Per Pass	8.3	5.4
Average Per Catch	13.4	9.9
Average Per Game	199.0	168.0
TDs Passing	15	6
TOTAL OFFENSE	4297	2194
Total Plays	630	554
Average Per Play	6.8	4.0
Average Per Game	477.4	243.8
KICK RETURNS: #-Yards	11-231	35-653
PUNT RETURNS: #-Yards	27-187	2-5
INT RETURNS: #-Yards	12-189	2-97
KICK RETURN AVERAGE	21.0	18.7
PUNT RETURN AVERAGE	6.9	2.5
INT RETURN AVERAGE	15.8	48.5
FUMBLES-LOST	13-3	12-4
PENALTIES-Yards	46-388	41-281 31.2
Average Per Game PUNTS-Yards	43.1 33-1359	64-2567
Average Per Punt	41.2	40.1
Net punt average	39.8	37.2
KICKOFFS-Yards	71-4523	24-1467
Average Per Kick	63.7	61.1
Net kick average	41.8	39.0
TIME OF POSSESSION/Game	31:59	28:01
3RD-DOWN Conversions	51/120	36/127
3rd-Down Pct	42%	28%
4TH-DOWN Conversions	11/11	5/14
4th-Down Pct	100%	36%
SACKS BY-Yards	29-193	15-87
MISC YARDS	29	0
TOUCHDOWNS SCORED	46	10
FIELD GOALS-ATTEMPTS	15-20	6-7
ON-SIDE KICKS	0-0	0-1
RED-ZONE SCORES	(41-46) 89%	(13-18) 72%
RED-ZONE TOUCHDOWNS PAT-ATTEMPTS	(32-46) 70%	(8-18) 44%
ATTENDANCE	(45-45) 100% 610232	(8-9) 89% 141408
Games/Avg Per Game	6/101705	2/70704
Neutral Site Games	0/101/05	1/76330
Neutral Site Games		1770330

## BREAKDOWN

Overall	9-0
Home	6-0
Away	2-0
Neutral	1-0
SEC	6-0
Non-Conference	3-0
Overtime	0-0
Day	3-0
Night	6-0
Televised	9-0
Non-Televised	0-0
vs. Top 25	2-0
vs. Top 15	1-0
vs. Top 10	1-0
vs. Top 5	1-0
Scores First	8-0
Opponent Scores First	1-0
Leading after 1st Qtr	9-0
Trailing after 1st Qtr	0-0
Tied after 1st Qtr	0-0
Leading at Half	9-0
Trailing at Half	0-0
Tied at Half	0-0
Leading after 3rd Qtr	9-0
Trailing after 3rd Qtr	0-0
Tied after 3rd Qtr	0-0
Wins Coin Toss	6-0
Loses Coin Toss	3-0
Natural Grass	7-0
Artificial Surface	2-0

## **SCORE BY QUARTERS**

	1st	2nd	3rd	4th	OT	Total
Alabama	114	90	104	60	0	368
Opponents	9	20	24	35	0	88

//

## ALABAMA GAME-BY-GAME STATISTICS

			Rushin	g	- 1	Receiving			Passing				Kick Returns				Punt Returns				tot	
Date	Opponent	no.	yds	td	lg	no.	yds	td	lg	cmp-att-int	yds	td	lg	no.	yds	td	lg	no.	yds	td	lg	off
Sep 02	vs FSU	42	173	1	34	10	96	1	53	10-18-0	96	1	53	1	15	0	15	1	19	0	0	269
Sep 09	FRESNO STATE	39	305	3	55	20	192	2	24	20-27-0	192	2	24	1	19	0	19	2	12	0	8	497
Sep 16	COLORADO STATE	39	239	3	27	13	248	2	78	13-21-0	248	2	78	2	42	0	22	1	9	0	9	487
Sep 23	at Vanderbilt	66	496	6	61	17	181	2	34	17-27-0	181	2	34	0	0	0	0	3	33	0	16	677
Sep 30	OLE MISS	51	365	5	46	15	248	3	60	15-24-0	248	3	60	1	22	0	22	4	58	0	21	613
Oct 07	at Texas A&M	44	232	2	75	13	123	1	30	13-22-0	123	1	30	1	39	0	39	3	10	0	12	355
Oct 14	ARKANSAS	43	308	4	75	13	188	1	33	13-21-1	188	1	33	2	40	0	23	5	10	0	10	496
Oct 21	TENNESSEE	53	272	4	23	22	332	2	60	22-33-1	332	2	60	2	36	0	21	5	25	0	12	604
Nov 04	LSU	36	116	2	19	11	183	1	47	11-24-0	183	1	47	1	18	0	18	3	11	0	7	299
Alabama		413	2506	30	75	134	1791	15	78	134-217-2	1791	15	78	11	231	0	39	27	187	0	21	4297
Opponent	S	272	682	3	54	153	1512	6	46	153-282-12	1512	6	46	35	653	0	63	2	5	0	2	2194

Games: 9 • Avg/rush: 6.1 • Avg/catch: 13.4 • Pass effic: 152.05 • KR avg: 21.0 • PR avg: 6.9 • All purpose avg/game: 544.9 • Total offense avg/gm: 477.4

		Та	ckles		Sacks	Fun	nble	Pass I	Defens	e	blkd	PAT A	Attempt	s		off	
Date Opponent	ua	а	total	tfl-yds	no-yds	ff	fr-yds	int-yds	qbh	brup	kick	kick	rush	rcv	saf	t/o	pts
Sep 02 vs FSU	30	32	62	9.0-32	3.0-20	1	1-0	2-0	0	6	2	1-1	0	1	0	8	24
Sep 09 FRESNO STATE	38	24	62	4.0-14	2.0-9	0	0-0	1-30	3	2	0	5-5	0	0	0	3	41
Sep 16 COLORADO STATE	36	45	81	5.0-13	0.0-0	0	0-0	2-65	2	9	0	5-5	0	0	0	14	41
Sep 23 at Vanderbilt	19	18	37	1.0-2	0.0-0	1	1-0	1-1	3	6	0	8-8	0	0	0	7	59
Sep 30 OLE MISS	30	32	62	10.0-43	5.0-30	2	0-0	2-66	9	2	0	9-9	0	0	0	14	66
Oct 07 at Texas A&M	39	40	79	7.0-32	4.0-27	3	2-0	1-0	1	5	0	3-3	0	0	0	7	27
Oct 14 ARKANSAS	41	24	65	9.0-42	5.0-36	1	0-0	1-0	11	6	0	5-5	0	0	0	3	41
Oct 21 TENNESSEE	24	34	58	9.0-44	4.0-34	0	0-0	1-21	8	2	0	6-6	0	0	0	7	45
Nov 04 LSU	32	48	80	9.0-42	6.0-37	0	0-0	1-6	4	4	0	3-3	0	0	0	7	24
Alabama	289	297	586	63.0-264	29.0-193	8	4-0	12-189	41	42	2	45-45	0	1	0	70	368
Opponents	347	332	679	34.0-138	15.0-87	6	3-0	2-97	16	23	1	8-9	0	0	1	17	88

				Pur	nting					Field	Goals			Ki	ckoffs		
Date Opponent	no.	yds	avg	long	blkd	tb	fc	50+	i20	md-att	long	blkd	no.	yds	avg	tb	ob
Sep 02 vs FSU	6	211	35.2	53	0	0	2	1	3	3-5	35	0	6	389	64.8	4	0
Sep 09 FRESNO STATE	3	125	41.7	49	0	0	3	0	3	2-2	24	0	8	505	63.1	3	0
Sep 16 COLORADO STATE	2	100	50.0	59	0	0	2	1	2	2-3	46	0	8	517	64.6	5	0
Sep 23 at Vanderbilt	2	64	32.0	36	0	0	0	0	1	1-1	22	0	10	645	64.5	5	0
Sep 30 OLE MISS	2	85	42.5	55	0	1	1	1	1	1-2	48	0	11	693	63.0	5	0
Oct 07 at Texas A&M	5	146	29.2	46	1	1	1	0	1	2-3	44	0	7	436	62.3	3	0
Oct 14 ARKANSAS	3	131	43.7	55	0	0	3	1	2	2-2	39	0	8	511	63.9	4	0
Oct 21 TENNESSEE	2	84	42.0	50	0	0	2	1	1	1-1	25	0	8	511	63.9	4	0
Nov 04 LSU	8	413	51.6	58	0	0	5	5	6	1-1	40	0	5	316	63.2	3	0
Alabama	33	1359	41.2	59	1	2	19	10	20	15-20	48	0	71	4523	63.7	36	0
Opponents	64	2567	40.1	65	1	0	26	10	18	6-7	52	1	24	1467	61.1	12	1

				Times	Times	Total		Rush	Pass	FGs		Failed	to sco	re inside	RZ	
Date	Opponent		Score	In RZ	Scored	Pts	TDs	TDs	TDs	Made	FGA	Down	Int	Fumb	Half	Game
Sep 02, 2017	vs FSU	W	24-7	4	4	17	1	1	0	3	0	0	0	0	0	0
Sep 09, 2017	FRESNO STATE	W	41-10	5	5	27	3	2	1	2	0	0	0	0	0	0
Sep 16, 2017	COLORADO STATE	W	41-23	3	2	14	2	2	0	0	0	0	0	0	1	0
Sep 23, 2017	at Vanderbilt	W	59-0	7	6	38	5	5	0	1	0	0	0	0	1	0
Sep 30, 2017	OLE MISS	W	66-3	8	8	56	8	5	3	0	0	0	0	0	0	0
Oct 07, 2017	at Texas A&M	W	27-19	4	3	17	2	1	1	1	0	0	0	0	1	0
Oct 14, 2017	ARKANSAS	W	41-9	5	5	31	4	3	1	1	0	0	0	0	0	0
Oct 21, 2017	TENNESSEE	W	45-7	6	5	31	4	3	1	1	0	0	1	0	0	0
Nov 04, 2017	LSU	W	24-10	4	3	21	3	2	1	0	0	0	0	0	1	0
	Totals			46	41	252	32	24	8	9	0	0	1	0	4	0
	(11  of  1/(00 10/))															

41 of 46 (89.1%)

M

## **OPPONENT GAME-BY-GAME STATISTICS**

			Rushin	g		I	Receivir	ıg		Pas	sing			Kio	k Retu	ırns		Pu	nt Retu	urns		tot
Date	Opponent	no.	yds	td	lg	no.	yds	td	lg	cmp-att-int	yds	td	lg	no.	yds	td	lg	no.	yds	td	lg	off
Sep 02	vs FSU	27	40	0	9	19	210	1	38	19-33-2	210	1	38	2	20	0	10	0	0	0	0	250
Sep 09	FRESNO STATE	22	57	0	15	26	216	1	30	26-41-1	216	1	30	5	127	0	63	0	0	0	0	273
Sep 16	COLORADO STATE	40	144	1	29	21	247	2	39	21-38-2	247	2	39	3	70	0	24	0	0	0	0	391
Sep 23	at Vanderbilt	16	40	0	9	7	38	0	10	7-22-1	38	0	10	5	89	0	22	0	0	0	0	78
Sep 30	OLE MISS	26	88	0	44	14	165	0	37	14-29-2	165	0	37	6	84	0	20	0	0	0	0	253
Oct 07	at Texas A&M	40	71	1	20	19	237	1	39	19-29-1	237	1	39	4	52	0	20	1	3	0	0	308
Oct 14	ARKANSAS	29	27	0	13	23	200	1	46	23-43-1	200	1	46	4	65	0	21	0	0	0	0	227
Oct 21	TENNESSEE	30	64	0	18	9	44	0	12	9-16-1	44	0	12	4	94	0	32	0	0	0	0	108
Nov 04	LSU	42	151	1	54	15	155	0	31	15-31-1	155	0	31	2	52	0	29	1	2	0	2	306
Opponent	S	272	682	3	54	153	1512	6	46	153-282-12	1512	6	46	35	653	0	63	2	5	0	2	2194
Alabama		413	2506	30	75	134	1791	15	78	134-217-2	1791	15	78	11	231	0	39	27	187	0	21	4297

Games: 9 • Avg/rush: 2.5 • Avg/catch: 9.9 • Pass effic: 97.80 • KR avg: 18.7 • PR avg: 2.5 • All purpose avg/game: 327.7 • Total offense avg/gm: 243.8

		Та	ckles		Sacks	Fun	nble	Pass I	Defens	e	blkd	PAT A	Attempt	s		off	
Date Opponent	ua	а	total	tfl-yds	no-yds	ff	fr-yds	int-yds	qbh	brup	kick	kick	rush	rcv	saf	t/o	pts
Sep 02 vs FSU	26	50	76	4.0-22	2.0-8	0	0-0	0-0	0	1	0	1-1	0	0	0	0	7
Sep 09 FRESNO STATE	42	32	74	4.0-19	1.0-8	0	0-0	0-0	2	1	0	1-1	0	0	0	0	10
Sep 16 COLORADO STATE	32	38	70	1.0-1	0.0-0	0	0-0	0-0	2	0	0	2-2	0	0	0	0	23
Sep 23 at Vanderbilt	45	52	97	2.0-12	1.0-9	2	0-0	0-0	2	2	0	0-0	0	0	0	0	0
Sep 30 OLE MISS	47	26	73	1.0-2	0.0-0	1	0-0	0-0	1	3	0	0-0	0	0	0	0	3
Oct 07 at Texas A&M	38	30	68	9.0-28	3.0-19	2	1-0	0-0	2	4	1	2-2	0	0	1	7	19
Oct 14 ARKANSAS	38	30	68	4.0-17	2.0-15	0	1-0	1-0	2	2	0	0-1	0	0	0	3	9
Oct 21 TENNESSEE	46	46	92	2.0-3	2.0-3	1	1-0	1-97	2	3	0	1-1	0	0	0	7	7
Nov 04 LSU	33	28	61	7.0-34	4.0-25	0	0-0	0-0	3	7	0	1-1	0	0	0	0	10
Opponents	347	332	679	34.0-138	15.0-87	6	3-0	2-97	16	23	1	8-9	0	0	1	17	88
Alabama	289	297	586	63.0-264	29.0-193	8	4-0	12-189	41	42	2	45-45	0	1	0	70	368

				Pur	nting					Field	Goals	- 1		Ki	ckoffs		
Date Opponent	no.	yds	avg	long	blkd	tb	fc	50+	i20	md-att	long	blkd	no.	yds	avg	tb	ob
Sep 02 vs FSU	7	189	27.0	40	1	0	4	0	2	0-1	0	1	2	130	65.0	1	0
Sep 09 FRESNO STATE	6	222	37.0	53	0	0	1	1	2	1-1	28	0	3	187	62.3	2	0
Sep 16 COLORADO STATE	3	151	50.3	65	0	0	1	1	2	1-1	27	0	4	251	62.8	1	1
Sep 23 at Vanderbilt	9	393	43.7	52	0	0	6	1	1	0-0	0	0	1	65	65.0	1	0
Sep 30 OLE MISS	9	324	36.0	44	0	0	5	0	2	1-1	26	0	2	130	65.0	1	0
Oct 07 at Texas A&M	5	238	47.6	56	0	0	2	2	1	1-1	52	0	4	211	52.8	3	0
Oct 14 ARKANSAS	8	307	38.4	49	0	0	2	0	3	1-1	30	0	3	190	63.3	1	0
Oct 21 TENNESSEE	9	412	45.8	60	0	0	0	4	3	0-0	0	0	2	116	58.0	0	0
Nov 04 LSU	8	331	41.4	52	0	0	5	1	2	1-1	21	0	3	187	62.3	2	0
Opponents	64	2567	40.1	65	1	0	26	10	18	6-7	52	1	24	1467	61.1	12	1
Alabama	33	1359	41.2	59	1	2	19	10	20	15-20	48	0	71	4523	63.7	36	0

				Times	Times	Total		Rush	Pass	FGs		Failed	to sco	re inside	RZ	
Date	Opponent		Score	In RZ	Scored	Pts	TDs	TDs	TDs	Made	FGA	Down	Int	Fumb	Half	Game
Sep 02, 2017	vs FSU	W	24-7	2	1	7	1	0	1	0	1	0	0	0	0	0
Sep 09, 2017	FRESNO STATE	W	41-10	2	1	3	0	0	0	1	0	0	0	0	1	0
Sep 16, 2017	COLORADO STATE	W	41-23	4	4	23	3	1	2	1	0	0	0	0	0	0
Sep 23, 2017	at Vanderbilt	W	59-0	0	0	0	0	0	0	0	0	0	0	0	0	0
Sep 30, 2017	OLE MISS	W	66-3	1	1	3	0	0	0	1	0	0	0	0	0	0
Oct 07, 2017	at Texas A&M	W	27-19	3	2	14	2	1	1	0	0	0	1	0	0	0
Oct 14, 2017	ARKANSAS	W	41-9	3	2	9	1	0	1	1	0	0	0	0	1	0
Oct 21, 2017	TENNESSEE	W	45-7	1	0	0	0	0	0	0	0	0	1	0	0	0
Nov 04, 2017	LSU	W	24-10	2	2	10	1	1	0	1	0	0	0	0	0	0
	Totals			18	13	69	8	3	5	5	1	0	2	0	2	0
	13 of 18 (72.2%)															

ī

.

### TEAM COMPARISON GAME-BY-GAME

			First	Downs		Rushing	Passing		Total Offense	Return	Turn-
Opponent	Score	Total	Rush	Pass	Pen	Number-Yards	Comp-Att-Int	Yards	Plays-Yards	Yards	Overs
FSU	24 - 7	13 / 15	8/4	4 / 10	1 / 1	42-173 / 27-40	10-18-0 / 19-33-2	96 / 210	60-269 / 60-250	34 / 20	0/3
FRESNO STATE	41 - 10	28 / 18	17 / 5	11 / 11	0/2	39-305 / 22-57	20-27-0 / 26-41-1	192 / 216	66-497 / 63-273	61 / 127	0/1
COLORADO STATE	41 - 23	23 / 22	12 / 8	10 / 11	1/3	39-239 / 40-144	13-21-0 / 21-38-2	248 / 247	60-487 / 78-391	116 / 70	0/2
Vanderbilt	59 - 0	38 / 3	24 / 1	12 / 1	2 / 1	66-496 / 16-40	17-27-0 / 7-22-1	181 / 38	93-677 / 38-78	34 / 89	0/2
OLE MISS	66 - 3	26 / 11	14 / 4	11 / 5	1/2	51-365 / 26-88	15-24-0 / 14-29-2	248 / 165	75-613 / 55-253	146 / 84	0/2
Texas A&M	27 - 19	16 / 16	8/4	6/9	2/3	44-232 / 40-71	13-22-0 / 19-29-1	123 / 237	66-355 / 69-308	49 / 55	1/3
ARKANSAS	41 - 9	23 / 15	14 / 3	9/9	0/3	43-308 / 29-27	13-21-1 / 23-43-1	188 / 200	64-496 / 72-227	50 / 65	2 / 1
TENNESSEE	45 - 7	35 / 7	16 / 3	16 / 2	3/2	53-272 / 30-64	22-33-1 / 9-16-1	332 / 44	86-604 / 46-108	82 / 191	2 / 1
LSU	24 - 10	14 / 16	7/8	6/8	1/0	36-116 / 42-151	11-24-0 / 15-31-1	183 / 155	60-299 / 73-306	35 / 54	0 / 1
Totals	368 - 88	216 / 123	120 / 40	85 / 66	11 / 17	413-2506 / 272-682	134-217-2 / 153-282-12	1791 / 1512	630-4297 / 554-2194	607 / 755	5 / 16

	3rd Down	4th Down	Time of	ТОР	Avg	Avg	Avg	Punting	Penalties	
Opponent	Conversions	Conversions	Possession	Margin	Yds/Rush	Yds/Pass	Yds/Play	Number-Avg	Number-Yards	Sacks
FSU	3-16 / 4-13	2-2 / 0-1	32:47 / 27:13	5:34	4.1 / 1.5	5.3 / 6.4	4.5 / 4.2	6-35.2 / 7-27.0	5-30 / 4-30	3/2
FRESNO STATE	4-10 / 3-11	1-1 / 0-0	30:42 / 29:18	1:24	7.8 / 2.6	7.1 / 5.3	7.5 / 4.3	3-41.7 / 6-37.0	4-30 / 1-6	2/1
COLORADO STATE	7-12 / 10-17	0-0 / 1-2	26:07 / 33:53	-7:46	6.1 / 3.6	11.8 / 6.5	8.1 / 5.0	2-50.0 / 3-50.3	4-45 / 3-14	0 / 0
Vanderbilt	9-15 / 1-10	2-2 / 0-0	42:55 / 17:05	25:50	7.5 / 2.5	6.7 / 1.7	7.3 / 2.1	2-32.0 / 9-43.7	6-40 / 5-20	0/1
OLE MISS	7-15 / 0-13	3-3 / 0-2	36:37 / 23:23	13:14	7.2 / 3.4	10.3 / 5.7	8.2 / 4.6	2-42.5 / 9-36.0	7-60 / 3-30	5/0
Texas A&M	4-14 / 3-14	1-1 / 2-4	27:32 / 32:28	-4:56	5.3 / 1.8	5.6 / 8.2	5.4 / 4.5	5-29.2 / 5-47.6	6-50 / 6-45	4/3
ARKANSAS	5-11 / 5-18	0-0 / 2-3	30:27 / 29:33	0:54	7.2 / 0.9	9.0 / 4.7	7.8 / 3.2	3-43.7 / 8-38.4	6-66 / 5-25	5/2
TENNESSEE	7-13 / 1-12	2-2 / 0-1	34:51 / 25:09	9:42	5.1 / 2.1	10.1 / 2.8	7.0 / 2.3	2-42.0 / 9-45.8	7-56 / 9-81	4/2
LSU	5-14 / 9-19	0-0 / 0-1	25:53 / 34:07	-8:14	3.2 / 3.6	7.6 / 5.0	5.0 / 4.2	8-51.6 / 8-41.4	1-11 / 5-30	6/4
Totals	51-120 / 36-127	11-11 / 5-14	287:51 / 252:09	35:42	6.1 / 2.5	8.3 / 5.4	6.8 / 4.0	33-41.2 / 64-40.1	46-388 / 41-281	29 / 15

Note: Game totals are displayed in the format TEAM/OPPONENT for each category

## ALABAMA INDIVIDUAL STATISTICS

Rushing	gp	att	gain	loss	net	avg	td	lg	avg/g	Receiving	gp	no.	yds	avg	td	lg	avg/g
Damien Harris	9	90	735	5	730	8.1	10	75	81.1	Calvin Ridley	9	44	584	13.3	2	78	64.9
Jalen Hurts	9	98	702	86	616	6.3	7	55	68.4	Jerry Jeudy	9	12	208	17.3	1	34	23.1
Bo Scarbrough	9	92	426	10	416	4.5	7	21	46.2	Bo Scarbrough	9	12	86	7.2	0	13	9.6
Najee Harris	9	49	285	3	282	5.8	2	25	31.3	Irv Smith Jr.	9	11	111	10.1	2	34	12.3
Josh Jacobs	7	25	175	1	174	7.0	0	45	24.9	Cam Sims	9	10	155	15.5	0	60	17.2
B. Robinson Jr.	6	17	117	2	115	6.8	1	17	19.2	Robert Foster	9	9	119	13.2	1	52	13.2
Tua Tagovailoa	7	12	109	14	95	7.9	2	23	13.6	Henry Ruggs III	9	6	159	26.5	5	60	17.7
Ronnie Clark	4	17	86	0	86	5.1	1	19	21.5	Josh Jacobs	7	6	96	16.0	1	33	13.7
Calvin Ridley	9	2	17	0	17	8.5	0	13	1.9	Damien Harris	9	6	46	7.7	0	17	5.1
TEAM	7	11	0	25	-25	-2.3	0	0	-3.6	Najee Harris	9	5	23	4.6	0	10	2.6
Total	9	413	2652	146	2506	6.1	30	75	278.4	DeVonta Smith	9	4	79	19.8	1	27	8.8
Opponents	9	272	951	269	682	2.5	3	54	75.8	Hale Hentges	9	4	60	15.0	2	23	6.7
										Xavian Marks	6	1	24	24.0	0	24	4.0
Passing	gp	eff	ic com	p-att-i	nt p	ct	yds	td	lg avg	Derek Kief	9	1	21	21.0	0	21	2.3
Jalen Hurts	9	145.7	7 106	5-175-	1 60	.6 14	406	10	78 156	M. Forristall	3	1	12	12.0	0	12	4.0
Tua Tagovailoa	7	178.1	9 28	3-42-1	66	.7 .3	385	5	60 55	Major Tennison	4	1	9	9.0	0	9	2.2
Total	9	152.0	)5 134	1-217-	2 61	.8 1	791	15	78 199	Jalen Hurts	9	1	-1	-1.0	0	0	-0.1
Opponents	9	97.8	80 153	-282-1	2 54	.3 1!	512	6	46 168	Total	9	134	1791	13.4	15	78	199.0
										Opponents	9	153	1512	9.9	6	46	168.0
										Punt Returns				vg td	lg		
										Trevon Diggs		10		8.6 0	21		
										Xavian Marks		8		.5 0	12		
										Henry Ruggs III		8		5.8 0	16		
										Damien Harris			19 19		0		
										Total		27	187 6	0.9	21		

Opponents





5 2.5 0

2

2

...

## ALABAMA INDIVIDUAL STATISTICS

Interceptions	no.	yds av	g td	lg
Levi Wallace	3	66 22.	01	35
Mack Wilson	3	21 7.	0 0	21
Ronnie Harrison	3	7 2.	3 0	6
Hootie Jones	1	65 65.	0 0	65
M. Fitzpatrick	1	0 0.	0 0	0
Anthony Averett	1	30 30.	0 0	30
Total	12	189 15.	81	65
Opponents	2	97 48.	51	97
Kick Returns	no.	yds av	g td	lg
Henry Ruggs III	9	173 19.	20	23
M. Fitzpatrick	1	39 39.	0 0	39
Trevon Diggs	1	19 19.	0 0	19
Total	11	231 21.	0 0	39
Opponents	35	653 18.	70	63
Fumble Returns	no.	yds av	g td	lg
Total	0	0 0.	0 0	0
Opponents	0	0 0.	0 0	0
		1	P/	т

					PAT						
Scoring	td	fg		kick	rush	rcv	pas	s	dxp	saf	pts
A. Pappanastos	-	14-17	4	5-45	-	-	-		-	-	87
Damien Harris	10	-		-	-	-	-		-	-	60
Jalen Hurts	7	-		-	-	-	1-1		-	-	42
Bo Scarbrough	7	-		-	-	-	-		-	-	42
Henry Ruggs III	5	-		-	-	-	-		-	-	30
Calvin Ridley	2	-		-	-	1	-		-	-	14
Irv Smith Jr.	2	-		-	-	-	-		-	-	12
Najee Harris	2	-		-	-	-	-		-	-	12
Hale Hentges	2	-		-	-	-	-		-	-	12
Tua Tagovailoa	2	-		-	-	-	-		-	-	12
Ronnie Clark	1	-		-	-	-	-		-	-	6
B. Robinson Jr.	1	-		-	-	-	-		-	-	6
DeVonta Smith	1	-		-	-	-	-		-	-	6
Josh Jacobs	1	-		-	-	-	-		-	-	6
Jerry Jeudy	1	-		-	-	-	-		-	-	6
Robert Foster	1	-		-	-	-	-		-	-	6
Levi Wallace	1	-		-	-	-	-		-	-	6
JK Scott	-	1-3		-	-	-	-		-	-	3
Total	46	15-20		5-45	-	1	1-1	· I	-	-	368
Opponents	10	6-7		8-9	-	-	0-1		-	1	88
Total Offense		g play	/S	rush	pass	; t	otal	a١	/g/g		
Jalen Hurts		9 27		616	1406	20	)22	22	24.7		
Damien Harris		9 9	0	730	C	) -	730	8	31.1		
Tua Tagovailoa		7 5	54	95	385	, <u> </u>	180	6	6.8		
Bo Scarbrough		9 9	)2	416	C	) 4	416	4	6.2		
Najee Harris		9 4	9	282	C	)	282	3	31.3		
Josh Jacobs		7 2	25	174	C	) .	174	2	24.9		
B. Robinson Jr.			7	115	C		115		9.2		
Ronnie Clark		-	7	86	C		86		21.5		
Calvin Ridley		9	2	17	C		17	2	1.9		
TEAM		-	2	-25	C		-25		-3.6		
Total		<u>/</u> 9 63		2506	1791		- <u>25</u> 297		- <u>3.0</u> 17.4		
Opponents		9 55	)4	682	1512	2	194	Ζ4	3.8		

Field Goals		fg	pct. 01						lg bl		
A. Pappanastos			82.4 0			4-7	0-			0	
JK Scott		1-3	33.3 0	-0 0-0	) 0-0	1-1	0-	-2	48	0	
FG Sequence	A	labama	а		Орро	onents					
FSU			(25),41,(	(33)	37					-	
Fresno State		24),(22			(28)						
Colorado State		46),52,			(27)						
Vanderbilt		22)	. ,		-						
Ole Miss	4	0,(48)			(26)						
Texas A&M	5	0,(34),	(44)		(52)						
Arkansas	(	39),(21	)		(30)						
Tennessee	(.	25)			-						
LSU	(-	40)			(21)						
Numbers in (parenth	eses	indica	ate field	goal was	made.						
Punting			no.	yds	avg	lg	tb	fc	: i20	50+	blk
JK Scott			32	1359	42.5	59	2	19	) 20	10	1
TEAM			1	0	0.0	0	0	C			
Fotal			-	1359			2				
						59		19			-
Opponents			64	2567	40.1	65	0	26	5 18	10	1
Kickoffs			no.	yds	avg	tb	ob	re	tn	net	vdln
JK Scott				4523		36	0	10			<u>, an</u>
								10	7 4	1 0	
otal					63.7	36	0		.74		23
Opponents			24	1467	61.1	12	1	21	.0 3	9.0	26
All Purpose	g	rush	rcv	pr	kr	ir	to	otal	avg/g	I	
Damien Harris	9	730	46	19	0	0	7	'95	88.3		
lalen Hurts	9	616	-1	0	0	0	6	15	68.3		
Calvin Ridley	9	17	584	0	0	0	6	01	66.8	1	
Bo Scarbrough	9	416	86	0	0	0	5	02	55.8	1	
Henry Ruggs III	9	0	159	46	173	0	3	78	42.0	)	
Vajee Harris	9	282	23	0	0	0	3	05	33.9	)	
Josh Jacobs	7	174	96	0	0	0	2	70	38.6	)	
Jerry Jeudy	9	0	208	0	0	0	2	808	23.1		
Cam Sims	9	0	155	0	0	0	1	55	17.2		
Robert Foster	9	0	119	0	0	0	1	19	13.2		
3. Robinson Jr.	6	115	0	0	0	0		15	19.2		
rv Smith Jr.	9	0	111	0	0	0	1	11	12.3		
Frevon Diggs	8	0	0	86	19	0	1	05	13.1		
Tua Tagovailoa	7	95	0	0	0	0		95	13.6	)	
Ronnie Clark	4	86	0	0	0	0		86	21.5		
DeVonta Smith	9	0	79	0	0	0		79	8.8		
Levi Wallace	9	0	0	0	0	66		66	7.3		
Hootie Jones	9	0	0	0	0	65		65	7.2		
Hale Hentges	-	0	60	0	0	0		60	6.7		
	9	0	00			0		60	10.0	1	
•	9 6	0		36	0	0		00	10.0	'	
Xavian Marks			24		0 39	0		39	4.3		
Xavian Marks M. Fitzpatrick	6	0	24 0	36							
Xavian Marks M. Fitzpatrick Anthony Averett	6 9	0 0	24 0 0	36 0	39	0		39	4.3		
Xavian Marks M. Fitzpatrick Anthony Averett Mack Wilson	6 9 9	0 0 0	24 0 0 0	36 0 0	39 0	0 30		39 30	4.3 3.3		
Kavian Marks M. Fitzpatrick Anthony Averett Mack Wilson Derek Kief	6 9 9 9	0 0 0 0	24 0 0 21	36 0 0 0	39 0 0	0 30 21		39 30 21	4.3 3.3 2.3		
Xavian Marks M. Fitzpatrick Anthony Averett Mack Wilson Derek Kief M. Forristall	6 9 9 9	0 0 0 0 0	24 0 0 21 12	36 0 0 0 0	39 0 0 0	0 30 21 0		39 30 21 21	4.3 3.3 2.3 2.3		
Xavian Marks M. Fitzpatrick Anthony Averett Mack Wilson Derek Kief M. Forristall Major Tennison	6 9 9 9 9 3	0 0 0 0 0	24 0 0 21 12 9	36 0 0 0 0	39 0 0 0 0	0 30 21 0 0		39 30 21 21 12	4.3 3.3 2.3 2.3 4.0		
Xavian Marks M. Fitzpatrick Anthony Averett Mack Wilson Derek Kief M. Forristall Major Tennison Ronnie Harrison	6 9 9 9 3 4	0 0 0 0 0 0	24 0 0 21 12 9 0	36 0 0 0 0 0	39 0 0 0 0 0	0 30 21 0 0 0		39 30 21 21 12 9	4.3 3.3 2.3 2.3 4.0 2.2		
Xavian Marks M. Fitzpatrick Anthony Averett Mack Wilson Derek Kief M. Forristall Major Tennison Ronnie Harrison TEAM Total	6 9 9 3 4 9	0 0 0 0 0 0 0 0 0	24 0 0 21 12 9 0 0	36 0 0 0 0 0 0 0	39 0 0 0 0 0 0	0 30 21 0 0 0 7	-	39 30 21 21 12 9 7 -25	4.3 3.3 2.3 2.3 4.0 2.2 0.8		



///

## ALABAMA DEFENSIVE STATISTICS

			Ta	ckles		Sacks	Pass of	defens	e ,	Fumble	s	blkd	
# Defensive Leaders	gp	ua	а	tot	tfl/yds	no-yds	int-yds		qbh	rcv-yds	ff	kick	saf
15 Ronnie Harrison	9	28	22	50	3.5-20	2.5-18	3-7	2					
20 S. Hamilton	9	20	20	40	5.5-22	2.5-17		2	2	•	1		
99 Raekwon Davis	9	15	25	40	7.0-31	6.5-30			2	1-0			
29 M. Fitzpatrick	9	24	14	38	5.5-25	1.5-15	1-0	5	2		1	1	
6 Hootie Jones	9	21	15	36	1.0-2		1-65	1					
32 Rashaan Evans	7	15	21	36	7.0-31	4.0-28		1	5	1-0	1		
49 Isaiah Buggs	9	15	20	35	1.0-2	0.5-0			7				
94 Da'Ron Payne	9	14	20	34	1.0-7	1.0-7		2	6				
28 Anthony Averett	9	17	13	30	2.0-5		1-30	5					
42 Keith Holcombe	9	13	17	30	2.0-5	1.0-4		3	1	1-0			
39 Levi Wallace	9	15	14	29	4.5-22	2.0-18	3-66	10	1				
33 A. Jennings	7	9	13	22	0.5-0			2	2		2		
30 Mack Wilson	9	9	12	21	0.5-1		3-21	1	3				
2A Tony Brown	9	11	8	19	1.0-3			1	1				
16 Jamey Mosley	8	3	10	13	1.5-2	1.0-1		1	2				
9A Da'Shawn Hand	6	4	9	13	1.5-8	1.0-6				1-0			
14 D. Thompson	9	9	3	12									
3A Daniel Wright	9	4	6	10									
69 Joshua Frazier	9	4	5	9	2.0-6			3	1		1		
92 Q. Williams	9	7	2	9	5.0-17	2.0-10			1				
18 Dylan Moses	8	3	4	7	1.5-17	1.5-17					1		
95 Johnny Dwight	4	4	2	6	2.5-11	1.0-8			1				
4A C. Allen	6	4	2	6	1.0-2				2		1		
25 Xavier McKinney	9	3	2	5	0.5-0								
89 LaBryan Ray	5	2	3	5	2.5-16	1.0-14							
24 Terrell Lewis	1	3	2	5	1.0-4								
5 Shyheim Carter	9	2	3	5				1					
21 Jared Mayden	4	4		4	1.0-3								
47 C. Miller	1	2	1	3	1.0-2								
40 Joshua McMillon	6	3		3									
48 Mekhi Brown	9		3	3									
90 Jamar King	6		3	3				1	1				
7 Trevon Diggs	8	1	1	2				1					
31 Keaton Anderson	9		1	1									
8 Josh Jacobs	7	1		1									
81 Derek Kief	9		1	1									
43 VanDarius Cowan	2								1				
34 Damien Harris	9											1	
Total	9	289	297	586	63-264	29-193	12-189	42	41	4-0	8	2	
Opponents	9		332	679	34-138	15-87	2-97	23	16		6	1	1

W

## PARTICIPATION CHART

##	PLAYER	GP-GS	FSU	FS	CSU	VANDY	OM	TAMU	AR	UT	LSU
2B	B. Robinson Jr.	6/-				XXX	XXX	XXX	XXX	XXX	XXX
82	Irv Smith Jr.	9/3	START	XXX	XXX	XXX	START	START	XXX	XXX	XXX
74	J. Wills Jr.	8/1		XXX	XXX	XXX	START	XXX	XXX	XXX	XXX
4A	C. Allen	6/-		XXX	XXX	XXX	XXX		XXX	XXX	
31	Keaton Anderson	9/-	XXX								
28	Anthony Averett	9/9	START								
75	Bradley Bozeman	9/9	START								
65	Deonte Brown	9/-	XXX								
48	Mekhi Brown	9/-	XXX								
2A	Tony Brown	9/-	XXX								
49	Isaiah Buggs	9/8	START	XXX	START						
5	Shyheim Carter	9/-	XXX								
67	Josh Casher	5/-		XXX		XXX	XXX		XXX	XXX	
5A 66	Ronnie Clark	4/- 9/9	START	START	CTADT	XXX	XXX START	START	XXX	XXX	CTADT
43	Lester Cotton VanDarius Cowan	2/-	START		START	START			START	START XXX	START XXX
43 99	Raekwon Davis	9/5	XXX	START	XXX	XXX	XXX	START	START	START	START
7	Trevon Diggs	8/1	START	XXX	XXX	XXX	XXX		XXX	XXX	XXX
, 95	Johnny Dwight	4/-		XXX	XXX		XXX		XXX		
32	Rashaan Evans	7/7	START			START	START	START	START	START	START
29	M. Fitzpatrick	9/9	START								
45	Thomas Fletcher	9/-	XXX								
87	M. Forristall	3/-	XXX	XXX	XXX						
1	Robert Foster	9/8	START	START	START	START	XXX	START	START	START	START
69	Joshua Frazier	9/-	XXX								
4D	Bo Grant	1/-					XXX				
20	S. Hamilton	9/9	START								
9A	Da'Shawn Hand	6/5	START	START	START	START	START				XXX
34	Damien Harris	9/9	START								
22	Najee Harris	9/-	XXX								
15	Ronnie Harrison	9/9	START								
63	J.C. Hassenauer	4/-				XXX	XXX		XXX	XXX	
84	Hale Hentges	9/8	START	START	XXX	START	START	START	START	START	START
42	Keith Holcombe	9/2	XXX	START	START	XXX	XXX	XXX	XXX	XXX	XXX
2	Jalen Hurts	9/9 9/-	START								
11 8	Henry Ruggs III	9/- 7/1	XXX	XXX	XXX START	XXX	XXX XXX	XXX XXX	XXX XXX	XXX XXX	XXX XXX
o 44	Josh Jacobs Kedrick James	4/-				XXX XXX	XXX		XXX	XXX	
33	A. Jennings	7/7	START			START	START	START	START	START	START
4	Jerry Jeudy	9/-	XXX								
6	Hootie Jones	9/8	START	START	START	START	START	START	XXX	START	START
56	Brandon Kennedy	3/-		XXX		XXX	XXX				
81	Derek Kief	9/-	XXX								
90	Jamar King	6/-	XXX	XXX	XXX	XXX	XXX		XXX		
1B	Nigel Knott	2/-					XXX	XXX			
76	Scott Lashley	2/-				XXX	XXX				
70	A. Leatherwood	5/-		XXX		XXX	XXX		XXX	XXX	
24	Terrell Lewis	1/-	XXX								
19	Xavian Marks	6/-		XXX		XXX	XXX		XXX	XXX	XXX
21	Jared Mayden	4/-	XXX	XXX			XXX		XXX		
25	Xavier McKinney	9/-	XXX								
40	Joshua McMillon	6/-		XXX	XXX	XXX	XXX		XXX		XXX
52	Scott Meyer	9/-	XXX								
47	C. Miller	1/- 8/-	XXX								
8A	Dylan Moses		XXX	XXX	CTADT	XXX	XXX	XXX	XXX	XXX	XXX
16 79	Jamey Mosley Chris Owens	8/3 2/-	XXX	START XXX	START	XXX	XXX	XXX	START	XXX	XXX
12	A. Pappanastos	2/- 9/-	XXX								
94	Da'Ron Payne	9/9	START								
72	Richie Petitbon	3/-					XXX		XXX	XXX	
71	Pierschbacher	9/9	START								
89	LaBryan Ray	5/-					XXX	XXX	XXX	XXX	XXX
3	Calvin Ridley	9/9	START								
9	Bo Scarbrough	9/-	XXX								
10	JK Scott	9/-	XXX								
17	Cam Sims	9/6	XXX	START	START	START	XXX	XXX	START	START	START
6A	DeVonta Smith	9/-	XXX								
13	Tua Tagovailoa	7/-		XXX							
88	Major Tennison	4/-				XXX	XXX		XXX	XXX	
14	D. Thompson	9/-	XXX								
39	Levi Wallace	9/8	XXX	START							
73	Jonah Williams	9/9	START								
92	Q. Williams	9/-	XXX								
30	Mack Wilson	9/-	XXX								
77 3A	Matt Womack Daniel Wright	9/9 9/-	START XXX	START							
JA	Daniel Wright	71-	~~~	~~~	~~~	~~~	~~~	~~~	~~~	~~~	XXX

\_\_\_\_

FOOTBALL

## ALABAMA RUSHING/RECEIVING/PASSING GAME-BY-GAME

RUSHING	No-Yds/TD	FSU	FS	CSU	VANDY	OM	TAMU	AR	UT	LSU
Damien Harris	90-730/10	9-73/1	6-32/1	11-53/1	12-151/3	7-67/0	14-124/1	9-125/2	13-72/1	9-33/0
Jalen Hurts	98-616/7	15-55/0	10-154/2	11-103/1	9-48/0	10-101/1	14-56/1	10-41/1	5-14/0	14-44/1
Bo Scarbrough	92-416/7	15-40/0	6-36/0	12-66/1	11-79/2	6-18/1	15-55/0	7-65/0	9-18/2	11-39/1
Najee Harris	49-282/2	3-5/0	13-70/0	4-11/0	10-70/0	7-43/1	-	5-33/1	7-50/0	-
Josh Jacobs	25-174/0	DNP	DNP	1-6/0	4-28/0	2-51/0	-	9-39/0	8-47/0	1-3/0
B. Robinson Jr.	17-115/1	DNP	DNP	DNP	5-51/1	7-34/0	-	2-7/0	3-23/0	-
Tua Tagovailoa	12-95/2	DNP	3-0/0	-	1-22/0	4-37/1	-	-	4-36/1	DNP
Ronnie Clark	17-86/1	DNP	DNP	DNP	10-48/0	5-22/1	DNP	-	2-16/0	DNP
Calvin Ridley	2-17/0	-	1-13/0	-	1-4/0	-	-	-	-	-
TEAM	1125/0	-	DNP	DNP	35/0	38/0	13/0	12/0	24/0	13/0
RECEIVING	No-Yds/TD	FSU	FS	CSU	VANDY	OM	TAMU	AR	UT	LSU
Calvin Ridley	44-584/2	7-82/1	5-45/0	3-92/1	5-43/0	4-60/0	5-68/0	4-51/0	8-82/0	3-61/0
Jerry Jeudy	12-208/1	-	1-8/0	-	3-68/1	2-31/0	2-24/0	1-29/0	3-48/0	-
Henry Ruggs III	6-159/5	-	1-16/1	-	-	1-8/1	1-8/1	1-20/1	1-60/1	1-47/0
Cam Sims	10-155/0	-	3-28/0	1-7/0	1-11/0	1-60/0	-	2-20/0	1-14/0	1-15/0
Robert Foster	9-119/1	-	2-23/0	1-52/1	15/0	2-25/0	1-1/0	-	-	2-23/0
Irv Smith Jr.	11-111/2	-	2-7/0	-	2-14/0	1-4/0	1-1/0	-	3-60/1	2-25/1
Josh Jacobs	6-96/1	DNP	DNP	-	-	2-36/1	-	2-36/0	2-24/0	-
Bo Scarbrough	12-86/0	1-4/0	2-15/0	3-36/0	1-2/0	-	3-21/0	1-8/0	-	1-0/0
DeVonta Smith	4-79/1	-	-	1-24/0	1-27/1	-	-	1-16/0	-	1-12/0
Hale Hentges	4-60/2	-	1-23/1	-	-	1-3/1	-	-	2-34/0	-
Damien Harris	6-46/0	1-11/0	17/0	2-25/0	1-9/0	-	-	1-8/0	-	-
Xavian Marks	1-24/0	DNP	1-24/0	DNP	-	-	DNP	-	-	-
Najee Harris	5-23/0	-	1-10/0	1-0/0	1-3/0	-	-	-	2-10/0	-
Derek Kief	1-21/0	-	-	-	-	1-21/0	-	-	-	-
M. Forristall	1-12/0	-	-	1-12/0	DNP	DNP	DNP	DNP	DNP	DNP
Major Tennison	1-9/0	DNP	DNP	DNP	1-9/0	-	DNP	-	-	DNP
Jalen Hurts	11/0	11/0	-	-	-	-	-	-	-	-
#2 Jalen Hurts	Co	omp	Att	Int	Pct	Yards	TD L	ong	Sacked	Ef

#2 Jalen Hurts	Comp	Att	Int	Pct	Yards	TD L	ong	Sacked	Effic
FSU	10	18	0	55.6	96	1	53	2-8	118.69
Fresno State	14	18	0	77.8	128	1	23	0-0	155.84
Colorado State	12	17	0	70.6	248	2	78	0-0	231.95
Vanderbilt	9	17	0	52.9	78	0	12	1-9	91.48
Ole Miss	12	19	0	63.2	197	2	60	0-0	184.99
Texas A&M	13	22	0	59.1	123	1	30	3-19	121.05
Arkansas	12	19	1	63.2	155	1	29	2-15	138.53
Tennessee	13	21	0	61.9	198	1	34	2-3	156.82
LSU	11	24	0	45.8	183	1	47	4-25	123.63
TOTALS	106	175	1	60.6	1406	10	78	14-79	145.77

#13 Tua Tagovailoa	Comp	Att	Int	Pct	Yards	TD I	ong	Sacked	Effic
Fresno State	6	9	0	66.7	64	1	24	1-8	163.07
Colorado State	1	4	0	25.0	0	0	0	0-0	25.00
Vanderbilt	8	10	0	80.0	103	2	34	0-0	232.52
Ole Miss	3	5	0	60.0	51	1	22	0-0	211.68
Arkansas	1	2	0	50.0	33	0	33	0-0	188.60
Tennessee	9	12	1	75.0	134	1	60	0-0	179.63
TOTALS	28	42	1	66.7	385	5	60	1-8	178.19



W

Ţ

Total Tackles	UA-A	Total	FSU	FS	CSU	VANDY	OM	TAMU	AR	UT	LSU
Ronnie Harrison	28-22	50	3-2	5-3	2-3	0-2	3-0	4-4	6-4	2-1	3-3
Raekwon Davis	15-25	40	1-0	3-5	1-3	-	1-0	3-5	2-3	2-2	2-7
S. Hamilton	20-20	40	5-3	1-0	3-3	2-3	1-2	3-2	3-3	0-3	2-1
M. Fitzpatrick	24-14	38	4-1	1-1	3-3	1-1	5-3	3-2	4-0	1-2	2-1
Hootie Jones	21-15	36	1-1	4-0	1-1	1-2	3-3	3-2	3-0	1-5	4-1
Rashaan Evans	15-21	36	0-5	DNP	DNP	1-0	2-1	1-4	3-3	4-2	4-6
Isaiah Buggs	15-20	35	1-1	-	1-3	1-2	1-2	6-4	2-1	2-5	1-2
Da'Ron Payne	14-20	34	2-3	3-1	4-2	1-0	1-6	2-4	-	1-0	0-4
Keith Holcombe	13-17	30	0-1	4-3	4-5	0-1	1-1	3-1	-	0-2	1-3
Anthony Averett	17-13	30	3-3	3-1	3-1	2-1	2-2	1-2	1-1	1-0	1-2
Levi Wallace	15-14	29	1-1	1-0	2-3	0-1		2-3	2-1	4-2	3-3
A. Jennings	9-13	22	-	DNP	DNP	1-1	1-2	3-4	1-1	1-3	2-2
Mack Wilson	9-12	21	1-2	2-2	1-3	3-0	0-2	0-1	1-2	1-0	
Tony Brown	11-8	19	0-1	1-1	2-1	2-0	2-0	1-0	1-1	1-1	1-3
Jamey Mosley	3-10	13	0-1	1-1	0-2	1-0	DNP	-	0-2	0-1	1-3
Da'Shawn Hand	4-9	13	-	1-1	0-3	1-2	2-1	DNP	DNP	DNP	0-2
D. Thompson	9-3	12	-	2-0	2-1	-	-	0-1	3-0	2-1	-
Daniel Wright	4-6	10	1-0	-	0-1	0-2	1-3	1-0	1-0	-	-
Q. Williams	7-2	9	1-0	-	-	-	2-0	1-0	-	-	3-2
Joshua Frazier	4-5	9	0-1	-	0-1	-	0-2	1-0	1-0	1-1	1-0
Dylan Moses	3-4	7	1-0	0-2	DNP	1-0	-	-	-	0-1	1-1
Johnny Dwight	4-2	6	DNP	2-1	1-1	DNP	-	DNP	1-0	DNP	DNP
C. Allen	4-2	6	DNP	-	3-2	-	1-0	DNP	-	-	DNP
Terrell Lewis	3-2	5	3-2	DNP	DNP	DNP	DNP	DNP	DNP	DNP	DNP
Xavier McKinney	3-2	5	-	1-1	2-0	-	0-1	-	-	-	-
Shyheim Carter	2-3	5	0-1	-	1-0	-	1-1	-	0-1	-	-
LaBryan Ray	2-3	5	DNP	DNP	DNP	DNP	-	1-1	1-0	0-1	0-1
Jared Mayden	4-0	4	-	2-0	DNP	DNP	-	DNP	2-0	DNP	DNP
Jamar King	0-3	3	-	0-1	0-1	-	-	DNP	0-1	DNP	DNP
C. Miller	2-1	3	2-1	DNP	DNP	DNP	DNP	DNP	DNP	DNP	DNP
Joshua McMillon	3-0	3	DNP	1-0	-	1-0	-	DNP	1-0	DNP	-
Mekhi Brown	0-3	3	0-1	-	0-2	-	-	-	-	-	-
Trevon Diggs	1-1	2	0-1	-	-	-	-	DNP	1-0	-	-
Josh Jacobs	1-0	1	DNP	DNP	-	-	-	-	1-0	-	-
Derek Kief	0-1	1	-	-	-	-	-	-	-	-	0-1
Keaton Anderson	0-1	1	-	-	-	-	-	-	-	0-1	-

//

## SUPERLATIVES

VIDUAL	CAME	LICUS

		INDIVIDUAL GAME HIGHS			OPPONENT INDIVIDUAL GAME HIGHS
Rushes	15 Ja	alen Hurts vs FSU (Sep 02, 2017)	Rushes	19	Derrius Guice, vs LSU (Nov 04, 2017)
	15 B	o Scarbrough vs FSU (Sep 02, 2017)	Yards Rushing	101	Jordan Wilkins, vs Ole Miss (Sep 30, 2017)
		o Scarbrough at Texas A&M (Oct 07, 2017)	TD Rushes	1	STEVENS, N., vs Colorado State (Sep 16, 2017)
Yards Rushing TD Rushes		alen Hurts vs Fresno State (Sep 09, 2017) amien Harris at Vanderbilt (Sep 23, 2017)		1	Kellen Mond, at Texas A&M (Oct 07, 2017)
Long Rush		amien Harris at Texas A&M (Oct 07, 2017)	Law & Death	1	Darrel Williams, vs LSU (Nov 04, 2017)
5		amien Harris vs Arkansas (Oct 14, 2017)	Long Rush Pass attempts	54 42	Darrel Williams, vs LSU (Nov 04, 2017) Cole Kelley, vs Arkansas (Oct 14, 2017)
Pass attempts		alen Hurts vs LSU (Nov 04, 2017)	Pass completions	23	Cole Kelley, vs Arkansas (Oct 14, 2017) Cole Kelley, vs Arkansas (Oct 14, 2017)
Pass completions Yards Passing		alen Hurts vs Fresno State (Sep 09, 2017) alen Hurts vs Colorado State (Sep 16, 2017)	Yards Passing	247	STEVENS, N., vs Colorado State (Sep 16, 2017)
TD Passes		alen Hurts vs Colorado State (Sep 16, 2017)	TD Passes	2	STEVENS, N., vs Colorado State (Sep 16, 2017)
	2 T	ua Tagovailoa at Vanderbilt (Sep 23, 2017)	Long Pass	46	Cole Kelley, vs Arkansas (Oct 14, 2017)
		alen Hurts vs Ole Miss (Sep 30, 2017)	Receptions	8	JOHNSON, Keesea, vs Fresno State (Sep 09, 2017)
Long Pass Receptions		alen Hurts vs Colorado State (Sep 16, 2017) alvin Ridley vs Tennessee (Oct 21, 2017)	Yards Receiving TD Receptions	81 2	GALLUP, M., vs Colorado State (Sep 16, 2017) JACKSON, W., vs Colorado State (Sep 16, 2017)
Yards Receiving		alvin Ridley vs Colorado State (Sep 16, 2017)	Long Reception	46	Jordan Jones, vs Arkansas (Oct 14, 2017)
TD Receptions	1 C	alvin Ridley vs FSU (Sep 02, 2017)	Field Goals	1	CAMACHO, Jimmy, vs Fresno State (Sep 09, 2017)
		ale Hentges vs Fresno State (Sep 09, 2017)		1	BRYAN, W., vs Colorado State (Sep 16, 2017)
		enry Ruggs III vs Fresno State (Sep 09, 2017) alvin Ridley vs Colorado State (Sep 16, 2017)		1	Gary Wunderlich, vs Ole Miss (Sep 30, 2017)
		obert Foster vs Colorado State (Sep 16, 2017)		1 1	Daniel LaCamera, at Texas A&M (Oct 07, 2017) Connor Limpert, vs Arkansas (Oct 14, 2017)
		erry Jeudy at Vanderbilt (Sep 23, 2017)		1	Connor Culp, vs LSU (Nov 04, 2017)
		eVonta Smith at Vanderbilt (Sep 23, 2017) osh Jacobs vs Ole Miss (Sep 30, 2017)	Long Field Goal	52	Daniel LaCamera, at Texas A&M (Oct 07, 2017)
		enry Ruggs III vs Ole Miss (Sep 30, 2017)	Punts	9	Sam Loy, at Vanderbilt (Sep 23, 2017)
		ale Hentges vs Ole Miss (Sep 30, 2017)		9	Daniel, T., vs Tennessee (Oct 21, 2017)
		enry Ruggs III at Texas A&M (Oct 07, 2017)	Punting Avg Long Punt	50.3 65	STONEHOUSE, R., vs Colorado State (Sep 16, 2017) STONEHOUSE, R., vs Colorado State (Sep 16, 2017)
		enry Ruggs III vs Arkansas (Oct 14, 2017) enry Ruggs III vs Tennessee (Oct 21, 2017)	Punts inside 20	3	Blake Johnson, vs Arkansas (Oct 14, 2017)
		v Smith Jr. vs Tennessee (Oct 21, 2017)	1 4113 115146 20	3	Daniel, T., vs Tennessee (Oct 21, 2017)
	1 Ir	v Smith Jr. vs LSU (Nov 04, 2017)	Long Punt Return	2	DJ Chark, vs LSU (Nov 04, 2017)
Long Reception		alvin Ridley vs Colorado State (Sep 16, 2017)	Long Kickoff Return	63	SCOTT, Da'Mari, vs Fresno State (Sep 09, 2017)
Field Goals Long Field Goal		. Pappanastos vs FSU (Sep 02, 2017) < Scott vs Ole Miss (Sep 30, 2017)	Tackles	16	Tyrel Dodson, at Texas A&M (Oct 07, 2017)
Punts		< Scott vs LSU (Nov 04, 2017)	Sacks	1.0 1.0	Sweat, J, vs FSU (Sep 02, 2017) ALLISON, J., vs Fresno State (Sep 09, 2017)
Punting Avg		< Scott vs LSU (Nov 04, 2017)		1.0	Tre Herndon, at Vanderbilt (Sep 23, 2017)
Long Punt Punts inside 20		C Scott vs Colorado State (Sep 16, 2017)		1.0	Tyrel Dodson, at Texas A&M (Oct 07, 2017)
Long Punt Return		K Scott vs LSU (Nov 04, 2017) revon Diggs vs Ole Miss (Sep 30, 2017)		1.0	Otaro Alaka, at Texas A&M (Oct 07, 2017)
Long Kickoff Return	39 M	I. Fitzpatrick at Texas A&M (Oct 07, 2017)		1.0	De'Jon Harris, vs Arkansas (Oct 14, 2017)
Tackles		aiah Buggs at Texas A&M (Oct 07, 2017)		1.0 1.0	Shamburger, S., vs Tennessee (Oct 21, 2017) Warrior, N., vs Tennessee (Oct 21, 2017)
		onnie Harrison vs Arkansas (Oct 14, 2017) ashaan Evans vs LSU (Nov 04, 2017)		1.0	C. LaCouture, vs LSU (Nov 04, 2017)
	10 11				
Sacks	2.0 R	ashaan Evans vs Arkansas (Oct 14, 2017)		1.0	Corey Thompson, vs LSU (Nov 04, 2017)
	2.0 L	evi Wallace vs Tennessee (Oct 21, 2017)		1.0	Greg Gilmore, vs LSU (Nov 04, 2017)
Sacks Tackles For Loss	2.0 Lo 3.5 S	evi Wallace vs Tennessee (Oct 21, 2017) . Hamilton vs FSU (Sep 02, 2017)	Tackles For Loss	1.0 2.5	Greg Gilmore, vs LSU (Nov 04, 2017) Tyrel Dodson, at Texas A&M (Oct 07, 2017)
Tackles For Loss	2.0 Lo 3.5 S 3.5 R	evi Wallace vs Tennessee (Oct 21, 2017) . Hamilton vs FSU (Sep 02, 2017) ashaan Evans vs Arkansas (Oct 14, 2017)	Tackles For Loss Interceptions	1.0 2.5 1	Greg Gilmore, vs LSU (Nov 04, 2017) Tyrel Dodson, at Texas A&M (Oct 07, 2017) K. Richardson, vs Arkansas (Oct 14, 2017)
	2.0 Lo 3.5 S 3.5 R	evi Wallace vs Tennessee (Oct 21, 2017) . Hamilton vs FSU (Sep 02, 2017)		1.0 2.5	Greg Gilmore, vs LSU (Nov 04, 2017) Tyrel Dodson, at Texas A&M (Oct 07, 2017)
Tackles For Loss	2.0 Lo 3.5 S 3.5 R	evi Wallace vs Tennessee (Oct 21, 2017) . Hamilton vs FSU (Sep 02, 2017) ashaan Evans vs Arkansas (Oct 14, 2017)		1.0 2.5 1	Greg Gilmore, vs LSU (Nov 04, 2017) Tyrel Dodson, at Texas A&M (Oct 07, 2017) K. Richardson, vs Arkansas (Oct 14, 2017)
Tackles For Loss	2.0 Lu 3.5 S 3.5 R 2 Lu	avi Wallace vs Tennessee (Oct 21, 2017) . Hamilton vs FSU (Sep 02, 2017) ashaan Evans vs Arkansas (Oct 14, 2017) avi Wallace vs Ole Miss (Sep 30, 2017) <b>TEAM GAME HIGHS</b>	Interceptions	1.0 2.5 1 1	Greg Gilmore, vs LSU (Nov 04, 2017) Tyrel Dodson, at Texas A&M (Oct 07, 2017) K. Richardson, vs Arkansas (Oct 14, 2017) Bituli, D., vs Tennessee (Oct 21, 2017) OPPONENT TEAM GAME HIGHS
Tackles For Loss Interceptions Rushes	2.0 Lu 3.5 S 3.5 R 2 Lu	avi Wallace vs Tennessee (Oct 21, 2017) . Hamilton vs FSU (Sep 02, 2017) ashaan Evans vs Arkansas (Oct 14, 2017) avi Wallace vs Ole Miss (Sep 30, 2017) TEAM GAME HIGHS at Vanderbilt (Sep 23, 2017)	Rushes	1.0 2.5 1 1	Greg Gilmore, vs LSU (Nov 04, 2017) Tyrel Dodson, at Texas A&M (Oct 07, 2017) K. Richardson, vs Arkansas (Oct 14, 2017) Bituli, D., vs Tennessee (Oct 21, 2017) OPPONENT TEAM GAME HIGHS vs LSU (Nov 04, 2017)
Tackles For Loss	2.0 Lu 3.5 S 3.5 R 2 Lu	evi Wallace vs Tennessee (Oct 21, 2017) Hamilton vs FSU (Sep 02, 2017) ashan Evans (Oct 14, 2017) evi Wallace vs Ole Miss (Sep 30, 2017) TEAM GAME HIGHS at Vanderbilt (Sep 23, 2017) at Vanderbilt (Sep 23, 2017)	Rushes Yards Rushing	1.0 2.5 1 1 42 151	Greg Gilmore, vs LSU (Nov 04, 2017) Tyrel Dodson, at Texas A&M (Oct 07, 2017) K. Richardson, vs Arkansas (Oct 14, 2017) Bituli, D., vs Tennessee (Oct 21, 2017) OPPONENT TEAM GAME HIGHS vs LSU (Nov 04, 2017) vs LSU (Nov 04, 2017)
Tackles For Loss Interceptions Rushes Yards Rushing	2.0 Li 3.5 S 3.5 R 2 Li 66 496	avi Wallace vs Tennessee (Oct 21, 2017) . Hamilton vs FSU (Sep 02, 2017) ashaan Evans vs Arkansas (Oct 14, 2017) avi Wallace vs Ole Miss (Sep 30, 2017) TEAM GAME HIGHS at Vanderbilt (Sep 23, 2017)	Rushes Yards Rushing Yards Per Rush	1.0 2.5 1 1 42 151 3.6	Greg Gilmore, vs LSU (Nov 04, 2017) Tyrel Dodson, at Texas A&M (Oct 07, 2017) K. Richardson, vs Arkansas (Oct 14, 2017) Bituli, D., vs Tennessee (Oct 21, 2017) OPPONENT TEAM GAME HIGHS vs LSU (Nov 04, 2017) vs LSU (Nov 04, 2017) vs Colorado State (Sep 16, 2017)
Tackles For Loss Interceptions Rushes Yards Rushing Yards Per Rush	2.0 La 3.5 S 3.5 R 2 La 66 496 7.8	avi Wallace vs Tennessee (Oct 21, 2017) . Hamilton vs FSU (Sep 02, 2017) ashaan Evans vs Arkansas (Oct 14, 2017) avi Wallace vs Ole Miss (Sep 30, 2017) <b>TEAM GAME HIGHS</b> at Vanderbilt (Sep 23, 2017) at Vanderbilt (Sep 23, 2017) vs Fresno State (Sep 09, 2017)	Rushes Yards Rushing	1.0 2.5 1 1 42 151 3.6 1	Greg Gilmore, vs LSU (Nov 04, 2017) Tyrel Dodson, at Texas A&M (Oct 07, 2017) K. Richardson, vs Arkansas (Oct 14, 2017) Bituli, D., vs Tennessee (Oct 21, 2017) OPPONENT TEAM GAME HIGHS vs LSU (Nov 04, 2017) vs LSU (Nov 04, 2017) vs LSU (Nov 04, 2017) vs Colorado State (Sep 16, 2017) vs Colorado State (Sep 16, 2017)
Tackles For Loss Interceptions Rushes Yards Rushing Yards Per Rush TD Rushes	2.0 Li 3.5 S 3.5 R 2 Li 66 496 7.8 6	avi Wallace vs Tennessee (Oct 21, 2017) . Hamilton vs FSU (Sep 02, 2017) ashaan Evans vs Arkansas (Oct 14, 2017) avi Wallace vs Ole Miss (Sep 30, 2017) <b>TEAM GAME HIGHS</b> at Vanderbilt (Sep 23, 2017) at Vanderbilt (Sep 23, 2017) vs Fresno State (Sep 09, 2017) at Vanderbilt (Sep 23, 2017)	Rushes Yards Rushing Yards Per Rush	1.0 2.5 1 1 42 151 3.6	Greg Gilmore, vs LSU (Nov 04, 2017) Tyrel Dodson, at Texas A&M (Oct 07, 2017) K. Richardson, vs Arkansas (Oct 14, 2017) Bituli, D., vs Tennessee (Oct 21, 2017) OPPONENT TEAM GAME HIGHS vs LSU (Nov 04, 2017) vs LSU (Nov 04, 2017) vs Colorado State (Sep 16, 2017) vs Colorado State (Sep 16, 2017) at Texas A&M (Oct 07, 2017)
Tackles For Loss Interceptions Rushes Yards Rushing Yards Per Rush TD Rushes Pass attempts Pass completions Yards Passing	2.0 Li 3.5 S 2 Li 666 496 7.8 6 33 22 332	avi Wallace vs Tennessee (Oct 21, 2017) . Hamilton vs FSU (Sep 02, 2017) ashaan Evans vs Arkansas (Oct 14, 2017) avi Wallace vs Ole Miss (Sep 30, 2017) <b>TEAM GAME HIGHS</b> at Vanderbilt (Sep 23, 2017) at Vanderbilt (Sep 23, 2017) vs Fresno State (Sep 09, 2017) at Vanderbilt (Sep 23, 2017) vs Tennessee (Oct 21, 2017) vs Tennessee (Oct 21, 2017) vs Tennessee (Oct 21, 2017)	Rushes Yards Rushing Yards Per Rush	1.0 2.5 1 1 42 151 3.6 1 1	Greg Gilmore, vs LSU (Nov 04, 2017) Tyrel Dodson, at Texas A&M (Oct 07, 2017) K. Richardson, vs Arkansas (Oct 14, 2017) Bituli, D., vs Tennessee (Oct 21, 2017) OPPONENT TEAM GAME HIGHS vs LSU (Nov 04, 2017) vs LSU (Nov 04, 2017) vs LSU (Nov 04, 2017) vs Colorado State (Sep 16, 2017) vs Colorado State (Sep 16, 2017)
Tackles For Loss Interceptions Rushes Yards Rushing Yards Per Rush TD Rushes Pass attempts Pass completions Yards Passing Yards Per Pass	2.0 L1 3.5 S 3.5 R 2 L1 66 496 7.8 6 33 22 332 332 11.8	avi Wallace vs Tennessee (Oct 21, 2017) Hamilton vs FSU (Sep 02, 2017) ashaan Evans vs Arkansas (Oct 14, 2017) avi Wallace vs Ole Miss (Sep 30, 2017) <b>TEAM GAME HIGHS</b> at Vanderbilt (Sep 23, 2017) at Vanderbilt (Sep 23, 2017) vs Fresno State (Sep 09, 2017) at Vanderbilt (Sep 23, 2017) vs Tennessee (Oct 21, 2017) vs Tennessee (Oct 21, 2017) vs Colorado State (Sep 16, 2017)	Rushes Yards Rushing Yards Per Rush TD Rushes	1.0 2.5 1 1 1 42 151 3.6 1 1 1	Greg Gilmore, vs LSU (Nov 04, 2017) Tyrel Dodson, at Texas A&M (Oct 07, 2017) K. Richardson, vs Arkansas (Oct 14, 2017) Bituli, D., vs Tennessee (Oct 21, 2017) OPPONENT TEAM GAME HIGHS vs LSU (Nov 04, 2017) vs LSU (Nov 04, 2017) vs Colorado State (Sep 16, 2017) vs Colorado State (Sep 16, 2017) at Texas A&M (Oct 07, 2017) vs LSU (Nov 04, 2017)
Tackles For Loss Interceptions Rushes Yards Rushing Yards Per Rush TD Rushes Pass attempts Pass completions Yards Per Pass TD Passes	2.0 LI 3.5 S 3.5 R 2 LI 66 496 7.8 6 33 22 332 11.8 3	avi Wallace vs Tennessee (Oct 21, 2017) Hamilton vs FSU (Sep 02, 2017) ashaan Evans vs Arkansas (Oct 14, 2017) avi Wallace vs Ole Miss (Sep 30, 2017) <b>TEAM GAME HIGHS</b> at Vanderbilt (Sep 23, 2017) at Vanderbilt (Sep 23, 2017) vs Fresno State (Sep 09, 2017) at Vanderbilt (Sep 23, 2017) vs Tennessee (Oct 21, 2017) vs Tennessee (Oct 21, 2017) vs Tennessee (Oct 21, 2017) vs Tennessee (Oct 21, 2017) vs Colorado State (Sep 16, 2017) vs Ole Miss (Sep 30, 2017)	Rushes Yards Rushing Yards Per Rush TD Rushes Pass attempts Pass completions Yards Passing	1.0 2.5 1 1 42 151 3.6 1 1 1 1 43	Greg Gilmore, vs LSU (Nov 04, 2017) Tyrel Dodson, at Texas A&M (Oct 07, 2017) K. Richardson, vs Arkansas (Oct 14, 2017) Bituli, D., vs Tennessee (Oct 21, 2017) OPPONENT TEAM GAME HIGHS vs LSU (Nov 04, 2017) vs LSU (Nov 04, 2017) vs Colorado State (Sep 16, 2017) vs Colorado State (Sep 16, 2017) at Texas A&M (Oct 07, 2017) vs LSU (Nov 04, 2017) vs Arkansas (Oct 14, 2017)
Tackles For Loss Interceptions Rushes Yards Rushing Yards Per Rush TD Rushes Pass attempts Pass completions Yards Passing Yards Passing Yards Per Pass TD Passes Total Plays	2.0 LI 3.5 S 3.5 R 2 LI 66 496 7.8 6 33 22 332 11.8 3 93	avi Wallace vs Tennessee (Oct 21, 2017) . Hamilton vs FSU (Sep 02, 2017) ashaan Evans (Oct 14, 2017) avi Wallace vs Ole Miss (Sep 30, 2017) <b>TEAM GAME HIGHS</b> at Vanderbilt (Sep 23, 2017) at Vanderbilt (Sep 23, 2017) vs Fresno State (Sep 09, 2017) at Vanderbilt (Sep 23, 2017) vs Tennessee (Oct 21, 2017) vs Tennessee (Oct 21, 2017) vs Tennessee (Oct 21, 2017) vs Tennessee (Oct 21, 2017) vs Colorado State (Sep 16, 2017) vs Ole Miss (Sep 30, 2017) at Vanderbilt (Sep 23, 2017)	Rushes Yards Rushing Yards Per Rush TD Rushes Pass attempts Pass completions Yards Passing Yards Per Pass	1.0 2.5 1 1 1 42 151 3.6 1 1 1 43 26 247 8.2	Greg Gilmore, vs LSU (Nov 04, 2017) Tyrel Dodson, at Texas A&M (Oct 07, 2017) K. Richardson, vs Arkansas (Oct 14, 2017) Bituli, D., vs Tennessee (Oct 21, 2017) OPPONENT TEAM GAME HIGHS vs LSU (Nov 04, 2017) vs LSU (Nov 04, 2017) vs Colorado State (Sep 16, 2017) vs Colorado State (Sep 16, 2017) at Texas A&M (Oct 07, 2017) vs Arkansas (Oct 14, 2017) vs Fresno State (Sep 09, 2017) vs Colorado State (Sep 09, 2017)
Tackles For Loss Interceptions Rushes Yards Rushing Yards Per Rush TD Rushes Pass attempts Pass completions Yards Passing Yards Per Pass TD Passes Total Plays Total Plays Total Offense	2.0 L1 3.5 S 3.5 R 2 L1 66 496 7.8 6 33 22 332 11.8 3 93 677	avi Wallace vs Tennessee (Oct 21, 2017) Hamilton vs FSU (Sep 02, 2017) ashaan Evans vs Arkansas (Oct 14, 2017) avi Wallace vs Ole Miss (Sep 30, 2017) <b>TEAM GAME HIGHS</b> at Vanderbilt (Sep 23, 2017) at Vanderbilt (Sep 23, 2017) vs Fresno State (Sep 09, 2017) at Vanderbilt (Sep 23, 2017) vs Tennessee (Oct 21, 2017) vs Tennessee (Oct 21, 2017) vs Colorado State (Sep 16, 2017) vs Ole Miss (Sep 30, 2017) at Vanderbilt (Sep 23, 2017)	Interceptions         Rushes         Yards Rushing         Yards Per Rush         TD Rushes         Pass attempts         Pass completions         Yards Per Passing         Yards Per Pass         TD Passes	1.0 2.5 1 1 1 42 151 3.6 1 1 1 43 26 247 8.2 2 2	Greg Gilmore, vs LSU (Nov 04, 2017) Tyrel Dodson, at Texas A&M (Oct 07, 2017) K. Richardson, vs Arkansas (Oct 14, 2017) Bituli, D., vs Tennessee (Oct 21, 2017) OPPONENT TEAM GAME HIGHS vs LSU (Nov 04, 2017) vs LSU (Nov 04, 2017) vs Colorado State (Sep 16, 2017) vs Colorado State (Sep 16, 2017) at Texas A&M (Oct 07, 2017) vs Arkansas (Oct 14, 2017) vs Colorado State (Sep 09, 2017) vs Colorado State (Sep 16, 2017) at Texas A&M (Oct 07, 2017) vs Colorado State (Sep 16, 2017) at Texas A&M (Oct 07, 2017) vs Colorado State (Sep 16, 2017) at Texas A&M (Oct 07, 2017) vs Colorado State (Sep 16, 2017) vs Colorado State (Sep 16, 2017) vs Colorado State (Sep 16, 2017)
Tackles For Loss Interceptions Rushes Yards Rushing Yards Per Rush TD Rushes Pass attempts Pass completions Yards Passing Yards Per Pass TD Passes Total Plays Total Offense Yards Per Play	2.0 L1 3.5 S 3.5 R 2 L1 66 496 7.8 6 33 22 332 11.8 3 93 677 8.2	avi Wallace vs Tennessee (Oct 21, 2017) Hamilton vs FSU (Sep 02, 2017) ashaan Evans vs Arkansas (Oct 14, 2017) avi Wallace vs Ole Miss (Sep 30, 2017) <b>TEAM GAME HIGHS</b> at Vanderbilt (Sep 23, 2017) at Vanderbilt (Sep 23, 2017) vs Fresno State (Sep 09, 2017) at Vanderbilt (Sep 23, 2017) vs Tennessee (Oct 21, 2017) vs Tennessee (Oct 21, 2017) vs Tennessee (Oct 21, 2017) vs Colorado State (Sep 16, 2017) vs Ole Miss (Sep 30, 2017) at Vanderbilt (Sep 23, 2017) vs Ole Miss (Sep 30, 2017)	Interceptions         Rushes         Yards Rushing         Yards Per Rush         TD Rushes         Pass attempts         Pass completions         Yards Per Pass         TD Passes         TD Passes         Total Plays	1.0 2.5 1 1 1 42 151 3.6 1 1 43 3 26 247 8.2 2 78	Greg Gilmore, vs LSU (Nov 04, 2017) Tyrel Dodson, at Texas A&M (Oct 07, 2017) K. Richardson, vs Arkansas (Oct 14, 2017) Bituli, D., vs Tennessee (Oct 21, 2017) <b>OPPONENT TEAM GAME HIGHS</b> vs LSU (Nov 04, 2017) vs LSU (Nov 04, 2017) vs Colorado State (Sep 16, 2017) vs Colorado State (Sep 16, 2017) vs LSU (Nov 04, 2017) vs LSU (Nov 04, 2017) vs Colorado State (Sep 16, 2017) vs LSU (Nov 04, 2017) vs LSU (Nov 04, 2017) vs Colorado State (Sep 16, 2017) vs Fresno State (Sep 09, 2017) vs Colorado State (Sep 16, 2017) at Texas A&M (Oct 07, 2017) vs Colorado State (Sep 16, 2017)
Tackles For Loss Interceptions Rushes Yards Rushing Yards Per Rush TD Rushes Pass attempts Pass completions Yards Per Pass TD Passes Total Plays Total Offense Yards Per Play Points	2.0 LI 3.5 S 3.5 R 2 LI 66 496 7.8 6 33 22 332 311.8 3 93 677 8.2 66	avi Wallace vs Tennessee (Oct 21, 2017) Hamilton vs FSU (Sep 02, 2017) ashaan Evans vs Arkansas (Oct 14, 2017) avi Wallace vs Ole Miss (Sep 30, 2017) <b>TEAM GAME HIGHS</b> at Vanderbilt (Sep 23, 2017) vs Fresno State (Sep 09, 2017) at Vanderbilt (Sep 23, 2017) vs Tennessee (Oct 21, 2017) vs Colorado State (Sep 16, 2017) vs Ole Miss (Sep 30, 2017) at Vanderbilt (Sep 23, 2017) at Vanderbilt (Sep 23, 2017) at Vanderbilt (Sep 23, 2017) vs Ole Miss (Sep 30, 2017) vs Ole Miss (Sep 30, 2017) vs Ole Miss (Sep 30, 2017)	Interceptions         Rushes         Yards Rushing         Yards Per Rush         TD Rushes         Pass attempts         Pass completions         Yards Per Pass         TD Passes         Total Plays         Total Offense	1.0 2.5 1 1 1 42 151 3.6 1 1 1 1 43 26 247 8.2 2 78 8 391	Greg Gilmore, vs LSU (Nov 04, 2017) Tyrel Dodson, at Texas A&M (Oct 07, 2017) K. Richardson, vs Arkansas (Oct 14, 2017) Bituli, D., vs Tennessee (Oct 21, 2017) <b>OPPONENT TEAM GAME HIGHS</b> vs LSU (Nov 04, 2017) vs LSU (Nov 04, 2017) vs Colorado State (Sep 16, 2017) vs Colorado State (Sep 16, 2017) vs LSU (Nov 04, 2017) vs LSU (Nov 04, 2017) vs Scolorado State (Sep 16, 2017) vs LSU (Nov 04, 2017) vs LSU (Nov 04, 2017) vs Colorado State (Sep 16, 2017) vs Colorado State (Sep 16, 2017) vs Colorado State (Sep 16, 2017) at Texas A&M (Oct 07, 2017) vs Colorado State (Sep 16, 2017)
Tackles For Loss Interceptions Rushes Yards Rushing Yards Per Rush TD Rushes Pass attempts Pass completions Yards Passing Yards Per Pass TD Passes Total Plays Total Offense Yards Per Play	2.0 L1 3.5 S 3.5 R 2 L1 66 496 7.8 6 33 22 332 11.8 3 93 677 8.2	avi Wallace vs Tennessee (Oct 21, 2017) Hamilton vs FSU (Sep 02, 2017) ashaan Evans vs Arkansas (Oct 14, 2017) avi Wallace vs Ole Miss (Sep 30, 2017) <b>TEAM GAME HIGHS</b> at Vanderbilt (Sep 23, 2017) at Vanderbilt (Sep 23, 2017) vs Fresno State (Sep 09, 2017) at Vanderbilt (Sep 23, 2017) vs Tennessee (Oct 21, 2017) vs Tennessee (Oct 21, 2017) vs Tennessee (Oct 21, 2017) vs Colorado State (Sep 16, 2017) vs Ole Miss (Sep 30, 2017) at Vanderbilt (Sep 23, 2017) vs Ole Miss (Sep 30, 2017)	Interceptions         Rushes         Yards Rushing         Yards Per Rush         TD Rushes         Pass attempts         Pass completions         Yards Per Pass         TD Passes         TO Passes         Total Plays         Total Offense         Yards Per Play	1.0 2.5 1 1 1 3.6 1 1 1 42 151 3.6 1 1 1 43 26 247 8.2 2 78 391 5.0	Greg Gilmore, vs LSU (Nov 04, 2017) Tyrel Dodson, at Texas A&M (Oct 07, 2017) K. Richardson, vs Arkansas (Oct 14, 2017) Bituli, D., vs Tennessee (Oct 21, 2017) VS LSU (Nov 04, 2017) vs LSU (Nov 04, 2017) vs Colorado State (Sep 16, 2017) vs Colorado State (Sep 16, 2017) vs LSU (Nov 04, 2017) vs Colorado State (Sep 16, 2017) vs LSU (Nov 04, 2017) vs LSU (Nov 04, 2017) vs Colorado State (Sep 16, 2017) vs LSU (Nov 04, 2017) vs LSU (Nov 04, 2017) vs LSU (Nov 04, 2017) vs Colorado State (Sep 16, 2017)
Tackles For Loss Interceptions Rushes Yards Rushing Yards Per Rush TD Rushes Pass attempts Pass completions Yards Passing Yards Per Pass TD Passes Total Plays Total Offense Yards Per Play Points Sacks By	2.0 L1 3.5 S 3.5 R 2 L1 66 496 7.8 6 33 22 332 11.8 3 93 677 8.2 66 6	evi Wallace vs Tennessee (Oct 21, 2017) Amilton vs FSU (Sep 02, 2017) ashaan Evans vs Arkansas (Oct 14, 2017) evi Wallace vs Ole Miss (Sep 30, 2017) <b>TEAM GAME HIGHS</b> at Vanderbilt (Sep 23, 2017) vs Fresno State (Sep 09, 2017) at Vanderbilt (Sep 23, 2017) vs Tennessee (Oct 21, 2017) vs Tennessee (Oct 21, 2017) vs Tennessee (Oct 21, 2017) vs Colorado State (Sep 16, 2017) vs Ole Miss (Sep 30, 2017) at Vanderbilt (Sep 23, 2017) vs Ole Miss (Sep 30, 2017) vs SU(Nov 04, 2017)	Interceptions         Rushes         Yards Rushing         Yards Per Rush         TD Rushes         Pass attempts         Pass completions         Yards Per Passing         Yards Per Pass         TD Passes         Total Plays         Total Offense         Yards Per Play         Points	1.0 2.5 1 1 3.6 242 151 3.6 1 1 1 4 3 26 247 8.2 2 2 78 391 5.0 23	Greg Gilmore, vs LSU (Nov 04, 2017) Tyrel Dodson, at Texas A&M (Oct 07, 2017) K. Richardson, vs Arkansas (Oct 14, 2017) Bituli, D., vs Tennessee (Oct 21, 2017) WS LSU (Nov 04, 2017) vs LSU (Nov 04, 2017) vs Colorado State (Sep 16, 2017) vs Colorado State (Sep 16, 2017) vs Colorado State (Sep 16, 2017) vs LSU (Nov 04, 2017) vs Colorado State (Sep 16, 2017) vs Colorado
Tackles For Loss Interceptions Rushes Yards Rushing Yards Per Rush TD Rushes Pass completions Yards Passing Yards Per Pass TD Passes Total Plays Total Offense Yards Per Play Points Sacks By First Downs	2.0 L1 3.5 S 3.5 R 2 L1 66 496 7.8 6 332 11.8 3 93 677 8.2 66 6 38	avi Wallace vs Tennessee (Oct 21, 2017) Amilton vs FSU (Sep 02, 2017) ashaan Evans vs Arkansas (Oct 14, 2017) avi Wallace vs Ole Miss (Sep 30, 2017) <b>TEAM GAME HIGHS</b> at Vanderbilt (Sep 23, 2017) at Vanderbilt (Sep 23, 2017) vs Fresno State (Sep 09, 2017) at Vanderbilt (Sep 23, 2017) vs Tennessee (Oct 21, 2017) vs Tennessee (Oct 21, 2017) vs Celorado State (Sep 16, 2017) vs Ole Miss (Sep 30, 2017) at Vanderbilt (Sep 23, 2017) vs Ole Miss (Sep 30, 2017) at Vanderbilt (Sep 23, 2017) vs Ole Miss (Sep 30, 2017) vs Ole Miss (Sep 30, 2017) vs Ole Miss (Sep 30, 2017) vs LSU (Nov 04, 2017) at Vanderbilt (Sep 23, 2017) at Vanderbilt (Sep 23, 2017) vs LSU (Nov 04, 2017) at Vanderbilt (Sep 23, 2017)	Interceptions         Rushes         Yards Rushing         Yards Per Rush         TD Rushes         Pass attempts         Pass completions         Yards Per Pass         TD Passes         Total Plays         Total Offense         Yards Per Play         Points         Sacks By	1.0 2.5 1 1 1 42 151 3.6 1 1 1 43 326 247 8.2 2 78 391 5.0 23 34	Greg Gilmore, vs LSU (Nov 04, 2017) Tyrel Dodson, at Texas A&M (Oct 07, 2017) K. Richardson, vs Arkansas (Oct 14, 2017) Bituli, D., vs Tennessee (Oct 21, 2017) Vs LSU (Nov 04, 2017) vs LSU (Nov 04, 2017) vs Colorado State (Sep 16, 2017) vs Colorado State (Sep 16, 2017) vs LSU (Nov 04, 2017) vs Colorado State (Sep 16, 2017) vs LSU (Nov 04, 2017) vs LSU (Nov 04, 2017) vs Colorado State (Sep 16, 2017) vs LSU (Nov 04, 2017) vs Arkansas (Oct 14, 2017) vs Colorado State (Sep 16, 2017) at Texas A&M (Oct 07, 2017) vs Colorado State (Sep 16, 2017) at Texas A&M (Oct 07, 2017) vs Colorado State (Sep 16,
Tackles For Loss Interceptions Rushes Yards Rushing Yards Per Rush TD Rushes Pass attempts Pass completions Yards Per Pass TD Passes Total Plays Total Offense Yards Per Play Points Sacks By First Downs Penalties Penalty Yards	2.0 L1 3.5 S 3.5 R 2 L1 66 496 7.8 6 33 22 332 11.8 3 93 677 8.2 66 6 38 7 7 66	avi Wallace vs Tennessee (Oct 21, 2017) . Hamilton vs FSU (Sep 02, 2017) ashaan Evans vs Arkansas (Oct 14, 2017) evi Wallace vs Ole Miss (Sep 30, 2017) <b>TEAM GAME HIGHS</b> at Vanderbilt (Sep 23, 2017) at Vanderbilt (Sep 23, 2017) vs Fresno State (Sep 09, 2017) at Vanderbilt (Sep 23, 2017) vs Tennessee (Oct 21, 2017) vs Tennessee (Oct 21, 2017) vs Tennessee (Oct 21, 2017) vs Colorado State (Sep 16, 2017) vs Ole Miss (Sep 30, 2017) at Vanderbilt (Sep 23, 2017) vs Ole Miss (Sep 30, 2017) vs UN OL Miss (Sep 30, 2017) vs Ole Miss (Sep 30, 2017) vs Ole Miss (Sep 30, 2017) vs Ole Miss (Sep 30, 2017) vs USU (Nov 04, 2017) at Vanderbilt (Sep 23, 2017) vs Ole Miss (Sep 30, 2017) vs Ve Miss (Sep 30, 2017) vs Sle Miss (Sep 30, 2017) vs Arkansas (Oct 14, 2017)	Interceptions         Rushes         Yards Rushing         Yards Per Rush         TD Rushes         Pass attempts         Pass completions         Yards Per Passing         Yards Per Pass         TD Passes         Total Plays         Total Offense         Yards Per Play         Points	1.0 2.5 1 1 3.6 242 151 3.6 1 1 1 4 3 26 247 8.2 2 2 78 391 5.0 23	Greg Gilmore, vs LSU (Nov 04, 2017) Tyrel Dodson, at Texas A&M (Oct 07, 2017) K. Richardson, vs Arkansas (Oct 14, 2017) Bituli, D., vs Tennessee (Oct 21, 2017) WS LSU (Nov 04, 2017) vs LSU (Nov 04, 2017) vs Colorado State (Sep 16, 2017) vs Colorado State (Sep 16, 2017) vs Colorado State (Sep 16, 2017) vs LSU (Nov 04, 2017) vs Colorado State (Sep 16, 2017)
Tackles For Loss Interceptions Rushes Yards Rushing Yards Per Rush TD Rushes Pass attempts Pass completions Yards Per Pass TOtal Plays Total Plays Total Offense Yards Per Play Points Sacks By First Downs Penalties	2.0 L1 3.5 S 3.5 R 2 L1 66 496 7.8 6 332 11.8 3 93 677 8.2 66 6 38 7 7 66 2	avi Wallace vs Tennessee (Oct 21, 2017) Hamilton vs FSU (Sep 02, 2017) ashaan Evans vs Arkansas (Oct 14, 2017) avi Wallace vs Ole Miss (Sep 30, 2017) <b>TEAM GAME HIGHS</b> at Vanderbilt (Sep 23, 2017) at Vanderbilt (Sep 23, 2017) vs Fresno State (Sep 09, 2017) at Vanderbilt (Sep 23, 2017) vs Tennessee (Oct 21, 2017) vs Tennessee (Oct 21, 2017) vs Tennessee (Oct 21, 2017) vs Colorado State (Sep 16, 2017) vs Ole Miss (Sep 30, 2017) at Vanderbilt (Sep 23, 2017) vs Ole Miss (Sep 30, 2017) at Vanderbilt (Sep 23, 2017) vs Ole Miss (Sep 30, 2017) vs LSU (Nov 04, 2017) vs Tennessee (Oct 21, 2017) vs Tennessee (Oct 21, 2017) vs Tennessee (Oct 21, 2017) vs Arkansas (Oct 14, 2017) vs Arkansas (Oct 14, 2017)	Interceptions         Rushes         Yards Rushing         Yards Per Rush         TD Rushes         Pass attempts         Pass completions         Yards Per Pass         TD Passes         Total Plays         Total Offense         Yards Per Play         Points         Sacks By         First Downs	1.0 2.5 1 1 1 42 151 3.6 1 1 1 1 4 3 26 247 8.2 2 78 8 391 5.0 23 4 4 22	Greg Gilmore, vs LSU (Nov 04, 2017) Tyrel Dodson, at Texas A&M (Oct 07, 2017) K. Richardson, vs Arkansas (Oct 14, 2017) Bituli, D., vs Tennessee (Oct 21, 2017) vs LSU (Nov 04, 2017) vs LSU (Nov 04, 2017) vs Colorado State (Sep 16, 2017) vs Colorado State (Sep 16, 2017) vs SLU (Nov 04, 2017) vs LSU (Nov 04, 2017) vs Scolorado State (Sep 16, 2017) vs LSU (Nov 04, 2017) vs LSU (Nov 04, 2017) vs Colorado State (Sep 16, 2017) vs Colora
Tackles For Loss Interceptions Rushes Yards Rushing Yards Per Rush TD Rushes Pass attempts Pass completions Yards Per Pass To Passes To tal Plays Total Offense Yards Per Play Points Sacks By First Downs Penalties Penalty Yards Turnovers	2.0 L1 3.5 S 3.5 R 2 L1 66 496 7.8 6 33 22 332 11.8 3 93 677 8.2 66 6 38 7 7 66 2 2 2	avi Wallace vs Tennessee (Oct 21, 2017) Hamilton vs FSU (Sep 02, 2017) ashaan Evans vs Arkansas (Oct 14, 2017) avi Wallace vs Ole Miss (Sep 30, 2017) <b>TEAM GAME HIGHS</b> at Vanderbilt (Sep 23, 2017) at Vanderbilt (Sep 23, 2017) vs Fresno State (Sep 09, 2017) at Vanderbilt (Sep 23, 2017) vs Tennessee (Oct 21, 2017) vs Tennessee (Oct 21, 2017) vs Colorado State (Sep 16, 2017) vs Colorado State (Sep 16, 2017) vs Ole Miss (Sep 30, 2017) at Vanderbilt (Sep 23, 2017) vs Ole Miss (Sep 30, 2017) at Vanderbilt (Sep 23, 2017) vs Ole Miss (Sep 30, 2017) vs Cle Miss (Sep 30, 2017) vs Ole Miss (Sep 30, 2017) vs Cle Miss (Sep 30, 2017) vs Arkansas (Oct 14, 2017) vs Arkansas (Oct 14, 2017) vs Tennessee (Oct 21, 2017)	Interceptions Interceptions Rushes Yards Rushing Yards Per Rush TD Rushes Pass attempts Pass completions Yards Passing Yards Per Pass TD Passes Total Plays Total Offense Yards Per Play Points Sacks By First Downs Penalties	1.0 2.5 1 1 1 3.6 1 1 43 26 247 8.2 2 78 391 5.0 23 4 4 22 78	Greg Gilmore, vs LSU (Nov 04, 2017) Tyrel Dodson, at Texas A&M (Oct 07, 2017) K. Richardson, vs Arkansas (Oct 14, 2017) Bituli, D., vs Tennessee (Oct 21, 2017) vs LSU (Nov 04, 2017) vs LSU (Nov 04, 2017) vs Colorado State (Sep 16, 2017) vs Colorado State (Sep 16, 2017) vs Colorado State (Sep 16, 2017) vs LSU (Nov 04, 2017) vs Colorado State (Sep 16, 2017) vs LSU (Nov 04, 2017) vs LSU (Nov 04, 2017) vs Colorado State (Sep 16, 2017) vs LSU (Nov 04, 2017) vs Arkansas (Oct 14, 2017) vs Fresno State (Sep 16, 2017) vs Colorado State
Tackles For Loss Interceptions Rushes Yards Rushing Yards Per Rush TD Rushes Pass attempts Pass completions Yards Per Pass TD Passes Total Plays Total Offense Yards Per Play Points Sacks By First Downs Penalties Penalty Yards	2.0 L1 3.5 S 3.5 R 2 L1 66 496 7.8 6 33 22 332 11.8 3 93 677 8.2 66 6 38 7 7 66 2 2 2 2	avi Wallace vs Tennessee (Oct 21, 2017) Hamilton vs FSU (Sep 02, 2017) ashaan Evans vs Arkansas (Oct 14, 2017) avi Wallace vs Ole Miss (Sep 30, 2017) <b>TEAM GAME HIGHS</b> at Vanderbilt (Sep 23, 2017) at Vanderbilt (Sep 23, 2017) vs Fresno State (Sep 09, 2017) at Vanderbilt (Sep 23, 2017) vs Tennessee (Oct 21, 2017) vs Tennessee (Oct 21, 2017) vs Tennessee (Oct 21, 2017) vs Colorado State (Sep 16, 2017) vs Ole Miss (Sep 30, 2017) at Vanderbilt (Sep 23, 2017) vs Ole Miss (Sep 30, 2017) at Vanderbilt (Sep 23, 2017) vs Ole Miss (Sep 30, 2017) vs Arkansas (Oct 14, 2017) vs Arkansas (Oct 14, 2017) vs FSU (Sep 02, 2017)	Interceptions Rushes Yards Rushing Yards Per Rush TD Rushes Pass attempts Pass attempts Pass completions Yards Passing Yards Per Pass TD Passes TD Passes Total Plays Total Offense Yards Per Play Points Sacks By First Downs Penalties Penalty Yards Turnovers	1.0 2.5 1 1 1 42 151 3.6 1 1 1 1 1 4 3 26 247 8.2 2 78 8 2 2 78 391 5.0 23 4 4 22 9 81 3 3 3	Greg Gilmore, vs LSU (Nov 04, 2017) Tyrel Dodson, at Texas A&M (Oct 07, 2017) K. Richardson, vs Arkanasa (Oct 14, 2017) Bituli, D., vs Tennessee (Oct 21, 2017) vs LSU (Nov 04, 2017) vs LSU (Nov 04, 2017) vs Colorado State (Sep 16, 2017) vs Colorado State (Sep 16, 2017) vs LSU (Nov 04, 2017) vs LSU (Nov 04, 2017) vs Colorado State (Sep 16, 2017) vs LSU (Nov 04, 2017) vs LSU (Nov 04, 2017) vs LSU (Nov 04, 2017) vs Colorado State (Sep 16, 2017) vs LSU (Nov 04, 2017) vs Colorado State (Sep 16, 2017) vs Tennessee (Oct 21, 2017)
Tackles For Loss Interceptions Rushes Yards Rushing Yards Per Rush TD Rushes Pass attempts Pass completions Yards Per Pass To Passes To tal Plays Total Offense Yards Per Play Points Sacks By First Downs Penalties Penalty Yards Turnovers	2.0 L1 3.5 S 3.5 R 2 L1 66 496 7.8 6 332 11.8 3 93 677 8.2 66 6 38 7 7 66 2 2 2 2 2 2	avi Wallace vs Tennessee (Oct 21, 2017) Amiliton vs FSU (Sep 02, 2017) ashaan Evans vs Arkansas (Oct 14, 2017) evi Wallace vs Ole Miss (Sep 30, 2017) <b>TEAM GAME HIGHS</b> at Vanderbilt (Sep 23, 2017) at Vanderbilt (Sep 23, 2017) vs Fresno State (Sep 09, 2017) at Vanderbilt (Sep 23, 2017) vs Tennessee (Oct 21, 2017) vs Tennessee (Oct 21, 2017) vs Tennessee (Oct 21, 2017) vs Tennessee (Oct 21, 2017) vs Colorado State (Sep 16, 2017) vs Ole Miss (Sep 30, 2017) at Vanderbilt (Sep 23, 2017) at Vanderbilt (Sep 23, 2017) vs Ole Miss (Sep 30, 2017) vs SU (Nov 04, 2017) at Vanderbilt (Sep 23, 2017) vs Cle Miss (Sep 30, 2017) vs Arkansas (Oct 14, 2017) vs Arkansas (Oct 14, 2017) vs Arkansas (Oct 14, 2017) vs Tennessee (Oct 21, 2017) vs Tennessee (Oct 21, 2017) vs Arkansas (Oct 14, 2017) vs Tennessee (Oct 21, 2017) vs Colorado State (Sep 16, 2017)	Interceptions         Rushes         Yards Rushing         Yards Per Rush         TD Rushes         Pass attempts         Pass completions         Yards Passing         Yards Per Pass         TD Passes         Total Plays         Total Offense         Yards Per Play         Points         Sacks By         First Downs         Penalties         Penalty Yards	1.0 2.5 1 1 1 42 151 3.6 1 1 1 43 26 247 8.2 2 78 391 5.0 23 4 22 9 81 3 1 3 1 1 1 1 1 1 1 1 1 1 1 1 1	Greg Gilmore, vs LSU (Nov 04, 2017) Tyrel Dodson, at Texas A&M (Oct 07, 2017) K. Richardson, vs Arkansas (Oct 14, 2017) Bituli, D., vs Tennessee (Oct 21, 2017) vs LSU (Nov 04, 2017) vs LSU (Nov 04, 2017) vs Colorado State (Sep 16, 2017) vs Colorado State (Sep 16, 2017) vs Colorado State (Sep 16, 2017) vs LSU (Nov 04, 2017) vs Colorado State (Sep 16, 2017) vs S LSU (Nov 04, 2017) vs Tennessee (Oct 21, 2017) vs Tennessee (Oct 21, 2017) vs FSU (Sep 02, 2017) at Texas A&M (Oct 07, 2017) vs Arkansas (Oct 14, 2017)
Tackles For Loss Interceptions Rushes Yards Rushing Yards Per Rush TD Rushes Pass attempts Pass completions Yards Passing Yards Per Pass TD Passes Total Plays Total Offense Yards Per Play Points Sacks By First Downs Penalties Penalty Yards Turnovers Interceptions By	2.0 L1 3.5 S 3.5 R 2 L1 66 496 7.8 6 332 11.8 3 93 677 8.2 66 6 38 7 7 66 2 2 2 2 2 2 2 2	avi Wallace vs Tennessee (Oct 21, 2017) Hamilton vs FSU (Sep 02, 2017) ashaan Evans vs Arkansas (Oct 14, 2017) avi Wallace vs Ole Miss (Sep 30, 2017) <b>TEAM GAME HIGHS</b> at Vanderbilt (Sep 23, 2017) at Vanderbilt (Sep 23, 2017) vs Fresno State (Sep 09, 2017) at Vanderbilt (Sep 23, 2017) vs Tennessee (Oct 21, 2017) vs Tennessee (Oct 21, 2017) vs Tennessee (Oct 21, 2017) vs Colorado State (Sep 16, 2017) vs Ole Miss (Sep 30, 2017) at Vanderbilt (Sep 23, 2017) vs Ole Miss (Sep 30, 2017) at Vanderbilt (Sep 23, 2017) vs Ole Miss (Sep 30, 2017) vs LSU (Nov 04, 2017) vs Tennessee (Oct 21, 2017) vs Tennessee (Oct 21, 2017) vs Tennessee (Oct 21, 2017) vs Arkansas (Oct 14, 2017) vs Arkansas (Oct 14, 2017) vs Arkansas (Oct 14, 2017) vs FSU (Sep 02, 2017) vs Colorado State (Sep 16, 2017) vs Ole Miss (Sep 30, 2017) vs Colorado State (Sep 16, 2017) vs Ole Miss (Sep 30, 2017) vs Arkansas (Oct 14, 2017) vs Arkansas (Oct 14, 2017) vs Arkansas (Oct 14, 2017) vs Glorado State (Sep 16, 2017) vs Ole Miss (Sep 30,	Interceptions         Rushes         Yards Rushing         Yards Per Rush         TD Rushes         Pass attempts         Pass completions         Yards Passing         Yards Passing         Yards Per Pass         TD Passes         Total Offense         Yards Per Play         Points         Sacks By         First Downs         Penalties         Penalty Yards         Turnovers         Interceptions By	1.0 2.5 1 1 42 151 3.6 1 1 1 43 36 247 8.2 2 78 391 5.0 23 4 22 9 81 3 3 1 1 1 1 1 1 1 1 1 1 1 1 1	Greg Gilmore, vs LSU (Nov 04, 2017) Tyrel Dodson, at Texas A&M (Oct 07, 2017) K. Richardson, vs Arkansas (Oct 14, 2017) Bituli, D., vs Tennessee (Oct 21, 2017) Vs LSU (Nov 04, 2017) vs LSU (Nov 04, 2017) vs Colorado State (Sep 16, 2017) vs FSU (Sep 02, 2017) at Texas A&M (Oct 07, 2017) vs FSU (Sep 02, 2017) at Texas A&M (Oct 07, 2017) vs Tennessee (Oct 21, 2017) vs Tennessee (Oct 21, 2017) vs Tennessee (Oct 21, 2017)
Tackles For Loss Interceptions Rushes Yards Rushing Yards Per Rush TD Rushes Pass attempts Pass completions Yards Per Pass Total Plays Total Offense Yards Per Play Points Sacks By First Downs Penalties Penalty Yards Turnovers Interceptions By Punts	2.0 L1 3.5 S 3.5 R 2 L1 66 496 7.8 6 33 22 332 11.8 3 93 677 8.2 66 6 38 7 7 66 2 2 2 2 2 2 8	avi Wallace vs Tennessee (Oct 21, 2017) Hamilton vs FSU (Sep 02, 2017) ashaan Evans vs Arkansas (Oct 14, 2017) avi Wallace vs Ole Miss (Sep 30, 2017) <b>TEAM GAME HIGHS</b> at Vanderbilt (Sep 23, 2017) at Vanderbilt (Sep 23, 2017) vs Fresno State (Sep 09, 2017) at Vanderbilt (Sep 23, 2017) vs Tennessee (Oct 21, 2017) vs Tennessee (Oct 21, 2017) vs Colorado State (Sep 16, 2017) vs Ole Miss (Sep 30, 2017) at Vanderbilt (Sep 23, 2017) vs Ole Miss (Sep 30, 2017) at Vanderbilt (Sep 23, 2017) vs Ole Miss (Sep 30, 2017) vs Arkansas (Oct 14, 2017) vs FSU (Sep 02, 2017) vs Colorado State (Sep 16, 2017) vs Ole Miss (Sep 30, 2017) vs Colorado State (Sep 16, 2017) vs Colorado State (Sep 16, 2017) vs LSU (Nov 04, 2017)	Interceptions Rushes Yards Rushing Yards Per Rush TD Rushes Pass attempts Pass attempts Pass completions Yards Passing Yards Per Pass TD Passes TD Passes Total Plays Total Offense Yards Per Play Points Sacks By First Downs Penalties Penalty Yards Turnovers	1.0 2.5 1 1 1 42 151 3.6 1 1 1 43 26 247 8.2 278 391 5.0 233 4 222 9 81 3.3 1 1 9	Greg Gilmore, vs LSU (Nov 04, 2017) Tyrel Dodson, at Texas A&M (Oct 07, 2017) K. Richardson, vs Arkansas (Oct 14, 2017) Bituli, D., vs Tennessee (Oct 21, 2017) vs LSU (Nov 04, 2017) vs LSU (Nov 04, 2017) vs Colorado State (Sep 16, 2017) vs Colorado State (Sep 16, 2017) vs Colorado State (Sep 16, 2017) vs LSU (Nov 04, 2017) vs LSU (Nov 04, 2017) vs Colorado State (Sep 16, 2017) vs LSU (Nov 04, 2017) vs LSU (Nov 04, 2017) vs Arkansas (Oct 14, 2017) vs Fresno State (Sep 16, 2017) at Texas A&M (Oct 07, 2017) vs Colorado State (Sep 16, 2017) at Texas A&M (Oct 07, 2017) vs Colorado State (Sep 16, 2017) vs Tennessee (Oct 21, 2017) at Texas A&M (Oct 07, 2017) vs Tennessee (Oct 21, 2017) st Vanderbilt (Sep 23, 2017)
Tackles For Loss Interceptions Yards Rushing Yards Per Rush TD Rushes Pass attempts Pass completions Yards Passing Yards Per Pass TD Passes Total Plays Total Offense Yards Per Play Yoints Sacks By First Downs Penalties Penalty Yards Turnovers Interceptions By Punts Punts Punts Punting Avg	2.0 L1 3.5 S 3.5 R 2 L1 66 496 7.8 6 33 22 332 11.8 3 93 677 8.2 66 6 38 7 7 66 2 2 2 2 2 2 2 8 51.6	<ul> <li>avi Wallace vs Tennessee (Oct 21, 2017)</li> <li>Amailton vs FSU (Sep 02, 2017)</li> <li>ashaan Evans vs Arkansas (Oct 14, 2017)</li> <li>avi Wallace vs Ole Miss (Sep 30, 2017)</li> <li><b>TEAM GAME HIGHS</b></li> <li>at Vanderbilt (Sep 23, 2017)</li> <li>at Vanderbilt (Sep 23, 2017)</li> <li>vs Fresno State (Sep 09, 2017)</li> <li>at Vanderbilt (Sep 23, 2017)</li> <li>vs Tennessee (Oct 21, 2017)</li> <li>vs Colorado State (Sep 16, 2017)</li> <li>vs Ole Miss (Sep 30, 2017)</li> <li>at Vanderbilt (Sep 23, 2017)</li> <li>vs Ole Miss (Sep 30, 2017)</li> <li>vs SU (Nov 04, 2017)</li> <li>at Vanderbilt (Sep 23, 2017)</li> <li>vs Clorado State (Sep 14, 2017)</li> <li>vs Tennessee (Oct 21, 2017)</li> <li>vs Clorado State (Sep 16, 2017)</li> <li>vs SU (Nov 04, 2017)</li> <li>vs LSU (Nov 04, 2017)</li> </ul>	Interceptions         Rushes         Yards Rushing         Yards Per Rush         TD Rushes         Pass attempts         Pass completions         Yards Passing         Yards Passing         Yards Per Pass         TD Passes         Total Offense         Yards Per Play         Points         Sacks By         First Downs         Penalties         Penalty Yards         Turnovers         Interceptions By	1.0 2.5 1 1 1 42 151 3.6 1 1 1 1 4 3 26 247 8.2 2 78 8.2 2 78 8.2 2 78 391 5.0 23 4 4 22 9 81 3 3 1 1 1 9 9 9 9	Greg Gilmore, vs LSU (Nov 04, 2017) Tyrel Dodson, at Texas A&M (Oct 07, 2017) K. Richardson, vs Arkansas (Oct 14, 2017) Bituli, D., vs Tennessee (Oct 21, 2017) vs LSU (Nov 04, 2017) vs LSU (Nov 04, 2017) vs Colorado State (Sep 16, 2017) vs Colorado State (Sep 16, 2017) vs Colorado State (Sep 16, 2017) vs LSU (Nov 04, 2017) vs LSU (Nov 04, 2017) vs Colorado State (Sep 16, 2017) vs LSU (Nov 04, 2017) vs LSU (Nov 04, 2017) vs Colorado State (Sep 16, 2017) vs Tennessee (Oct 21, 20
Tackles For Loss Interceptions Rushes Yards Rushing Yards Per Rush TD Rushes Pass completions Yards Passing Yards Per Pass TD Passes Total Plays Total Offense Yards Per Play Points Sacks By First Downs Penalties Penalty Yards Turnovers Interceptions By Punts Punts Punts Punts Punts Punts	2.0 L1 3.5 S 3.5 R 2 L1 66 496 7.8 6 332 11.8 3 93 677 8.2 66 6 38 7 7 66 2 2 2 2 2 2 2 2 8 51.6 59	avi Wallace vs Tennessee (Oct 21, 2017) Amiliton vs FSU (Sep 02, 2017) ashaan Evans vs Arkansas (Oct 14, 2017) evi Wallace vs Ole Miss (Sep 30, 2017) <b>TEAM GAME HIGHS</b> at Vanderbilt (Sep 23, 2017) at Vanderbilt (Sep 23, 2017) vs Fresno State (Sep 09, 2017) at Vanderbilt (Sep 23, 2017) vs Tennessee (Oct 21, 2017) vs Tennessee (Oct 21, 2017) vs Tennessee (Oct 21, 2017) vs Colorado State (Sep 16, 2017) vs Ole Miss (Sep 30, 2017) at Vanderbilt (Sep 23, 2017) vs Ole Miss (Sep 30, 2017) vs Vanderbilt (Sep 23, 2017) vs Ole Miss (Sep 30, 2017) vs Vanderbilt (Sep 23, 2017) vs Vel Miss (Sep 30, 2017) vs Arkansas (Oct 14, 2017) vs Arkansas (Oct 14, 2017) vs Arkansas (Oct 14, 2017) vs FSU (Sep 02, 2017) vs Colorado State (Sep 16, 2017) vs Colorado State (Sep 16, 2017) vs LSU (Nov 04, 2017) vs LSU (Nov 04, 2017) vs LSU (Nov 04, 2017) vs Colorado State (Sep 16, 2017) vs LSU (Nov 04, 2017) vs Colorado State (Sep 16, 2017) vs Colorado State (Sep 16, 2017) vs Colorado State (Sep 16, 2017)	InterceptionsRushesYards RushingYards Per RushTD RushesPass attemptsPass completionsYards ParsingYards Per PassTD PassesTotal PlaysTotal OffenseYards Per PlayPointsSacks ByFirst DownsPenaltiesPenaltiesPenalty YardsTurnoversInterceptions ByPunts	1.0 2.5 1 1 1 42 151 3.6 1 1 1 43 26 247 8.2 2 78 391 5.0 23 4 22 9 81 3 3 1 1 9 81 3 1 1 9 9 9 9	Greg Gilmore, vs LSU (Nov 04, 2017) Tyrel Dodson, at Texas A&M (Oct 07, 2017) K. Richardson, vs Arkansas (Oct 14, 2017) Bituli, D., vs Tennessee (Oct 21, 2017) vs LSU (Nov 04, 2017) vs LSU (Nov 04, 2017) vs Colorado State (Sep 16, 2017) vs LSU (Nov 04, 2017) vs Colorado State (Sep 16, 2017) vs S-SU (Nov 04, 2017) vs Tennessee (Oct 21, 2017) vs FSU (Sep 02, 2017) at Texas A&M (Oct 07, 2017) vs Tennessee (Oct 21, 2017) vs
Tackles For Loss Interceptions Yards Rushing Yards Per Rush TD Rushes Pass attempts Pass completions Yards Passing Yards Per Pass TD Passes Total Plays Total Offense Yards Per Play Yoints Sacks By First Downs Penalties Penalty Yards Turnovers Interceptions By Punts Punts Punts Punting Avg	2.0 L1 3.5 S 3.5 R 2 L1 66 496 7.8 6 33 22 332 11.8 3 93 677 8.2 66 6 38 7 7 66 2 2 2 2 2 2 2 8 51.6	<ul> <li>avi Wallace vs Tennessee (Oct 21, 2017)</li> <li>Amailton vs FSU (Sep 02, 2017)</li> <li>ashaan Evans vs Arkansas (Oct 14, 2017)</li> <li>avi Wallace vs Ole Miss (Sep 30, 2017)</li> <li><b>TEAM GAME HIGHS</b></li> <li>at Vanderbilt (Sep 23, 2017)</li> <li>at Vanderbilt (Sep 23, 2017)</li> <li>vs Fresno State (Sep 09, 2017)</li> <li>at Vanderbilt (Sep 23, 2017)</li> <li>vs Tennessee (Oct 21, 2017)</li> <li>vs Colorado State (Sep 16, 2017)</li> <li>vs Ole Miss (Sep 30, 2017)</li> <li>at Vanderbilt (Sep 23, 2017)</li> <li>vs Ole Miss (Sep 30, 2017)</li> <li>vs SU (Nov 04, 2017)</li> <li>at Vanderbilt (Sep 23, 2017)</li> <li>vs Clorado State (Sep 14, 2017)</li> <li>vs Tennessee (Oct 21, 2017)</li> <li>vs Clorado State (Sep 16, 2017)</li> <li>vs SU (Nov 04, 2017)</li> <li>vs LSU (Nov 04, 2017)</li> </ul>	Interceptions         Rushes         Yards Rushing         Yards Per Rush         TD Rushes         Pass attempts         Pass completions         Yards Passing         Yards Per Pass         TD Passes         Total Plays         Total Offense         Yards Per Play         Points         Sacks By         First Downs         Penalties         Penalties         Penalty Yards         Turnovers         Interceptions By         Punts         Punting Avg	1.0 2.5 1 1 42 151 3.6 1 1 1 43 3 26 247 8.2 2 78 391 5.0 23 34 4 22 9 8 81 3 3 1 1 9 9 9 50.3	Greg Gilmore, vs LSU (Nov 04, 2017) Tyrel Dodson, at Texas A&M (Oct 07, 2017) K. Richardson, vs Arkansas (Oct 14, 2017) Bituli, D., vs Tennessee (Oct 21, 2017) vs LSU (Nov 04, 2017) vs LSU (Nov 04, 2017) vs Colorado State (Sep 16, 2017) vs Colorado State (Sep 16, 2017) vs Colorado State (Sep 16, 2017) vs LSU (Nov 04, 2017) vs LSU (Nov 04, 2017) vs Colorado State (Sep 16, 2017) vs LSU (Nov 04, 2017) vs Colorado State (Sep 16, 2017) vs Tennessee (Oct 21, 2017) vs Tennessee (Oct 21, 2017) vs FSU (Sep 02, 2017) at Texas A&M (Oct 07, 2017) vs Tennessee (Oct 21, 2017) vs Colorado State (Sep 30, 2017) vs Colorado State (Sep 16, 2017) vs Colorado State (Sep 16, 2017)
Tackles For Loss Interceptions Rushes Yards Rushing Yards Per Rush TD Rushes Pass attempts Pass completions Yards Passing Yards Per Pass TD Passes Total Offense Yards Per Play Points Sacks By First Downs Penalty Pards Turnovers Interceptions By Punts Punts Punts Punts nuiting Avg Long Punt Punts inside 20	2.0 L1 3.5 S 3.5 R 2 L1 66 496 7.8 6 332 11.8 3 93 677 8.2 66 6 38 7 7 66 2 2 2 2 2 2 8 51.6 59 6	avi Wallace vs Tennessee (Oct 21, 2017) Hamilton vs FSU (Sep 02, 2017) ashaan Evans vs Arkansas (Oct 14, 2017) avi Wallace vs Ole Miss (Sep 30, 2017) <b>TEAM GAME HIGHS</b> at Vanderbilt (Sep 23, 2017) at Vanderbilt (Sep 23, 2017) vs Fresno State (Sep 09, 2017) at Vanderbilt (Sep 23, 2017) vs Tennessee (Oct 21, 2017) vs Tennessee (Oct 21, 2017) vs Tennessee (Oct 21, 2017) vs Colorado State (Sep 16, 2017) vs Ole Miss (Sep 30, 2017) at Vanderbilt (Sep 23, 2017) vs Ole Miss (Sep 30, 2017) at Vanderbilt (Sep 23, 2017) vs Ole Miss (Sep 30, 2017) vs LSU (Nov 04, 2017) vs Tennessee (Oct 21, 2017) vs Arkansas (Oct 14, 2017) vs Arkansas (Oct 14, 2017) vs Arkansas (Oct 14, 2017) vs Arkansas (Oct 14, 2017) vs FSU (Sep 02, 2017) vs Colorado State (Sep 16, 2017) vs Ole Miss (Sep 30, 2017) vs Colorado State (Sep 16, 2017) vs Colorado State (Sep 16, 2017) vs Colorado State (Sep 16, 2017) vs Ole Miss (Sep 30, 2017) vs Colorado State (Sep 16, 2017) vs Ole Miss (Sep 30, 2017) vs SLSU (Nov 04, 2017) vs LSU (Nov 04, 2017)	Interceptions         Rushes         Yards Rushing         Yards Per Rush         TD Rushes         Pass attempts         Pass completions         Yards Per Pass         TD Passes         Total Plays         Total Offense         Yards Per Play         Points         Sacks By         First Downs         Penalties         Penalties         Penalty Yards         Turnovers         Interceptions By         Punts         Punting Avg         Long Punt	1.0 2.5 1 1 1 42 151 3.6 1 1 1 1 43 26 247 8.2 278 391 5.0 233 4 222 9 8 31 1 1 9 9 9 9 50.0 3 1 1 1 9 9 9 5 5 5 5 5 5 5 5 5 5 5 5 5	Greg Gilmore, vs LSU (Nov 04, 2017) Tyrel Dodson, at Texas A&M (Oct 07, 2017) K. Richardson, vs Arkansas (Oct 14, 2017) Bituli, D., vs Tennessee (Oct 21, 2017) vs LSU (Nov 04, 2017) vs LSU (Nov 04, 2017) vs Colorado State (Sep 16, 2017) vs Colorado State (Sep 16, 2017) vs Colorado State (Sep 16, 2017) vs LSU (Nov 04, 2017) vs LSU (Nov 04, 2017) vs Colorado State (Sep 16, 2017) vs LSU (Nov 04, 2017) vs LSU (Nov 04, 2017) vs Colorado State (Sep 16, 2017) vs Arkansas (Oct 14, 2017) vs Colorado State (Sep 16, 2017) at Texas A&M (Oct 07, 2017) vs Colorado State (Sep 16, 2017) vs Tennessee (Oct 21, 2017) at Texas A&M (Oct 07, 2017) vs Tennessee (Oct 21, 2017) at Texas A&M (Oct 07, 2017) vs Tennessee (Oct 21, 2017) vs Colorado State (Sep 30, 2017) vs Colorado State (Sep 16, 2017) vs Colorado State
Tackles For Loss Interceptions Rushes Yards Rushing Yards Per Rush TD Rushes Pass attempts Pass completions Yards Passing Yards Per Pass TD Passes Total Offense Yards Per Play Points Sacks By First Downs Penalty Pards Turnovers Interceptions By Punts Punts Punts Punts nuiting Avg Long Punt Punts inside 20	2.0 L1 3.5 S 3.5 R 2 L1 66 496 7.8 6 332 11.8 3 93 677 8.2 66 6 38 7 7 66 2 2 2 2 2 2 8 51.6 59 6	avi Wallace vs Tennessee (Oct 21, 2017) Hamilton vs FSU (Sep 02, 2017) ashaan Evans vs Arkansas (Oct 14, 2017) avi Wallace vs Ole Miss (Sep 30, 2017) <b>TEAM GAME HIGHS</b> at Vanderbilt (Sep 23, 2017) at Vanderbilt (Sep 23, 2017) vs Fresno State (Sep 09, 2017) at Vanderbilt (Sep 23, 2017) vs Tennessee (Oct 21, 2017) vs Tennessee (Oct 21, 2017) vs Tennessee (Oct 21, 2017) vs Colorado State (Sep 16, 2017) vs Ole Miss (Sep 30, 2017) at Vanderbilt (Sep 23, 2017) vs Ole Miss (Sep 30, 2017) at Vanderbilt (Sep 23, 2017) vs Ole Miss (Sep 30, 2017) vs LSU (Nov 04, 2017) vs Tennessee (Oct 21, 2017) vs Arkansas (Oct 14, 2017) vs Arkansas (Oct 14, 2017) vs Arkansas (Oct 14, 2017) vs Arkansas (Oct 14, 2017) vs FSU (Sep 02, 2017) vs Colorado State (Sep 16, 2017) vs Ole Miss (Sep 30, 2017) vs Colorado State (Sep 16, 2017) vs Colorado State (Sep 16, 2017) vs Colorado State (Sep 16, 2017) vs Ole Miss (Sep 30, 2017) vs Colorado State (Sep 16, 2017) vs Ole Miss (Sep 30, 2017) vs SLSU (Nov 04, 2017) vs LSU (Nov 04, 2017)	Interceptions         Rushes         Yards Rushing         Yards Per Rush         TD Rushes         Pass attempts         Pass completions         Yards Passing         Yards Per Pass         TD Passes         Total Plays         Total Offense         Yards Per Play         Points         Sacks By         First Downs         Penalties         Penalties         Penalty Yards         Turnovers         Interceptions By         Punts         Punting Avg	1.0 2.5 1 1 42 151 3.6 1 1 1 43 26 247 8.2 2 78 8.2 2 78 391 5.0 23 4 4 22 9 81 3 3 1 1 9 9 9 9 50.3 6 3 3 1 1 1 1 1 1 1 1 1 1 1 1 1	Greg Gilmore, vs LSU (Nov 04, 2017) Tyrel Dodson, at Texas A&M (Oct 07, 2017) K. Richardson, vs Arkansas (Oct 14, 2017) Bituli, D., vs Tennessee (Oct 21, 2017) vs LSU (Nov 04, 2017) vs LSU (Nov 04, 2017) vs Colorado State (Sep 16, 2017) vs Colorado State (Sep 16, 2017) vs LSU (Nov 04, 2017) vs Colorado State (Sep 16, 2017) vs LSU (Nov 04, 2017) vs LSU (Nov 04, 2017) vs LSU (Nov 04, 2017) vs LSU (Nov 04, 2017) vs Colorado State (Sep 16, 2017) vs LSU (Nov 04, 2017) vs Colorado State (Sep 16, 2017) vs Tennessee (Oct 21, 2017) vs Colorado State (Sep 16, 2017) vs Tennessee (Oct 21, 2017) vs Colorado State (Sep 16, 2
Tackles For Loss Interceptions Rushes Yards Rushing Yards Per Rush TD Rushes Pass attempts Pass completions Yards Passing Yards Per Pass TD Passes Total Offense Yards Per Play Points Sacks By First Downs Penalty Pards Turnovers Interceptions By Punts Punts Punts Punts nuiting Avg Long Punt Punts inside 20	2.0 L1 3.5 S 3.5 R 2 L1 66 496 7.8 6 332 11.8 3 93 677 8.2 66 6 38 7 7 66 2 2 2 2 2 2 8 51.6 59 6	avi Wallace vs Tennessee (Oct 21, 2017) Hamilton vs FSU (Sep 02, 2017) ashaan Evans vs Arkansas (Oct 14, 2017) avi Wallace vs Ole Miss (Sep 30, 2017) <b>TEAM GAME HIGHS</b> at Vanderbilt (Sep 23, 2017) at Vanderbilt (Sep 23, 2017) vs Fresno State (Sep 09, 2017) at Vanderbilt (Sep 23, 2017) vs Tennessee (Oct 21, 2017) vs Tennessee (Oct 21, 2017) vs Tennessee (Oct 21, 2017) vs Colorado State (Sep 16, 2017) vs Ole Miss (Sep 30, 2017) at Vanderbilt (Sep 23, 2017) vs Ole Miss (Sep 30, 2017) at Vanderbilt (Sep 23, 2017) vs Ole Miss (Sep 30, 2017) vs LSU (Nov 04, 2017) vs Tennessee (Oct 21, 2017) vs Arkansas (Oct 14, 2017) vs Arkansas (Oct 14, 2017) vs Arkansas (Oct 14, 2017) vs Arkansas (Oct 14, 2017) vs FSU (Sep 02, 2017) vs Colorado State (Sep 16, 2017) vs Ole Miss (Sep 30, 2017) vs Colorado State (Sep 16, 2017) vs Colorado State (Sep 16, 2017) vs Colorado State (Sep 16, 2017) vs Ole Miss (Sep 30, 2017) vs Colorado State (Sep 16, 2017) vs Ole Miss (Sep 30, 2017) vs SLSU (Nov 04, 2017) vs LSU (Nov 04, 2017)	Interceptions         Rushes         Yards Rushing         Yards Per Rush         TD Rushes         Pass attempts         Pass completions         Yards Per Pass         TD Passes         Total Plays         Total Offense         Yards Per Play         Points         Sacks By         First Downs         Penalties         Penalties         Penalty Yards         Turnovers         Interceptions By         Punts         Punting Avg         Long Punt	1.0 2.5 1 1 1 42 151 3.6 1 1 1 1 43 26 247 8.2 278 391 5.0 233 4 222 9 8 31 1 1 9 9 9 9 50.0 3 1 1 1 9 9 9 5 5 5 5 5 5 5 5 5 5 5 5 5	Greg Gilmore, vs LSU (Nov 04, 2017) Tyrel Dodson, at Texas A&M (Oct 07, 2017) K. Richardson, vs Arkansas (Oct 14, 2017) Bituli, D., vs Tennessee (Oct 21, 2017) vs LSU (Nov 04, 2017) vs LSU (Nov 04, 2017) vs Colorado State (Sep 16, 2017) vs Colorado State (Sep 16, 2017) vs Colorado State (Sep 16, 2017) vs LSU (Nov 04, 2017) vs LSU (Nov 04, 2017) vs Colorado State (Sep 16, 2017) vs LSU (Nov 04, 2017) vs LSU (Nov 04, 2017) vs Colorado State (Sep 16, 2017) vs Arkansas (Oct 14, 2017) vs Colorado State (Sep 16, 2017) at Texas A&M (Oct 07, 2017) vs Colorado State (Sep 16, 2017) vs Tennessee (Oct 21, 2017) at Texas A&M (Oct 07, 2017) vs Tennessee (Oct 21, 2017) at Texas A&M (Oct 07, 2017) vs Tennessee (Oct 21, 2017) vs Colorado State (Sep 30, 2017) vs Colorado State (Sep 16, 2017) vs Colorado State



11

### ALABAMA DRIVE CHARTS

### **FLORIDA STATE**

			Drive S	itarted		Driv	e Ended	Consumed		
Team	Qtr	Spot	Time	Obtained	Spot	Time	How lost	PI - Yds	TOP	
ALA	1st	A25	15:00	Kickoff	F25	10:57	Missed FG	9 - 50	4:03	
ALA		A38	07:48	Downs	F18	04:30	*FIELD GOAL	9 - 44	3:18.	
ALA	2nd	A15	13:36	Kickoff	FOO	11:28	*TOUCHDOWN	5 - 85	2:08	
ALA		A33	10:21	Punt	A35	09:15	Punt	3 - 2	1:06	
ALA		A14	06:38	Punt	A22	04:45	Punt	3 - 8	1:53	
ALA		A24	03:06	Punt	A17	01:01	Punt	3 - (7)	2:05	
ALA		A17	00:00	Missed FG	A46	00:00	End of half	0 - 29	0:00	
ALA	3rd	A19	10:04	Punt	A48	06:23	Punt	6 - 29	3:41	
ALA		F06	04:17	Punt	F07	01:47	*FIELD GOAL	4 - (1)	2:30.	
ALA		F11	01:47	Fumble	FOO	01:41	*TOUCHDOWN	1 - 11	0:06.	
ALA		F42	00:56	Interception	F24	12:28	Missed FG	8 - 18	3:28	
ALA	4th	F31	12:22	Interception	F34	10:48	Punt	3 - (3)	1:34	
ALA		F31	09:22	Punt	F15	06:25	*FIELD GOAL	6 - 16	2:57.	
ALA		A40	05:29	Punt	F43	01:36	Punt	5 - 17	3:53	

	1st	2nd	3rd	4th	1st	2nd	
ALABAMA	Qtr	Qtr	Qtr	Qtr	Half	Half	Total
Time of possession	07:21	07:17	07:13	10:56	14:38	18:09	32:47
3rd down conversions	1-4	1-4	1-3	0-5	2-8	1-8	3-16
Average field position	A31	A21	F35	F41	A24	F38	A45
4th down conversions	1-1	0-0	0-0	1-1	1-1	1-1	2-2

### **FRESNO STATE**

			Drive	Started		Driv	e Ended	Consumed		
Team	Qtr	Spot	Time	Obtained	Spot	Time	How lost	PI - Yds	TOP	
UA	1st	A27	15:00	Kickoff	F00	14:21	*TOUCHDOWN	2 - 73	0:39	
UA		A38	12:49	Punt	FOO	08:24	*TOUCHDOWN	10 - 62	4:25	
UA		A25	04:03	Kickoff	F00	14:25	*TOUCHDOWN	11 - 75	4:38	
UA	2nd	F48	10:35	Punt	F38	07:44	Punt	5 - 10	2:51	
UA		A23	03:44	Punt	F00	01:15	*TOUCHDOWN	6 - 77	2:29	
UA	3rd	A10	12:03	Punt	A41	09:11	Punt	6 - 31	2:52	
UA		A41	07:34	Punt	F06	02:03	*FIELD GOAL	11 - 53	5:31	
UA	4th	A09	13:12	Punt	A45	10:04	Punt	5 - 36	3:08	
UA		F04	07:52	Interception	FO4	07:08	*FIELD GOAL	4 - 0	0:44	
UA		A25	06:06	Kickoff	FOO	02:41	*TOUCHDOWN	8 - 75	3:25	

Alabama	1st Qtr	2nd Qtr	3rd Qtr	4th Qtr	1st Half	2nd Half	Total
Time of possession	09:07	05:55	08:23	07:17	15:02	15:40	30:42
3rd down conversions	2-3	0-1	1-3	1-3	2-4	2-6	4-10
Average field position	A30	A37	A25	A43	A33	A36	A34
4th down conversions	1-1	0-0	0-0	0-0	1-1	0-0	1-1

### **COLORADO STATE**

			Drive S	tarted		Driv	e Ended	Consumed		
Team	Qtr	Spot	Time	Obtained	Spot	Time	How lost	PI - Yds	TOP	
UA	1st	A25	15:00	Kickoff	C00	12:43	*TOUCHDOWN	6 - 75	2:17	
UA		A05	10:24	Punt	C00	08:56	*TOUCHDOWN	4 - 95	1:28	
UA		A39	07:51	Punt	C28	05:13	*FIELD GOAL	7 - 33	2:38	
UA		C48	03:19	Downs	C35	00:12	Missed FG	7 - 13	3:07	
UA	2nd	A35	10:34	Kickoff	A44	08:35	Punt	3 - 9	1:59	
UA		A24	02:18	Kickoff	C00	01:00	*TOUCHDOWN	5 - 76	1:18	
UA	3rd	A12	12:36	Interception	C00	06:52	*TOUCHDOWN	14 - 88	5:44 .	
UA		C11	05:48	Interception	C00	05:18	*TOUCHDOWN	2 - 11	0:30.	
UA		A10	03:30	Punt	C25	14:51	*FIELD GOAL	9 - 65	3:39	
UA	4th	A22	09:53	Kickoff	A23	08:12	Punt	3 - 1	1:41	
UA		C47	01:46	Kickoff	C21	00:00	End of half	3 - 26	1:46.	

1st	2nd	3rd	4th	1st	2nd	
Qtr	Qtr	Qtr	Qtr	Half	Half	Total
09:30	03:17	09:44	03:36	12:47	13:20	26:07
3-5	1-2	3-3	0-2	4-7	3-5	7-12
A30	A29	A37	A37	A30	A37	A33
0-0	0-0	0-0	0-0	0-0	0-0	0-0
	O9:30 3-5 A30	Otr         Otr           09:30         03:17           3-5         1-2           A30         A29	Otr         Otr         Otr           09:30         03:17         09:44           3-5         1-2         3-3           A30         A29         A37	Otr         Otr         Otr           09:30         03:17         09:44         03:36           3-5         1-2         3-3         0-2           A30         A29         A37         A37	Otr         Otr         Otr         Otr         Half           09:30         03:17         09:44         03:36         12:47           3-5         1-2         3-3         0-2         4-7           A30         A29         A37         A37         A30	Otr         Otr         Otr         Half         Half           09:30         03:17         09:44         03:36         12:47         13:20           3-5         1-2         3-3         0-2         4-7         3-5           A30         A29         A37         A37         A30         A37

### VANDERBILT

			Drive	Starte	d		D	rive	Ended		Consun	ned	
Tea	m Qtr	Spot	Time	Obta	ined	Spot	Time	e	How lost		PI - Yds	TOP	
UA	1st	A32	13:08	Inte	rception	V40	09:5	0	Punt		7 - 28	3:18	
UA		V47	07:46	Punt	1	V00	06:1	6	*TOUCHDO\	ΝN	5 - 47	1:30.	
UA		A30	04:08	Punt		V00	03:3	2	*TOUCHDO\	ΝN	2 - 70	0:36	
UA		V26	03:20	Fum	ble	V00	00:4	2	*TOUCHDO\	ΝN	6 - 26	2:38.	
UA	2nd	A25	14:48	Punt		V00	09:0	9	*TOUCHDO\	ΝN	13 - 75	5:39.	
UA		A33	07:32	Punt		A48	05:5	0	Punt		3 - 15	1:42	
UA		A25	05:01	Punt		V04	01:1	8	*FIELD GOA	L	13 - 71	3:43 .	
UA	3rd	A25	15:00	Kick	off	V00	12:0	7	*TOUCHDO	ΝN	8 - 75	2:53.	
UA		A32	11:00	Punt		V00	09:0	2	*TOUCHDO\	ΝN	8 - 68	1:58	
UA		A42	07:20	Punt		V00	05:4	5	*TOUCHDO\	ΝN	4 - 58	1:35	
UA		A11	04:04	Punt		V00	13:2	6	*TOUCHDO\	ΝN	10 - 89	5:38.	
UA	4th	A33	11:45	Punt		V08	00:0	0	End of half		15 - 59	11:4.	
				1st	2nd	3rd	1	4th	1st	2nd	d		
	Alabama			Qtr	Qtr	Qtr	-	Qtr	Half	Hal	lf Total		
-	Time of pos	ssessio	n	08:02	11:04	10:3	10 1	3:19	19:06	23:4	49 42:55		
:	3rd down c	onvers	ions	1-2	1-4	3-3	;	4-6	2-6	7-9	9 9-15		
	Average fie	ld posi	tion	A47	A27	A27	7	A33	A38	A28	8 A34		
	4th down conversions		ions	0-0	1-1	0-0	)	1-1	1-1	1-1	1 2-2		

	OLE MISS											
	Drive Started Drive Ended											
Team	Qtr	Spot	Time	Obtai	ned	Spot	Time	How los	st	PI - Yds	TOP	
UA	1st	M46	13:54	Punt		M42	13:07	Punt		3 - 4	0:47	
UA		A49	12:18	Punt		MOO	10:04	*TOUCH	DOWN	6 - 51	2:14	
UA		M00	09:20	Inter	ception	MOO	09:20	*TOUCH	DOWN	0 - 0	0:00	
UA		A15	07:26	Punt		MOO	05:13	*TOUCH	DOWN	5 - 85	2:13	
UA		A25	02:42	Kicko	off	MOO	12:53	*TOUCH	DOWN	10 - 75	4:49.	
UA	2nd	A22	10:51	Punt		M23	06:49	Missed	FG	9 - 55	4:02	
UA		M36	04:13	Punt		MOO	03:42	*TOUCH	DOWN	2 - 36	0:31.	
UA		A36	01:46	Punt		A45	00:14	Punt		4 - 9	1:32	
UA	3rd	A22	15:00	Kicko	off	M30	12:37	*FIELD	GOAL	5 - 48	2:23	
UA		M29	11:06	Punt		MOO	09:07	*TOUCH	DOWN	6 - 29	1:59.	
UA		A31	06:59	Dowr	าร	MOO	06:05	*TOUCH	DOWN	3 - 69	0:54.	
UA		M44	04:40	Inter	ception	MOO	02:36	*TOUCH	DOWN	5 - 44	2:04	
UA	4th	A09	15:00	Punt		MOO	06:51	*TOUCH	DOWN	12 - 91	8:09.	
UA		A42	05:00	Punt		A44	00:00	End of I	nalf	7 - 2	5:00	
				1ct	and	2rd	4+6	1.0	20	d		

	1st	2nd	3rd	4th	1st	2nd	
Alabama	Qtr	Qtr	Qtr	Qtr	Half	Half	Total
Time of possession	07:56	08:12	07:20	13:09	16:08	20:29	36:37
3rd down conversions	2-3	1-4	1-3	3-5	3-7	4-8	7-15
Average field position	A35	A40	A45	A25	A37	A38	A38
4th down conversions	0-0	1-1	1-1	1-1	1-1	2-2	3-3

### **TEXAS A&M**

	_	1	Drive S		1		e Ended	Consumed		
Team	Qtr	Spot	Time	Obtained	Spot	Time	How lost	PI - Yds	TOP	
UA	1st	V25	13:12	Punt	V33	11:36	Punt	3 - 8	1:36	
UA		V25	09:59	Kickoff	HOO	09:46	*TOUCHDOWN	1 - 75	0:13	
UA		V50	07:37	Punt	H46	06:01	Punt	3 - 4	1:36	
UA		V50	03:31	Fumble	V40	01:58	Punt	3 - (10)	1:33	
UA		V37	00:08	Punt	H32	12:39	Missed FG	8 - 31	2:29	
UA	2nd	V09	10:14	Punt	H16	05:41	*FIELD GOAL	12 - 75	4:33.	
UA		H43	05:05	Fumble	HOO	03:16	*TOUCHDOWN	4 - 43	1:49.	
UA		V38	00:25	Downs	H48	00:00	End of half	4 - 14	0:25	
UA	3rd	V25	15:00	Kickoff	HOO	11:01	*TOUCHDOWN	9 - 75	3:59.	
UA		V37	07:51	Downs	V36	06:50	Fumble	3 - (1)	1:01	
UA		V25	01:39	Kickoff	V35	14:45	Punt	5 - 10	1:54	
UA	4th	V01	11:45	Interception	V03	10:18	*SAFETY	3 - 2	1:27	
UA		V22	06:49	Punt	H26	02:09	*FIELD GOAL	10 - 52	4:40	
UA		H12	00:17	Kickoff	H15	00:00	End of half	1 - (3)	0:17.	

	1st	2nd	3rd	4th	1st	2nd	
Alabama	Qtr	Qtr	Qtr	Qtr	Half	Half	Total
Time of possession	05:06	09:08	06:39	06:39	14:14	13:18	27:32
3rd down conversions	0-3	2-4	1-3	1-4	2-7	2-7	4-14
Average field position	V37	V34	V29	V37	V36	V33	V34
4th down conversions	0-0	0-0	1-1	0-0	0-0	1-1	1-1

### ARKANSAS

			Drive	Starte	d	Drive Ended				Consumed		
Team	Qtr	Spot	Time	Obta	ined	Spot	Time	How lo	st	PI - 1	Yds	TOP
UA	1st	A25	15:00	Kick	off	R00	14:45	*TOUCH	HDOWN	1 -	75	0:15
UA		R25	13:03	Dow	ns	R21	11:36	*FIELD	GOAL	4 -	4	1:27
UA		A35	10:27	Punt		R00	07:24	*TOUCH	HDOWN	8 -	65	3:03.
UA		A18	03:50	Punt		A20	01:32	Punt		3 -	2	2:18
UA		A33	00:00	Punt		A32	00:06	Fumble	9	0 -	(1)	0:00
UA	2nd	A08	14:02	Punt		R45	08:30	Punt		9 -	47	5:32
UA		A43	06:50	Punt		A45	05:50	Punt		3 -	2	1:00
UA		A25	04:39	Punt		R00	01:20	*TOUCH	HDOWN	9 -	75	3:19.
UA	3rd	A16	12:48	Punt		R43	09:34	Interce	ption	8 -	41	3:14
UA		A22	04:16	Kick	off	R00	01:25	*TOUCH	IDOWN	6 -	78	2:51
UA	4th	R35	14:44	Punt		R00	12:29	*TOUCH	HDOWN	5 -	35	2:15.
UA		R40	11:05	Inter	rception	R03	08:55	*FIELD	GOAL	5 -	37	2:10
UA		A28	03:03	Kick	off	R42	00:00	End of	half	5 -	30	3:03
				1ct	2nd	3rd	4+6	1 e	t 2n	d		

ISt	∠na	sra	4tn	ISt	∠na	
Qtr	Qtr	Qtr	Qtr	Half	Half	Total
07:03	09:51	06:05	07:28	16:54	13:33	30:27
1-3	2-4	1-1	1-3	3-7	2-4	5-11
A38	A25	A19	R49	A32	A38	A35
0-0	0-0	0-0	0-0	0-0	0-0	0-0
	<b>Qtr</b> 07:03 1-3 A38	OtrOtr07:0309:511-32-4A38A25	Otr         Otr         Otr           07:03         09:51         06:05           1-3         2-4         1-1           A38         A25         A19	Qtr         Qtr         Qtr           07:03         09:51         06:05         07:28           1-3         2-4         1-1         1-3           A38         A25         A19         R49	Otr         Otr         Otr         Half           07:03         09:51         06:05         07:28         16:54           1-3         2-4         1-1         1-3         3-7           A38         A25         A19         R49         R43	Otr         Otr         Otr         Half         Half           07:03         09:51         06:05         07:28         16:54         13:33           1-3         2-4         1-1         1-3         3-7         2-4           A38         A25         A19         R49         A32         A38

## ALABAMA DRIVE CHARTS

### TENNESSEE

		Drive Started				Drive	e Ended	Consum	ned
Team	Qtr	Spot	Time	Obtained	Spot	Time	How lost	PI - Yds	TOP
UA	1st	A37	13:56	Punt	T00	08:21	*TOUCHDOWN	12 - 63	5:35.
UA		A02	04:52	Punt	A30	01:11	Punt	7 - 28	3:41
UA	2nd	A50	14:13	Punt	T49	12:30	Punt	3 - 1	1:43
UA		A15	09:23	Punt	T00	04:48	*TOUCHDOWN	15 - 85	4:35.
UA		A23	03:19	Punt	TOO	01:18	*TOUCHDOWN	6 - 77	2:01.
UA	3rd	A24	15:00	Kickoff	T00	12:39	*TOUCHDOWN	8 - 76	2:21.
UA		A22	10:17	Punt	T05	06:03	Interception	12 - 73	4:14 .
UA		A41	06:03	Kickoff	T07	03:13	*FIELD GOAL	8 - 52	2:50.
UA		A23	00:22	Punt	T00	12:59	*TOUCHDOWN	7 - 77	2:23
UA	4th	A19	00:00	Punt	A20	10:46	Fumble	0 - 1	0:00
UA		A23	07:23	Interception	TOO	04:49	*TOUCHDOWN	5 - 77	2:34
UA		A35	02:54	Punt	A47	00:00	End of half	4 - 12	2:54

	1st	2nd	3rd	4th	1st	2nd	
Alabama	Qtr	Qtr	Qtr	Qtr	Half	Half	Total
Time of possession	09:16	08:19	09:47	07:29	17:35	17:16	34:51
3rd down conversions	1-3	3-5	1-3	2-2	4-8	3-5	7-13
Average field position	A19	A29	A27	A29	A25	A28	A26
4th down conversions	1-1	1-1	0-0	0-0	2-2	0-0	2-2

### LSU

			Drive	Starte	d		Di	rive	Ended		Con	sum	ed
Теа	ım Qtr	Spot	Time	Obta	ined	Spot	Time		How lost		PI - \	/ds	TOP
UA	1st	A26	15:00	Kick	off	A35	13:05	5	Punt		3 - 9	)	1:55
UA		A10	10:18	Pun		LOO	06:08	В	*TOUCHDO\	ΝN	9 - 9	90	4:10.
UA		A09	02:17	Pun	t	A13	00:14	4	Punt		5 - 4	1	2:03
UA		L37	00:08	Inte	rception	LOO	14:17	7	*TOUCHDO\	ΝN	4 - 3	37	0:51.
UA	2nd	A25	08:38	Kick	off	A25	07:38	В	Punt		3 - 0	)	1:00
UA		A24	04:09	Pun		A50	02:52	2	Punt		4 - 2	26	1:17
UA	3rd	A23	11:31	Pun		A29	10:12	2	Punt		3 - 6	5	1:19
UA		A37	09:04	Pun		A42	07:28	В	Punt		3 - 5	5	1:36
UA		A44	05:17	Pun		LOO	02:55	5	*TOUCHDO\	ΝN	7 - 5	56	2:22.
UA		A25	01:48	Kick	off	L23	13:25	5	*FIELD GOA	L	11 - 5	52	3:23
UA	4th	A26	11:07	Pun		A25	09:10	C	Punt		3 - (	(1)	1:57
UA		A39	06:22	Pun		A40	04:39	9	Punt		3 - 1		1:43
UA		L17	02:17	Dow	'ns	L08	00:00	C	End of half		3 - 9	9	2:17 .
				1st	2nd	3rc	I .	4th	1st	2no	d		
	Alabama			Qtr	Qtr	Qtr	-	Qtr	Half	Hal	lf T	otal	_
	Time of po:	ssessio	n	08:16	03:00	07:0	)5 0	7:32	11:16	14:3	37 2!	5:53	_
	3rd down c	onvore	ions	1.3	1.3	2-4		1.4	2.6	3.5	2 5	-14	

11110 01 00330331011	00.10	00.00	07.00	07.52	11.10	14.07	20.00	
3rd down conversions	1-3	1-3	2-4	1-4	2-6	3-8	5-14	
Average field position	A27	A24	A32	A49	A26	A39	A33	
4th down conversions	0-0	0-0	0-0	0-0	0-0	0-0	0-0	

Π



### **OPPONENT DRIVE CHARTS**

### **FLORIDA STATE**

			Drive S	Started		Driv	e Ended	Consum	ned
Team	Qtr	Spot	Time	Obtained	Spot	Time	How lost	PI - Yds	TOP
FSU	1st	F25	10:57	Missed FG	A38	07:48	Downs	8 - 37	3:09
FSU		F10	04:26	Kickoff	A00	13:41	*TOUCHDOWN	11 - 90	5:45.
FSU	2nd	F25	11:28	Kickoff	F32	10:21	Punt	3 - 7	1:07
FSU		F25	09:15	Punt	F46	06:38	Punt	5 - 21	2:37
FSU		A31	04:45	Punt	A36	03:06	Punt	3 - (5)	1:39
FSU		F30	01:01	Punt	A20	00:00	Missed FG	6 - 50	1:01.
FSU	3rd	F25	15:00	Kickoff	A48	10:04	Punt	8 - 27	4:56
FSU		F07	06:23	Punt	F25	04:17	Punt	5 - 18	2:06
FSU		F10	01:54	Kickoff	F11	01:47	Fumble	0 - 1	0:07
FSU		F25	01:41	Kickoff	F28	00:56	Interception	2 - 3	0:45
FSU	4th	F24	12:28	Missed FG	F24	12:22	Interception	1 - 0	0:06
FSU		F06	10:48	Punt	F08	09:22	Punt	3 - 2	1:26
FSU		F25	06:25	Kickoff	F25	05:29	Punt	3 - 0	0:56
FSU		F07	01:36	Punt	F22	00:00	End of half	3 - 15	1:36

FSU	1st Qtr	2nd Qtr	3rd Qtr	4th Qtr	1st Half	2nd Half	Total
Time of possession	07:39	07:43	07:47	04:04	15:22	11:51	27:13
3rd down conversions	2-3	1-5	0-2	1-3	3-8	1-5	4-13
Average field position	F17	F37	F19	F15	F30	F17	F23
4th down conversions	0-1	0-0	0-0	0-0	0-1	0-0	0-1

### **FRESNO STATE**

			Drive	Started		Driv	e Ended	Consum	ned
Team	Qtr	Spot	Time	Obtained	Spot	Time	How lost	PI - Yds	TOP
FS	1st	F25	14:21	Kickoff	F32	12:49	Punt	3 - 7	1:32
FS		F21	08:24	Kickoff	A09	04:03	*FIELD GOAL	9 - 70	4:21.
FS	2nd	F06	14:25	Kickoff	F22	10:35	Punt	8 - 16	3:50
FS		F08	07:44	Punt	F44	03:44	Punt	7 - 36	4:00
FS		F25	01:15	Kickoff	F27	00:00	End of half	2 - 2	1:15
FS	3rd	F25	15:00	Kickoff	A43	12:03	Punt	6 - 32	2:57
FS		F11	09:11	Punt	F14	07:34	Punt	3 - 3	1:37
FS		F21	02:03	Kickoff	F50	13:12	Punt	8 - 29	3:51
FS	4th	F10	10:04	Punt	F20	07:52	Interception	5 - 10	2:12
FS		A37	07:08	Kickoff	A00	06:06	*TOUCHDOWN	4 - 37	1:02
FS		F25	02:41	Kickoff	A18	00:00	End of half	9 - 57	2:41.

	1st	2nd	3rd	4th	1st	2nd	
Fresno State	Qtr	Qtr	Qtr	Qtr	Half	Half	Total
Time of possession	05:53	09:05	06:37	07:43	14:58	14:20	29:18
3rd down conversions	0-2	1-3	0-2	2-4	1-5	2-6	3-11
Average field position	F23	F13	F19	F32	F17	F25	F21
4th down conversions	0-0	0-0	0-0	0-0	0-0	0-0	0-0

## **COLORADO STATE**

		Drive Started				Driv	Consumed		
Team	Qtr	Spot	Time	Obtained	Spot	Time	How lost	PI - Yds	TOP
CSU	1st	C24	12:43	Kickoff	C30	10:24	Punt	3 - 6	2:19
CSU		C23	08:56	Kickoff	C23	07:51	Punt	3 - 0	1:05
CSU		C25	05:13	Kickoff	C48	03:19	Downs	4 - 23	1:54
CSU		C36	00:12	Missed FG	A09	10:34	*FIELD GOAL	12 - 55	4:38.
CSU	2nd	C15	08:35	Punt	A00	02:18	*TOUCHDOWN	11 - 85	6:17.
CSU		C25	01:00	Kickoff	C32	00:00	End of half	2 - 7	1:00
CSU	3rd	C25	15:00	Kickoff	A33	12:36	Interception	8 - 42	2:24
CSU		C25	06:52	Kickoff	A48	05:48	Interception	4 - 27	1:04
CSU		C26	05:18	Kickoff	A49	03:30	Punt	6 - 25	1:48
CSU	4th	C25	14:51	Kickoff	A00	09:53	*TOUCHDOWN	11 - 75	4:58.
CSU		C18	08:12	Punt	A00	01:46	*TOUCHDOWN	15 - 82	6:26.

	1st	2nd	3rd	4th	1st	2nd	
Colorado State	Qtr	Qtr	Qtr	Qtr	Half	Half	Total
Time of possession	05:30	11:43	05:16	11:24	17:13	16:40	33:53
3rd down conversions	0-3	5-6	2-4	3-4	5-9	5-8	10-17
Average field position	C27	C20	C25	C21	C24	C23	C24
4th down conversions	0-1	0-0	0-0	1-1	0-1	1-1	1-2

### VANDERBILT

			Drive S		Drive Ended			Consumed		
Team	Qtr	Spot	Time	Obtained	Spot	Time	How lost	PI - Yds	TOP	
VANDY	1st	V20	15:00	Kickoff	V44	13:08	Interception	4 - 24	1:52	
VANDY		V04	09:50	Punt	V06	07:46	Punt	3 - 2	2:04	
VANDY		V14	06:16	Kickoff	V30	04:08	Punt	6 - 16	2:08	
VANDY		V25	03:32	Kickoff	V26	03:20	Fumble	1 - 1	0:12	
VANDY		V30	00:42	Kickoff	V37	14:48	Punt	3 - 7	0:54	
VANDY	2nd	V25	09:09	Kickoff	V26	07:32	Punt	3 - 1	1:37	
VANDY		V24	05:50	Punt	V30	05:01	Punt	3 - 6	0:49	
VANDY		V18	01:18	Kickoff	V23	00:00	End of half	2 - 5	1:18	
VANDY	3rd	V18	12:07	Kickoff	V21	11:00	Punt	3 - 3	1:07	
VANDY		V24	09:02	Kickoff	V28	07:20	Punt	3 - 4	1:42	
VANDY		V25	05:45	Kickoff	V41	04:04	Punt	4 - 16	1:41	
VANDY	4th	V25	13:26	Kickoff	V31	11:45	Punt	3 - 6	1:41	

	1st	2nd	3rd	4th	1st	2nd	
Vanderbilt	Qtr	Qtr	Qtr	Qtr	Half	Half	Total
Time of possession	06:58	03:56	04:30	01:41	10:54	06:11	17:05
3rd down conversions	1-3	0-3	0-3	0-1	1-6	0-4	1-10
Average field position	V18	V22	V22	V25	V20	V23	V21
4th down conversions	0-0	0-0	0-0	0-0	0-0	0-0	0-0

	OLE MISS														
			Drive	Starte	d		Driv	e Ended		Consun	ned				
Team	Qtr	Spot	Time	Obta	ained	Spot	Time	How los	t	PI - Yds	TOP				
OM	1st	M12	15:00	Kick	off	M18	13:54	Punt		3 - 6	1:06				
OM		M13	13:07	Pun	t	M15	12:18	Punt		3 - 2	0:49				
OM		M24	10:04	Kick	off	M30	09:20	Intercep	otion	3 - 6	0:44				
OM		M12	09:20	Kick	off	A46	07:26	Punt		5 - 42	1:54				
OM		M25	05:13	Kick	off	A09	02:42	*FIELD C	SOAL	6 - 66	2:31.				
OM	2nd	M25	12:53	Kick	off	M49	10:51	Punt		4 - 24	2:02				
OM		M23	06:49	Miss	ed FG	M15	04:13	Punt		3 - (8)	2:36				
OM		M25	03:42	Kick	off	M31	01:46	Punt		5 - 6	1:56				
OM		M20	00:14	Pun	t	M24	00:00	End of h	alf	1 - 4	0:14				
OM	3rd	M16	12:37	Kick	off	M10	11:06	Punt		3 - (6)	1:31				
OM		M25	09:07	Kick	off	A31	06:59	Downs		7 - 44	2:08				
OM		M26	06:05	Kick	off	A31	04:40	Intercep	otion	5 - 43	1:25				
OM		M21	02:36	Kick	off	A41	00:00	Punt		5 - 38	2:36				
OM	4th	M25	06:51	Kick	off	M21	05:00	Punt		3 - (4)	1:51				
				4-4	0	0			0						

	1st	2nd	3rd	4th	1st	2nd	
Ole Miss	Qtr	Qtr	Qtr	Qtr	Half	Half	Total
Time of possession	07:04	06:48	07:40	01:51	13:52	09:31	23:23
3rd down conversions	0-5	0-3	0-4	0-1	0-8	0-5	0-13
Average field position	M17	M23	M22	M25	M19	M22	M20
4th down conversions	0-0	0-0	0-2	0-0	0-0	0-2	0-2

### **TEXAS A&M**

			Drive	Started		Driv	ve Ended	Consumed			
Team	Qtr	Spot	Time	Obtained	Spot	Time	How lost	PI - Yds	TOP		
TAMU	1st	H25	15:00	Kickoff	H27	13:12	Punt	3 - 2	1:48		
TAMU		H30	11:36	Punt	V34	09:59	*FIELD GOAL	5 - 36	1:37		
TAMU		H01	09:46	Kickoff	H06	07:37	Punt	3 - 5	2:09		
TAMU		H20	06:01	Punt	H50	03:31	Fumble	6 - 30	2:30		
TAMU		H16	01:58	Punt	H14	00:08	Punt	3 - (2)	1:50		
TAMU	2nd	H33	12:39	Missed FG	V42	10:14	Punt	6 - 25	2:25		
TAMU		H25	05:41	Kickoff	H43	05:05	Fumble	2 - 18	0:36		
TAMU		H25	03:16	Kickoff	V38	00:25	Downs	8 - 37	2:51		
TAMU	3rd	H19	11:01	Kickoff	V37	07:51	Downs	8 - 44	3:10		
TAMU		V36	06:50	Fumble	V00	01:39	*TOUCHDOWN	8 - 36	5:11		
TAMU	4th	H46	14:45	Punt	V10	11:45	Interception	6 - 44	3:00		
TAMU		H29	10:18	Kickoff	H24	06:49	Punt	5 - (5)	3:29		
TAMU		H36	02:09	Kickoff	V00	00:17	*TOUCHDOWN	7 - 64	1:52		

	1st	2nd	3rd	4th	1st	2nd	
Texas A&M	Qtr	Qtr	Qtr	Qtr	Half	Half	Total
Time of possession	09:54	05:52	08:21	08:21	15:46	16:42	32:28
3rd down conversions	1-5	1-3	0-3	1-3	2-8	1-6	3-14
Average field position	H18	H27	H41	H37	H21	H38	H28
4th down conversions	0-0	0-1	2-3	0-0	0-1	2-3	2-4

### ARKANSAS

			Drive	Starte	d		Drive	Ended		Consum	ned
Team	Qtr	Spot	Time	Obt	ained	Spot	Time	How lost		PI - Yds	TOP
AR	1st	R19	14:45	Kick	off	R25	13:03	Downs		4 - 6	1:42
AR		R28	11:36	Kick	off	R29	10:27	Punt		3 - 1	1:09
AR		R21	07:24	Kick	off	R43	03:50	Punt		6 - 22	3:34
AR		R26	01:32	Pun	Punt f		00:06	Punt		3 - 6	1:26
AR		A32	00:06	Fun	Fumble		14:02	Punt		3 - (8)	1:04
AR	2nd	R09	08:30	Pun	t	R15	06:50	Punt		3 - 6	1:40
AR		R15	05:50	Pun	t	R17	04:39	Punt		3 - 2	1:11
AR		R21	01:20	Kick	off	A03	00:00	End of half		8 - 76	1:20
AR	3rd	R25	15:00	Kick	off	A45	12:48	Punt		6 - 30	2:12
AR		R40	09:34	Inte	rception	A12	04:16	*FIELD GOAL		13 - 48	5:18
AR		R25	01:25	Kick	off	R01	14:44	Punt		3 - (24)	1:41
AR	4th	R25	12:29	Kick	off	R28	11:05	Interception		5 - 3	1:24
AR		R25	08:55	Kick	off	A00	03:03	*TOUCHDOWN		13 - 75	5:52
				1st	2nd	3rd	4th	1st f	2nd		

	151	zna	310	4111	151	zna	
Arkansas	Qtr	Qtr	Qtr	Qtr	Half	Half	Total
Time of possession	07:57	05:09	08:55	07:32	13:06	16:27	29:33
3rd down conversions	1-5	1-4	3-6	0-3	2-9	3-9	5-18
Average field position	R32	R15	R30	R25	R25	R28	R26
4th down conversions	0-1	0-0	0-0	2-2	0-1	2-2	2-3



## **OPPONENT DRIVE CHARTS**

### TENNESSEE

			Drive S	tarted		Driv	e Ended	Consumed		
Team	Qtr	Spot	Time	Obtained	Spot	Time	How lost	PI - Yds	TOP	
UT	1st	T24	15:00	Kickoff	T31	13:56	Punt	3 - 7	1:04	
UT		T25	08:21	Kickoff	A45	04:52	Punt	6 - 30	3:29	
UT		T20	01:11	Punt	T25	14:13	Punt	3 - 5	1:58	
UT	2nd	T15	12:30	Punt	T38	09:23	Punt	5 - 23	3:07	
UT		T23	04:48	Kickoff	T17	03:19	Punt	3 - (6)	1:29	
UT		T25	01:18	Kickoff	T47	00:00	End of half	7 - 22	1:18	
UT	3rd	T10	12:39	Kickoff	T18	10:17	Punt	3 - 8	2:22	
UT		A00	06:03	Interception	A00	06:03	*TOUCHDOWN	0 - 0	0:00	
UT		T25	03:13	Kickoff	T39	00:22	Punt	5 - 14	2:51	
UT	4th	T25	12:59	Kickoff	T25	10:46	Punt	3 - 0	2:13	
UT		A20	10:46	Fumble	A05	07:23	Interception	5 - 15	3:23	
UT		T36	04:49	Kickoff	T43	02:54	Punt	3 - 7	1:55	

	1st	2nd	3rd	4th	1st	2nd	
Tennessee	Qtr	Qtr	Qtr	Qtr	Half	Half	Total
Time of possession	05:44	06:41	05:13	07:31	12:25	12:44	25:09
3rd down conversions	0-2	1-5	0-2	0-3	1-7	0-5	1-12
Average field position	T23	T21	T17	T47	T22	T35	T28
4th down conversions	0-0	0-0	0-0	0-1	0-0	0-1	0-1

### LSU

			Drive S	Started		Driv	e Ended	Consumed		
Team	Qtr	Spot	Time	Obtained	Spot	Time	How lost	PI - Yds	TOP	
LSU	1st	L09	13:05	Punt	L44	10:18	Punt	6 - 35	2:47	
LSU		L28	06:08	Kickoff	A39	02:17	Punt	8 - 33	3:51	
LSU		L39	00:14	Punt	L39	00:08	Interception	1 - 0	0:06	
LSU	2nd	L25	14:17	Kickoff	A04	08:38	*FIELD GOAL	13 - 71	5:39.	
LSU		L13	07:38	Punt	L23	04:09	Punt	5 - 10	3:29	
LSU		L06	02:52	Punt	L29	00:00	End of half	5 - 23	2:52	
LSU	3rd	L25	15:00	Kickoff	L42	11:31	Punt	6 - 17	3:29	
LSU		L20	10:12	Punt	L25	09:04	Punt	3 - 5	1:08	
LSU		L10	07:28	Punt	L17	05:17	Punt	3 - 7	2:11	
LSU		L33	02:55	Kickoff	A00	01:48	*TOUCHDOWN	4 - 67	1:07.	
LSU	4th	L25	13:25	Kickoff	L32	11:07	Punt	5 - 7	2:18	
LSU		L17	09:10	Punt	L25	06:22	Punt	6 - 8	2:48	
LSU		L08	04:39	Punt	L17	02:17	Downs	9 - 9	2:22	

	1st	2nd	3rd	4th	1st	2nd	
LSU	Qtr	Qtr	Qtr	Qtr	Half	Half	Total
Time of possession	06:44	12:00	07:55	07:28	18:44	15:23	34:07
3rd down conversions	2-4	4-6	1-4	2-5	6-10	3-9	9-19
Average field position	L25	L14	L22	L16	L20	L19	L19
4th down conversions	0-0	0-0	0-0	0-1	0-0	0-1	0-1



Ι

## ALABAMA BY QUARTER STATS

### 3rd-Down Conversions

Date	Opponent		Score	Overa			ltr	2nd C	2tr	3rd (	Qtr	4th C	2tr	Overtin	ne
Sep 02, 2017	vs FSU	W	24-7	3-16	18.8	1-4	25.0	1-4	25.0	1-3	33.3	0-5	0.0		
Sep 09, 2017	FRESNO STATE	W	41-10	4-10	40.0	2-3	66.7	0-1	0.0	1-3	33.3	1-3	33.3		
Sep 16, 2017	COLORADO STATE	W	41-23	7-12	58.3	3-5	60.0	1-2	50.0	3-3	100.0	0-2	0.0		
Sep 23, 2017	at Vanderbilt	W	59-0	9-15	60.0	1-2	50.0	1-4	25.0	3-3	100.0	4-6	66.7		
Sep 30, 2017	OLE MISS	W	66-3	7-15	46.7	2-3	66.7	1-4	25.0	1-3	33.3	3-5	60.0		
Oct 07, 2017	at Texas A&M	W	27-19	4-14	28.6	0-3	0.0	2-4	50.0	1-3	33.3	1-4	25.0		
Oct 14, 2017	ARKANSAS	W	41-9	5-11	45.5	1-3	33.3	2-4	50.0	1-1	100.0	1-3	33.3		
Oct 21, 2017	TENNESSEE	W	45-7	7-13	53.8	1-3	33.3	3-5	60.0	1-3	33.3	2-2	100.0		
Nov 04, 2017	LSU	W	24-10	5-14	35.7	1-3	33.3	1-3	33.3	2-4	50.0	1-4	25.0		
	Alabama			51-120	42.5	12-29	41.4	12-31	38.7	14-26	53.8	13-34	38.2	0-0	0.0
	Opponents			36-127	28.3	7-32	21.9	14-38	36.8	6-30	20.0	9-27	33.3	0-0	0.0

### 4th-Down Conversions

Date	Opponent		Score	Over	all	1st C	2tr	2nd	Qtr	3rd (	Qtr	4th C	2tr	Overtim	ne
Sep 02, 2017	vs FSU	W	24-7	2-2	100.0	1-1	100.0	0-0	0.0	0-0	0.0	1-1	100.0		
Sep 09, 2017	FRESNO STATE	W	41-10	1-1	100.0	1-1	100.0	0-0	0.0	0-0	0.0	0-0	0.0		
Sep 16, 2017	COLORADO STATE	W	41-23	0-0	0.0	0-0	0.0	0-0	0.0	0-0	0.0	0-0	0.0		
Sep 23, 2017	at Vanderbilt	W	59-0	2-2	100.0	0-0	0.0	1-1	100.0	0-0	0.0	1-1	100.0		
Sep 30, 2017	OLE MISS	W	66-3	3-3	100.0	0-0	0.0	1-1	100.0	1-1	100.0	1-1	100.0		
Oct 07, 2017	at Texas A&M	W	27-19	1-1	100.0	0-0	0.0	0-0	0.0	1-1	100.0	0-0	0.0		
Oct 14, 2017	ARKANSAS	W	41-9	0-0	0.0	0-0	0.0	0-0	0.0	0-0	0.0	0-0	0.0		
Oct 21, 2017	TENNESSEE	W	45-7	2-2	100.0	1-1	100.0	1-1	100.0	0-0	0.0	0-0	0.0		
Nov 04, 2017	LSU	W	24-10	0-0	0.0	0-0	0.0	0-0	0.0	0-0	0.0	0-0	0.0		
	Alabama			11-11	100.0	3-3	100.0	3-3	100.0	2-2	100.0	3-3	100.0	0-0	0.0
	Opponents			5-14	35.7	0-3	0.0	0-1	0.0	2-5	40.0	3-5	60.0	0-0	0.0

### Time of Possession

Date	Opponent		Score	Overall	1st Qtr	2nd Qtr	3rd Qtr	4th Qtr	Overtime
Sep 02, 2017	vs FSU	W	24-7	32:47	7:21	7:17	7:13	10:56	
Sep 09, 2017	FRESNO STATE	W	41-10	30:42	9:07	5:55	8:23	7:17	
Sep 16, 2017	COLORADO STATE	W	41-23	26:07	9:30	3:17	9:44	3:36	
Sep 23, 2017	at Vanderbilt	W	59-0	42:55	8:02	11:04	10:30	13:19	
Sep 30, 2017	OLE MISS	W	66-3	36:37	7:56	8:12	7:20	13:09	
Oct 07, 2017	at Texas A&M	W	27-19	27:32	5:06	9:08	6:39	6:39	
Oct 14, 2017	ARKANSAS	W	41-9	30:27	7:03	9:51	6:05	7:28	
Oct 21, 2017	TENNESSEE	W	45-7	34:51	9:16	8:19	9:47	7:29	
Nov 04, 2017	LSU	W	24-10	25:53	8:16	3:00	7:05	7:32	
	Alabama		Total	287:51	71:37	66:03	72:46	77:25	0:00
			Avg.	31:59	7:57	7:20	8:05	8:36	0:00
	Opponents		Total	252:09	63:23	68:57	62:14	57:35	0:00
			Avg.	28:01	7:02	7:39	6:54	6:23	0:00

11

///

### ALABAMA'S 20-PLUS YARD PLAYS

20.74	וו ום חכ	S PLAYS		LONG PLAYS BY THE N	IMRE	DC						
		Player(s)	Opponent	Long Plays By Yards	No.		D					
78*	Pass	Calvin Ridley from Jalen Hurts	Colorado State	100+	0		0					
75*	Rush	Damien Harris	Texas A&M	90-99	Õ		Õ					
75*	Rush	Damien Harris	Arkansas	80-89	0		0					
65	INT	Hootie Jones	Colorado State	70-79	3		3					
61*	Rush	Damien Harris	Vanderbilt	60-69	4		2					
60*	Pass	Henry Ruggs III from Tua Tagovailoa Cam Sims from Jalen Hurts	Tennessee	50-59	4		3					
60	Pass		Ole Miss	40-49	3		0					
58 55*	FGR Rush	Rashaan Evans+Rashaan Evans	FSU Fresno State	30-39 20-29	10 38		2 5					
53*	Pass	Jalen Hurts Calvin Ridley from Jalen Hurts	FSU	20-29	20		5					
52*	Pass	Robert Foster from Jalen Hurts	Colorado State	Long Plays By Type	No.	Т	D					
47	Pass	Henry Ruggs III from Jalen Hurts	LSU		21		6					
46	Rush	Damien Harris	Ole Miss	Rushing Passing	28		o 8					
45	Rush	Josh Jacobs	Ole Miss	Passing Punt returns	20		0					
39	KR	M. Fitzpatrick	Texas A&M	Kick returns	6		0					
38	Rush	Jalen Hurts	Texas A&M	Interceptions	5		ĭ					
35*	INT	Levi Wallace	Ole Miss	Fumble returns	Ō		0					
34*	Pass	Jerry Jeudy from Tua Tagovailoa	Vanderbilt	Other	1		Õ					
34	Rush	Damien Harris	FSU	TOTAL	62		15					
34	Pass	Irv Smith Jr. from Jalen Hurts	Tennessee									
33 31	Pass INT	Josh Jacobs from Tua Tagovailoa Levi Wallace	Arkansas Ole Miss	20-YARD PLUS BY PLAY								
30	Pass	Calvin Ridley from Jalen Hurts	Ole Miss Texas A&M	Player	No.	TD	R	<u>P</u>	KR	PR	IR	FR
30	INT	Anthony Averett	Fresno State	Calvin Ridley	9	2	0	9	0	0	0	0
29	Pass	Jerry Jeudy from Jalen Hurts	Arkansas	Henry Ruggs III	8	2	0	3	5	0	0	0
29	Rush	Jalen Hurts	Ole Miss	Jalen Hurts	8	2	8	0	0	0	0	0
28	Rush	Jalen Hurts	Fresno State	Damien Harris	7	3	7	0	0	0	0	0
27		Damien Harris	Texas A&M	Jerry Jeudy	4	1	0	4	0	0	0	0
27	Pass	Calvin Ridley from Jalen Hurts	Arkansas	Josh Jacobs	4	0	2	2 2	0	0	0	0
27*	Rush	Jalen Hurts	Colorado State	DeVonta Smith	2	1	0	2	0	0	0	0
27*	Pass	DeVonta Smith from Tua Tagovailoa	Vanderbilt	Robert Foster	2	1	0	2	0 0	0 0	0	0
26	Rush	Jalen Hurts	Ole Miss	Tua Tagovailoa Levi Wallace	2 2	1 1	2 0	0 0	0	0	0 2	0 0
26	Pass	Calvin Ridley from Jalen Hurts	Tennessee	Irv Smith Jr.	2	0	0	2	0	0	2	0
26	Pass	Jerry Jeudy from Jalen Hurts	Ole Miss	Hale Hentges	1	1	0	1	0	0	0	0
25	Rush	Najee Harris	Fresno State	Derek Kief	1	Ó	Ő	1	Ő	ŏ	Ő	Ő
25 25	Pass Rush	Robert Foster from Jalen Hurts Damien Harris	Ole Miss Vanderbilt	Mack Wilson	1	Õ	Õ	Ó	Õ	Ő	1	Õ
23	Pass	Xavian Marks from Tua Tagovailoa	Fresno State	Bo Scarbrough	1	0	1	0	0	0	0	0
24	Pass	Calvin Ridley from Jalen Hurts	LSU	Trevon Diggs	1	0	0	0	0	1	0	0
24	Pass	DeVonta Smith from Jalen Hurts	Colorado State	Xavian Marks	1	0	0	1	0	0	0	0
24	Pass	Jerry Jeudy from Tua Tagovailoa	Vanderbilt	Najee Harris	1	0	1	0	0	0	0	0
23	KR	Henry Ruggs III	Arkansas	Anthony Averett	1	0	0	0	0	0	1	0
23*	Rush	Tua Tagovailoa	Tennessee	Hootie Jones	1	0	0	0	0	0	1	0
23*	Pass	Hale Hentges from Jalen Hurts	Fresno State	M. Fitzpatrick	1	0	0	0	1	0	0	0
22	Rush	Jalen Hurts	Vanderbilt	Cam Sims	1	0	0	1	0	0 0	0	0
22	Rush	Tua Tagovailoa	Vanderbilt	Rashaan Evans+Rashaan TOTAL	1 62	0 15	0 21	0 28	0 6	1	0 5	1 1
22	KR	Henry Ruggs III	Ole Miss	TOTAL	02	10	21	20	0	1	5	1
22	Pass	Calvin Ridley from Jalen Hurts	LSU	LONGEST PLAYS OF TH		۱P						
22	Pass	Calvin Ridley from Tua Tagovailoa	Ole Miss									
22 22	KR	Henry Ruggs III	Colorado State	Rushing		(10)	11/0	(17)				
22	Rush Pass	Josh Jacobs Calvin Ridley from Jalen Hurts	Tennessee FSU	<ul> <li>75 Damien Harris vs Ark</li> <li>75 Damien Harris vs Tex</li> </ul>								
21	Pass	Josh Jacobs from Jalen Hurts	Tennessee		Cas Ad		0///2	2017)				
21	Pass	Irv Smith Jr. from Jalen Hurts	LSU	Rushing Touchdown			0 17 10					
21	KR	Henry Rugas III	Tennessee	75 Damien Harris vs Tex								
21	Pass	Henry Ruggs III Derek Kief from Tua Tagovailoa	Ole Miss	75 Damien Harris vs Ark	ansas	5 (10/	14/20	J17)				
21	INT	Mack Wilson	Tennessee	Passing								
21	Rush	Bo Scarbrough	Arkansas	78 Calvin Ridley from Ja								
21	PR	Trevon Diggs	Ole Miss	vs Colorado State (9/	16/20	17)						
20	Rush	Jalen Hurts	FSU	Passing Touchdown								
20	KR	Henry Ruggs III	Colorado State	78 Calvin Ridley from Ja								
20*	Pass	Henry Ruggs III from Jalen Hurts	Arkansas	vs Colorado State (9/	16/20	17)						

\* touchdown scored on play

### 48 JK Scott vs Ole Miss (9/30/2017)

59 JK Scott vs Colorado State (9/16/2017)

...

Fumble Return None

Punt

Field Goal

Field Goal Return

Punt Return 21 Trevon Diggs vs Ole Miss (9/30/2017)

Kick Return39M. Fitzpatrick vs Texas A&M (10/7/2017) Interception Return 65 Hootie Jones vs Colorado State (9/16/2017)

58 Rashaan Evans+Rashaan Evans vs FSU (9/2/2017)

_	
	<i>/</i>   H



## SEASON/CAREER STATISTICS (OFFENSE)

SEASON	CAREER
Damien Harris         9         90         735         5         730         8.1         10         75         6           Jalen Hurts         9         98         702         86         616         6.3         7         55         6           Bo Scarbrough         9         92         426         10         416         4.5         7         21         6           Najee Harris         9         49         285         3         282         5.8         2         25         3           Josh Jacobs         7         25         175         1         174         7.0         0         45         2         3         282         5.8         2         23         3           B. Robinson Jr.         6         17         117         2         115         6.8         1         17         7           Tua Tagovailoa         7         12         109         14         95         7.9         2         23         7           Ronnie Clark         4         17         86         0         86         5.1         1         19         2           Calvin Ridley         9         2         17 <td>g/ggpattgainlossnetavgtdlgavg/g<math>1.1</math><math>36</math><math>282</math><math>1978</math><math>54</math><math>1924</math><math>6.8</math><math>13</math><math>75</math><math>53.4</math><math>8.4</math><math>24</math><math>289</math><math>1863</math><math>293</math><math>1570</math><math>5.4</math><math>20</math><math>60</math><math>65.4</math><math>6.2</math><math>29</math><math>235</math><math>1375</math><math>43</math><math>1332</math><math>5.7</math><math>19</math><math>85</math><math>45.9</math><math>1.3</math><math>9</math><math>49</math><math>285</math><math>3</math><math>282</math><math>5.8</math><math>2</math><math>25</math><math>31.3</math><math>4.9</math><math>22</math><math>110</math><math>760</math><math>19</math><math>741</math><math>6.7</math><math>4</math><math>56</math><math>33.7</math><math>9.2</math><math>6</math><math>17</math><math>117</math><math>2</math><math>115</math><math>6.8</math><math>1</math><math>17</math><math>19.2</math><math>3.6</math><math>7</math><math>12</math><math>109</math><math>14</math><math>95</math><math>7.9</math><math>2</math><math>23</math><math>13.6</math><math>1.5</math><math>8</math><math>26</math><math>120</math><math>0</math><math>120</math><math>4.6</math><math>1</math><math>19</math><math>15.0</math><math>1.9</math><math>39</math><math>8</math><math>44</math><math>4</math><math>40</math><math>5.0</math><math>1</math><math>13</math><math>1.0</math><math>3.6</math><math>8.4</math><math>5.8</math></td>	g/ggpattgainlossnetavgtdlgavg/g $1.1$ $36$ $282$ $1978$ $54$ $1924$ $6.8$ $13$ $75$ $53.4$ $8.4$ $24$ $289$ $1863$ $293$ $1570$ $5.4$ $20$ $60$ $65.4$ $6.2$ $29$ $235$ $1375$ $43$ $1332$ $5.7$ $19$ $85$ $45.9$ $1.3$ $9$ $49$ $285$ $3$ $282$ $5.8$ $2$ $25$ $31.3$ $4.9$ $22$ $110$ $760$ $19$ $741$ $6.7$ $4$ $56$ $33.7$ $9.2$ $6$ $17$ $117$ $2$ $115$ $6.8$ $1$ $17$ $19.2$ $3.6$ $7$ $12$ $109$ $14$ $95$ $7.9$ $2$ $23$ $13.6$ $1.5$ $8$ $26$ $120$ $0$ $120$ $4.6$ $1$ $19$ $15.0$ $1.9$ $39$ $8$ $44$ $4$ $40$ $5.0$ $1$ $13$ $1.0$ $3.6$ $8.4$ $5.8$
Passing         gp         effic         comp-att-int         pct         yds         td         l           Jalen Hurts         9         145.77         106-175-1         60.6         1406         10         72           Tua Tagovailoa         7         178.19         28-42-1         66.7         385         5         60           Total         9         152.05         134-217-2         61.8         1791         15         72           Opponents         9         97.80         153-282-12         54.3         1512         6         44	3         156.2         24         141.21         346-557-10         62.1         4186         33         78         174.4         355.0         7         178.19         28-42-1         66.7         385         5         60         55.0         5         5         60         55.0         5         60         55.0         5         60         55.0         5         60         55.0         5         60         55.0         5         60         55.0         5         60         55.0         5         60         55.0         5         60         55.0         5         60         55.0         7
Receivinggpno.ydsavgtdlgavg/gCalvin Ridley94458413.327864.9Jerry Jeudy91220817.313423.1Bo Scarbrough912867.20139.6Irv Smith Jr.91111110.123412.3Cam Sims91015515.506017.2Robert Foster9911913.215213.2Henry Ruggs III9615926.556017.7Josh Jacobs769616.013313.7Damien Harris96467.70175.1Najee Harris95234.60102.6DeVonta Smith947919.81278.8Hale Hentges946015.02236.7Xavian Marks612424.00244.0Derek Kief912121.00212.3M. Forristall311212.00124.0Major Tennison4199.0092.2Jalen Hurts91-1-1.000-0.1Total9134179113.415781	gpno.ydsavgtdlgavg/g39205239811.7168161.591220817.313423.129161086.80133.7181111110.12346.2483741511.21608.6313033411.135210.89615926.556017.7222025212.613311.536241586.62564.495234.60102.6947919.81278.8388759.42232.01134314.30243.9316498.20211.61868514.20324.74199.0092.2241-1-1.000.00.0
Total Offensegplaysrushpasstotalavg/gJalen Hurts927361614062022224.7Damien Harris990730073081.1Tua Tagovailoa7549538548068.6Bo Scarbrough992416041646.2Najee Harris949282028231.3Josh Jacobs725174017424.9B. Robinson Jr.617115011519.2Ronnie Clark4178608621.5Calvin Ridley92170171.9TEAM711-250-25-3.6Total9630250617914297477.4Opponents955468215122194243.8	gplaysrushpasstotalavg/g24846157041865756239.83628219240192453.47549538548068.62923513320133245.9949282028231.322110741074133.7617115011519.28261200401.0

\_\_\_\_

FOOTBALL

CAREER

## SEASON/CAREER STATISTICS (SCORING/RETURNS)

## SEASON

				PAT							PA					
Scoring	td	fg	kick	rush	rcv pass	dxp saf	pts	td	fg	kick	rush	rcv	pass	dxp	saf	pt
A. Pappanastos	-	14-17	45-45	-			87	-	15-18	51-51	-	-	-	-	-	9
Damien Harris	10	-	-	-			60	15	-	-	-	-	-	-	-	9
Bo Scarbrough	7	-	-	-			42	19	-	-	-	-	-	-	-	11
Jalen Hurts	7	-	-	-	- 1-1		42	20	-	-	-	-	1-2	-	-	12
Henry Ruggs III	5	-	-	-			30	5	-	-	-	-	-	-	-	3
Calvin Ridley	2	-	-	-	1 -		14	17	-	-	-	1	-	-	-	10
rv Smith Jr.	2	-	-	-			12	2	-	-	-	-	-	-	-	1
Vajee Harris	2	-	-	-			12	2	-	-	-	-	-	-	-	1
- ale Hentges	2	-	-	-			12	2	-	-	-	-	-	-	-	1
Fua Tagovailoa	2	-	-	-			12	2	-	-	-	-	-	-	-	1
evi Wallace	1	-	-	-			6	1	-	-	-	-	-	-	-	
3. Robinson Jr.	1	-	-	-			6	1	-	-	-	-	-	-	-	
losh Jacobs	1	-	-	-			6	6	-	-	-	-	-	-	-	3
DeVonta Smith	. 1	-	-	-			6	1	-	-	-	-	-	-	-	0
Robert Foster	1	_	l _	-			6	3	_	_	_	_	_	-	_	1
Ronnie Clark	1	_		_			6	1	_	_	_	_	_	_	_	
lerry Jeudy	1	_		_			6	1							_	
IK Scott	I	- 1-3	-	-			3	I	- 1-4	2-2	-	-	-	-	-	
Fotal	46	15-20	45-45	-	1 1-1		368	-	1-4	Z-Z	-	-	-	-	-	
	40 10	15-20 6-7	45-45 8-9	-	0.4	1	308 88									
Opponents	10	0-7	0-9	-	- 0-1	-	00									
Punt Returns	no	. yds	s avg	td Ig				no.	yds	avg	td	lg				
Frevon Diggs	1(	) 86	8.6	0 21				23	216	9.4	0	47				
Kavian Marks	8	3 36	4.5	0 12				13	141	10.8	1	75				
Henry Ruggs III	8	3 46	5.8	0 16				8	46	5.8	0	16				
Damien Harris		1 19	9 19.0	0 0				1	19	19.0	0	0				
Fotal	2	7 187		0 21												
Opponents		2 5	5 2.5	0 2												
Kick Returns	no	. yds	s avg	td Ig				no.	yds	avg	td	lg				
Henry Ruggs III	(	9 173	3 19.2	0 23				9	173	19.2	0	23				
Trevon Diggs		1 19	9 19.0	0 19				8	185	23.1	0	41				
A. Fitzpatrick		1 39	9 39.0	0 39				1	39	39.0	0	39				
otal	1			0 39												
Opponents	35		8 18.7	0 63												
nterceptions	no	. yds	s avg	td Ig				no.	yds	avg	td	lq				
Ronnie Harrison		3 7		0 6				7	112	16.0	1	<b>lg</b> 58				
.evi Wallace		3 66		1 35				3	66	22.0	1	35				
Aack Wilson		3 21		0 21				3	21	7.0	0	21				
A. Fitzpatrick		1 0		0 0				9	274	30.4		100				
Anthony Averett		1 30		0 30				1	30	30.4	0	30				
Hootie Jones		1 65		0 65				1	65	65.0	0	65				
otal	12			1 65				1	00	05.0	0	00				
Dpponents			48.5	1 05												
hhomenics	4	<u> </u>	40.0	I 9/												
umble Returns	no	. yds	s avg	td Ig				no.	yds	avg	td	lg				
Total		) (		0 0						<u> </u>						
Onnonents	(	) (		0 0												

 Opponents
 0
 0
 0.0
 0
 0





117

Ś

## SEASON/CAREER STATISTICS (ALL-PURPOSE/KICKING)

			SEA	SON							CAREE	R				
All Purpose	q	rush	rcv	pr	kr	ir	total	avg/g	C	rush	rcv	pr	kr	ir	total	avg/g
Damien Harris	9	730	46	19	0	0	795	88.3	36	1924	158	19	174	0	2275	63.2
Jalen Hurts	9	616	-1	0	0	0	615	68.3	24	1570	-1	0	0	0	1569	65.4
Calvin Ridley	9	17	584	0	0	0	601	66.8	39	40	2398	4	0	0	2442	62.6
Bo Scarbrough	9	416	86	0	0	0	502	55.8	29	1332	108	0	0	0	1440	49.7
Henry Ruggs III	9	0	159	46	173	0	378	42.0	ç	0	159	46	173	0	378	42.0
Najee Harris	9	282	23	0	0	0	305	33.9	ç	282	23	0	0	0	305	33.9
Josh Jacobs	7	174	96	0	0	0	270	38.6	22	741	252	27	0	0	1020	46.4
Jerry Jeudy	9	0	208	0	0	0	208	23.1	ç	0	208	0	0	0	208	23.1
Cam Sims	9	0	155	0	0	0	155	17.2	48	0	415	0	0	0	415	8.6
Robert Foster	9	0	119	0	0	0	119	13.2	31	-5	334	0	0	0	329	10.6
B. Robinson Jr.	6	115	0	0	0	0	115	19.2	6	115	0	0	0	0	115	19.2
Irv Smith Jr.	9	0	111	0	0	0	111	12.3	18		111	0	0	0	111	6.2
Trevon Diggs	8	0	0	86	19	0	105	13.1	23		88	216	185	0	489	21.3
Tua Tagovailoa	7	95	0	0	0	0	95	13.6	7		0	0	0	0	95	13.6
Ronnie Clark	4	86	0	0	0	0	86	21.5	8		0	0	0	0	120	15.0
DeVonta Smith	9	0	79	0	0	0	79	8.8	ç		79	0	0	0	79	8.8
Levi Wallace	9	Ũ	0	Ő	0	66	66	7.3	20		0	0	0	66	66	3.3
Hootie Jones	9	0	0	0	0	65	65	7.2	40		0	0	0	65	65	1.6
Hale Hentges	9	Ũ	60	Ő	Ő	0	60	6.7	38		75	0	24	0	99	2.6
Xavian Marks	6	Ũ	24	36	Ő	Ũ	60	10.0	11		43	141	123	Ũ	307	27.9
M. Fitzpatrick	9	Ũ	0	0	39	Ũ	39	4.3	38		0	16	39	274	329	8.7
Anthony Averett	9	0	0	0	0	30	30	3.3	31		0	0	0	30	30	1.0
Derek Kief	9	0	21	0	0	0	21	2.3	31		49	0	0	0	49	1.6
Mack Wilson	9	0	0	0	0	21	21	2.3	24		1	0	0	21	22	0.9
M. Forristall	3	0	12	0	0	0	12	4.0	18		85	0	0	0	85	4.7
Major Tennison	4	0	9	0	0	0	9	2.2	4		9	0	0	0	9	2.2
Ronnie Harrison	9	0	0	0	0	7	7	0.8	39		0	8	0	112	120	3.1
TEAM	7	-25	0	0	0	0	-25	-3.6	57	0	0	0	0	112	120	0.1
Total	9	2506	1791	187	231	189	4904	544.9								
Opponents	9	682	1512	5	653	97	2949	327.7								
opponents	,	002	1012	0	000	,,	2717	027.7								
Field Goals		а	itt goo	d lon	g blk	d			at	good	long	blkd				
A. Pappanastos		1	7 1			0			18	15	46	0				
JK Scott			3	1 43	3	0			4	. 1	48	0				
Total		2	20 1	5 48	3	0										
Opponents			7	6 5	2	1										
Punting				no.	yds a	avg lg	j blk		no		avg lo	g blk				
JK Scott				32 1	359 42	2.5 59	) 1		221	10113	45.8 73	3 3				
TEAM				1		0.0 C	) ()									
Total					359 4											
Opponents				64 2	567 4	0.1 65	i 1									
Kickoffs			yds a		ob				no		avg th					
JK Scott			4523 6		0				105	6642	63.3 48	3 2				
Total			4523 6		0											
Opponents		24	1467 6	1.1 12	1											

\_\_\_\_

## SEASON/CAREER STATISTICS (DEFENSE)

		SE	ASON	l								(	CARE	ER							
## 15 99 20	Defensive Leaders Ronnie Harrison Raekwon Davis S. Hamilton	gp 9 9 9	ua 28 15 20	22 25 20	<u>total</u> 50 40 40	3.5 7.0 5.5	2.5 6.5 2.5	<u>int pbu</u> 3 2  . 2	<u>fr</u> 1		blk	 <b>gp</b> 39 16 51	ua 95 16 65	a 58 28 69	total 153 44 134	tfl 6.0 8.0 16.0	sack 3.5 7.5 4.5	int pbu 7 15 2 4	2	1 1 2	<u>blk</u> 2
29 6 32 49 94	M. Fitzpatrick Hootie Jones Rashaan Evans Isaiah Buggs Da'Ron Payne	9 9 7 9 9	24 21 15 15 14	14 15 21 20 20	38 36 36 35 34	5.5 1.0 7.0 1.0 1.0	1.5 4.0 0.5 1.0	1 5 1 1 . 1 . 2	1	1 1	1	38 40 48 9 39	95 37 65 15 32	54 23 49 20 51	149 60 114 35 83	13.5 1.0 17.5 1.0 5.0	4.5 13.0 0.5 3.0	9 23	2	2 1 2 1	2
42 28 39 33 30	Keith Holcombe Anthony Averett Levi Wallace A. Jennings Mack Wilson	9 9 7 9	13 17 15 9 9	17 13 14 13 12	30 30 29 22 21	2.0 2.0 4.5 0.5 0.5	1.0 2.0	. 3 1 5 3 10 . 2 3 1	1	2	•	39 31 20 22 24	32 57 22 16 14	31 23 18 25 15	63 80 40 41 29	3.0 5.0 4.5 2.5 0.5	1.0 1.0 2.0	1 13 3 12 3		2 2	1
2A 16 9A 14 3A	Tony Brown Jamey Mosley	9 8 6 9 9	11 3 4 9 4	8 10 9 3 6	19 13 13 12 10	1.0 1.5 1.5 0.0 0.0	1.0 1.0	. 1 . 1 	1			46 13 45 23 9	51 3 25 13 4	26 10 32 8 6	77 13 57 21 10	5.5 1.5 13.5 0.0 0.0	0.5 1.0 8.0	2 4	· . . 1	1 1	
92 69 18 4A	Q. Williams Joshua Frazier Dylan Moses C. Allen	9 9 8 6	7 4 3 4	2 5 4 2	9 9 7 6	5.0 2.0 1.5 1.0	2.0 1.5	· · · · · · · · · · · · · · · · · · ·	•	1 1		9 29 8 6	7 6 3 4	2 15 4 2	9 21 7 6	5.0 3.0 1.5 1.0	2.0 1.0 1.5	· · · ·		1 1	
95 89 25 24 5	Johnny Dwight LaBryan Ray Xavier McKinney Terrell Lewis Shyheim Carter	4 5 9 1 9	4 2 3 3 2	2 3 2 2 3	6 5 5 5 5 5	2.5 2.5 0.5 1.0 0.0	1.0 1.0	· · · · · · · · ·	· · ·	· · ·		5 5 9 12 18	4 2 3 10 6	2 3 2 6 6	6 5 16 12	2.5 2.5 0.5 2.0 0.0	1.0 1.0 1.0		· ·		
21 48 90 40 47	Jared Mayden Mekhi Brown Jamar King Joshua McMillon C. Miller	4 9 6 1	4 3 2	3 3 1	4 3 3 3 3 3	1.0 0.0 0.0 0.0 1.0		· · · · · · · · · · · · · · · · · · ·				8 12 8 6 28	5 3 7	3 5 12	5 3 5 3 19	1.0 0.0 0.0 0.0 3.5	2.0		· · ·		
7 8 81 31 43	Trevon Diggs Josh Jacobs Derek Kief Keaton Anderson VanDarius Cowan	8 7 9 9 2	1 1	1 1 1	2 1 1 1	0.0 0.0 0.0 0.0 0.0 0.0		· 1 · 1	•	· · ·		23 22 31 24 2	3 2 2 2	4 2 3	7 2 4 5	0.0 0.0 0.0 0.0 0.0		· · ·	· · ·	1	
<u>34</u>		9 9 9 9	289 347	297 332	586 679	0.0 0.0 63 34	- 29 15	12 42 2 23	4 3	8 6		36	4	1	5	0.0				•	1

### 2017 RECAPS AND BOX SCORES



### SATURDAY, SEPTEMBER 2 • MERCEDES-BENZ STADIUM • ATLANTA, GA. ATTENDANCE: 76,330 • TV: ABC

**ATLANTA** — The top-ranked University of Alabama football team forced two interceptions, caused and recovered a fumble and blocked two kicks in its 24-7 win over the No. 3-ranked Florida State Seminoles in the Chick-Fil-A Kickoff Game inside the brand new Mercedes-Benz Stadium. The victory extended the Crimson Tide's winning streak in season openers to 16 straight games.

The Alabama special teams forced a fumble on a kickoff as well as blocking a field goal and a punt, while converting on three field goal attempts in the decisive victory. The Tide defense buckled down in the second half, allowing the potent Seminole offense just 65 total yards, while picking off FSU quarterback Deondre Francois twice in the final 16 minutes of the game. Shaun Dion Hamilton led the Alabama defense with eight tackles from his starting linebacker spot, including 3.5 tackles for loss and a sack.

Jalen Hurts finished the night 10-of-18 for 96 yards and a touchdown, while also rushing for 55 yards on 15 carries. Damien Harris paced the Crimson Tide rushers, contributing a team-high 73 rushing yards on nine carries while adding a touchdown. Calvin Ridley's big night helped him move to fifth all-time in career receiving yards at Alabama with 1,896 after amassing 82 yards on seven catches. He also moved into fifth all-time in career receiving touchdowns after catching a 53-yard score in the first half.

	1	2	3	4	Score	
Florida State	0	7	0	0	7	
Alabama	3	7	11	3	24	

### SCORING SUMMARY

1st	04:30	UA	Andy Pappanastos 35 yd field goal, 9-44 3:18	FSU 0 - UA 3
2nd	13:41	FSU	Auden Tate 3 yd pass from Deondre Francois (Ricky Aguayo kick), 11-90 5:45	FSU 7 - UA 3
	11:28	UA	Calvin Ridley 53 yd pass from Jalen Hurts (Andy Pappanastos kick), 5-85 2:08	FSU 7 - UA 10
3rd	01:54	UA	Andy Pappanastos 25 yd field goal, 41 2:30	FSU 7 - UA 13
	01:41	UA	Damien Harris 11 yd run (Calvin Ridley pass from Jalen Hurts), 1-11 0:06	FSU 7 - UA 21
4th	06:25	UA	Andy Pappanastos 33 vd field goal, 6-16 2:57	FSU 7 - UA 24

	FSU	UA
FIRST DOWNS	15	13
RUSHES-YARDS (NET)	27-40	42-173
PASSING YDS (NET)	210	96
Passes Comp-Att-Int	19-33-2	10-18-0
TOTAL OFFENSE PLAYS-YARDS	60-250	60-269
Fumble Returns-Yards	0-0	0-0
Punt Returns-Yards	0-0	1-19
Kickoff Returns-Yards	2-20	1-15
Interception Returns-Yards	0-0	2-0
Punts (Number-Avg)	7-27.0	6-35.2
Fumbles-Lost	1-1	1-0
Penalties-Yards	4-30	5-30
Possession Time	27:13	32:47
Third-Down Conversions	4 of 13	3 of 16
Fourth-Down Conversions	0 of 1	2 of 2
Red-Zone Scores-Chances	1-2	4-4
Sacks By: Number-Yards	2-8	3-20

RUSHING: FSU - Cam Akers 10-30; Jacques Patrick 6-17; Keith Gavin 1-6; George Campbell 1-minus 4; Deondre Francois 9-minus 9. UA - Damien Harris 9-73; Jalen Hurts 15-55; Bo Scarbrough 15-40; Najee Harris 3-5.

PASSING: FSU - Deondre Francois 19-33-2-210. UA - Jalen Hurts 10-18-0-96.

**RECEIVING:** FSU - Keith Gavin 7-50; Ryan Izzo 3-46; Nyqwan Murray 3-29; Auden Tate 2-41; Jacques Patrick 2-12; George Campbell 1-21; Cam Akers 1-11. UA - Calvin Ridley 7-82; Damien Harris 1-11; Bo Scarbrough 1-4; Jalen Hurts 1-minus 1.

INTERCEPTIONS: UA - Mack Wilson 1-0; Levi Wallace 1-0.

FUMBLES: FSU - Keith Gavin 1-1. UA - TEAM 1-0.



### SATURDAY, SEPTEMBER 9 • BRYANT-DENNY STADIUM • TUSCALOOSA, ALA. ATTENDANCE: 101,127 • TV: ESPN 2

FRESNO STATE (1-1)

ALABAMA (2-0)

10

41

**TUSCALOOSA, Ala.** — Sophomore quarterback Jalen Hurts amassed a career-best 154 rushing yards to go along with two scores on the ground and one through the air as the top-ranked University of Alabama football team dominated Fresno State, 41-10, in the Crimson Tide's 2017 home opener at Bryant-Denny Stadium.

Hurts' career day on the ground marked his fourth 100-yard rushing game at Alabama. The Houston native's previous career high came last season on Sept. 17 against Ole Miss when he complied 146 rushing yards in a 48-43 comeback victory.

The Tide's signal-caller also went 14-of-18 for 128 yards and a touchdown through the air to lead the UA offense. With 231 yards of total offense in the first half, Hurts surpassed 4,000 yards of total offense in his Alabama career. Freshman Najee Harris led all running backs with 70 yards on 13 carries for the win.

The Crimson Tide outgained the Bulldogs in total offense, 497-273, including a 305-57 ratio on the ground.

Sophomore defensive lineman Raekwon Davis and junior defensive back Ronnie Harrison led the Alabama defense with a team-high eight tackles apiece, while redshirt senior defensive back Anthony Averett totaled four tackles to go along with his first career interception.

	1	2	3	4	Score
Fresno State	3	0	0	7	10
Alabama	14	14	3	10	41

### SCORING SUMMARY

1st	14:21	UA	Jalen Hurts 55 yd run (Andy Pappanastos kick), 2-73 0:39	FS 0 - UA 7
	08:24	UA	Hale Hentges 23 yd pass from Jalen Hurts (Andy Pappanastos kick), 10-62 4:25	FS 0 - UA 14
	04:03	FS	Jimmy Camacho 27 yd field goal, 9-70 4:21	FS 3 - UA 14
2nd	14:25	UA	Jalen Hurts 3 yd run (Andy Pappanastos kick), 11-75 4:38	FS 3 - UA 21
	01:15	UA	Damien Harris 5 yd run (Andy Pappanastos kick), 6-77 2:29	FS 3 - UA 28
3rd	02:03	UA	Andy Pappanastos 24 yd field goal, 11-53 5:31	FS 3 - UA 31
4th	07:08	UA	Andy Pappanastos 22 yd field goakl, 4-0 0:44	FS 3 - UA 34
	06:06	FS	Derrion Grim 26 yd pass from Chason Virgil (Jimmy Camacho kick), 4-37 1:02	FS 10 - UA 34
_	02:41	UA	Henry Ruggs III 16 yd pass from Tua Tagovailoa (Andy Pappanastos kick), 8-75 3:25	FS 10 - UA 41

	FS	UA
FIRST DOWNS	18	28
RUSHES-YARDS (NET)	22-57	39-305
PASSING YDS (NET)	216	192
Passes Comp-Att-Int	26-41-1	20-27-0
TOTAL OFFENSE PLAYS-YARDS	63-273	66-497
Fumble Returns-Yards	0-0	0-0
Punt Returns-Yards	0-0	2-12
Kickoff Returns-Yards	5-127	1-19
Interception Returns-Yards	0-0	1-30
Punts (Number-Avg)	6-37.0	3-41.7
Fumbles-Lost	1-0	0-0
Penalties-Yards	1-6	4-30
Possession Time	29:18	30:42
Third-Down Conversions	3 of 11	4 of 10
Fourth-Down Conversions	0 of 0	1 of 1
Red-Zone Scores-Chances	1-2	5-5
Sacks By: Number-Yards	1-8	2-9

**RUSHING:** FS - Ronnie Rivers 9-29; Marcus McMaryion 1-15; Josh Hokit 4-12; Da'Mari Scott 2-10; Jordan Mims 2-2; Chason Virgil 3-2; TEAM 1-minus 13. UA - Jalen Hurts 10-154; Najee Harris 13-70; Bo Scarbrough 6-36; Damien Harris 6-32; Calvin Ridley 1-13; Tua Tagovailoa 3-8.

PASSING: FS - Chason Virgil 21-34-1-180; Marcus McMaryion 5-7-0-36. UA - Jalen Hurts 14-18-0-128; Tua Tagovailoa 6-9-0-64.

RECEIVING: FS - Keesean Johnson 8-55; Da'Mari Scott 7-67; Kyle Riddering 2-20; Josh Hokit 2-16; Derrion Grim 1-26; Jared Rice 1-10; Jordan Mims 1-7; Jamire Jordan 1-7; Ronnie Rivers 1-6; Dejonte O'Neal 1-5; James Bailey 1-minus 3. UA - Calvin Ridley 5-45; Cam Sims 3-28; Robert Foster 2-23; Bo Scarbrough 2-15; Irv Smith Jr. 2-7; Xavian Marks 1-24; Hale Hentges 1-23; Henry Ruggs III 1-16; Najee Harris 1-10; Jerry Jeudy 1-8; Damien Harris 1-minus 7.

INTERCEPTIONS: UA - Anthony Averett 1-30.

FUMBLES: FS - TEAM 1-0. UA - None.





23

41

### 2017 RECAPS AND BOX SCORES



### SATURDAY, SEPTEMBER 16 • BRYANT-DENNY STADIUM • TUSCALOOSA, ALA. ATTENDANCE: 101,821 • TV: ESPN 2

**TUSCALOOSA, Ala.** — Sophomore quarterback Jalen Hurts collected 351 yards of total offense, while throwing two touchdown passes and rushing for another score, as the top-ranked University of Alabama football team cruised past Colorado State, 41-23, Saturday night at Bryant-Denny Stadium.

In addition to Hurts' offensive production, the Crimson Tide scored 14 points off two Rams' turnovers.

Hurts finished the game 12-of-17 for 248 yards and two scores through the air, and a game-high 103 yards on the ground on 11 carries to lead the Alabama offense. The game marked Hurts' sixth career 100-yard rushing game and his second in as many contests.

Junior Calvin Ridley led all receivers with 92 yards on three catches, including a 78-yard touchdown reception in the first quarter. With 2,031 career receiving yards, Ridley is now the fifth 2,000-yard receiver in Crimson Tide history.

On the defensive side of the ball, junior Keith Holcombe led the way with a career-high nine total tackles and a pass breakup. Senior defensive back Hootie Jones and junior back Ronnie Harrison each had interceptions to anchor the defense.

	1	2	3	4	Score	
Colorado State	0	10	0	13	23	
Alabama	17	7	14	3	41	

### SCORING SUMMARY

1st	12:43	UA	Jalen Hurts 27 yd run (Andy Pappanastos kick), 6-75 2:17	CSU 0 - UA 7
	08:56	UA	Calvin Ridley 78 yd pass from Jalen Hurts (Andy Pappanastos kick), 4-95 1:28	CSU 0 - UA 14
	05:13	UA	Andy Pappanastos 46 yd field goal, 7-33 2:38	CSU 0 - UA 17
2nd	10:34	CSU	Wyatt Bryan 27 yd field goal, 12-55 4:38	CSU 3 - UA 17
	02:18	CSU	Warren Jackson 4 yd pass from Nick Stevens (Wyatt Bryan kick), 11-85 6:17	CSU 10 - UA 17
	1:00	UA	Robert Foster 52 yd pass from Jalen Hurts (Andy Pappanastos kick), 5-76 1:18	CSU 10 - UA 24
3rd	06:52	UA	Bo Scarbrough 9 yd run (Andy Pappanastos kick), 14-88 5:44	CSU 10 - UA 31
	05:18	UA	Damien Harris 5 yd run (Andy Pappanastos kick), 2-11 0:30	CSU 10 - UA 38
4th	14:51	UA	Andy Pappanastos 43 yd field goal, 9-65 3:39	CSU 10 - UA 41
	09:53	CSU	Nick Stevens 5 yd run (Wyatt Bryant kick), 11-75 4:58	CSU 17 - UA 41
	01:46	CSU	Warren, Jackson 3 vd nass from Nick Stevens (Nick Stevens nass failed), 15-82 6-26	CSI 24 - 114 41

CSU Warren Jackson 3 yd pass from Nick Stevens (Nick Stevens pass failed), 15-82 6:26

	CSU	UA
FIRST DOWNS	22	23
RUSHES-YARDS (NET)	40-144	39-239
PASSING YDS (NET)	247	248
Passes Comp-Att-Int	21-38-2	13-21-0
TOTAL OFFENSE PLAYS-YARDS	78-391	60-487
Fumble Returns-Yards	0-0	0-0
Punt Returns-Yards	0-0	1-9
Kickoff Returns-Yards	3-70	2-42
Interception Returns-Yards	0-0	2-65
Punts (Number-Avg)	3-50.3	2-50.0
Fumbles-Lost	1-0	0-0
Penalties-Yards	3-14	4-45
Possession Time	33:53	26:07
Third-Down Conversions	10 of 17	7 of 12
Fourth-Down Conversions	1 of 2	0 of 0
Red-Zone Scores-Chances	4-4	2-3
Sacks By: Number-Yards	0-0	0-0

RUSHING: CSU - Dalyn Dawkins 10-59; Izzy Matthews 16-47; Nick Stevens 5-26; Rashaad Boddie 4-6; Marvin Kinsey Jr. 3-6; Detrich Clark 2-0. UA - Jalen Hurts 11-103; Bo Scarbrough 12-66; Damien Harris 11-53; Najee Harris 4-11; Josh Jacobs 1-6.

PASSING: CSU - Nick Stevens 21-38-2-247. UA - Jalen Hurts 12-17-0-248; Tua Tagovailoa 1-4-0-0.

RECEIVING: CSU - Michael Gallup 5-81; Izzy Matthews 3-47; Detrich Clark 3-21; Dalton Fackrell 2-31; Dalyn Dawkins 2-30; Olabisi Johnson 2-15; Adam Prentice 2-15; Warren Jackson 2-7. UA - Calvin Ridley 3-92; Bo Scarbrough 3-36; Damien Harris 2-25; Robert Foster 1-52; DeVonta Smith 1-24; Miller Forristall 1-12; Cam Sims 1-7; Najee Harris 1-0.

INTERCEPTIONS: UA - Hootie Jones 1-65; Ronnie Harrison 1-0.

FUMBLES: CSU - Nick Stevens 1-0. UA - None.



/1 ALABAMA (4-0, 1-0 SEC) V/RV VANDERBILT (3-1, 0-1 SEC) 59

0

### SATURDAY, SEPTEMBER 23 • VANDERBILT STADIUM • NASHVILLE, TENN. ATTENDANCE: 40,350 • TV: CBS

**NASHVILLE** — A stout running game coupled with a stifling defensive effort led the top-ranked Alabama football team to a 59-0 shutout win at Vanderbilt Stadium in the Crimson Tide's Southeastern Conference opener.

Alabama rolled up 496 rushing yards, the most in head coach Nick Saban's tenure, to go with a program-best 38 total first downs in the victory. The Tide collected 677 total yards for the sixth-most yards in a single game in program annals. The offense finished with six rushing touchdowns, two receiving scores and a field goal to tally the final score.

Junior running back Damien Harris led the rushing attack with a career-best 151 yards on 12 carries and three touchdowns, highlighted by his career-long 61 yard rush for UA's second touchdown of the day. Fellow junior Bo Scarbrough added 79 yards on 11 carries with two touchdowns. Seven other Alabama players toted the rock, including the backfield's sixth rushing touchdown of the day from freshman runner Brian Robinson Jr.

Playing exclusively in the second half, freshman quarterback Tua Tagovailoa amassed 103 yards on 8-of-10 passing and two scores to a pair of freshmen wideouts, one to Jerry Jeudy and the other to DeVonta Smith.

The Crimson Tide defense limited the Commodores to 78 total yards of offense, the fewest allowed by an Alabama defense under Saban, holding VU to only 40 yards rushing and 38 yards through the air on the day. The Tide defense did not allow Vandy past its own 44 on the afternoon and gave up only three first downs, the fewest by an SEC team in the last 20 years of the league.

Senior Shaun Dion Hamilton led the defense with five tackles, including two solo stops. Junior safety Ronnie Harrison hauled in his second interception in as many games, while sophomore Anfernee Jennings forced a fumble that was recovered by Scarbrough to round out the turnovers for Alabama.

	1	2	3	4	Score
Alabama	21	10	21	7	59
Vanderbilt	0	0	0	0	0

### SCORING SUMMARY

1st	06:16	UA	Bo Scarbrough 6 yd run (Andy Pappanastos kick), 5-47 1:30	UA 7 - VU 0
	03:32	UA	Damien Harris 61 yd run (Andy Pappanastos kick), 2-70 0:36	UA 14 - VU 0
	00:42	UA	Damien Harris 2 yd run (Andy Pappanastos kick), 6-26 2:38	UA 21 - VU 0
2nd	09:09	UA	Bo Scarbrough 2 yd run (Andy Pappanastos kick), 13-75 5:39	UA 28 - VU 0
	01:18	UA	Andy Pappanastos 22 yd field goal, 13-71 3:43	UA 31 - VU 0
3rd	12:07	UA	Damien Harris 2 yd run (Andy Pappanastos kick), 8-75 2:53	UA 38 - VU 0
	09:02	UA	Jerry Jeudy 34 yd pass from Tua Tagovailoa (Andy Pappanastos kick), 8-68 1:58	UA 45 - VU 0
	05:45	UA	DeVonta Smith 27 yd pass from Tua Tagovailoa (Andy Pappanastos kick), 4-58 1:35	UA 52 - VU 0
4th	13:26	UA	Brian Robinson Jr. 17 yd run (Andy Pappanastos kick), 10-89 5:38	UA 59 - VU 0

	UA	VANDY
FIRST DOWNS	38	3
RUSHES-YARDS (NET)	66-496	16-40
PASSING YDS (NET)	181	38
Passes Comp-Att-Int	17-27-0	7-22-1
TOTAL OFFENSE PLAYS-YARDS	93-677	38-78
Fumble Returns-Yards	0-0	0-0
Punt Returns-Yards	3-33	0-0
Kickoff Returns-Yards	0-0	5-89
Interception Returns-Yards	1-1	0-0
Punts (Number-Avg)	2-32.0	9-43.7
Fumbles-Lost	3-0	1-1
Penalties-Yards	6-40	5-20
Possession Time	42:55	17:05
Third-Down Conversions	9 of 15	1 of 10
Fourth-Down Conversions	2 of 2	0 of 0
Red-Zone Scores-Chances	6-7	0-0
Sacks By: Number-Yards	0-0	1-9

**RUSHING:** UA - Damien Harris 12-151; Bo Scarbrough 11-79; Najee Harris 10-70; Brian Robinson Jr. 5-51; Ronnie Clark 10-48; Jalen Hurts 9-48; Josh Jacobs 4-28; Tua Tagovailoa 1-22; Calvin Ridley 1-4; TEAM 3-minus 5. VU - Ralph Webb 6-20; Khari Blasingame 7-14; Jamauri Wakefield 2-6; Kyle Shurmur 1-0.

PASSING: UA - Jalen Hurts 9-17-0-78; Tua Tagovailoa 8-10-0-103. VU - Kyle Shurmur 4-15-1-18; Deuce Wallace 3-7-0-20.

**RECEIVING:** UA - Calvin Ridley 5-43; Jerry Jeudy 3-68; Irv Smith Jr. 2-14; DeVonta Smith 1-27; Cam Sims 1-11; Damien Harris 1-9; Major Tennison 1-9; Najee Harris 1-3; Bo Scarbrough 1-2; Robert Foster 1-minus 5. VU - Trent Shefield 2-14; Donaven Tennyson 2-14; Khari Blasingame 1-6; Ralph Webb 1-3; C.J. Duncan 1-1.

**INTERCEPTIONS:** UA - Ronnie Harrison 1-1.

FUMBLES: UA - Robert Foster 1-0; Trevon Diggs 1-0; Jalen Hurts 1-0. VU - Khari Blasingame 1-1.





3

66

### 2017 RECAPS AND BOX SCORES



### SATURDAY, SEPTEMBER 30 • BRYANT-DENNY STADIUM • TUSCALOOSA, ALA. ATTENDANCE: 101,821 • TV: ESPN

**TUSCALOOSA, Ala.** — The No. 1-ranked University of Alabama football team defeated Ole Miss, 66-3, on Saturday night in front of a sold-out crowd at Bryant-Denny Stadium.

Following the Tide's SEC home opener, Alabama scored 50-plus points in back-to-back Southeastern Conference openers for the first time since 1945, after the previous weekend's impressive 59-0 win at Vanderbilt to begin conference play. The 66 points scored by Alabama is the most since 1979, when the Crimson Tide downed Vanderbilt, 66-3, in Nashville. The huge scoring output also marked the Tide's most points scored against Ole Miss in program history.

Alabama dominated Ole Miss on both sides of the ball, outgaining the Rebels, 613-253, while forcing two turnovers and compiling five sacks in the game.

Sophomore quarterback Jalen Hurts finished the night 12-of-19 for 197 yards and two scores passing, while adding a team-high 101 rushing yards and a score on 10 carries to lead the Alabama offense, despite playing just over one half of football. The performance marked Hurts' seventh career 100-yard rushing game and his third of the 2017 campaign.

Five different rushers scored on the ground for UA, including Hurts, freshmen Najee Harris and Tua Tagovailoa, and a pair of junior running backs in Ronnie Clark and Bo Scarbrough. Junior Hale Hentges along with sophomore Josh Jacobs and freshman Henry Ruggs III each recorded a touchdown reception to round out the scoring.

On defense, senior corner Levi Wallace led the way with a Tide season-high and career-high two interceptions, including one which he returned for a 35-yard touchdown in the first quarter. Junior safety Minkah Fitzpatrick was tops on the team in tackles with a career-high eight stops to go along with his first sack of the season.

	1	2	3	4	Score	
Ole Miss	3	0	0	0	3	
Alabama	21	14	24	7	66	

### SCORING SUMMARY

1st	10:04	UA	Bo Scarbrough 6 yd run (Andy Pappanastos kick), 6-51 2:14	MISS 0 - UA 7
	09:20	UA	Levi Wallace 35 yd interception return (Andy Pappanastos kick)	MISS 0 - UA 14
	05:13	UA	Hale Hentges 3 yd pass from Jalen Hurts (Andy Pappanastos kick), 5-85 2:13	MISS 0 - UA 21
	02:42	MISS	Gary Wunderlich 26 yd field goal, 6-66 2:31	MISS 3 - UA 21
2nd	12:53	UA	Josh Jacobs 18 yd pass from Jalen Hurts (Andy Pappanastos kick), 10-75 4:49	MISS 3 - UA 28
	03:42	UA	Jalen Hurts 10 yd run (Andy Pappanastos kick), 2-36 0:31	MISS 3 - UA 35
3rd	12:37	UA	JK Scott 48 yd field goal, 5-48 2:23	MISS 3 - UA 38
	09:07	UA	Najee Harris 4 yd run (Andy Pappanastos kick), 6-29 1:59	MISS 3 - UA 45
	06:05	UA	Tua Tagovailoa 2 yd run (Andy Pappanastos kick), 3-69 0:54	MISS 3 - UA 52
	02:36	UA	Henry Ruggs III 8 yd pass from Tua Tagovailoa (Andy Pappanastos kick), 5-44 2:04	MISS 3 - UA 59
4th	06:51	UA	Ronnie Clark 9 vd run (Andy Pappanastos kick), 12-91 8:09	MISS 3 - UA 66

U6:51 UA Honnie Clark 9 yd run (Andy Pappanastos kick), 12-91 8:09

	MISS	UA
FIRST DOWNS	11	26
RUSHES-YARDS (NET)	26-88	51-365
PASSING YDS (NET)	165	248
Passes Comp-Att-Int	14-29-2	15-24-0
TOTAL OFFENSE PLAYS-YARDS	55-253	75-613
Fumble Returns-Yards	0-0	0-0
Punt Returns-Yards	0-0	4-58
Kickoff Returns-Yards	6-84	1-22
Interception Returns-Yards	0-0	2-66-1
Punts (Number-Avg)	9-36.0	2-42.5
Fumbles-Lost	3-0	1-0
Penalties-Yards	3-30	7-60
Possession Time	23:23	36:37
Third-Down Conversions	0 of 13	7 of 15
Fourth-Down Conversions	0 of 2	3 of 3
Red-Zone Scores-Chances	1-1	8-8
Sacks By: Number-Yards	0-0	5-30

**RUSHING:** MISS - Jordan Wilkins 12-101; Eric Swinney 3-2; D'Vaughn Pennamon 3-1; Shea Patterson 8-minus 16. UA - Jalen Hurts 10-101; Damien Harris 7-67; Josh Jacobs 2-51; Najee Harris 7-43; Tua Tagovailoa 4-37; Brian Robinson Jr. 7-34; Ronnie Clark 5-22; Bo Scarbrough 6-18; TEAM 3-minus 8.

PASSING: MISS - Shea Patterson 14-29-2-165. UA - Jalen Hurts 12-19-0-197; Tua Tagovailoa 3-5-0-51.

**RECEIVING:** MISS - D.K. Metcalf 3-46; Van Jefferson 3-17; DaMarkus Lodge 2-72; Dawson Knox 2-28; Eric Swinney 2-1; A.J. Brown 1-6; Jordan Wilkins 1-minus 5. UA - Calvin Ridley 4-60; Josh Jacobs 2-36; Jerry Jeudy 2-31; Robert Foster 2-25; Cam Sims 1-60; Derek Kief 1-21; Henry Ruggs III 1-8; Irv Smith Jr. 1-4; Hale Hentges 1-3.

INTERCEPTIONS: UA - Levi Wallace 2-66.

FUMBLES: MISS - Shea Patterson 1-0; Jaylon Jones 1-0; D'Vaughn Pennamon 1-0. UA - Trevon Diggs 1-0.



### SATURDAY, OCTOBER 7 • KYLE FIELD • COLLEGE STATION, TEXAS ATTENDANCE: 101,058 • TV: ESPN

**COLLEGE STATION, Texas** — The top-ranked University of Alabama football team used a powerful rushing attack and stout defense to take down Texas A&M, 27-19, on Saturday night at Kyle Field.

The Crimson Tide outgained the Aggies 232-71 on the ground in the victory. On the defensive side of the ball, Alabama forced three A&M turnovers.

Junior running back Damien Harris led Alabama's rushing attack with a game-high 124 yards, including a careerlong 75-yard touchdown run in the first quarter. Harris eclipsed the 100-yard rushing mark for the second time this season and the fifth time in his career. Sophomore quarterback Jalen Hurts finished the game with 56 yards on 14 carries and a score on the ground, while going 13-of-22 for 123 yards and a score through the air.

On defense, junior lineman Isaiah Buggs led the team with a career-high 10 tackles, while junior defensive back and sophomore lineman Raekwon Davis each finished with eight tackles. Junior standout Minkah Fitzpatrick recorded his first interception of the season and forced a fumble to go along with his five tackles. Alabama's defense forced three turnovers in the game and collected four sacks, with one apiece from Davis, junior Keith Holcombe, and freshmen Quinnen Williams and LaBryan Ray.

	1	2	3	4	Score
Alabama	7	10	7	3	27
Texas A&M	3	0	7	9	19

### SCORING SUMMARY

1st	09:59	A&M	Daniel LaCamera 52 yd field goal, 5-36 1:37	UA 0 - A&M 3
	09:46	UA	Damien Harris 75 yd run (Andy Pappanastos kick), 1-75 0:13	UA 7 - A&M 3
2nd	05:41	UA	Andy Pappanastos 34 yd field goal, 12-75 4:33	UA 10 - A&M 3
	03:16	UA	Jalen Hurts 1 yd run (Andy Pappanastos kick), 4-43 1:49	UA 17 - A&M 3
3rd	11:01	UA	Henry Ruggs III 8 yd pass from Jalen Hurts (Andy Pappanastos kick), 9-75 3:59	UA 24 - A&M 3
	01:39	A&M	Christian Kirk 2 yd pass from Kellen Mond (Daniel LaCamera kick), 8-36 5:11	UA 24 - A&M 10
4th	10:18	A&M	Cullen Gillaspia safety	UA 24 - A&M 12
	02:09	UA	Andy Pappanastos 44 yd field goal, 10-52 4:40	UA 27 - A&M 12
	00:17	A&M	Kellen Mond 1 yd run (Daniel LaCamera kick), 7-64 1:52	UA 27 - A&M 19

	UA	A&M
FIRST DOWNS	16	16
RUSHES-YARDS (NET)	44-232	40-71
PASSING YDS (NET)	123	237
Passes Comp-Att-Int	13-22-0	19-29-1
TOTAL OFFENSE PLAYS-YARDS	66-355	69-308
Fumble Returns-Yards	0-0	0-0
Punt Returns-Yards	3-10	1-3
Kickoff Returns-Yards	1-39	4-52
Interception Returns-Yards	1-0	0-0
Punts (Number-Avg)	5-29.2	5-47.6
Fumbles-Lost	2-1	3-2
Penalties-Yards	6-50	6-45
Possession Time	27:32	32:28
Third-Down Conversions	4 of 14	3 of 14
Fourth-Down Conversions	1 of 1	2 of 4
Red-Zone Scores-Chances	3-4	2-3
Sacks By: Number-Yards	4-27	3-19

RUSHING: UA - Damien Harris 14-124; Jalen Hurts 14-56; Bo Scarbrough 15-55; TEAM 1-minus 3. A&M - Trayveon Williams 15-38; Keith Ford 11-19; Kellen Mond 14-14.

PASSING: UA - Jalen Hurts 13-22-0-123. A&M - Kellen Mond 19-29-1-237.

**RECEIVING:** UA - Calvin Ridley 5-68; Bo Scarbrough 3-21; Jerry Jeudy 2-24; Henry Ruggs III 1-8; Robert Foster 1-1; Irv Smith Jr. 1-1. A&M - Trayveon Williams 4-60; Christian Kirk 4-52; Keith Ford 4-17; Jhamon Ausbon 3-23; Roshauud Paul 2-14; Camron Buckley 1-39; Damion Ratley 1-32.

INTERCEPTIONS: UA - Minkah Fitzpatrick 1-0.

FUMBLES: UA - Jalen Hurts 1-0; Robert Foster 1-1. A&M - Trayveon Williams 1-1; Christian Kirk 1-0; Kellen Mond 1-1.



### 2017 RECAPS AND BOX SCORES



### SATURDAY, OCTOBER 14 • BRYANT-DENNY STADIUM • TUSCALOOSA, ALA. ATTENDANCE: 101,821 • TV: ESPN

**TUSCALOOSA, Ala.** — The top-ranked University of Alabama football team amassed 308 yards and four scores on the ground en route to its convincing, 41-9, Homecoming win over Arkansas on Saturday night at Bryant-Denny Stadium.

The Crimson Tide's top-ranked rushing defense was on display, as the unit held the Razorbacks to just 27 yards on the ground in the win.

On the offensive side of the ball, junior running back Damien Harris collected his seventh career 100-yard game and his third this season, rushing for a game-high 125 yards and two scores on just nine attempts. Sophomore quarterback Jalen Hurts and freshman tailback Najee Harris also contributed rushing scores in the win. Hurts added a 12-of-19 night, passing for 155 yards with one touchdown and his first interception of the season.

Alabama's defense was led by junior defensive back Ronnie Harrison. Harrison finished with a team-high 10 tackles and added one pass breakup, while senior linebacker tied his career-high mark for sacks with two as part of his six total tackles.

	1	2	3	4	Score	
Arkansas	0	0	3	6	9	
Alabama	17	7	7	10	41	

### SCORING SUMMARY

1st	14:45	UA	Damien Harris 75 yd run (Andy Pappanastos kick), 1-75 0:15	ARK 0 - UA 7
	11:36	UA	Andy Pappanastos 39 yd field goal, 4-4 1:27	ARK 0 - UA 10
	07:24	UA	Damien Harris 4 yd run (Andy Pappanastos kick), 8-65 3:03	ARK 0 - UA 17
2nd	01:20	UA	Jalen Hurts 11 yd run (Andy Pappanastos kick), 9-75 3:19	ARK 0 - UA 24
3rd	04:16	ARK	Connor Limpert 30 yd field goal, 13-48 5:18	ARK 3 - UA 24
	01:25	UA	Henry Ruggs III 20 yd pass from Jalen Hurts (Andy Pappanastos kick), 6-78 2:51	ARK 3 - UA 31
4th	12:29	UA	Najee Harris 4 yd run (Andy Pappanastos kick), 5-35 2:15	ARK 3 - UA 38
	08:55	UA	Andy Pappanastos 21 yd field goal, 5-37 2:10	ARK 3 - UA 41
	03:03	ARK	Jordan Jones 3 yd pass from Cole Kelley (Connor Limpert kick failed), 13-75 5:52	ARK 9 - UA 41

UA ARK FIRST DOWNS 23 RUSHES-YARDS (NET) 29-27 43-308 PASSING YDS (NET) 200 188 Passes Comp-Att-Int 23-43-1 13-21-1 TOTAL OFFENSE PLAYS-YARDS 64-496 Fumble Returns-Yards 0-0 0-0 0-0 Punt Returns-Yards 5-10 Kickoff Returns-Yards 4-65 2-40 Interception Returns-Yards 1-0 Punts (Number-Avg) 8-38.4 3-43.7 Fumbles-Lost 2-0 3-1 Penalties-Yards 6-66 Possession Time 29.33 30:27 Third-Down Conversions 5 of 18 5 of 11 2 of 3 Fourth-Down Conversions 0 of 0 Red-Zone Scores-Chances 2-32-15 5-36 Sacks By: Number-Yards

RUSHING: ARK - Devwah Whaley 5-18; Chase Hayden 9-10; David Williams 3-5; Deon Stewart 1-4; Cole Kelley 11-minus 10. UA - Damien Harris - 9-125; Bo Scarbrough 7-65; Jalen Hurts 10-41; Josh Jacobs 9-39; Najee Harris 5-33; Brian Robinson Jr. 2-7; TEAM 1-minus 2.

PASSING: ARK - Cole Kelley 23-42-1-200; Blake Johnson 0-1-0-0. UA - Jalen Hurts 12-19-1-155; Tua Tagovailoa 1-2-0-33.

**RECEIVING:** ARK - Deon Stewart 6-65; Jordan Jones 4-72; Brandon Martin 4-34; Cheyenne O'Grady 4-8; Devwah Whaley 2-6; Will Gragg 1-11; Jonathan Nance 1-3; Austin Cantrell 1-1. UA - Calvin Ridley 4-51; Josh Jacobs 2-36; Cam Sims 2-20; Jerry Jeudy 1-29; Henry Ruggs III 1-20; DeVonta Smith 1-16; Damien Harris 1-8; Bo Scarbrough 1-8.

INTERCEPTIONS: ARK - Kevin Richardson III 1-0. UA - Mack Wilson 1-0.

FUMBLES: ARK - Chase Hayden 1-0; Blake Johnson 1-0. UA - Henry Ruggs III 2-1; Trevon Diggs 1-0.



### SATURDAY, OCTOBER 21 • BRYANT-DENNY STADIUM • TUSCALOOSA, ALA. ATTENDANCE: 101,821 • TV: CBS

**TUSCALOOSA, Ala.** — The No. 1 University of Alabama football team outgained Tennessee, 604-108, in its 45-7 win Saturday afternoon at Bryant-Denny Stadium. It was the Crimson Tide's third game this season with over 600 yards of total offense.

Alabama won its 11th straight game over the Volunteers in the 100th meeting between the two storied programs.

The UA offense used eight different ball carriers to amass 272 rushing yards. The rushing attack was led by junior running back Damien Harris, who had a game-high 72 yards and a touchdown, while junior running back Bo Scarbrough finished the game with two scores on the ground. Sophomore quarterback Jalen Hurts went 13-of-21 for 198 yards and one touchdown through the air in just one half of play. His top target, junior wideout Calvin Ridley, finished his night with a team-leading eight receptions for 82 yards.

On the defensive side of the ball, senior defensive back Levi Wallace had a career-high two sacks to go along with a career-best six tackles. Junior defensive lineman Isaiah Buggs led the defense with a team-high seven tackles, while senior defensive back Hootie Jones tied a career-high mark with six tackles. Senior linebacker Rashaan Evans was also outstanding in the defensive effort, totaling six tackles, including one sack and a pair of tackles for loss.

	1	2	3	4	Score	
Tennessee	0	0	7	0	7	
Alabama	7	14	10	14	45	

### SCORING SUMMARY

1st	08:21	UA	Bo Scarbrough 1 yd run (Andy Pappanastos kick), 12-63 5:35	TENN 0 - UA 7
2nd	04:48	UA	Bo Scarbrough 1 yd run (Andy Pappanastos kick), 15-85 4:35	TENN 0 - UA 14
	01:18	UA	Damien Harris 11 yd run (Andy Pappanastos kick), 6-77 2:01	TENN 0 - UA 21
3rd	12:39	UA	Irv Smith Jr. 14 yd pass from Jalen Hurts (Andy Pappanastos kick), 8-76 2:21	TENN 0 - UA 28
	06:03	TENN	Daniel Bituli 97 yd interception return (Brent Cimaglia kick)	TENN 7 - UA 28
	03:13	UA	Andy Pappanastos 25 yd field goal, 8-52 2:50	TENN 7 - UA 31
4th	12:59	UA	Tua Tagovailoa 23 yd run (Andy Pappanastos kick), 7-77 2:23	TENN 7 - UA 38
	04:49	UA	Henry Ruggs III 60 vd pass from Tua Tagovailoa (Andy Pappanastos kick), 5-77 2:34	TENN 7 - UA 45

	TENN	UA
FIRST DOWNS	7	35
RUSHES-YARDS (NET)	30-64	53-272
PASSING YDS (NET)	44	332
Passes Comp-Att-Int	9-16-1	22-33-1
TOTAL OFFENSE PLAYS-YARDS	46-108	86-604
Fumble Returns-Yards	0-0	0-0
Punt Returns-Yards	0-0	5-25
Kickoff Returns-Yards	4-94	2-36
Interception Returns-Yards	1-97	1-21
Punts (Number-Avg)	9-45.8	2-42.0
Fumbles-Lost	0-0	3-1
Penalties-Yards	9-81	7-56
Possession Time	25:09	34:51
Third-Down Conversions	1 of 12	7 of 13
Fourth-Down Conversions	0 of 1	2 of 2
Red-Zone Scores-Chances	0-1	5-6
Sacks By: Number-Yards	2-3	4-34

RUSHING: TENN - John Kelly 12-63; Tim Jordan 2-7; Marquez Callaway 1-4; Ty Chandler 4-2; Jarrett Guarantano 11-minus 12. UA - Damien Harris 13-72; Najee Harris 7-50; Josh Jacobs 8-47; Tua Tagovailoa 4-36; Brian Robinson Jr. 3-23; Bo Scarbrough 9-18; Ronnie Clark 2-16; Jalen Hurts 5-14; TEAM 2-minus 4.

PASSING: TENN - Jarrett Guarantano 9-16-1-44. UA - Jalen Hurts 13-21-0-198; Tua Tagovailoa 9-12-1-134.

RECEIVING: TENN - Marquez Callaway 3-14; Ethan Wolf 2-11; John Kelly 2-5; Tim Jordan 1-8; Brandon Johnson 1-6. UA - Calvin Ridley 8-82; Irv Smith Jr. 3-60; Jerry Jeudy 3-48; Hale Hentges 2-34; Josh Jacobs 2-24; Najee Harris 2-10; Henry Ruggs III 1-60; Cam Sims 1-14.

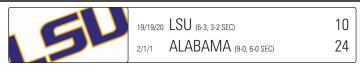
INTERCEPTIONS: TENN - Daniel Bituli 1-97. UA - Mack Wilson 1-21.

FUMBLES: TENN - None. UA - Xavian Marks 2-1; Tua Tagovailoa 1-0.





### 2017 RECAPS AND BOX SCORES



### SATURDAY, NOVEMBER 4 • BRYANT-DENNY STADIUM • TUSCALOOSA, ALA. ATTENDANCE: 101,821 • TV: CBS

**TUSCALOOSA, AIa.** — The No. 2/1/1 Crimson Tide kept its undefeated season intact with a 24-10 win over No. 19/19/20 LSU at Bryant-Denny Stadium in front of a sold-out crowd in primetime on Saturday night. The victory pushed Alabama's win streak over LSU to seven straight games dating back to the 2012 BCS National Championship Game.

The UA defense continued its dominant performance in conference play, keeping LSU from reaching the end zone in the first half, a trend which has continued for the Tide defense against SEC foes all season. The Alabama defensive unit was led by senior linebacker Rashaan Evans' 10 tackles, including one sack, and sophomore defensive lineman Raekwon Davis, who totaled a career-high nine tackles while also adding a sack to the Tide totals.

On offense, sophomore quarterback Jalen Hurts compiled 227 yards of total offense, going 11-of-24 for 183 yards and a touchdown through the air, while adding a team-high 44 yards on 14 carries to go with a rushing score. Hurts' touchdown strike in the passing game was a four-yard connection with sophomore tight end Irv Smith Jr. to provide the Crimson Tide with its first score of the evening. Junior wideout Calvin Ridley led the Tide receivers with three catches for 61 yards with Smith Jr. ranking second with a pair of receptions for 25 yards.

Senior punter JK Scott was masterful on special teams. The Tigers were unable to get good field position all evening thanks to Scott's standout performance in the punting game. The fourth-year punter totaled 413 yards on only eight punts to average a season-high 51.6 yards per kick. Scott booted a career-high tying five punts of 50-plus yards with a game-long kick of 58 yards. He also dropped six of his punts inside the 20 and allowed his first return of the season, totaling two yards, before the UA special teams unit put an end to the Tiger return.

	1	2	3	4	Score	
LSU	0	3	7	0	10	
Alabama	7	7	7	3	24	

### SCORING SUMMARY

1st	06:08	UA	Irv Smith Jr. 4 yd pass from Jalen Hurts (Andy Pappanastos kick), 9-90 4:10	LSU 0 - UA 7
2nd	14:17	UA	Bo Scarbrough 9 yd run (Andy Pappanastos kick), 4-37 0:51	LSU 0 - UA 14
	08:38	LSU	Connor Culp 21 yd field goal, 13-71 5:39	LSU 3 - UA 14
3rd	02:55	UA	Jalen Hurts 3 yd run (Andy Pappanastos kick), 7-56 2:22	LSU 3 - UA 21
	01:48	LSU	Darrel Williams 2 yd run (Connor Culp kick), 4-67 1:07	LSU 10 - UA 21
4th	13:25	UA	Andy Pappanastos 40 yd field goal, 11-52 3:23s	LSU 10 - UA 24

	LSU	UA
FIRST DOWNS	16	14
RUSHES-YARDS (NET)	42-151	36-116
PASSING YDS (NET)	155	183
Passes Comp-Att-Int	15-31-1	11-24-0
TOTAL OFFENSE PLAYS-YARDS	73-306	60-299
Fumble Returns-Yards	0-0	0-0
Punt Returns-Yards	1-2	3-11
Kickoff Returns-Yards	2-52	1-18
Interception Returns-Yards	0-0	1-6
Punts (Number-Avg)	8-41.4	8-51.6
Fumbles-Lost	0-0	0-0
Penalties-Yards	5-30	1-11
Possession Time	34:07	25:53
Third-Down Conversions	9 of 19	5 of 14
Fourth-Down Conversions	0 of 1	0 of 0
Red-Zone Scores-Chances	2-2	3-4
Sacks By: Number-Yards	4-25	6-37

RUSHING: LSU - Darrel Williams 7-83; Derrius Guice 19-71; Russell Gage 6-26; Stephen Sullivan 1-4; Derrick Dillon 2-1; Myles Brennan 3-minus 14; Danny Etling 4-minus 20. UA - Jalen Hurts 14-44; Bo Scarbrough 11-39; Damien Harris 9-33; Josh Jacobs 1-3; TEAM 1-minus 3.

PASSING: LSU - Danny Etling 12-26-1-137; Myles Brennan 3-5-0-18. UA - Jalen Hurts 11-24-0-183.

**RECEIVING:** LSU - Derrius Guice 5-29; DJ Chark 3-53; Stephen Sullivan 2-44; Darrel Williams 2-7; Derrick Dillon 1-16; Russell Gage 1-5; Foster Moreau 1-1. UA - Calvin Ridley 3-61; Irv Smith Jr. 2-25; Robert Foster 2-23; Henry Ruggs III 1-47; Cam Sims 1-15; DeVonta Smith 1-12; Bo Scarbrough 1-0.

INTERCEPTIONS: UA - Ronnie Harrison 1-6.

FUMBLES: LSU - None. UA - None.



## CHRISTOPHER Allen

- LINEBACKER
- Fr. 6-4 239 HS

Baton Rouge, La./ Southern Lab School

FRESHMAN (2017): A threat off the edge for the Tide ... has seen time in six games during his freshman campaign ... totaled six stops with one tackle for loss (-2 yards) ... added a pair of quarterback hurries and one forced fumble. Fresno State: Made his first career appearance, finishing with one quarterback hurry against the Bulldogs. Colorado State: Recorded a huge game against the Rams, finishing with five tackles. Vanderbilt: Saw time against the Commodores but did not record any stats. Ole Miss: Made an impact against the Rebels ... totaled one tackle for a loss (-2 yards) while forcing his first career fumble ... added a guarterback hurry as one of the Tide's season-high nine on the night. Arkansas: Entered off the bench against the Razorbacks but did not record any stats. Tennessee: Saw time at defensive end in a rotational roll, finishing without any stats.







**SOPHOMORE (2017):** Versatile defensive back who also works on punt team ... earned special teams player of the week honors from the UA coaches for his play against Florida State and LSU ... has played in every game this season, while making one tackle against Tennessee.

	CAREER STATISTICS													
	Tackles Fumbles													
Year	G-S	TT	UT	AT	TFL	QBH	Sacks	FF	FR	PBU	INT			
2016	15-0	4	2	2	0-0	0	0-0	0	1-0	0	0-0			
2017	9-0	1	0	1	0-0	0	0-0	0	0-0	0	0-0			
TOTAL	24-0	5	2	3	0-0	0	0-0	0	0-0	0	0-0			

### **CAREER BESTS**

 Tackles
 2 vs. Washington, 2016

 Tackles for Loss
 1 vs. Chattanooga, 2016



SENIOR (2017): Carries his experience from a season ago into the starting corner spot once again collected 30 tackles, including two for a loss (-5 yards), with five pass breakups this season ... added one interception with a return of 30 yards to his totals ... registered 21 of his tackles against the pass, a total that is second on the Tide defense ... named one of the UA coaching staff's defensive players of the week for his performance against Fresno State. Florida State: Finished second on the team with six tackles against the Seminoles. Fresno State: Earned defensive player of the week recognition from the Tide coaches for his efforts against the Bulldogs ... totaled four tackles while picking off his first career pass ... returned the interception 30 yards before being knocked out of bounds just short of the pick-six. Colorado State: Made an impact all over the field, finishing with four tackles, including his first for a loss on the season (-3 yards) ... added one pass breakup against the Rams. Vanderbilt: Tied for second on the team in tackles with three ... added a pass breakup against the Commodores ... helped limit the VU offense to only 38 yards passing. Ole Miss: Collected four tackles on the evening while adding a pair of pass breakups ... played a key role in limiting a Rebel offense that was averaging 427 yards through the air to only 165 yards passing. Texas A&M: Totaled three tackles on the night ... played shutdown defense as the Aggies did not look to his side of the field often. Arkansas: Made two tackles from his corner spot ... helped limit the Razorback passing attack to only 200 yards through the air. Tennessee: Recorded one tackle against the Vols as the offense looked away from his side of the field ... played a key role in holding UT to only 44 yards passing. LSU: Totaled three tackles with a pass breakup against the Tigers ... helped force the LSU passing game into a 15-of-31 night with one pick while allowing the Tide defensive front to collect a season-high six sacks in the game.

### **CAREER STATISTICS**

Tackles							Fumbles					
Year	G-S	TT	UT	AT	TFL	QBH	Sacks	FF	FR	PBU	INT	
2014	1-0	0	0	0	0-0	0	0-0	0	0-0	0	0-0	
2015	6-0	2	1	1	0-0	0	0-0	0	0-0	0	0-0	
2016	15-13	48	39	9	3-19	0	1-13	2	0-0	8	0-0	
2017	9-9	30	17	13	2-5	0	0-0	0	0-0	5	1-30	
TOTAL	31-22	80	57	23	5-24	0	1-13	2	0-0	13	1-30	

### **CAREER BESTS**

Tackles	.8 (twice); last vs. Washington, 2016
Tackles for Loss 1 (fi	ve times); last vs. at Vanderbilt, 2017
Yards Lost	
Sacks	1 vs. Washington, 2016
Yards Lost	
Interceptions	1 vs. Fresno State, 2017
Return Yards	
Pass Breakups	2 (four times); last vs. Ole Miss, 2017
Forced Fumbles	1 (twice); last vs. Washington, 2016



SENIOR (2017): In his second year as the Crimson Tide's starting center ... signal-caller for the Alabama offensive front with 26 career starts ... selected to the Outland Trophy and Rimington Trophy Preseason Watch Lists ... midseason All-American by the Associated Press, Sports Illustrated, ESPN.com, CBSsports.com and TheAthletic.com ... leading candidate postseason for first team All-America honors ... anchors an offensive line that ranks ninth nationally in rushing with 278.4 yards per game ... the Alabama offense is also ranked first in the SEC and ninth nationally in scoring offense (40.9 ppg) and second in the SEC and 17th nationally in total offense (477.4 ypg) ... graded out at an average of 85.6 percent as a senior with 16 knockdown blocks and just four missed assignments in 573 snaps (99.3 success rate) ... allowed just two sacks all season and just three pressures ... selected as one of the Tide coaching staff's offensive players of the week against Colorado State and SEC Offensive Lineman of the Week ... blocked for six 100-yard rushing games this season and 17 in his 26 career starts at center. Florida State: Helped open holes for 173 rushing yards in a 24-7 win over No. 3 Florida State at Mercedes-Benz Stadium in Atlanta. Fresno State: Graded out at 85 percent in the win over the Bulldogs ... did not allow a sack or a hurry ... did not commit a penalty ... cleared a path for 305 rushing yards in the win, including a career-best 154 yards for quarterback Jalen Hurts. Colorado State: Earned offensive player of the week honors from the Alabama coaches after grading out at 87 percent ... had four knockdown blocks and did not commit a penalty or allow a sack or a hurry ... opened holes for 239 yards rushing and 487 yards of total offense. Vanderbilt: Cleared a path for a Saban-era high 496 rushing yards and



### PAGE 58

677 total yards ... graded out at 92 percent with four knockdown blocks ... did not allow a sack, a hurry or commit a penalty. **Ole Miss:** Started and played 54 snaps in a 66-3 win over the Rebels ... had three knockdown blocks ... helped open holes for 365 rushing yards at 7.2 yards per carry ... did not allow a sack and provided time for 248 passing yards and 613 total yards ... the Tide had six runners gain at least 30 yards, led by Jalen Hurts (101). Texas A&M: Helped the Crimson Tide rush for 232 yards ... played all 69 snaps on offense ... opened holes for Damien Harris to rush for 124 yards on just 14 attempts. Arkansas: Helped clear a path for 308 rushing yards and 496 yards of total offense ... credited with allowing half of a sack in the passing game and added two knockdown blocks ... graded out at 89 percent ... blocked for his sixth 100-yard rushing game this season. Tennessee: Blocked for 604 yards of total offense in a 45-7 victory over the Volunteers ... graded out at a team-high 90 percent with three knockdown blocks ... did not allow a sack or a pressure ... opened holes in the rushing game for 272 yards and four touchdowns. LSU: Graded out at 82 percent in a 24-10 win over the No. 19 Tigers ... opened holes for two rushing touchdowns and had a knockdown block.



DEONTE BROWN **OFFENSIVE LINEMAN** 

R-Fr. • 6-4 • 350 • RS Decatur, Ala./ Austin

FRESHMAN (2017): Redshirted during his freshman season after coming to the Capstone as one of the top offensive line prospects in the state of Alabama ... has played in all nine of the Crimson Tide's games in 2017, starting on the field goal and extra-point units and seeing time as a reserve on offense.



will look to earn significant playing time in his sophomore campaign ... played in every game this season. Florida State: Registered his first career tackle against the Seminoles, coming off the bench

FOOTBALL

at linebacker. Fresno State: Saw significant time at linebacker but did not record any stats. Colorado State: Set a new career-high mark for tackles with two from his linebacker spot. Vanderbilt: Filled in on special teams while entering late at linebacker

... did not collect any tackles. Ole Miss: Played but did not post any stats against the Rebels. **Texas** A&M: Saw time on special teams but did not record any stats. Arkansas: Worked on special teams but did not record any stats against the Hogs. Tennessee: Entered on special teams and in the linebacker rotations but did not tally any stats. LSU: Saw significant minutes at his linebacker spot but did not record any stats against the Tigers.

	C	AR	EEF	<b>{ S</b> ]	TATI	STIC	S			
		Т	ackle	es				Fum	bles	
Year	G-S	TT	UT	AT	TFL	QBH	Sacks	FF	FR	P
2016	3-0	0	0	0	0-0	0	0-0	0	0-0	

### **CAREER BESTS**



SENIOR (2017): A veteran presence who is one of the top athletes in the Crimson Tide secondary ... totaled 19 tackles, including one for a loss (-3 yards), while adding one pass breakup and a quarterback hurry this season. Florida State: Made an impact during his time against the Seminoles, finishing with one tackle and a pass breakup. Fresno State: Finished his day against the Bulldogs with two tackles. Colorado State: Improved upon his previous game totals, registering a season-high three tackles ... added one stop for a loss (-3 yards). Vanderbilt: Wrapped up the afternoon with a pair of tackles ... was key in limiting the Commodores to only 38 yards passing and 78 total yards on offense. Ole Miss: Totaled two tackles on the night ... helped hold the Rebels to only 253 yards of total offense and just 165 yards through the air, well below their season average. Texas A&M: Saw time at both STAR and corner against the Aggies ... finished with one tackle on the night. Arkansas: Made an impact against the Hogs ... finished with a pair of tackles and a quarterback hurry on the night ... helped limit the Razorback offense to only 227 total yards. Tennessee: Finished with two tackles against the Volunteers ... played a role on an Alabama defense that held UT to just 108 total yards, including 44 passing. LSU: Collected a season-high four stops against the Tigers ... made three stops in the secondary while registering one tackle on kickoff coverage.

### **CAREER STATISTICS**

		Т	ackle	es		Fumbles						
Year	G-S	TT	UT	AT	TFL	QBH	Sacks	FF	FR	PBU	INT	
2014	13-2	10	7	3	1-6	1	0-0	0	0-0	1	0-0	
2015	13-0	16	12	4	1-5	0	0-0	1	0-0	2	0-0	
2016	11-7	32	21	11	2.5-13	0	0.5-4	0	0-0	0	2-9	
2017	9-0	19	11	8	1-3	1	0-0	0	0-0	1	0-0	
TOTAL	46-9	77	51	26	5.5-27	2	0.5-4	1	0-0	4	2-9	

### CAREER BESTS

INT

0-0

Tackles	
Tackles for Loss	1.5 vs. Washington, 2016
Yards Lost	
Sacks	0.5 vs. Washington, 2016
Yards Lost	
Quarterback Hurries	1 (twice); last vs. Arkansas, 2017
Interceptions	
Return Yards	9 vs. Mississippi State, 2016
Pass Breakups	2 at Mississippi State, 2015
Forced Fumbles	1 vs. Florida, 2016



JUNIOR (2017): A disruptive force off the defensive line ... started eight games while seeing action in all of the Tide's contests this season ... totaled 35 stops with half a sack, one tackle for a loss (-2) and a team-high seven quarterback hurries ... made 32 of his stops against the run to tie for the team lead in that category. Florida State: Got the starting nod against the Seminoles, collecting a pair of tackles during his time on the field. Fresno State: Came off the bench to rotate in along the defensive front but did not collect any stats. Colorado State: Returned to the starting ranks, finishing with a career-high four tackles on the night ... added his first quarterback hurry of the season. Vanderbilt: Made the start in Nashville, finishing with three tackles ... his play along the defensive front was key in limiting the Commodore rushing attack to just 40 yards. Ole Miss: Finished with three tackles against the Rebels ... collected half a sack, the first of his career, and added a season-high two quarterback hurries. Texas A&M: Started against the Aggies and had a huge game ... led the Crimson Tide with a career-high 10 total tackles ... helped limit the A&M rushing attack to only 71 yards on the ground and just 19 points, well below their season average entering the contest. Arkansas: Spent the night in the backfield against the Razorbacks ... pressured the Hogs' quarterback twice while making three tackles ... his disruptive play was key in helping to hold the Arkansas passing game to just 200 yards through the air. Tennessee: Led the Alabama defense with seven tackles on the

afternoon ... added half a tackle for loss (-2 yards)

and one quarterback pressure ... his six stops against the run were key in holding the Volunteers to only 64 yards rushing. LSU: Contributed three tackles and added one quarterback hurry against the Tiaers.

	C	AR	EEF	<b>{    S</b> ]	TATI	STIC	<b>S (A</b> 1	ΓА	LAE	BAM	A)
		Т	ackle	Fumbles							
Year	G-S	TT	UT	AT	TFL	QBH	Sacks	FF	FR	PBU	INT
2017	9-8	35	15	20	1-2	7	0.5-0	0	0-0	0	0-0

### **CAREER BESTS (AT ALABAMA)**

Tackles ..... 



## SHYHEIM CARTER

Kentwood, La./ Kentwood

**SOPHOMORE (2017):** Earned playing time in 2016 after coming to UA as one of the top defensive backs in the nation ... saw time in nine games as a freshman ... made an appearance in all nine games as a sophomore, totaling five tackles. Florida State: Provided depth in the Tide secondary while also seeing action on special teams ... finished with one tackle against the Seminoles. Fresno State: Made an appearance on both special teams and in the secondary but did not tally and stops. Colorado State: Collected one stop on kickoff coverage, halting the Ram returner after a 24-yard gain. Vanderbilt: Entered off the bench in the Crimson Tide secondary and on special teams but did not record any stats. Ole Miss: Totaled a season-high two tackles against the Rebels. Texas A&M: Came off the bench to fill in at corner throughout the night ... collected his first pass breakup of the season, knocking the ball out of the hands of the Aggie receiver on a crucial fourth-down play. Arkansas: Saw time in the secondary, making one tackle on the night ... helped limit the Razorbacks to 200 yards passing. **Tennessee:** Entered in the defensive secondary and on special teams but did not record any stats. **LSU:** Saw significant playing time in the secondary following the injury to Minkah Fitzpatrick ... did not record any tackles against the Tigers.

	<b>CAREER STATISTICS</b>														
		T	ackle	s				Fum	bles						
Year	G-S	TT	UT	AT	TFL	QBH	Sacks	FF	FR	PBU	INT				
2016	9-0	7	4	3	0-0	0	0-0	0	0-0	0	0-0				
2017	9-0	5	2	3	0-0	0	0-0	0	0-0	1	0-0				
TOTAL	18-0	12	6	6	0-0	0	0-0	0	0-0	1	0-0				

### **CAREER BESTS**

Pass Breakups ....... 1 at Texas A&M, 2017



JUNIOR (2017): Provides depth along the Alabama offensive line ... developed a reserve role at guard and earned snaps in the Crimson Tide's win over Fresno State, at Vanderbilt, Ole Miss, Arkansas and Tennessee



JUNIOR (2017): Made the move to tailback during the fall and has worked there since ... seen time in four games this season, totaling 86 yards and a touchdown on 17 carries. Vanderbilt: Entered late in the game to produce his best career game as a runner ... rushed 10 times for 48 yards with a long of 19 ... contributed to the Tide's 496 rushing vards. Ole Miss: Rushed five times for 22 yards, recording the first touchdown on his Crimson Tide career ... the score came on a nine-yard run midway through the fourth quarter for the Tide's final score of the night ... one of nine Alabama players to score a touchdown. Arkansas: Entered with the hands team on kickoff coverage late in the game ... did not record any stats. Tennessee: Carried twice in the game for a total of 16 yards ... had a long rush of 12 vards to record the Tide's final first down and allow for two kneel downs to end the contest.

	(	AR	EER	STA	TI	STI	CS				
			Rushi	ng				Re	ceivin	g	
Year	G-S	Att.	Yds.	Avg.	TD	LP	Rec.	Yds.	Avg.	TD	LP
2015	3-0	5	20	4.0	0	11	0	0	0.0	0	
2016	1-0	4	14	3.5	0	7	0	0	0.0	0	
2017	4-0	17	86	5.1	1	19	0	0	0.0	0	
TOTAL	8-0	26	120	4.6	1	19	0	0	0.0	0	

### **CAREER BESTS**

Rushes	. 10 at Vanderbilt, 2017
Rushing Yards	
Long Rush	. 19 at Vanderbilt, 2017
Touchdowns	1 vs. Ole Miss, 2017



JUNIOR (2017): A local product who saw significant playing time in each of his first two seasons with the Tide ... established a starting role at right guard as a junior in 2017 ... a powerful presence who helps anchor an offensive line anchors an offensive line that ranks ninth nationally in rushing with 278.4 yards per game ... the Alabama offense is also ranked first in the SEC and ninth nationally in scoring offense (40.9 ppg) and second in the SEC and 17th nationally in total offense (477.4 ypg). Florida State: Helped open holes for 173 rushing yards in a 24-7 win over No. 3 Florida State at Mercedes-Benz Stadium in Atlanta. Fresno State: Had one knockdown block in 44 snaps in the win over the Bulldogs ... did not commit a penalty ... cleared a path for 305 rushing yards in the win, including a career-best 154 yards for quarterback Jalen Hurts. **Colorado State:** Recorded two knockdown blocks while opening holes for 239 rushing yards and 487 total yards ... joined an offensive line that did not allow a sack, hurry or pressure. Vanderbilt: Cleared a path on the right side of the offensive line for a Sabanera high 496 rushing yards and 677 total yards graded out at 88 percent with six knockdown blocks ... did not allow a sack. Ole Miss: Started and played 55 snaps in a 66-3 win over the Rebels ... had two knockdown blocks ... helped open holes for 365 rushing yards at 7.2 yards per carry ... did not allow a sack and provided time for 248 passing yards and 613 total yards ... the Tide had six runners gain at least 30 yards, led by Jalen Hurts (101). Texas A&M: Helped the Crimson Tide rush for 232 yards ... played all 69 snaps on offense ... opened holes for Damien Harris to rush for 124 yards on just 14 attempts. Arkansas: Helped clear a path for 308 rushing yards and 496 yards of total offense ... blocked for his sixth 100-yard rushing game this

season. Tennessee: Blocked for 604 yards of total offense in a 45-7 victory over the Volunteers ... had three knockdown blocks ... did not allow a sack or a pressure ... opened holes in the rushing game for 272 yards and four touchdowns. **LSU:** Made his ninth consecutive start at right guard in a 24-10 win over the No. 19 Tigers ... opened holes for two rushing touchdowns and had a knockdown block.

FOOTBALL



FRESHMAN (2017): A talented linebacker who has continued to progress this season ... earned his first career action off the bench against Tennessee ... recorded one guarterback hurry in the game against LSU.

	CAREER STATISTICS												
	Fumbles												
Year	G-S	TT	UT	AT	TFL	QBH	Sacks	FF	FR	PBU	INT		
2017	2-0	0	0	0	0-0	1	0-0	0	0-0	0	0-0		
TOTAL	2-0	10	0	0	0-0	1	0-0	0	0-0	0	0-0		

### **CAREER BESTS**



RAEKWON DAVIS **DEFENSIVE LINEMAN** 

> Meridian, Miss./ Meridian

> > FOOTBALL

SOPHOMORE (2017): Provides size and speed on the defensive front ... tied for second on the team with 40 tackles on the season and tied for the team lead with seven tackles for loss (-31 yards) ... also contributed a team-high 6.5 sacks (-30 yards) to tie for sixth in the SEC ... added a pair of quarterback hurries and recovered one fumble in his sophomore campaign ... selected as a defensive player of the week by the Tide coaching staff for his performance against Tennessee. Florida State: Played in a reserve role along the Tide's defensive front, spending much of his time in the FSU backfield ... finished with a sack (-10 yards) on the Seminoles' first offensive drive of the second half to halt the potential scoring drive. Fresno State: Registered a career-high and a team-high tying eight tackles against the Bulldogs ... also pressured the quarterback once on the afternoon. Colorado State: Contributed four stops on the night, including half a tackle for loss (-1 vard). Vanderbilt: Saw time against the Commodores but did not record any stats for the first time this season. Ole Miss: Collected his second sack of the season (-2 yards) while adding a guarterback hurry ... helped limit the Rebels to only 88 yards rushing and 253 yards of offense overall. Texas **A&M:** Put together a dominant performance in the absence of Da'Shawn Hand ... tied for second on the team in tackles with eight stops ... added one sack (-5 yards) and recovered his first fumble of the season ... the fumble recovery thwarted an A&M drive at midfield, eventually leading to a Jalen Hurts rushing touchdown to give the Tide a twoscore lead. Arkansas: Totaled five stops against the Razorbacks, including a career-high 1.5 sacks (-3 yards) ... was key in helping the Crimson Tide defense limit the Hogs to only 227 yards of total offense. **Tennessee:** Produced another big night on the stat sheet ... collected four tackles against the Volunteers, including one sack (-9 yards) to maintain his team lead in that category ... his play along the line earned him his first career defensive player of the week recognition from the Alabama coaching staff. LSU: Ranked second on the Tide defense with a career-high nine tackles ... added one sack (-1 yard) for his fifth consecutive game ... helped hold the Tigers to only one offensive touchdown.

### **CAREER STATISTICS** Tackles **Fumbles** G-S TT UT AT TFL QBH Sacks FF FR PBU INT 4 1 3 40 15 25 3 7-0 1-8 0 1-8 0-0 0-0 1 0 6.<u>5-30</u>0 2017 9-5 TOTAL 16-5 7-31 1-0 0-0 16 28 44 8-39 7.5-38 0-0

**CAREER BESTS** 



**SOPHOMORE (2017):** One of the Tide's top athletes who saw time in various roles as a freshman ... played on offense and defense while also returning kickoffs and punts throughout his first year with UA ... made the shift to strictly the defensive side of the ball this season while resuming his return duties ... has returned 10 punts for 86 yards with a long of 21 while bringing back one kickoff for a 19-yard return ... added two tackles and a pass breakup on defense. Florida State: Made his first career start at cornerback against the Seminoles ... totaled one tackle on the night. Fresno State: Entered in a reserve role at defensive back while also resuming his punt and kick return duties ... returned a pair of punts for a combined 12 yards

with a long of eight ... registered one kickoff return

totaling 19 yards. Colorado State: Returned one punt for a season-long nine yards against the Rams. **Vanderbilt:** Saw time in the defensive secondary while also continuing work in the return game ... returned two punts for 17 yards with a season-long return of 11 yards. Ole Miss: Exited the game just before halftime with a foot injury ... returned two punts for a combined 37 yards, nearly breaking one for a score on his season-long 21-yard return. Arkansas: Played on both special teams and in the secondary for the Tide ... finished with one tackle from his corner position ... returned three punts for 11 yards on the night. Tennessee: Saw time in the defensive secondary, recording his first career pass breakup against the Vols. LSU: Appeared on kickoff coverage but did not have a chance to return any kicks against the Tigers.

		т	ackle	20				Fum	Fumbles				
Year	G-S	т	UT		TFL	QBH	Sacks	FF	FR	PBU	INT		
2016	15-0	5	2	3	0	0	0-0	0	0-0	0	0-0		
2017	8-1	2	1	1	0	0	0-0	0	0-0	1	0-0		
TOTAL	23-1	7	3	4	0	0	0-0	0	0-0	1	0-0		
			Rust	ning				R	eceiv	ing			
Year	G-S	Att.	Yds	. Ävg.	TD	LP	Rec.	Yds.	Avg	J. TD	LF		
2016	15-0	0	0	0.0	0		11	88	8.0	1	17		
кіско	FF RET	URN	S										
Year	G		No.		Yard	s	Avg.		TI	ו			
2016	6		7		166		23.7		0		4		
2017	8		1		19		19.0		0				
TOTAL	14		8		185		23.1		0		1		
	RETUR	RNS											
<b>Year</b> 2016	<b>G</b> 12		<u>No.</u> 13		Yard: 130	S	Avg. 10.0		<b>TI</b>				
2016 2017	6		10		86		8.6		0				
TOTAL	18		23		216		9.4		0				
							-						
			EEF		STS	-					004		
							· · · · · · · · ·						
Rece	Recer	otion											
Recei Long								Missi	ssippi	State,			
Recei Long Touct	1dowr	ıs			 		. 1 vs. 3 (twice)	Missi ; last	ssippi at Ole	e Miss,	201		
Recei Long Touct Kicko	ndowr off Ret	ıs urns				3	1 vs.	; last	at Ole	e Miss,	20′ 20′		
Recei Long Touch Kicka Kicka Long	ndowr off Ret off Ret Kicko	urns urns urn Y ff Re	/ards		· · · · · ·		. 1 vs.   3 (twice)	; last 79 41	at Ole at Ole at Ole	e Miss, e Miss, e Miss,	20 20 20 20		
Recei Long Touch Kicka Kicka Long	ndowr off Ret off Ret Kicko	urns urns urn Y ff Re	/ards		· · · · · ·		. 1 vs.   3 (twice)	; last 79 41	at Ole at Ole at Ole	e Miss, e Miss, e Miss,	20 20 20 20		
Recei Long Touch Kicko Kicko Long Punt I Punt I	ndowr off Ret off Ret Kicko Returr Returr	urns urns urn Y ff Re 1s 1 Yar	/ards turn ds				. 1 vs.   3 (twice) times);	; last 79 41 last v 9	at Ole at Ole at Ole s. Ark D vs. F	e Miss, e Miss, e Miss, ansas, florida,	20 20 20 20 20 20		
Recei Long Touch Kicko Kicko Long Punt I Punt I	ndowr off Ret off Ret Kicko Returr Returr	urns urns urn Y ff Re 1s 1 Yar	/ards turn ds				. 1 vs. 1 3 (twice) times);	; last 79 41 last v 9	at Ole at Ole at Ole s. Ark D vs. F	e Miss, e Miss, e Miss, ansas, florida,	20 20 20 20 20 20		
Recei Long Touch Kicko Kicko Long Punt Punt	ndowr off Ret off Ret Kicko Returr Returr	urns urns urn Y ff Re 1s 1 Yar	/ards turn ds				. 1 vs.   3 (twice) times);	; last 79 41 last v 9	at Ole at Ole at Ole s. Ark D vs. F	e Miss, e Miss, e Miss, ansas, florida,	20 20 20 20 20 20		
Recei Long Touch Kicko Kicko Long Punt Punt	ndowr off Ret off Ret Kicko Returr Returr	urns urns urn Y ff Re 1s 1 Yar	/ards turn ds				. 1 vs.   3 (twice) times);	; last 79 41 last v 9	at Ole at Ole at Ole s. Ark D vs. F	e Miss, e Miss, e Miss, ansas, florida,	201 201 201 201 201 201		
Recei Long Touch Kicko Kicko Long Punt Punt	ndowr off Ret off Ret Kicko Returr Returr	urns urns urn Y ff Re 1s 1 Yar	/ards turn ds			(three	1 vs.   } (twice) times);	; last 79 41 last v 9 4	at Ole at Ole at Ole s. Ark ) vs. F 7 vs. F	e Miss, e Miss, e Miss, cansas, florida, florida,	20 20 20 20 20 20		
Recei Long Touch Kicko Kicko Long Punt I Punt I	ndowr off Ret off Ret Kicko Returr Returr	urns urns urn Y ff Re 1s 1 Yar	/ards turn ds			(three	1 vs.   } (twice) times);	; last 79 41 last v 9 4	at Ole at Ole at Ole s. Ark ) vs. F 7 vs. F	e Miss, e Miss, e Miss, cansas, florida, florida,	20 20 20 20 20 20		
Recei Long Touch Kicko Kicko Long Punt I Punt I	ndowr off Ret off Ret Kicko Returr Returr	urns urns urn Y ff Re 1s 1 Yar	/ards turn ds			(three	. 1 vs.   3 (twice) times);	; last 79 41 last v 9 4	at Ole at Ole at Ole s. Ark 0 vs. F 7 vs. F	e Miss, e Miss, e Miss, cansas, florida, florida,	20 20 20 20 20 20		

**DEFENSIVE LINEMAN** 

R-Jr. • 6-3 • 301 • SQ

Rochelle, Ga./ Wilcox County

PAGE 61

JUNIOR (2017): A big body that helps fill holes along the defensive front ... totaled six tackles this season, with 2.5 for loss (-11 yards) ... added one sack (-8 yards) and a quarterback hurry to his season totals. Fresno State: Made his first appearance since 2015, collecting his first career

sack (-8 yards) as part of his three total tackles. **Colorado State:** Led the Tide with 1.5 tackles for loss (-3 yards) ... finished with two total stops on the night against the Rams. **Ole Miss:** Entered the game along the defensive front but did not record any stats. **Arkansas:** Played along the defensive front in a rotational role ... totaled one tackle and a quarterback hurry against the Razorbacks.

	CAREER STATISTICS													
		Т	ackle	s	Fumbles									
Year	G-S	TT	UT	AT	TFL	QBH	Sacks	FF	FR	PBU	INT			
2015	1-0	0	0	0	0-0	0	0-0	0	0-0	0	0-0			
2016	0-0	0	0	0	0-0	0	0-0	0	0-0	0	0-0			
2017	4-0	6	4	2	2.5-11	1	1-8	0	0-0	0	0-0			
TOTAL	5-0	6	4	2	2.5-11	1	1-8	0	0-0	0	0 - 0			

### **CAREER BESTS**

 Tackles
 3 vs. Fresno State, 2017

 Tackles for Loss
 1.5 vs. Colorado State, 2017

 Yards Lost
 8 vs. Fresno State, 2017

 Sacks
 1 vs. Fresno State, 2017

 Yards Lost
 8 vs. Fresno State, 2017

 Quards Lost
 8 vs. Fresno State, 2017

 Vards Lost
 8 vs. Fresno State, 2017

 Vards Lost
 1 vs. Fresno State, 2017

 Vards Lost
 1 vs. Fresno State, 2017



**SENIOR (2017):** Versatile athlete who can play in the middle or come off the edge for the Tide ... collected 36 tackles in seven games played, while tying for the team lead with seven tackles for loss (-31 yards) and registering four sacks (-28 yards) ... added five quarterback hurries, a pass breakup, a forced fumble and one fumble recovery ... chosen to the Butkus Award and Nagurski Trophy Preseason Watch Lists ... selected as a Second

Team Preseason All-American by Phil Steele ... earned defensive player of the week recognition from the Alabama coaches for his play against Arkansas and LSU. **Florida State:** Made the start against the Seminoles, but saw limited playing time after suffering a groin injury before halftime ... finished with five tackles, including half a stop for a loss, and one pass breakup ... injured himself on a blocked field goal that he returned 29 yards to close out the first half. **Vanderbilt:** Returned from a groin injury to make the start against the Commodores ...

totaled one tackle in limited playing time, entering for the Tide's base package ... helped UA limit VU to only 78 yards of offense. **Ole Miss:** Recorded three tackles against the Rebels while adding one quarterback hurry ... played a key role in limiting the high-powered Rebel offense to 253 total yards, well below their season average entering the game. **Texas A&M:** Collected a season-high tying five tackles ... recovered a fumble for the Tide at midfield to stall the A&M drive ... helped limit the Aggies to only 308 yards of total offense, 140 yards below their season average. **Arkansas:** Put together a career night against the Razorbacks .... totaled six tackles, including a career-high 3.5 for a loss (-22 yards), while contributing two sacks (-20 yards) to tie his previous career mark ... matched his career-high total with a pair of quarterback hurries and forced his first fumble of the season ... earned defensive player of the week recognition from the Tide coaches for his efforts against the Hogs. **Tennessee:** Matched his season-high mark for tackles with six stops against the Volunteers ... added two tackles for loss (-8 yards), including a sack (-7 yards) and pressured the quarterback twice

... his play on defense was key in helping the Tide hold the Vols to no offensive touchdowns and only 108 yards of total offense. **LSU:** Set a new seasonhigh for tackles with 10 stops to pace the Tide against the Tigers ... added one sack (-1 yard), his fourth over the last three games... captained the UA defense following the loss of Shaun Dion Hamilton ... earned defensive player of the week recognition from the Alabama coaches for his performance.

### **CAREER STATISTICS**

		Т	ackle	s			Fumbles					
Year	G-S	TT	UT	AT	TFL	QBH	Sacks	FF	FR	PBU	INT	
2014	13-0	15	11	4	2-11	3	1-10	0	0-0	0	0-0	
2015	14-0	10	7	3	4-28	3	4-28	0	0-0	0	0-0	
2016	14-2	53	32	21	4.5-17	6	4-16	1	1-0	2	0-0	
2017	7-7	36	15	21	7-31	5	4-28	1	1-0	1	0-0	
TOTAL	48-9	114	65	49	17.5-87	17	13-82	2	2-0	3	0-0	
	C	AR	EE	{ B	ESTS	;						
		Loss										

lackles for Loss	
Yards Lost	
Sacks	
Yards Lost	
Quarterback Hurries	2 (five times); last vs. Tennessee, 2017
Pass Breakups	1 (three times); last vs. Florida State, 2017
Forced Fumbles	1 (twice); last vs. Arkansas, 2017
Fumble Recoveries	1 (twice); last at Texas A&M, 2017



**JUNIOR (2017):** Regarded as one of the top defensive backs in the nation ... ranks fourth on the team in tackles with 38 while adding 5.5 tackles for loss (-25 yards) and contributing 1.5 sack (-15 yards)

... recorded five pass breakups, a pair of quarterback hurries, one interception, a forced fumble and a blocked field goal to his stats ... named as a semifinalist for the Jim Thorpe Award, along with being selected as a Lott IMPACT quarterfinalist ... tabbed as a First Team Midseason All-American by the Associated Press and Sports Illustrated as well as a Midseason All-American by USA Today, ESPN.com, CBSsports.com and TheAthletic.com ... selected as a First Team Preseason All-American by six different outlets ... named to Watch Lists for the Bednarik, Paul Hornung, Maxwell Awards along with the Nagurski Trophies ... also chosen to the Walter Camp Player of the Year Preseason Watch List ... his off-the-field efforts were also recognized as he was selected as an AFCA Good Works Team nominee and added to the Wuerffel Trophy Watch List ... earned Bednarik, Lott IMPACT and Nagurski Defensive Player of the Week honors for his play at Texas A&M ... also selected as the SEC Defensive Player of the Week for his performance in College Station ... earned special teams player of the week honors from the Alabama coaching staff for his play against Florida State and at Texas A&M and defensive player of the week from the coaches after the Ole Miss and Texas A&M games. **Florida** State: Wrapped up the night with five tackles, including half a tackle for loss (-1 yard) ... added a field goal block on the final play of the first half to help Alabama maintain its lead at the break ... his efforts earned him special teams player of the week honors from the UA staff. Fresho State: Totaled two tackles in the Tide secondary. Colorado State: Tied for second on the team with six stops against the Rams ... added his first pass breakup of the season by night's end. Vanderbilt: Made an impact all over the field ... notched two tackles while registering a career-high two quarterback hurries

... also matched his career mark for pass breakups with two ... captained a Tide defense that limited the Commodores to only 78 total yards of offense and just three first downs. **Ole Miss:** Finished with a career-high eight tackles on the night ... added two tackles for loss (-17 yards), including one sack (-12 yards) ... led a Tide secondary that held the Rebels to only 165 yards passing, well below their season average of 427 yards entering the contest

... earned defensive player of the week honors from the Alabama coaches for his efforts. Texas A&M: Selected as the SEC Defensive Player of the Week and earned Bednarik, Lott IMPACT and Nagurski Defensive Player of the Week honors for his play against the Aggies ... also recognized by the UÁ coaches as a player of the week on both defense and special teams ... collected five tackles with two for a loss (-3 yards) ... forced one fumble, broke up a pass and picked off his first pass of the season ... the interception came at the Alabama 1-yard line to keep the Aggies off the board late in the game ... helped limit A&M to 308 yards of total offense and just 19 points, well below its season average entering the contest. Arkansas: Totaled four tackles against the Razorbacks ... his play was key in limiting the Hogs to only nine points and just 227 yards of total offense. Tennessee: Recorded three tackles, including half a stop for a loss (-1 yard) against the Volunteers ... directed a defense that held UT to 108 total yards made up of just 44 yards passing and 64 yards on the ground. LSU: Played in a limited role after sustaining injuries on backto-back drives early in the game ... still managed three stops with half a sack (-3 yards) and added one pass breakup.





CAF	REE	RS	TA	TI	STI	CS
						_

		T	ackle	s		Fumbles					
Year	G-S	TT	UT	AT	TFL	QBH	Sacks	FF	FR	PBU	INT
2015	14-10	45	30	15	3-18	1	2-17	0	0-0	11	2-88
2016	15-15	66	41	25	5-14	0	1-9	1	0-0	7	6-186
2017	9-9	38	24	14	5.5-25	2	1.5-15	1	0-0	5	1-0
TOTAL	38-34	149	95	54	13.5-57	3	4.5-41	2	0-0	23	9-274

### **CAREER BESTS**

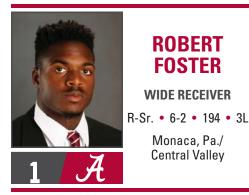
Tackles	
Tackles for Loss	2 (twice); last at Texas A&M, 2017
Yards Lost	
Sacks	.1 (four times); last vs. Ole Miss, 2017
Yards Lost	
Quarterback Hurries	
Interceptions	
Return Yards	
Touchdowns (INT Returns)	
Pass Breakups	.2 (five times); last at Vanderbilt, 2017
Forced Fumbles	1 (twice); last at Texas A&M, 2017
Blocked Field Goal	1 vs. Florida State, 2017
Blocked Punt	

## THOMAS FLETCHER

LONG SNAPPER

Fr. • 6-2 • 220 • HS Georgetown, Texas/ IMG Academy

**FRESHMAN (2017):** The top long snapper in the country by various outlets coming out of high school ... selected as one of the UA coaching staff's special teams players of the week following the Florida State and LSU matchups ... made his first career appearance against Florida State, and has been perfect on all snapping opportunities for the punt team.



**SENIOR (2017):** An explosive wide receiver on the outside for the Crimson Tide ... hauled in nine catches for 119 yards and a touchdown on the season ... has caught at least one pass in six of the Tide's nine games this season. **Florida State:** Made the start opposite Calvin Ridley against the Seminoles ... did not record any stats in the opener. **Fresno State:** Started his second consecutive game, hauling in two passes for 23 yards ... had a long reception of 14 yards, which went for a first down. **Colorado State:** Snagged his lone pass of

FOOTBALL

the day in traffic, using his speed to blow past the Rams' defenders for a 52-yard touchdown ... the score was his first since the Middle Tennessee game in 2015. **Vanderbilt:** Caught one pass but was trapped in the backfield with the play going for a loss. **Ole Miss:** Tied for second on the team in receptions with two for 25 yards. **Texas A&M:** Made the start against the Aggies, finishing with one catch for a one-yard gain. **Arkansas:** Started at wideout but did not record a catch for the first time since the season opener. **Tennessee:** Saw time against the Volunteers but did not record a catch. **LSU:** Matched his season high for catches with two for 23 yards ... had a long reception of 14 yards against the Tigers.

### **CAREER STATISTICS**

			Rushi	ng		Receiving					
Year	G-S	Att.	Yds.	Avg.	TD	LP	Rec.	Yds.	Avg.	TD	LP
2014	9-0	0	0	0.0	0		6	44	7.3	0	14
2015	3-3	0	0	0.0	0		10	116	11.6	2	22
2016	10-0	1	-5	0.0	0		5	55	11.0	0	27
2017	9-8	0	0	0.0	0		9	119	13.2	1	52
TOTAL	31-11	1	-5	0.0	0		30	334	11.1	3	52

### **CAREER BESTS**

 Receptions
 4 (three times); last vs. Middle Tennessee, 2015

 Receiving Yards
 52 vs. Colorado State, 2017

 Long Reception
 52 vs. Colorado State, 2017

 Touchdowns
 1 (three times); last vs. Colorado State, 2017

 Tackles
 1 (three times); last at Tennessee, 2016



SENIOR (2017): Returns a powerful presence along the defensive front ... played in every game during his senior season ... recorded nine tackles on the season with two for a loss (-6 yards) ... added a forced fumble, one quarterback hurry and three pass breakups to his totals. Florida State: Saw significant playing time against the Seminoles, finishing with a team-high two pass breakups along the defensive line ... added one tackle to his totals. Fresno State: Entered off the bench, helping to plug holes and limit the Bulldogs to only 57 yards on the ground. Colorado State: Made one stop along the defensive front against the Rams. Vanderbilt: Clogged holes along the defensive front in a reserve role ... made an impact in holding the Commodore offense to 40 yards on the ground. **Ole Miss:** Totaled two stops against the Rebels to set a new season-high mark for himself ... played significant minutes, helping to limit the Rebel offense to only 88 yards rushing. Texas A&M: Collected one tackle and forced a fumble against the Aggies ... helped limit the A&M rushing attack to only 71 yards on the ground. Arkansas: Put together a solid performance against the school from his home state ... notched one tackle for loss (-2 yards) along the defensive front ... added his first quarterback hurry of the season while also breaking up a pass against the Razorbacks. **Tennessee:** Matched his season high for tackles with two stops against the Vols ... recorded one tackle for loss (-4 yards), his second in as many games. **LSU:** Recorded one tackle against the Tigers.


	CAREER STATISTICS												
		Т	ackle	s		Fumbles							
Year	G-S	TT	UT	AT	TFL	QBH	Sacks	FF	FR	PBU	INT		
2014	6-0	1	1	0	1-12	0	1-12	0	0-0	0	0-0		
2015	6-0	4	1	3	0-0	0	0-0	0	0-0	0	0-0		
2016	14-0	8	1	7	1-4	0	1-4	0	0-0	0	0-0		
2017	9-0	9	4	5	2-6	1	0-0	0	0	3	0-0		
TOTAL	35-0	22	7	15	4-22	1	2-16	0	0-0	3	0-0		

### CAREER BESTS

Tackles for Loss1 Yards Lost Sacks Yards Lost Quarterback Hurries	three times); last vs. Tennessee, 2017 (four times); last vs. Tennessee, 2017 12 vs. Western Carolina, 2016 1 (twice); last vs. Washington, 2016 12 vs. Western Carolina, 2014 1 vs. Arkansas, 2017
Pass Breakups	



season with the Crimson Tide ... saw his first career action in the win over Ole Miss.



**SENIOR (2017):** A powerful lineman who can work on the inside and outside for the Crimson Tide ... sat out three games following an injury against Ole Miss ... seen time in six games with five starts ... collected 13 stops on the season with 1.5 tackles

PAGE 63

for loss (-8 yards) and one sack (-6 yards) ... also recovered a fumble. Florida State: Made his first career start, seeing significant playing time at end for the UA defense ... did not record any stats but applied pressure along the defensive front to help limit the Seminoles to only 250 yards of total offense, including just 40 yards rushing. **Fresno State:** Registered a pair of tackles from his defensive end spot ... played a key role in holding the Bulldog rushing attack to only 57 yards on the ground. Colorado State: Collected a season-high three tackles in the winning effort ... added half a tackle for loss (-2 yards). Vanderbilt: Spent all afternoon in the Commodore backfield ... finished with a season-high tying three tackles ... helped limit the Vandy offense to only 78 yards and just three total first downs for the game. Ole Miss: Collected three stops for the third consecutive game, adding his first sack of the season (-6 yards) ... night was shortened when he suffered a knee injury on a chop block that put him out of the game for good. LSU: Came off the bench in his first game back since injury ... made two tackles in his limited plaving time.

	<b>CAREER STATISTICS</b>											
		Б	ackle	s		Fumbles						
Year	G-S	TT	UT	AT	TFL	QBH	Sacks	FF	FR	PBU	INT	
2014	9-0	7	4	3	2-10	0	2-10	0	0-0	0	0-0	
2015	15-0	16	7	9	6.5-17	2	3-10	0	0-0	0	0-0	
2016	15-0	21	10	11	3.5-11	5	2-7	1	0-0	0	0-0	
2017	6-5	13	4	9	1.5-8	0	1-6	0	1-0	0	0-0	
TOTAL	45-5	57	25	32	13.5-46	7	8-33	1	1-0	0	0-0	
_			_	_	_				_			
	C	AR	33	2 R	FSTS							

Tackles	
Tackles for Loss	
Yards Lost	
Sacks	1.5 vs. ULM, 2015
Yards Lost	
Quarterback Hurries	2 vs. Texas A&M, 2016
Forced Fumbles	1 at Arkansas, 2016
Fumble Recoveries	1 vs. Vanderbilt, 2017



## DAMIEN HARRIS RUNNING BACK Jr. • 5-11 • 221 • 2L Richmond, Ky./

Madison Southern

**JUNIOR (2017):** The Tide's top rusher a season ago, going for a team-high 1,037 yards as a sophomore ... totaled seven 100-yard games for his career, including three this season ... as a junior, rushed 90 times for a team-leading 730 yards to average 8.1 yards per rush with a team-high 10 touchdowns ... added six receptions for 46 yards ... scored at least one rushing touchdown in seven of the Tide's nine contests ... fifth in the nation in yards per carry average ... ranks fourth in rushing touchdowns and is sixth in total rushing yards in the SEC ... added to the Maxwell Award Watch List at the midway point of the season ... tabbed to the Doak Walker

Award Preseason Watch List ... named the SEC Offensive Player of the Week for his performance at Vanderbilt ... selected as one of the UA coaching staff's special teams players of the week for his play against Florida State ... earned offensive player of the week recognition from the Tide staff for his play against Florida State, Colorado State, Texas A&M and Arkansas. Florida State: Made an impact in more than one facet of the game ... led the Alabama rushers with nine carries for a team-high 73 yards and one score ... three of his nine carries went for a first down or a score ... averaged 8.1 yards per tote while rushing for a long of 34 on the Tide's first play from scrimmage ... added one reception for 11 yards out of the back field ... on special teams, blocked a Seminole punt to give UA the ball on the FSU 6-yard line ... the blocked kick set up an Andy Pappanastos field goal to give the Tide a six-point lead late in the third quarter ... selected as an offensive and special teams player of the week by the Tide coaching staff for his performance in the opener. Fresno State: Rushed six times for 32 yards and a score with a long carry of nine yards ... added one catch that ended for negative yardage ... played a limited role as the offense focused on helping younger players gain game experience. Colorado State: Carried the ball 11 times for 53 yards with a touchdown in his third consecutive game ... also caught two passes for 25 yards with a season-long reception of 17 vards ... his efforts out of the backfield earned him offensive player of the week recognition from the Alabama coaches. Vanderbilt: Put together his best performance of the season on his way to SEC Offensive Player of the Week honors ... rushed 12 times for a career-high 151 vards and three touchdowns ... had a season-long rush of 61 yards for the Tide's second score of the day and his first of three ... seven of his 12 carries went for a first down or a touchdown ... led all backs in yards and carries in the Crimson Tide's 496-yard rushing effort against the Commodores ... also caught one pass for nine yards. Ole Miss: Rushed only seven times for 67 yards against the Rebels ... had a long rush of 46 yards on the night ... the Tide built a large lead and the veteran backs gave way to the backups for most of the second half. Texas A&M: Carried 14 times for 124 yards with one touchdown against the Aggies ... found the end zone on a career-long 75yard rush for Alabama's first score of the evening ... also had a rush of 27 yards to the A&M 1-yard line to set up a Jalen Hurts rushing score. Arkansas: Collected his third 100-plus yard performance of the season, totaling 125 yards and two touchdowns on just nine carries to average 13.9 yards per carry ... matched his career-long rush with a 75-yard run on the first play of the game while also carrying for four yards on his second rushing touchdown of the night ... hauled in one reception out of the backfield for an eight-yard gain ... six of his nine carries went for a first down or a touchdown ... named one of the Alabama coaching staff's offensive players of the week for his efforts against the Razorbacks. Tennessee: Totaled 72 yards and one touchdown on just 13 carries to lead all Tide rushers ... seven of his rushes went for a first down or touchdown on the night, including his 11-yard run for a score ... the 11 yarder was his longest rush of the afternoon. LSU: Rushed for 33 yards on eight carries against a stacked Tiger defensive front.

### **CAREER STATISTICS**

			Rushi	ng		Receiving					
Year	G-S	Att.	Yds.	Avg.	TD	LP	Rec.	Yds.	Avg.	TD	LP
2015	12-0	46	157	3.4	1	41	4	13	3.2	0	8
2016	15-12	146	1,037	7.1	2	73	14	99	7.1	2	56
2017	9-9	90	730	8.1	10	75	6	46	7.7	0	17
TOTAL	36-21	282	1,924	6.8	13	75	24	158	6.6	2	56

### CAREER BESTS

Rushes	
Long Kickoff Return	
Kickoff Returns Kickoff Return Yards Long Kickoff Return Long Kickoff Return	



FRESHMAN (2017): The nation's top recruit coming out of high school who figures into the Crimson Tide's stable of backs ... rushed 49 times for 282 yards with two touchdowns and a long rush of 25 yards ... ranks seventh in the SEC among freshmen for rushing yards ... added five catches for 23 yards. Florida State: Made his collegiate debut, rushing three times for five yards. Fresno State: Saw an expanded role at tailback, toting the rock a team-high 13 times for 70 yards to pace all running backs ... had a long rush of 25 yards added one reception for 10 yards ... four of his carries and his lone reception led to Tide first downs. Colorado State: Rushed four times for 11 yards with a long of seven ... also caught one pass for no gain. Vanderbilt: Earned double-digit carries for the second time this season, rushing 10 times for 70 yards ... had a long rush of 14 yards added one catch for three yards to his totals. Ole Miss: Totaled 43 yards and a touchdown on only seven carries ... had a long rush of 12 yards against the Rebels. Texas A&M: Saw time on special teams but did not record any stats against the Aggies. Arkansas: Notched his second rushing score of the season, carrying five times for 33 yards with a long rush of 16 ... touchdown run came from four-yards out at the start of the fourth quarter to pad the Tide lead. Tennessee: Finished second on the Tide for rushing yards with 50 on only seven carries ... added a career-high two receptions for 10 yards with a long of eight. **LSU:** Earned minutes on special teams but did not record any stats.

FOOTBALL



### **CAREER STATISTICS**

			Rushi	ng		Receiving					
Year	G-S	Att.	Yds.	Avg.	TD	LP	Rec.	Yds.	Avg.	TD	LP
2017	9-0	49	282	5.8	2	25	5	23	4.6	0	10

### CAREER BESTS

 Rushes
 13 vs. Fresno State, 2017

 Rushing Yards
 70 (twice); last at Vanderbilt, 2017

 Long Rush
 25 vs. Fresno State, 2017

 Touchdowns
 1 (twice); last vs. Arkansas, 2017

 Receptions
 2 vs. Tennessee, 2017

 Long Reception
 10 (twice); last vs. Tennessee, 2017



## RONNIE HARRISON DEFENSIVE BACK

Jr. • 6-3 • 214 • 2L

Tallahassee, Fla./

FSU University School

JUNIOR (2017): Provides veteran experience in the Crimson Tide's deep secondary ... leads Alabama with 50 total tackles ... added 3.5 tackles for loss (-20 yards), 2.5 sacks (-18 yards), three interceptions and a pair of pass breakups to his season totals ... collected 31 tackles against the run, which ranks third among Tide defenders ... selected as a Second Team Preseason All-American by Phil Steele and The Sporting News ... tabbed to the Nagurski Trophy and Thorpe Award Preseason Watch Lists ... named as the SEC Co-Defensive player of the week for his play against LSU ... earned defensive player of the week honors from the Alabama coaching staff for his play against Arkansas and LSU. Florida State: Tied for third on the team with five stops against the Seminoles ... added one sack (-6 yards) to his totals from the starting free safety spot. Fresno State: Tied for the team lead in tackles with eight stops against the Bulldogs ... added one tackle for loss (-2 yards) to his final line for the second consecutive game. Colorado State: Made five stops on the evening with the Rams ... snagged his first interception of the season, one of the Tide's two on the night. Vanderbilt: Picked off his second pass in as many games, pulling in a deflection ... added two tackles ... helped limit the Commodores to only 78 yards of offense and just three first downs by game's end. Ole Miss: Recorded three tackles, including one sack (-9 yards) ... aided a Tide secondary that limited the Rebels to only 165 yards passing, well below their season average of 427 yards entering the contest. Texas A&M: Tied for second on the team in tackles with eight against the Aggies ... also broke up one pass, making a play to swat the ball away at its highest point on what could have been an A&M touchdown ... helped the Tide limit the Aggies to only 308 yards of total offense, well below their season average entering the contest. Arkansas: Led the Alabama defensive effort with 10 tackles against the Razorbacks ... also broke up one pass on the night ... helped the Tide limit the Hogs' offense to only 227 total

FOOTBALL

yards and nine points ... earned defensive player of the week honors from the Tide coaches for his efforts on homecoming. **Tennessee:** Totaled three tackles against the Volunteers ... made an impact on a Tide passing defense that held UT to only 44 yards passing for the afternoon. **LSU:** Earned SEC Co-Defensive Player of the Week honors along with defensive player of the week recognition from the UA coaches for his efforts against the Tigers ... picked off his team-high tying third pass of the season to lead to an eventual Tide touchdown ... also contributed six tackles, including half a sack (-3 yards) ... led an Alabama secondary that held the Tiger receiving corps in check to allow for a season-high six sacks by the Tide defense.

### **CAREER STATISTICS**

	Tackles								ıbles		
Year	G-S	TT	UT	AT	TFL	QBH	Sacks	FF	FR	PBU	INT
2015	15-1	17	11	6	1-5	1	1-5	1	0-0	6	2-41
2016	15-15	86	56	30	1.5-8	2	0-0	0	2-55	7	2-64
2017	9-9	50	28	22	3.5-20	0	2.5-18	0	0-0	2	3-7
TOTAL	39-25	153	95	58	6-33	3	3.5-23	1	2-55	15	7-112

### CAREER BESTS

	44 01 0040
lackles	
Tackles for Loss	1 (five times); last vs. Ole Miss, 2017
Yards Lost	
Sacks	1 (three times); last vs. Ole Miss, 2017
Yards Lost	
Quarterback Hurries	1 (three times); last at Arkansas, 2016
Interceptions	1 (seven times); last vs. LSU, 2017
Return Yards	
Touchdowns (INT Return)	1 (twice); last at Tennessee, 2016
Pass Breakups	
Forced Fumbles	1 vs. Charleston Southern, 2015
Fumble Recoveries	1 (twice); last vs. Kentucky, 2016
Return Yards	
<b>Touchdowns (Fumble Return</b>	)1 vs. Kentucky, 2016
Blocked Field Goal	1 at LSU, 2016
Blocked Punt	1 vs. Middle Tennessee, 2015



**SENIOR (2017):** A top reserve on the Crimson Tide's offensive front ... provides depth at both guard and center ... played in games this season, seeing time at Vanderbilt and against Ole Miss at guard ... also played nine snaps at center against Arkansas and Tennessee.



veteran experience for the Alabama offense at tight end ... played in every game this season with eight starts to his name ... totaled four receptions for 60 yards with two touchdowns ... selected to the Mackey Award Preseason Watch List ... selected as one of the Alabama coaching staff's offensive players of the week for his performance against Ole Miss and Tennessee. Florida State: Made the start at tight end but did not haul in any passes ... provided blocks for the UA rushing game, aiding in 173 yards on the ground against the Seminoles. Fresno State: Started at tight end for the second consecutive game ... hauled in his first career touchdown catch for a 23-yard strike from Jalen Hurts ... also secured blocks for the Alabama backs to accumulate 305 yards on the ground. Colorado State: Did not make the start for the first time this season ... came off the bench to block for UA's 239 yards on the ground. Vanderbilt: Provided big blocks off the end in his starting effort ... helped pave the way for the Crimson Tide's 496 yards rushing on the day. **Ole Miss:** Caught his second touchdown of the season, a three-yard reception from Jalen Hurts ... helped seal the edge to allow the Tide to rush for 365 yards ... earned offensive player of the week recognition from the Alabama coaches for his efforts. Texas A&M: Started at tight end, aiding in the run game ... blocked for the Tide's 232 yards on the ground. Arkansas: Made the start at tight end but did not record any stats

... helped block for the Tide's 308 yards rushing. **Tennessee:** Set a career-high mark for receptions with two going for 34 yards, also a single-game high for the junior ... had a long reception of 19 yards ... named one of the Alabama coaching staff's offensive players of the week for his play against the Volunteers. **LSU:** Started against the Tigers but did not record any stats.

	CAREER STATISTICS										
			Rushi	ng		Receiving					
Year	G-S	Att.	Yds.	Avg.	TD	LP	Rec.	Yds.	Avg.	TD	LP
2015	14-2	0	0	0.0	0		1	5	5.0	0	5
2016	15-3	0	0	0.0	0		3	10	3.3	0	6
2017	9-8	0	0	0.0	0		4	60	15.0	2	23
TOTAL	38-13	0	0	0.0	0		8	75	9.4	2	23

### **CAREER BESTS**

Receptions	2 vs. Tennessee, 2017
Receiving Yards	34 vs. Tennessee, 2017
Long Reception	
Touchdowns 1 (	twice) vs. Ole Miss, 2017

PAGE 65



KEITH HOLCOMBE LINEBACKER R-Jr. • 6-4 • 236 • 2L

Tuscaloosa, Ala./ Hillcrest

JUNIOR (2017): One of the Crimson Tide's top special teams players in each of his first two seasons ... totaled 30 tackles on the season, including tying for tops on the team with 10 on special teams ... also added three pass breakups, one sack (-4), a fumble recovery and one quarterback hurry ... selected as one of the UA coaching staff's special teams players of the week for his performances against Fresno State. Ole Miss. Tennessee and LSU, and a defensive player of the week honoree following Colorado State. Florida State: Saw significant playing time on defense while remaining a threat on special teams ... made one tackle on the night in Atlanta while also breaking up a pass on defense ... recorded a fumble recovery on kickoff coverage to give the Tide the ball 11 yards out, leading to a Damien Harris rushing score on the next play. Fresno State: Collected a career-high seven tackles while adding a pass breakup in his first career start at linebacker ... tallied three of his tackles on kickoff coverage to pace the special teams units and earn himself special teams player of the week honors from the UA coaches ... his seven stops ranked third for the Tide on the afternoon. Colorado State: Led Alabama in tackles with a career-high nine stops ... broke up one pass, which was nearly an interception as the ball grazed off his fingertips ... his play in the starting effort earned him defensive player of the week recognition from the Tide coaches. Vanderbilt: Made one tackle on the day with the stop coming on kickoff coverage ... also saw time at linebacker against VU. Ole Miss: Finished with a pair of tackles and a guarterback hurry ... garnered special teams player of the week honors from the UA coaches after making a key stop on kickoff coverage. Texas A&M: Collected four tackles against the Aggies, including his first sack (-4 yards) of the season to stall the A&M drive and force a punt ... notched one tackle on kickoff coverage to add to his special teams totals. Arkansas: Limited to special teams action on the night but did not record any stats ... helped hold the Razorbacks to 65 yards on four kickoff returns. Tennessee: Named one of the Alabama coaching staff's special teams players of the week for his plav in the rivalry matchup with UT ... made two tackles on kickoff coverage to lead all special teamers. LSU: Earned special teams player of the week honors from the Tide coaches for a second consecutive week ... made a team-leading two stops on kickoff coverage ... totaled four tackles on the night, including one tackle for loss (-1 yard)

... saw an expanded role in the linebacking corps

following the loss of Shaun Dion Hamilton.

CAREER STATISTICS										
	Т	ackle	es			Fum	bles			
Year G-S	TT	UT	AT	TFL	QBH	Sacks	FF	FR	PBU	INT
2015 15-0	9	6	3	0-0	0	0-0	0	0-0	1	0-0
2016 15-0	24	13	11	1-1	0	0-0	0	0-0	1	0-0
2017 9-2	30	13	17	2-5	1	1-4	0	1-0	3	0-0
TOTAL 39-2	63	32	31	3-6	1	1-4	0	1-0	5	0 - 0
	AR	EEF	R B	EST	S					
Tackles Tackles for Yards Lost Sacks Yards Lost Quarterbac Pass Break Fumble Ree Blocked Pu	Loss k Hu cover	rries γ		1 (fiv	1 (t	wice); la ,,,,,,,,,,,,,,,,,,,,,,,,,,,,,,,,,,,,	st at 4 at 1 at 4 at ••1 v 5. Col vs. F	Texas Texas Texas Texas vs. Ole orado Iorida	A&M A&M A&M A&M Miss State State	2017 2017 2017 2017 2017 2017 2017 2017



SOPHOMORE (2017): A dynamic athlete who can hurt teams with his arm and his feet ... became the first freshman quarterback to start under Nick Saban a season ago and led one of the most prolific offenses in UA history ... set the all-time record for touchdowns by an Alabama quarterback with 20 through just 24 career games ... ranks second in career rushing by a quarterback with 1,570 yards and is third in Alabama annals for touchdown responsibility with 53 for his career ... totaled 33 career touchdown passes to rank seventh in UA history and has accumulated 5,756 yards of total offense, also good for seventh ... has rushed for 100-plus yards on seven occasions in his short time in Tuscaloosa ... sixth in the SEC in total offensive yards (2,022) and total offense per game at 224.7 ... ranks 11th in the SEC in rushing yards with 616 ... completing 60.6 percent of his passes (106-of-175) for 1,406 yards and 10 touchdowns ... sits at sixth among SEC starting guarterbacks in pass efficiency at 145.8 ... has rushed a team-high 98 times for 616 yards to average 6.3 yards per carry with seven touchdowns ... his yards per carry average is 26th nationally ... accounts for a team-leading 2,022 yards of total offense with an average of 224.7 yards per game ... selected as a semifinalist for the Davey O'Brien National Quarterback Award ... tabbed to the Maxwell Award and Walter Camp Player of the Year watch lists ... earned Earl Campbell Tyler Rose Award Honorable Mention honors for his play against Fresno State ... selected as one of the Alabama coaching staff's offensive players of the week following his performances against Fresno State, Colorado State and LSU. Florida State: Opened the season 10-of-18 for 96 yards with a touchdown through the air while evading the blitz much of the night ... added 15 rushes for 55 yards on the ground ... notched his score on a game-long

53-yard pass to Calvin Ridley and tallied a 20-yard rush on the ground for his longest sprint against the 'Noles. Fresno State: Excelled on both the ground and through the air against the Bulldogs in a limited role ... rushed for a career-high 154 yards on just 10 carries, scoring twice ... finished 14-of-18 through the air for 128 yards and one score ... earned offensive player of the week honors from the Alabama coaching staff for his efforts. Colorado State: Put together another efficient game through the air, going 12-of-17 for 248 yards and two scores ... both touchdowns came on explosive plays of 78 and 52 yards to Calvin Ridley and Robert Foster, respectively ... the 78-yard strike was the longest of his career ... carried the ball 11 times for 103 yards and one score - all team-high marks ... had a long rush of 27 yards for the Tide's first score of the game on the opening offensive drive ... earned offensive player of the week recognition from the Tide coaches. Vanderbilt: Finished the day in Nashville 9-of-17 passing for 78 yards with a long of 12 ... added nine rushes for 48 yards ... was not called on to pass often as the Tide had significant success rushing the ball for an eventual 496 yards on the ground ... exited after the first drive of the second half, handing it over to Tua Tagovailoa with the game in-check. Ole Miss: Posted big numbers once again despite seeing time in only the first half and on the first drive of the second half of play ... accounted for three total touchdowns and nearly 300 yards of offense ... went 12-of-19 passing for 197 yards and two touchdowns with a long play of 60 yards ... rushed 10 times for 101 yards and another touchdown ... exited with the Crimson Tide leading 38-3. Texas A&M: Totaled 161 yards of offense in his return home ... went 13-of-22 for 123 yards and one touchdown passing ... added 14 rushes for 56 yards and his fifth rushing score of the season ... connected with Henry Ruggs III for his passing score while getting in the end zone from 1-yard out on his rushing touchdown. Arkansas: Collected 155 yards and one score through the air on 12-of-19 passing ... found Henry Ruggs III from 20 yards out for his passing score ... threw his first pick of the season to end a streak of 206 consecutive pass attempts without an interception, the second-longest streak in UA history ... rushed 10 times for 41 yards and a score with a long carry of 18 yards ... carried it into the end zone from 11 yards out to provide the Tide with its third rushing touchdown of the night. Tennessee: Played just over a half of football once again as the Tide built a large lead early ... finished 13-of-21 with 198 yards and one touchdown pass ... connected with Irv Smith Jr. from 14 yards out for his score through the air ... added five rushes for 14 yards in his limited action against the Volunteers. LSU: Accounted for 227 yards of total offense against the Tigers ... accumulated 183 yards and a touchdown on 11-of-24 passing while adding 44 yards and a score on 14 carries as a rusher ... completed a four-yard pass to Irv Smith Jr. for the Tide's first score of the night rushed in from three yards out to provide UA with a two-score cushion late in the third quarter ... earned offensive player of the week accolades from the Alabama coaches for his performance in the rivalry matchup.

FOOTBALL

	E E D		OTIOO
LAR	FFR.	STATI	STICS
		• • • • •	01100

			Passi	ng		Rushing					
Year	G-S	Com-Att-Int	Pct.	Yds.	TD	LP	No.	Yds.	Avg.	TD	LP
2016	15-14	240-382-9	62.8	2,780	23	71	191	954	5.0	13	60
2017	9-9	106-175-1	60.6	1,406	10	78	98	616	6.3	7	55
TOTAL	24-23	346-557-10	62.1	4,186	33	78	289	1,570	5.4	20	60

### CAREER BESTS

Completions	
Attempts	
Passing Yards	
Long Pass	
Touchdowns (Passing)	
Rushes	
Rushing Yards	
Long Rush	
Touchdowns (Rushing)	



SOPHOMORE (2017): An elusive back who made an appearance in all 15 games as a freshman, including one start ... missed the first two games of his sophomore campaign due to a hamstring injury ... totaled 174 yards on 25 carries while catching six passes for 96 yards and a touchdown this season ... earned special teams player of the week recognition from the Tide coaches for his efforts against Arkansas ... also tabbed an offensive player of the week by the UA coaches for his performance against Ole Miss. Colorado State: Returned to the field after sitting out the first two games ... made the start at tailback, finishing with one rush for six yards on the night. Vanderbilt: Rushed four times for 28 yards with a long rush of 13 ... contributed to the Crimson Tide's 496 yards rushing on the afternoon. Ole Miss: Saw his most extensive time of the season ... rushed two times for 51 yards with a season-long scamper of 45 yards ... also had an impact in the passing game, catching a pair of passes - each for 18 yards - and recording his first career touchdown reception ....

selected as an offensive player of the week by the Alabama coaches for his efforts against the Rebels. Texas A&M: Saw time against the Aggies but did not record any stats. Arkansas: Carried a season-high nine times for 39 yards with a long rush of 10 ... added a pair of receptions for 36 yards with a career-long, 33-yard catch and run ... made his first tackle on special teams, stopping the Razorback returner after a 10-yard gain ... earned special teams player of the week honors from the Tide coaches for his efforts on kickoff coverage. Tennessee: Factored heavily into the gameplan once again ... rushed eight times for 47 yards with a long rush of 22 ... added a pair of receptions for 24 yards. LSU: Rushed once for three yards against the Tigers.

CAREER STATISTICS	
Rushing	Receiving

Year	G-S	Att.	Yds.	Avg.	TD	LP	Rec.	Yds.	Avg.	TD	LP
2016	15-1	85	567	6.7	4	56	14	156	11.1	0	30
2017	7-1	25	174	7.0	0	45	6	96	16.0	1	33
TOTAL	22-2	110	741	6.7	4	56	20	252	12.6	1	33
		Т	ackles					Fum	bles		
Year	G-S	TT	UT	AT	TFL	QBH	Sacks	FF	FR	PBU	INT

Tour	<u>u</u> u			<u></u>		<b>UDII</b>	Oucha			100	
2016	1-0	1	1	0	0-0	0	0-0	0	0-0	0	0-0
2017	1-0	1	1	0	0-0	0	0-0	0	0-0	0	0-0
TOTAL	2-0	2	2	0	0-0	0	0-0	0	0-0	0	0-0

### **CAREER BESTS**

Rushes	
Rushing Yards	
Long Rush	
Touchdowns	
Receptions	3 (twice); last vs. Mississippi State, 2016
Receiving Yards	
Long Reception	
Touchdowns	
Touchdowns (Misc.)	1 (blocked punt return) vs. Florida, 2016
Tackles	1 (twice); last vs. Arkansas, 2017



**FRESHMAN (2017):** Big-bodied tight end who is looking to earn playing time following the loss of Miller Forristall for the season ... earned playing time at Vanderbilt for his first career action while also playing against Ole Miss, Arkansas and Tennessee.



**SOPHOMORE (2017):** Earned significant playing time as a freshman and has transitioned into a starting role as a sophomore ... a threat off the edge as a pass-rusher ... totaled 22 tackles on the season, including half a tackle for loss ... also forced a pair of fumbles and broke up two passes while registering two quarterback hurries ... earned defensive player of the week honors from the Alabama coaches for his games against Ole Miss and at Texas A&M. **Florida State:** Made his first career start but did not record any stats ... his night was shortened after suffering a lower leg injury

early in the game. **Vanderbilt:** Returned from an ankle injury that held him out of two games ... totaled two tackles on the afternoon while forcing his first career fumble ... the ball was picked up by Da'Shawn Hand, eventually leading to another UA touchdown run. **Ole Miss:** Started on the edge, finishing with three stops and his second forced fumble in as many games ... played a key role in limiting the Rebel passing game to only 165 yards

... selected as a defensive player of the week by the Alabama coaches for his play against the Rebels. **Texas A&M:** Set a career-high mark for tackles with seven against the Aggies ... also broke up a pair of passes from his linebacker spot ... earned defensive player of the week recognition from the Alabama coaching staff for his performance in College Station. Arkansas: Provided pressure off the edge to allow for the Tide to collect five sacks on the night ... totaled two tackles from his starting linebacker spot ... helped limit the Razorbacks to only 227 yards of total offense and just nine points. Tennessee: Recorded four tackles, including half a tackle for loss ... added one quarterback pressure ... played a key role in keeping the Vols off the board on offense and limiting UT to only 108 total yards. LSU: A disruptive force off the edge all night against the Tigers ... totaled four tackles with a quarterback hurry ... helped force the LSU passing game into a 15-of-31 night and one interception.

### **CAREER STATISTICS**

		Т	ackle	s			Fumbles				
Year	G-S	TT	UT	AT	TFL	QBH	Sacks	FF	FR	PBU	INT
2016	15-0	19	7	12	2-13	3	0-0	0	0-0	0	0-0
2017	7-6	22	9	13	0.5-0	2	0-0	2	0-0	2	0-0
TOTAL	22-6	41	16	25	2.5-13	5	0-0	2	0-0	2	0-0

CAREER BEST	5
Tackles	
Tackles for Loss	1 (twice); last vs. Florida, 2016
Yards Lost	
Quarterback Hurries	2 vs. Kent State, 2016
Pass Breakups	
Forced Fumbles	1 (twice); last vs. Ole Miss, 2017



**FRESHMAN (2017):** One of the highest-rated wideouts nationally and the top receiver in the state of Florida coming out of high school ... second on the team with 12 receptions for 208 yards to average 17.3 yards per catch, while also hauling in one touchdown in his first season with the Crimson Tide ... selected as an offensive player of the week following the Ole Miss game. **Florida State:** Made his collegiate debut against the Seminoles but did not record any stats ... corralled one pass for what would have been a first down but a penalty along



the offensive line negated the catch. Fresno State: Caught his first career pass going for an eight-yard gain against the Bulldogs. **Colorado State:** Saw time against the Rams but did not catch any passes. Vanderbilt: Ranked second on the team in catches with three for 68 yards and a touchdown ... scored his touchdown on a career-long 34 yard reception from the arm of Tua Tagovailoa. Ole Miss: Graded out tops amongst the Tide wideouts ... finished with two catches for 31 yards with a long of 26 ... recognized as an offensive player of the week by the UA coaches for his game against the Rebels. Texas A&M: Caught two passes for the second consecutive game ... accumulated 24 yards on the pair of receptions with a long of 17. Arkansas: Hauled in one pass for a 29-yard gain and a first down against the Razorbacks. Tennessee: Matched his season high for catches with three for 48 yards against the Volunteers ... all three receptions went for a Tide first down, including his long catch of 19 yards. LSU: Targeted three times against the Tigers but did not record a catch.

### **CAREER STATISTICS**

			Rushi		Re	ceivin	g				
Year	G-S	Att.	Yds.	Avg.	TD	LP	Rec.	Yds.	Avg.	TD	LP
2017	9-0	0	0	0.0	0		12	208	17.3	1	34

### CAREER BESTS



## HOOTIE JONES **DEFENSIVE BACK** Sr. • 6-2 • 215 • 3L

Monroe, La./

SENIOR (2017): An athletic defensive back with plenty of experience in the Tide's secondary ... totaled 36 tackles to tie for fifth on the team ... added a pass breakup, one tackle for loss (-2) and an interception that was returned 65 yards ... team leader with 23 tackles against the pass ... earned special teams player of the week honors from the UA coaching staff for his performance against Vanderbilt and Tennessee. Florida State: Started the game against the Seminoles and saw significant playing time ... finished with two total tackles in the opener. Fresno State: Matched a career high with four tackles against the Bulldogs, all solo stops. Colorado State: Picked off his first career pass and returned the interception 65 vards to put the Crimson Tide in scoring position ... added a pair of tackles on the evening. Vanderbilt: Made three tackles in his starting effort ... two of his three tackles came on kickoff coverage to earn him special teams player of the week honors from the Alabama coaches. Ole Miss: Registered a career-high six tackles on the night ... patrolled the entire field from his starting safety spot, helping to keep the Rebels to only 165 yards passing, well below their season average of 427 yards entering the contest. Texas A&M: Totaled five tackles in College Station ... helped limit the Aggies to only 308 yards of offense and just 19 points, well below their season average entering the game. Arkansas: Came off the bench to record three tackles ... added his first pass breakup of the season ... was key in limiting the Razorback passers to only 200 yards through the air. Tennessee: Matched his career-high total for tackles with six to tie for second against the Volunteers ... made a key stop on kickoff coverage to earn himself special teams player of the week accolades from the Crimson Tide coaches. LSU: Totaled five tackles with one stop for a loss (-2 yards) against the Tigers ... his coverage in the secondary helped the Tide defensive front record a season-high six sacks.

### **CAREER STATISTICS**

		Т	ackle	s		Fumbles						
Year	G-S	TT	UT	AT	TFL	QBH	Sacks	FF	FR	PBU	INT	
2014	7-0	2	0	2	0-0	0	0-0	0	0-0	0	0-0	
2015	9-0	2	0	2	0-0	0	0-0	0	0-0	0	0-0	
2016	15-2	20	16	4	0-0	0	0-0	1	0-0	5	0-0	
2017	9-8	36	21	15	1-2	0	0-0	0	0-0	1	1-65	
TOTAL	40-10	60	37	23	1-2	0	0-0	1	0-0	6	1-65	

### **CAREER BESTS**

Interceptions ...... 1 vs. Colorado State, 2017 Pass Breakups ....... 1 (six times); last vs. Arkansas, 2017 



JUNIOR (2017): Long and rangy wideout who provides depth in a talented Tide wide receiver corps ... has seen time in every game this season on special teams and has worked in the wide receiver rotation ... hauled in his first pass of the year against Ole Miss for a 21-yard gain ... made his first tackle of the season on special teams against LSU.

	C	AR	EER	<b>ST</b> A	<b>TI</b>	STI	CS				
			Rushi	ng				Re	ceivin	g	
Year	G-S	Att.	Yds.	Avg.	TD	LP	Rec.	Yds.	Avg.	TD	LP
2015	10-0	0	0	0.0	0		1	-3	0.0	0	0
2016	12-0	0	0	0.0	0		4	31	7.8	0	14
2017	9-0	0	0	0.0	0		1	21	21.0	0	21
TOTAL	31-0	0	0	0.0	0		6	49	8.2	0	21

Long Reception	
	JAMAR KING
	DEFENSIVE LINEMAN
	Sr. • 6-4 • 290 • SQ
90 Å	Detroit, Mich./ Denby/ Mendocino C.C.

CAREER BESTS

SENIOR (2017): Begins his second season with the Tide after coming to Tuscaloosa from Mendocino C.C. ... works in a rotational role along the Tide's defensive front. Florida State: Rotated in along the line but did not record any stats against the Seminoles. Fresno State: Saw significant playing time against the Bulldogs, finishing with one tackle, a guarterback hurry and a pass breakup. Colorado State: Registered one stop against the Rams. Vanderbilt: Entered late in the game but did not record any stops. Ole Miss: Came off the bench to play along the defensive front following the loss of Da'Shawn Hand ... helped plug holes to limit the Rebels to 88 yards rushing. **Arkansas:** Made one stop on the night, entering late in the game against the Razorbacks.

	<u> </u>	AR	EEF	<u> </u>	TATI	STIC	:S						
	Tackles Fumbles												
Year	G-S	TT	UT	AT	TFL	QBH	Sacks	FF	FR	PBU	INT		
2016	2-0	2	0	2	0-0	0	0-0	0	0-0	0	0-0		
2017	6-0	3	0	3	0-0	1	0-0	0	0-0	1	0-0		
TOTAL	8-0	5	0	5	0-0	0	0-0	0	0-0	0	0-0		

### CAREER BESTS



FRESHMAN (2017): Redshirted in his first season with the Crimson Tide ... made his first career appearance against Ole Miss and also saw time against Texas A&M.







## **SCOTT** LASHLEY

**OFFENSIVE LINEMAN** 

R-Fr. • 6-7 • 310 • RS

West Point, Miss./ West Point

FRESHMAN (2017): One of the top backups at offensive tackle for the Crimson Tide ... the redshirt freshman has played in two games this season (Vanderbilt and Ole Miss).



## ALEX **LEATHERWOOD**

**OFFENSIVE LINEMAN** 

Fr. • 6-6 • 322 • HS

Pensacola, Fla./ Booker T. Washington

FRESHMAN (2017): A true freshman who is continuing to develop along the offensive line ... earned his first career playing time in the 41-10 win over Fresno State in the home opener and then played 15 snaps at Vanderbilt, 17 against Ole Miss and nine on Homecoming against Arkansas.



## **XAVIAN** MARKS

WIDE RECEIVER Jr. • 5-8 • 174 • 2L

Rosenberg, Texas/ **George Ranch** 

**JUNIOR (2017):** Versatile option on special teams and in the receiving corps ... elusive in the return game ... moved into the primary returner role on punts against Tennessee and has returned eight punts for 36 yards with a long of 12 ... added one reception for 24 yards. Fresno State: Made his first appearance of the 2017 season ... hauled in one catch for a career-long 24 yards in his playing time at wideout. Vanderbilt: Entered at wideout but did not record any stats against the Commodores. **Ole Miss:** Came off the bench at wideout but did not have a catch. Arkansas: Saw time at wideout but did not record any stats against the Hogs. Tennessee: Assumed punt return duties for the Tide ... totaled 25 yards on five returns with a long of 12 ... also entered at wideout in the second half but did not have a catch. **LSU:** Returned three punts for 11 yards with a long of seven against the Tigers.

### **CAREER STATISTICS**

			Rushi	ng			Receiving					
Year	G-S	Att.	Yds.	Avg.	TD	LP	Rec.	Yds.	Avg.	TD	LP	
2015	1-0	1	0	0.0	0		2	19	9.5	0	13	
2016	4-0	0	0	0.0	0		0	0	0.0	0		
2017	6-0	0	0	0.0	0		1	24	24.0	0	24	
TOTAL	11-0	1	0	0.0	0		3	43	14.3	0	24	
KICKO	FF RET	URN										
Year	G		No.		Yards	5	Avg		TD		LP	
2016	3		7		123		17.6		0		25	
PUNT	RETUR	RNS										
Year	G		No.		Yards	5	Avg		TD		LP	
2016	3		5		105		21.0		1		75	
2017	2		8		36		4.5		0		12	

### **CAREER BESTS**

Receptions	. 2 vs. Charleston Southern, 2015
Receiving Yards	
Long Reception	
Kickoff Returns	
Kickoff Return Yards	
Long Kickoff Return	
Punt Returns	
Punt Return Yards	
Long Punt Return	
Touchdowns (Punt Return)	1 vs. Kent State, 2016



SOPHOMORE (2017): Second-year defensive back from Texas who saw time in four games a season ago ... provides depth in the Tide's standout secondary ... played in four games this season. Florida State: Saw action on special teams and defense against the Seminoles but did not record any stats. Fresno State: Came off the bench to play significant minutes in the Tide secondary ... collected a career-high two tackles, including one for a loss (-3 yards). **Ole Miss:** Made his first appearance in SEC play but did not record any stats. Arkansas: Saw significant minutes late in the game against the Razorbacks ... matched his career-high total for tackles with two stops on the night.

### **CAREER STATISTICS**

		Т	ackle	s			Fumbles					
Year	G-S	TT	UT	AT	TFL	QBH	Sacks	FF	FR	PBU	INT	
2016	4-0	1	1	0	0-0	0	0-0	0	0-0	1	0-0	
2017	4-0	4	4	0	1-3	0	0-0	0	0-0	0	0-0	
TOTAL	8-0	5	5	0	1-3	0	0-0	0	0-0	1	0-0	

### **CAREER BESTS**

Tackles	.2 (twice); last vs. Arkansas, 2017
Tackles for Loss	1 vs. Fresno State, 2017
Yards Lost	
Pass Breakups	1 vs. Mississippi State, 2016



FRESHMAN (2017): An elite defensive back and one of the top players in the state of Georgia coming out of high school ... works on special teams while seeing some action in the secondary

... totaled five stops with half a tackle for loss while playing in every game this season. Florida State: Earned playing time on special teams in the first game of his collegiate career but did not record any stats. **Fresno State:** Entered late in the game on defense while playing on punt coverage all afternoon ... finished with his first two collegiate tackles from his spot in the secondary. Colorado State: Collected a pair of tackles for the second straight game ... both stops were unassisted from his spot in the secondary. Vanderbilt: Saw time on special teams and with the second unit on defense but did not record any stats. Ole Miss: Played on special teams and in the secondary ... collected one tackle from his safety spot, including half a tackle for a loss. Texas A&M: Worked on special teams but did not record any stats. Arkansas: Saw time on special teams and in the defensive secondary ... did not collect any stats. Tennessee: Worked on special teams and defense against the Vols but did not have any numbers to his name. LSU: Earned time in the secondary while resuming his duties on special teams but did not record any stats.

	CAREER STATISTICS												
Year	G-S	п	ackle UT		TFL	QBH	Sacks	Fum FF	bles FR	PBU	INT		
2017					0.5-0		0-0	0	0-0	0	0-0		
CAREER BESTS													
Tackl	es				2	(twice	e); last ve	s. Col	orado	State	, 201		

Tackles	.2 (twice); last v	s. Colora	ado State,	2017
Tackles for Loss		<b>.</b> 0.5 vs.	Ole Miss,	2017

FOOTBALL



## JOSHUA McMILLON


LINEBACKER

R-So. • 6-3 • 241 • SQ Memphis, Tenn./


Whitehaven

**SOPHOMORE (2017):** Adds depth to a talented Crimson Tide linebacking corps ... played in six games this season. **Fresno State:** Made his first career appearance, collecting one tackle from his linebacker post. **Colorado State:** Saw time in the linebacking rotation but did not record any stops. **Vanderbilt:** Made one tackle from his linebacker spot against the Commodores. **Ole Miss:** Rotated in at linebacker but did not make any stops. **Arkansas:** Contributed one tackle from his linebacker spot. **LSU:** Saw time against the Tigers but did not record any tackles.





**FRESHMAN (2017):** Redshirted in his first season with the Tide with Cole Mazza still on campus ... acts as the primary snapper on PAT and field goal attempts, remaining perfect on all chances this season.

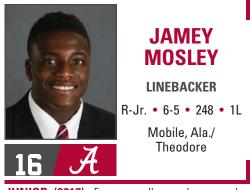


FRESHMAN (2017): A strong and speedy threat at linebacker ... freak athlete who can work on the inside and the outside ... played in eight games this season, collecting seven tackles, 1.5 sacks (-17), and a forced fumble ... earned special teams player of the week honors from the Alabama coaches following his performance at Vanderbilt. Florida State: Made significant contributions on defense and special teams in his first collegiate game ... rotated in at linebacker for most of the game ... finished with one tackle, in which he forced a fumble on kickoff coverage to set Alabama up for a score ... added a fumble recovery on punt team after Damien Harris blocked the Seminole attempt. Fresno State: Earned extended playing time at linebacker while continuing his efforts on the special teams units ... collected a pair of tackles with one on kickoff coverage and the second on defense. Vanderbilt: Returned to action after missing the Colorado State game ... made one tackle on the afternoon, coming on kickoff coverage ... his key stop against the VU kick return game earned him special teams player of the week honors from the UA coaches. Ole Miss: Saw time at linebacker and in special teams coverage against the Rebels but did not record any stats. Texas A&M: Came off the edge at linebacker while also working with special teams units but did not collect any tackles. Arkansas: Worked on defense and special teams but did not spot the stat sheet. Tennessee: Recorded one tackle against the Volunteers, pairing with Keith Holcombe to stop the UT returner after a 19-yard return on the kickoff. LSU: Saw his most extensive playing time of the season in a linebacker role following the loss of Shaun Dion Hamilton ... finished with two tackles including 1.5 sacks (-17 vards) ... first sack ended a Tiger drive before a second sack that forced a turnover on downs, taking down the LSU quarterback for a loss of 11 vards to seal the Tide victory.

### **CAREER STATISTICS**

		Т	ackle	es				Fum	bles		
Year	G-S	TT	UT	AT	TFL	QBH	Sacks	FF	FR	PBU	INT
2017			-	-		-	1.5-17	1	0-0	0	0-0
	<u> </u>	AK	EER	i B	ESTS						
Tack				••••	• • • • • •	•••••	2 (tw	ice);		s. LSU	

Iackies	
Tackles for Loss	
Yards Lost	
Sacks	
Yards Lost	
Forced Fumbles	1 vs. Florida State, 2017



JUNIOR (2017): Former walk-on who earned a scholarship in the fall last season and plays a significant role now in his junior year ... seen time in eight games, making three starts this season ... totaled 13 stops with 1.5 tackles for loss (-2 yards), one sack (-1 yard), two quarterback hurries and a pass breakup. Florida State: Came off the bench to provide the Tide with depth at linebacker and on special teams ... recorded his first career tackle against the Seminoles. Fresno State: Made his first career start at linebacker, filling in for the injured Christian Miller ... totaled two stops, including his first career sack (-1 yard). Colorado State: Registered two tackles for the second consecutive game ... added one pass breakup in the starting effort. Vanderbilt: Entered off the bench to record one tackle against the Commodores. **Texas A&M:** Returned to the field after missing the Ole Miss game due to illness ... came off the edge to force one quarterback hurry against the Aggies. Arkansas: Started against the Razorbacks and provided a threat off the edge ... finished with a career-high tying two tackles, including half a stop for a loss (-1 yard) ... pressured the guarterback once on the evening ... helped the Tide limit the Hogs to only nine points and 227 yards of total offense. Tennessee: Entered in the linebacker rotation on passing downs, making one stop against the Volunteers. LSU: Recorded a careerhigh four tackles in the victory over the Tigers ... played a key role off the edge in the Tide pass rush to help UA record a season-high six sacks.

	CAREER STATISTICS										
		T	ackle	S				Fum	bles		
Year	G-S	TT	UT	AT	TFL	QBH	Sacks	FF	FR	PBU	INT
2016	5-0	0	0	0	0-0	0	0-0	0	0-0	0	0-0
2017	8-3	13	3	10	1.5-2	2	1-1	0	0-0	1	0-0
TOTAL	13-3	13	3	10	1.5-2	2	1-1	0	0-0	1	0-0

### **CAREER BESTS**

Tackles	
Tackles for Loss	1 vs. Fresno State, 2017
Yards Lost	1 vs. Fresno State, 2017
Sacks	1 vs. Fresno State, 2017
Yards Lost	1 vs. Fresno State, 2017
Quarterback Hurries	. 1 (twice); last vs. Arkansas, 2017
Pass Breakups	1 vs. Colorado State, 2017





CHRIS OWENS OFFENSIVE LINEMAN R-Fr. • 6-3 • 307 • RS

> Arlington, Texas/ Lamar

**FRESHMAN (2017):** A powerful interior offensive lineman who has a reserve role on the Alabama offense line at guard ... has played in two games in 2017 against Fresno State and Ole Miss.



SENIOR (2017): A transfer from Ole Miss a season ago who waited his turn at placekicker before securing the duties during fall camp ... is 14-for-17 (82.4 percent) on field goal attempts and a perfect 45-of-45 on PATs ... his 45 made PATs is tops in the conference while his perfect 100.0 percent on PATs is tied for the league lead ... the 14 made field goals is fifth in the SEC ... leads the Crimson Tide in scoring with 87 points and leads the conference at 9.7 points per game ... earned special teams player of the week honors from the UA coaching staff for his efforts against Colorado State, Texas A&M and Arkansas. Florida State: Contributed 10 points on his first night as the Tide's starter ... finished 3-for-5 on field goals while adding one PAT ... hit from 35, 25 and 33 yards out. Fresno State: Knocked in a career-high five PATs in as many attempts while adding a pair of field goals ... good from 24 and 22 yards out on his three-point tries ... totaled 11 points by day's end. Colorado State: Tallied 11 points for the second straight week, going a perfect 5-for-5 on extra points and knocking in two field goal attempts ... hit from a career-long 46 yards out before nailing his second field goal try from 43 yards away ... selected as one of the Tide's special teams players of the week for his efforts. Vanderbilt: Registered a career-high eight PAT attempts, all of which he was good on ... added one field goal on the afternoon, hitting from 22 yards out. Ole Miss: Finished with a career-high nine PATs in as many attempts ... just missed his lone field goal attempt of the day from 40 yards out, his first miss since the Florida State contest. **Texas A&M:** Selected as one of the special teams players of the week by the Alabama coaches for his play against the Aggies ... went a perfect 2-of-2 on

FOOTBALL

field goal attempts, hitting from 34 and 44 yards out ... added three made PATs to his totals. **Arkansas:** Contributed 11 points on the night, collecting five PATs in as many attempts to go along with his two made field goals ... hit from 39 and 21 yards out on his three-point makes ... earned special teams player of the week honors from the Tide coaches for his efforts against the Razorbacks. **Tennessee:** Called on for one field goal, a 25-yard made kick, while totaling six PATs ... finished with nine points on the afternoon. **LSU:** Totaled six points on the night ... perfect again on PATs, going 3-for-3, while adding a 40-yard field goal to help the Tide secure the 24-10 victory over the rival Tigers.

	<b>C</b>	AREER	STATI	STICS (	at a	LABA	MA)
		Extra F	Points	Fi	ield Goa	als	
Year	G-S	XP-A	Pct.	FG-A	Pct.	Long	Pts.
2016	5-0	6-6	100.0	1-1	100.0	33	9
2017	9-9	45-45	100.0	14-17	82.4	46	87
TOTAL	14-9	51-51	100.0	15-18	83.3	46	96
FIELD	GOAL E	BREAKDON	WN				
Year	1	-19	20-29	30-39		40-49	50+
2016	(	)-0	0-0	1-1		0-0	0-0
2017	(	)-0	6-6	4-4		4-7	0-0
TOTAL	(	)-0	6-6	5-5		4-7	0-0
кіско	FFS						
Year		lo.	Yards	Avg.		ТВ	OB

 CAREER BESTS (AT ALABAMA)

 Field Goals Made
 3 vs. Florida State, 2017

 Field Goal Attempts
 5 vs. Florida State, 2017

 Long Field Goal
 46 vs. Colorado State, 2017

 PAT Made
 9 vs. Ole Miss, 2017

 PAT Attempts
 9 vs. Ole Miss, 2017

 Points
 11 (four times); last vs. Arkansas, 2017

 Kickoffs
 1 (tvice); last vs. Kett State, 2016

57.0

114

2016

0



JUNIOR (2017): Regarded as one of the top defensive line prospects in the nation ... a bruising run-stopper along the Tide front ... totaled 34 tackles, 26 of which have come against the run, good for fifth-best on the team ... tallied one sack (-7 yards) while adding six quarterback hurries and two pass breakups ... also enters on offense near the goal line in the Tide's jumbo package ... earned midseason All-America honors from the Associated Press and Sports Illustrated ... selected as a Second Team Preseason All-American by CBS Sports and Phil Steele ... tabbed to the Nagurski and Outland Trophy Preseason Watch Lists along with the Bednarik Award Watch List ... named one of the UA coaching staff's defensive players of the week for his play against Colorado State and LSU. Florida **State:** Tied for third on the team with five stops against the Seminoles ... fought through doubleteams to limit the 'Noles' rushing attack to only 40 yards on the ground. Fresno State: Collected four tackles against the Bulldogs ... played a key role in holding the FSU running game to only 57 yards on the ground. Colorado State: Set a then career-high mark for tackles with six stops ... also registered a quarterback hurry and one pass breakup on the night ... earned defensive player of the week accolades from the Alabama coaches for his play against the Rams. Vanderbilt: Made one stop along the defensive front ... played a key role in limiting the Commodores to only 40 yards rushing and just three first downs. Ole Miss: Ranked second on the team with a career-high seven tackles against the Rebels ... added half a sack (-1 yard) ... led a defensive front that held the Ole Miss offense to only 88 yards rushing. Texas A&M: Finished with six tackles against the Aggies ... helped limit the high-powered A&M offense to only 71 yards on the ground and 308 total yards, well below its average entering the matchup. Arkansas: Did not record a tackle on the night but was dominant up the middle ... finished with a career-high two guarterback pressures, barreling over blockers to disrupt the passing game ... played a key role on UA's defensive unit that limited the Hogs to 227 total yards and nine points. Tennessee: Provided significant pressure up the middle all afternoon against the Volunteers ... matched his career high with two quarterback hurries and one pass breakup also collected one unassisted tackle along the defensive front ... helped the Tide defense hold UT to no offensive touchdowns and only 108 total yards. LSU: A force along the defensive front against the Tigers ... totaled four tackles with half a sack (-6 yards) ... added one quarterback pressure, his fifth over the last three games ... contributed to

	<b>C</b>	AR	EEF	<u> </u>	TATI	STIC	S				
		Т	ackle	Fumbles							
Year	G-S	TT	UT	AT	TFL	QBH	Sacks	FF	FR	PBU	INT
2015	15-3	13	6	7	0.5-3	1	0.5-3	1	0-0	1	0-0
2016	15-15	36	12	24	3.5-13	3	1.5-10	0	1-3	1	0-0
2017	9-9	34	14	20	1-7	6	1-7	0	0-0	2	0-0
TOTAL	39-27	79	32	51	5-23	10	3-20	1	1-3	4	0-0
	C	AR	EEF	R B	ESTS	5					

the Tide defense's season-high six sacks.

Tackles	
Tackles for Loss	1.5 at Tennessee, 2016
Yards Lost	
Sacks	1 at Arkansas, 2016
Yards Lost	8 at Arkansas, 2016
Quarterback Hurries	. 2 (twice); last vs. Tennessee, 2017
Pass Breakups1 (f	our times); last vs. Tennessee, 2017
Forced Fumbles	1 at Mississippi State, 2016
Fumble Recoveries	1 at Ole Miss, 2016
Fumble Return Yards	
Touchdowns (Fumble Recovery).	1 at Ole Miss, 2016



RICHIE PETITBON OFFENSIVE LINEMAN R-So. • 6-4 • 308 • SQ Annapolis, Md./ Gonzaga

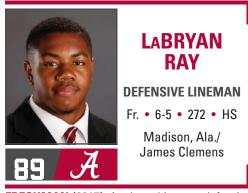
**SOPHOMORE** (2017): Earned his first playing time of the season in the win over Ole Miss as a reserve offensive guard and then came off the bench for nine snaps against Arkansas and nine more versus Tennessee.



**JUNIOR (2017):** Provides an established veteran presence at left guard, now in his third season at the position with 39 career starts ... named one of the UA coaching staff's offensive players of the week for his play against Tennessee ... named the SEC Offensive Lineman of the Week for his play against Vanderbilt ... helps anchor an offensive line anchors an offensive line that ranks ninth nationally in rushing with 278.4 yards per game

... the Alabama offense is also ranked first in the SEC and ninth nationally in scoring offense (40.9 ppg) and second in the SEC and 17th nationally in total offense (477.4 ypg) ... blocked for 28 100-yard rushing games in his 39 career starts. **Florida State:** Helped open holes for 173 rushing yards in a 24-7 win over No. 3 Florida State at Mercedes-Benz Stadium in Atlanta. Fresno State: Graded out at 87 percent in the win over the Bulldogs ... did not allow a sack or a hurry and did not commit a penalty ... cleared a path for 305 rushing yards in the win, including a career-best 154 yards for quarterback Jalen Hurts ... had one knockdown block. Colorado State: Helped clear a path for 239 rushing yards and 487 passing yards in the win over the Rams ... graded out at 87 percent with two knockdown blocks while not allowing a sack or a pressure. Vanderbilt: Cleared a path on the left side of the offensive line for a Sabanera high 496 rushing yards and 677 total yards graded out at 90 percent with two knockdown blocks ... did not allow a sack, hurry or commit a penalty ... earned SEC Offensive Lineman of the Week honors. Ole Miss: Started and played 55 snaps in a 66-3 win over the Rebels ... had two

knockdown blocks ... helped open holes for 365 rushing yards at 7.2 yards per carry ... did not allow a sack and provided time for 248 passing yards and 613 total yards ... the Tide had six runners gain at least 30 yards, led by Jalen Hurts (101). Texas A&M: Helped the Crimson Tide rush for 232 yards ... played all 69 snaps on offense ... opened holes for Damien Harris to rush for 124 yards on just 14 attempts. Arkansas: Helped clear a path for 308 rushing yards and 496 yards of total offense ... did not allow a sack in the passing game and graded out at 86 percent ... blocked for his sixth 100-yard rushing game this season. Tennessee: Blocked for 604 yards of total offense in a 45-7 victory over the Volunteers ... earned Offensive Player of the Week honors from the Alabama coaching staff ... graded out at 89 percent with a knockdown block ... did not allow a sack or a pressure ... opened holes in the rushing game for 272 yards and four touchdowns. LSU: Graded out at 80 percent in a 24-10 win over the No. 19 Tigers ... opened holes for two rushing touchdowns and had a knockdown block.



FRESHMAN (2017): A talented in-state defensive line prospect coming out of high school ... seen time in five games this season, contributing five tackles, including 2.5 tackles for a loss (-16 yards) ... added one sack (-14 yards) to his first-year totals. Ole Miss: Made his first career appearance against the Rebels but did not record any stats. Texas A&M: Saw significant playing time at end with the absence of Da'Shawn Hand ... collected two tackles, including his first career sack (-14 yards) ... his sack helped slow the A&M offensive drive, with the Tide eventually forcing an Aggie punt. Arkansas: Played significant minutes once again along the Tide's defensive front ... registered one tackle for a loss (-1 yard) against the Razorbacks. Tennessee: Contributed one tackle, including half a stop for a loss (-1 yard) against the Volunteers. LSU: Made on tackle against the Tigers.

### **CAREER STATISTICS**

		Т	ackle		Fum	bles					
Year	G-S	TT	UT	AT	TFL	QBH	Sacks	FF	FR	PBU	INT
2017	5-0	5	2	3	2.5-16	0	1-14	0	0-0	0	0-0

### **CAREER BESTS**

Tackles	
Tackles for Loss	.1 (twice); last vs. Arkansas, 2017
Yards Lost	
Sacks	1 at Texas A&M, 2017
Yards Lost	



JUNIOR (2017): One of the nation's most explosive wideouts ... second in UA history for receptions with 205 and ranks fourth in receiving yards with 2,398 while tying for fourth in career touchdowns catches (16) ... leads the Tide with 44 catches for 584 yards to average 13.3 yards per catch with two touchdown receptions ... the 44 receptions is tied for third in the SEC while his 584 yards is good for fifth in the conference ... collected a team-high nine explosive receptions of 20-plus yards and leads all wideouts with 30 catches that have gone for a first down or a touchdown ... has caught at least one pass in all 39 games of his Alabama career to rank third in the FBS ... selected as a Preseason First Team All-American by Phil Steele and Sports Illustrated while earning Second Team recognition from four outlets ... tabbed to the Biletnikoff and Maxwell Award Preseason Watch Lists while also earning recognition on the Walter Camp Player of the Year Watch List ... earned offensive player of the week honors from the UA coaching staff for his play against Florida State, Colorado State and Arkansas. Florida State: Paced the Tide wideouts, tallying seven receptions for 82 total yards and one score ... the TD strike came on a 53-yard bomb from Jalen Hurts for UA's first touchdown of the night ... selected as an offensive player of the week by the Alabama coaching staff for his game against the 'Noles. Fresno State: Led the Tide receivers with five catches for 45 yards ... hauled in a long of 16 yards with two of his receptions going for a first down ... also added one rush for a gain of 13 yards, his first running play of the 2017 season. Colorado State: Caught three passes for a team-high 92 yards and one score ... connected with Hurts for a 78-vard touchdown strike on the Crimson Tide's second offensive drive of the day ... earned offensive player of the week honors from the Tide staff for his output against the Rams. Vanderbilt: The Tide's leading receiver once again, finishing with five catches for 43 yards and a long of 12 ... all five of his receptions went for a first down on the afternoon ... also rushed one time for four yards on a reverse. Ole Miss: Led the Tide wideouts with four catches for 60 yards against the Rebels ... had a long reception of 22 yards ... all four of his catches went for a first down. Texas A&M: Recorded a team-leading five catches for 68 yards against the Aggies ... had a long reception of 30 yards ... four of his five receptions went for a first down to help move the Alabama offense down the field against a stout A&M defense. Arkansas: Paced the Crimson Tide receivers once again, totaling 51 yards on four catches ... had a long reception of 27 yards with three of his four catches securing a first down for





UA ... selected as one of the offensive players of the week by the Tide coaching staff. **Tennessee:** Led the Tide wideouts once again, recording a seasonhigh eight receptions for 82 yards ... had a long reception of 26 yards against the Vols. **LSU:** The Tide's leading receiver once again, recording three receptions for 61 yards with a long of 24 yards ... all three of his catches went for a first down against the Tigers.

### **CAREER STATISTICS**

			Rushi	ng				Re	ceivin	9	
Year	G-S	Att.	Yds.	Ävg.	TD	LP	Rec.	Yds.	Avg.	TD	LP
2015	15-11	1	2	2.0	0	2	89	1,045	11.7	7	81
2016	15-15	5	21	4.2	1	7	72	769	10.7	7	52
2017	9-9	2	17	8.5	0	13	44	584	13.3	2	78
TOTAL	39-35	8	40	5.0	1	13	205	2,398	11.7	16	81
PUNT	RETUR	RNS									
Year	G		No.		Yard	s	Avg		TD		LP

20

Ω

**CAREER BESTS** 

2016 2

Receptions	
Receiving Yards	
Long Reception	
Touchdowns	2 (twice); last vs. Kentucky, 2016
Rushes	
Rushing Yards	
Long Rush	
Touchdowns	
Two-Point Receptions	1 vs. Florida State, 2017
Punt Returns	
Punt Return Yards	
Long Punt Return	




## BRIAN Robinson Jr.

**RUNNING BACK** Fr. • 6-1 • 218 • HS

Tuscaloosa, Ala./ Hillcrest

FOOTBALL

FRESHMAN (2017): Running back prospect out of Tuscaloosa ... a four-star recruit coming out of high school ... seen action in six games this season ... rushed 17 times for 115 yards with a touchdown in his time on the field ... also seen time as a blocker in the Tide's short-yardage situations. Vanderbilt: Saw his first career action, rushing five times for 51 yards and a touchdown ... his 10.2 ypc average for the game led all Tide rushers ... had a long rush of 17 yards for his lone score ... contributed to the Tide's 496 total yards rushing. Ole Miss: Entered for his second consecutive game ... carried the ball seven times for 34 yards with a long rush of 11. Texas A&M: Came off the bench late to protect in the victory formation as the Tide took a knee to run out the clock for the win in College Station. Arkansas: Rushed twice for seven yards with a long rush of five against the Razorbacks ... also provided blocks out of the backfield for the Tide rushers in the jumbo package. Tennessee: Rushed three times for 23 yards with a long of 13 ... saw time as a blocker out of the backfield as well. LSU: Saw time against the Tigers but did not record any stats.



### **CAREER BESTS**



FRESHMAN (2017): One of the top wideouts coming out high school ... a deep-ball threat in the talented Tide receiving corps ... also serves as one of the Tide's returners on both kickoffs and punts ... returned eight kickoffs for 155 yards while taking back eight punts totaling 46 yards ... added six receptions for 159 yards, five of six of which have gone for a touchdown ... leads the Tide with a 26.5 yards per catch average. Florida State: Came out on kickoff coverage to start the game while also seeing time at wideout ... returned one kick for 15 yards ... did not haul in a pass but was targeted throughout the night. Fresno State: Caught his first career pass, a 16-yard touchdown reception from Tua Tagovailoa ... did not return a kickoff on the afternoon but remained in his kick returner role. Colorado State: Returned two kickoffs for 42 yards on the night ... registered a career-long return of 22 yards on his first return of the game ... was targeted twice in the passing game but was unable to haul in a catch. Vanderbilt: Resumed his duties on kickoff return team while also entering late for punt returns ... made his first punt return of the season, going 16 yards and nearly busting it for a score. Ole Miss: Caught one pass, an eightyard strike from Tua Tagovailoa for a touchdown ... returned one kickoff for 22 yards ... added punt return to his duties following an injury to Trevon Diggs, totaling 21 yards on two punts with a long return of 16 yards. Texas A&M: Assumed the punt return duties in the absence of Trevon Diggs ... returned three punts for 10 yards with a long return of 12 ... had one reception for eight vards and a score, the Tide's third touchdown of the night ... also saw time on kickoff but did not record any returns. Arkansas: Caught his third touchdown reception in as many games, this one a career-long 20-yard reception from Jalen Hurts ... added two kickoff returns for 40 yards with a season-long return of 23 yards ... also returned two punts for a loss of one yard. Tennessee: Continued his hot streak with another touchdown reception ... caught a career-long 60-yard reception for a score from Tua Tagovailoa ... split three defenders and then burst out in front of the defense for the final 40 yards on the play ... also assumed his duties on kick return but did not record any stats. **LSU:** Recorded one catch for 47 yards while returning one kickoff for 18 yards against the Tigers ... secured the pass despite being tackled by the defensive back in the process.

	C	AR	EER	ST/	AT IS	STI	CS				
			Rushi	ng				Re	ceivin	9	
Year	G-S	Att.	Yds.	Avg.	TD	LP	Rec.	Yds.	Avg.	TD	LP
2017	8-0	0	0	0.0	0		6	159	26.5	5	60
KICKO	FF RE	<b>TURN</b>	S								
Year	G		No.		Yards	8	Avg.		TD		LP
2017	9		8		155		19.4		0		23
PUNT	RETU	RNS									
Year	G		No.		Yards	3	Avg.		TD		LP
2017	4		8		46		5.8		0		16

### **CAREER BESTS**

Receptions	
Receiving Yards	
Long Reception	
Touchdowns	1 (five times); last vs. Tennessee, 2017
Kickoff Returns	2 (three times); vs. Tennessee, 2017
Kickoff Return Yards	42 vs. Colorado State, 2017
Long Kickoff Return	
Punt Returns	
Long Punt Return	16 (twice); last vs. Ole Miss, 2017



JUNIOR (2017): Broke out at the tail end of his sophomore season, dominating in his final four contests before suffering a game-ending injury in the CFP National Championship Game ... first among the Tide running backs with 92 carries that have gone for 416 yards and seven scores ... a force in short-yardage situations, 30 of his rushes have gone for a first down or a touchdown ... tied for second on the team with 12 catches that have gone for 86 yards ... selected as a Second Team Preseason All-American by the Associated Press and Sporting News ... tabbed to the Doak Walker and Maxwell Award Preseason Watch Lists ... also named to the Walter Camp Player of the Year Preseason Watch List ... selected as one of the UA coaching staff's offensive players of the week for his play against Colorado State. Florida State: Rushed 15 times for 40 yards while also hauling in one reception for four yards against the Seminoles. Fresno State: Carried the ball six times for 36 yards with a long of nine ... added two receptions for 15 yards against the Bulldogs. Colorado State: Registered 66 yards and a score on a team-leading 12 carries to pace

PAGE 73

all running backs ... averaged 5.5 yards per carry with a season-long rush of 17 yards ... eight of his 12 carries went for a first down or a score ... added a team-high tying three receptions for 36 yards ... selected as an offensive player of the week by the UA coaches. Vanderbilt: Ranked second on the Tide in yards and carries, collecting 79 yards on 11 totes ... added a pair of scores to match his careerhigh mark ... six of his rushes going for a first down or a score with a long rush of 19 yards. Ole Miss: Carried six times for 18 yards with one touchdown ... collected the Tide's first touchdown of the day, scoring from six yards out. Texas A&M: Led Tide rushers with 15 carries that totaled 55 yards ... ranked second in receptions with three out of the backfield going for 21 yards ... had a long reception of 11 yards. Arkansas: Rushed seven times for 65 yards with a season-long run of 21 ... added one reception for eight yards ... three of his rushes went for first downs on the night. Tennessee: Matched his career-high mark for touchdowns with two scores against the Vols ... hurdled the defensive line for each of his touchdown rushes ... totaled 18 yards on nine carries for the afternoon. LSU: Led the Tide running backs with 11 carries for 39 yards and a score ... had a long rush of 11 yards while taking it into the end zone from nine yards out ... added one catch for no gain.

## CAREER STATISTICS

			Rushi		Re	ceivin	9					
Year	G-S	Att.	Yds.	Avg.	TD	LP	Rec.	Yds.	Avg.	TD	LP	
2015	7-0	18	104	5.8	1	24	0	0	0.0	0		
2016	13-2	125	812	6.5	11	85	4	22	5.5	0	9	
2017	9-0	92	416	4.5	7	21	12	86	7.2	0	13	
TOTAL	29-2	235	1.332	57	19	85	16	108	68	0	13	

### CAREER BESTS

 Rushes
 19 vs. Washington, 2016

 Rushing Yards
 180 vs. Washington, 2016

 Long Rush
 85 at Tennessee, 2016

 Touchdowns
 2 (five times); last vs. Tennessee, 2017

 Receptions
 3 (twice); last at Texas A&M, 2017

 Receiving Yards
 36 vs. Colorado State, 2017

 Long Reception
 13 vs. Colorado State, 2017



**SENIOR (2017):** One of the top punters in the nation ... also assumes the kickoff duties for the Crimson Tide this season ... holds the all-time UA record for career punting yards at UA with 10,113 ... ranks second on the Alabama career punting attempts list with 221 ... has only had one punt returned this season (2 yards) to rank second nationally in that category ... dropped 20 of his 32 boots inside the 20-yard line, good for third-best in the nation, with only two touchbacks ... forced 19 fair catches on his

punts for a 59.4 fair-catch percentage that is second in the nation ... also added the first made field goal of his career, a 48 yarder ... tabbed as a First Team Preseason All-American by Sports Illustrated while earning Second Team from five separate outlets ... added to the Ray Guy Award Preseason Watch List

... named the Ray Guy Punter of the Week and SEC Special Teams Player of the Week for his efforts against LSU ... selected as one of the special teams players of the week by the UA coaches for his play against Colorado State, Ole Miss, Arkansas and LSU. Florida State: Punted six times for 211 yards with a long of 53 ... was accurate with his boots, dropping three inside the 20-yard line while avoiding any touchbacks through the back of the end zone ... did not allow a return on any of his punts for the evening ... kicked off six times for 389 yards to average 64.8 yards per kick while forcing touchbacks on four of the kicks. Fresno State: Kicked off eight times for 505 yards for an average of 63.1 yards per kick with three touchbacks ... added three punts for 125 yards with a long of 49 yards ... all three of his punts landed inside the 20. Colorado State: Called on to punt only two times, totaling 100 yards with both boots resulting in a fair catch inside the 20 ... notched a season-long punt of 59 yards ... matched his season-high mark with eight kickoffs totaling 517 yards to average 64.6 yards per kick ... five of the eight kickoffs went for a touchback ... tabbed a special teams player of the week by the Tide coaches for his play against the Rams. Vanderbilt: Tallied a career-high 10 kickoffs for 645 total yards to average 64.5 ypk ... five of his 10 boots went for a touchback ... called on to punt only twice in the game for 64 yards ... dropped one of his two punts inside the 20. Ole Miss: Kicked off a career-high 11 times for 693 yards to average 63.0 yards per kick with five touchbacks ... made his first career field goal, connecting from 48 yards out ... forced to punt just twice, totaled 85 yards on the boots with a long of 55 yards ... selected as a special teams player of the week by the UA coaches. Texas A&M: Punted four times for 146 yards to average 36.5 yards per kick with a long of 46 ... forced one fair catch and dropped one punt inside the 20-yard line ... added seven kickoffs for 436 yards, an average of 62.3 ypk, with three touchbacks ... attempted a 50-yard field goal that went just wide. **Arkansas:** Called on to punt three times, totaling 131 yards for an average of 43.7 yards per punt ... forced a fair catch on all three punts while dropping two of them inside the 20yard marker ... booted a long punt of 55 yards ... totaled eight kickoffs for 511 yards, an average of 63.9 yards per kick ... half of his kickoffs went for a fair catch. Tennessee: Kicked off eight times for 511 yards to average 63.9 yards per boot with four touchbacks ... asked to punt only two times, totaling 84 yards with a long of 50 ... forced a fair catch on each punt with one landing inside the Volunteer 20-yard line. LSU: Selected as the Ray Guy Award Punter of the Week and the SEC Special Teams Player of the Week for his play against the Tigers ... also earned special teams player of the week recognition from the UA coaches ... punted eight times for 413 yards to average 51.6 yards per boot ... had a career-high tying five punts of 50-plus yards with a game-high 58-yard boot to highlight his night ... six of his eight kicks landed the Tigers inside the 20 and forced five fair catches in addition to two downed punts by the Tide special teams ... only one punt was returned by LSU for a gain of two yards ... added five kickoffs for 316 yards (63.2 ypk) with three touchbacks.

	CAREER STATISTICS												
PUNT Year	S G-S	No.	Yds.	Avg.	Lng.	ln 20	50+	Blk.	Ret. Yds.	Net Yds.	Avg.		
2014	13-13	55	2,640	48.0	73	31	23	0	83	2,557	46.4		
2015	15-15	70	3,094	44.2	59	25	21	1	279	2,815	40.2		
2016	15-15	64	3,020	47.2	66	25	29	1	213	2,807	43.9		
2017	9-9	32	1,359	42.5	59	20	10	0	2	1,357	42.3		
TOTAL	52-52	221	10,113	45.8	73	101	83	2	577	9,041	43.1		
WOWO													

KICKOFF	S				
Year	No.	Yards	Avg.	TB	OB
2014	24	1,501	62.5	8	1
2015	1	57	57.0	0	1
2016	9	561	62.3	4	0
2017	71	4,523	63.7	36	0
TOTAL	105	6,642	63.3	48	2

Extra	Points	Field (	Goals				
Year	G-S	XP-A	Pct.	FG-A	Pct.	Long	Pts.
2014	1-0	1-1	100.0	0-0	0.0		1
2015	1-0	1-1	100.0	0-1	0.0		1
2016	0-0	0-0	0.0	0-0	0.0		0
2017	2-0	0-0	0.0	1-3	0.0		0
TOTAL	4-0	2-2	100.0	1-4	0.0		5

### FIELD GOAL BREAKDOWN

FIELD GU	JAL DREARD				
Year	1-19	20-29	30-39	40-49	50+
2015	0-0	0-0	0-1	0-0	0-0
2017	0-0	0-0	0-0	1-1	0-2
TOTAL	0-0	0-0	0-1	1-1	0-2

CAREER BESTS	
Punts	
Punt Yards	458 vs. Clemson, 2016
Long Punt	
	55.5 (two punts) vs. Auburn, 2014
Inside 20	7 at Arkansas, 2014
50+ Yards	5 (three times); last vs. LSU, 2017
Kickoff Yards	
Kickoff Average 65.0 (three tin	mes); last vs. Mississippi State, 2016



**SENIOR (2017):** Adds size and speed to the UA wide receiver corps ... totaled 10 catches for 155 yards in his senior season. **Florida State:** Played against the Seminoles in the season opener but did not record any stats. **Fresno State:** Ranked second among the Tide wideouts with three catches for 28 yards ... had a long reception of 18 yards, which he hauled in on a crossing route on the first play of the game. **Colorado State:** Snagged one pass for a gain of seven yards against the Rams. **Vanderbilt:** Made one catch for a gain of 11 yards and a first down against the Commodores ... was one of 10 Tide receivers to register a catch on the afternoon



in Nashville. **Ole Miss:** Caught one pass for a career-long 60-yard reception ... set the Tide in good field position for an eventual three-yard touchdown strike from Jalen Hurts to Hale Hentges. **Texas A&M:** Did not register a catch but was targeted three times on the night. **Arkansas:** Targeted often against the Razorbacks, finishing with two catches for 20 yards ... had a long reception of 14 yards, securing a first down for the Tide. **Tennessee:** Made a highlight-reel catch on the sideline, toe-tapping each foot for the 14-yard completion and Alabama first down. **LSU:** Caught one pass for 15 yards against the Tigers.

### **CAREER STATISTICS**

			Rushi	Receiving							
Year	G-S	Att.	Yds.	Avg.	TD	LP	Rec.	Yds.	Avg.	TD	LP
2014	12-0	0	0	0.0	0		7	62	8.9	1	22
2015	13-0	0	0	0.0	0		6	46	7.7	0	16
2016	14-2	0	0	0.0	0		14	152	10.9	0	31
2017	9-6	0	0	0.0	0		10	155	15.5	0	60
TOTAL	48-8	0	0	0.0	0		37	415	11.2	1	60

### **CAREER BESTS**

 Receptions
 4 (twice); last vs. Chattanooga, 2016

 Receiving Yards
 54 vs. Kent State, 2016

 Long Reception
 60 vs. Ole Miss, 2017

 Touchdowns
 1 vs. Western Carolina, 2014



FRESHMAN (2017): Shifty and elusive wideout who comes to Alabama as one of the top wide receivers in the state of Louisiana ... played in every game this season, recording four catches for 79 yards and one touchdown. Florida State: Entered the game at wide receiver but did not record any stats in his first career game. Fresno State: Did not have a catch against the Bulldogs. Colorado State: Made the first catch of his career for 24 yards. Vanderbilt: Hauled in his first career touchdown reception on a 27-yard strike from Tua Tagovailoa ... was one of 10 Tide receivers to register a catch on the afternoon in Nashville. Ole Miss: Saw time against the Rebels but did not record any stats. **Texas A&M:** Played against the Aggies but did not record a catch. Arkansas: Caught one pass going for 16 yards against the Razorbacks. Tennessee: Saw time in the rivalry game with the Volunteers but did not record a catch. LSU: Made one catch for 12 yards across his four targets on the night.

# CAREER STATISTICS Rushing Receiving Year G-S Att. Yds. Avg. TD LP Rec. Yds. Avg. TD LP 2017 9-0 0 0 0 0 4 79 19.8 1 27

FOOTBALL

### **CAREER BESTS**

 Receptions
 1 (four times); last vs. LSU, 2017

 Receiving Yards
 27 at Vanderbilt, 2017

 Long Reception
 27 at Vanderbilt, 2017

 Touchdowns
 1 at Vanderbilt, 2017



SOPHOMORE (2017): Athletic tight end who has the ability to move around the field ... can play H-back as well as tight end ... totaled 11 catches for 111 yards and two touchdowns in nine games of action (two starts) this season ... selected as one of the UA coaching staff's offensive players of the week for his play against LSU. Florida State: Provided some bruising blocks in his first career start ... opened holes for the Alabama backs to accumulate 173 yards on the ground. Fresno State: Came off the bench to catch the first two passes of his career for seven total yards ... also provided blocks from his H-back spot to help Alabama collect 305 yards rushing on the ground. Colorado State: Did not record a catch but filled a significant hole after the loss of Miller Forristall ... helped the Tide notch 239 yards rushing. Vanderbilt: Matched his career high for catches with two on the afternoon ... set a new career mark for receiving yards with 14 total, including a career-long reception of 11 yards ... also helped block for the Tide's 496 yards rushing against the Commodores. Ole Miss: Caught one pass for four yards in the start against the Rebels. Texas A&M: Made the start against the Aggies, hauling in one catch for a gain of a yard. Arkansas: Saw time against the Razorbacks but did not record any stats. Tennessee: Set career-high marks in every category ... hauled in three passes for 60 yards and a touchdown against the Volunteers ... had a long reception of 34 yards to go with a 12-yard catch and a 14 yarder for his touchdown reception ... caught the pass from Jalen Hurts across the middle for the score. LSU: Totaled two catches for 25 yards with a touchdown against the Tigers ... recorded the game's first score, finding a hole in the zone and securing the pass from four vards out to put the Tide on the board first.

### **CAREER STATISTICS**

			Rushi		Re	Receiving					
Year	G-S	Att.	Yds.	Avg.	TD	LP	Rec.	Yds.	Avg.	TD	LP
2016	9-0	0	0	0.0	0		0	0	0.0	0	
2017	9-2	0	0	0.0	0		11	111	10.1	2	34
TOTAL	18-2	0	0	0.0	0		11	111	10.1	2	34

### **CAREER BESTS**

Receptions	.3 vs. Tennessee, 2017
Receiving Yards	60 vs. Tennessee, 2017
Long Reception	34 vs. Tennessee, 2017
Touchdowns 1 (tv	vice); last vs. LSU, 2017



**FRESHMAN** (2017): Alabama's backup quarterback ... the top-rated dual-threat signalcaller in the latest recruiting cycle ... arrived on campus in the spring of 2017 to get a head start on the Alabama offense ... completing 66.7 percent of his passes (28-of-42) with five touchdowns and one interception ... totaled 385 yards through the air ... added 12 rushes for 95 yards and two touchdowns to his season totals ...first among freshman quarterbacks in the SEC in passing efficiency (178.2) in limited action. Fresno State: Made his first career appearance with the Tide ... finished 6-of-9 for 64 vards and a touchdown with a long play of 24 ... scoring play came on a 16-yard pass to Henry Ruggs III ... added three rushes but did not accumulate any yards despite a long run of eight. Colorado State: Entered off the bench once the Tide had built a lead ... completed 1-of-4 passes for no gain. **Vanderbilt:** Played almost the entire second half against the Commodores to set career-high marks in nearly every offensive category ... finished his day 8-of-10 for 103 yards and two scores ... had a long pass of 34 yards on a catch-and-run to Jerry Jeudy ... second touchdown pass was for 27 yards after he avoided the blitz to throw a dart under pressure to a wide-open DeVonta Smith ... also ran once for a career-long 22 yard rush. Ole Miss: Finished 3-of-5 passing for 51 yards and a touchdown with a long play of 22 yards ... connected with Henry Ruggs III for an eight-yard touchdown ... rushed four times for 37 vards with his first career rushing touchdown, coming from two yards away. Texas A&M: Held for JK Scott's 50-yard field goal attempt in his only action of the evening. Arkansas: Entered the game near the beginning of the second half as the Tide built a significant lead early ... finished 1-of-2 passing for 33 yards. Tennessee: Completed 75 percent of his passes, going 9-of-12 for 134 yards and a touchdown ... rushed four times for 36 yards and a score on the ground ... connected with Henry Ruggs III for a 60-yard touchdown strike, the longest of both players' young careers ... rushed into the end zone from 23 yards out for his longest carry to date.

PAGE 75

### **CAREER STATISTICS**

	<u> </u>	ANLLN	317	110							
				Rushing							
Year	G-S	Com-Att-Int	Pct.	Ÿds.	TD	LP	No.	Yds.	Avg.	TD	LP
2017	7-0	28-42-1	66.7	385	5	60	12	95	7.9	1	23
	0	AREER	BES	STS							
Comr	letior	ıs					q	vs T	ennes	See	2017
		rds									
Long	Pass						60	vs. T	ennes	see,	2017
Toucl	ndowi	ns (Passing)	)					2 at V	/andei	rbilt,	2017
Rush	es				.4(	wice	e); last	vs. T	ennes	see,	2017
Rush	es Yar	ds					3	37 vs.	Ole N	/liss,	2017
Toucl	ndowi	ns (Rushing)	)		. 1 (1	wice	e): last	vs. T	ennes	see,	2017



**FRESHMAN** (2017): Brings size and speed to the tight end position as a freshman ... a highly rated player coming out of high school a season ago ... fills a role on the Tide offense after the loss of Miller Forristall for the season. **Vanderbilt:** Made his first appearance in a Crimson Tide jersey, catching one pass for a gain of nine yards ... saw significant playing time in the second half with the second-team offense. **Ole Miss:** Played against the Rebels but did not record any stats. **Arkansas:** Saw time in the matchup with the Razorbacks but did not record any stats. **Tennessee:** Worked significant minutes at tight end but did not have any catches.

CAREER STATISTICS											
			Rushi	Receiving							
Year	G-S	Att.	Yds.	Avg.	TD	LP	Rec.	Yds.	Avg.	TD	LP
2017	4-0	0	0	0.0	0		1	9	9.0	0	9

CAREER BESTS	
--------------	--

Receptions	1 at Vanderbilt, 2017
Receiving Yards	9 at Vanderbilt, 2017
Long Reception	9 at Vanderbilt, 2017



## DEIONTE THOMPSON

**DEFENSIVE BACK** R-So. • 6-2 • 194 • 1L

Orange, Texas/ West Orange-Stark

SOPHOMORE (2017): Talented defensive back who has worked his way into the rotation on defense while maintaining a prominent role on special teams ... played in every game this season and has recorded 12 tackles ... named one of the UA coaching staff's special teams players of the week for his performance against Tennessee. Florida State: Saw time in the secondary and on special teams against the Seminoles but did not record any stats. Fresno State: Totaled two tackles with one on kickoff coverage and the other from his spot in the secondary. Colorado State: Collected a career-high three stops against the Rams ... saw significant time in the secondary while remaining on special teams. Vanderbilt: Played in both the secondary and on special teams but did not record any stats. Ole Miss: Saw action on defense and special teams but finished without any stats. **Texas A&M:** Made one tackle on special teams, bringing down the dangerous Christian Kirk after a return of 20 yards. Arkansas: Matched his careerhigh mark for tackles with three stops against the Razorbacks ... saw significant minutes on defense while continuing his role on special teams. **Tennessee:** Totaled a career-high tying three total tackles for the second consecutive week ... made two stops from his defensive back spot and added one tackle on special teams ... his stop on kickoff coverage earned him special teams player of the week recognition from the Alabama coaches. LSU: Saw time against the Tigers but did not record any stats

	CAREER STATISTICS											
		Т	ackle	S				Fum	bles			
Year	G-S	TT	UT	AT	TFL	QBH	Sacks	FF	FR	PBU	INT	
2016	14-0	9	4	5	0-0	0	0-0	0	0-0	0	0-0	
2017	9-0	12	9	3	0-0	0	0-0	0	0-0	0	0-0	
TOTAL	23-0	21	13	8	0-0	0	0-0	0	0-0	0	0-0	

### **CAREER BESTS**



**SENIOR (2017):** A former walk-on who earned a scholarship in the fall of last season ... worked his way into a significant role in the secondary last season and carried that experience over into 2017 ... totaled 29 tackles, including 4.5 tackles for loss (-22 yards) and two sacks (-18 yards) ... tied for the team lead in interceptions with three, one of which he returned for a touchdown ... also paces the Tide in pass breakups with 10 ... leads the SEC in passes defensed with 13 while tying for second in the league in interceptions ... ranks ninth nationally in passes defended and ties for 32nd in total interceptions

a... selected as a semifinalist for the Jim Thorpe Award, joining teammate Minkah Fitzpatrick on the list ... chosen as a Midseason First Team All-American by the Associated Press and a Midseason All-American by Sports Illustrated and TheAthletic. com ... selected as the SEC Co-Defensive Player of the Week for his two-interception game against Ole Miss and his career day against Tennessee ... named one of the UA coaching staff's defensive players of the week for his performances against Florida State, Colorado State, Ole Miss, at Texas A&M and Tennessee. **Florida State:** Earned defensive player of the week recognition from the Tide coaching staff for his standout play at corner

... entered in a relief role but remained in the game, finishing with two tackles, a pass breakup and his first career interception ... totaled half a tackle for a loss (-1 yard). **Fresno State:** Made his first career start at corner ... finished with one tackle against the Bulldogs. **Colorado State:** Started at corner, finishing with a career-high five tackles against the Rams ... added four pass breakups, also a careerhigh mark ... his standout efforts in the starting effort earned him defensive player of the week honors from the Tide coaches. **Vanderbilt:** Made one tackle while breaking up a pass in the starting effort ... helped limit the Commodores to only 38 yards passing and 78 total yards of offense. **Ole Miss:** Selected as the SEC Defensive Player of the Week following his game against the Rebels

... picked off two Shea Patterson passes, returning the two passes for 66 combined yards ... took back his first interception for a pick-six from 35 yards away, the Tide's first defensive touchdown of the season ... tabbed a defensive player of the week by the Alabama coaches for his efforts. **Texas A&M:** Matched his career high for tackles with five against the Aggies ... recorded one tackle for loss (-2 yards)

... earned defensive player of the week honors from the Alabama coaches for his standout play against a dangerous A&M passing game. **Arkansas:** Broke up three passes while making three tackles on the night ... helped limit the Razorbacks' offense to only





200 yards passing and a completion percentage of just 54.8 percent. **Tennessee:** Earned SEC Co-Defensive Player of the Week accolades for his play against the Volunteers ... also tabbed a defensive player of the week by the Alabama coaches after the rivalry pairing with UT ... made a career-high six tackles, including three for a loss (-19 yards) ... added the first two sacks of his career (-18 yards) and pressured the quarterback once ... leader of a Tide defensive effort that saw the Vol offense muster just 108 total yards. **LSU:** Matched his career high for tackles with six stops against the Tigers ... also broke up one pass, his team-leading 10th of the season ... played a key role in coverage, allowing the Tide defensive front to record a season-high six sacks.

	CAREER STATISTICS											
		T	ackle	s				Fum	bles			
Year	G-S	TT	UT	AT	TFL	QBH	Sacks	FF	FR	PBU	INT	
2016	11-0	11	7	4	0-0	1	0-0	0	0-0	2	0-0	
2017	9-8	29	15	14	4.5-22	1	2-18	0	0-0	10	3-66	
TOTAL	20-8	40	22	18	4.5-22	2	0-0	0	0-0	12	3-66	

CAREER BESTS	3
Tackles	
Tackles for Loss	3 vs. Tennessee, 2017
Yards Lost	
Sacks	
Yards Lost	
Interceptions	
Touchdowns (INT Returns)	1 vs. Ole Miss, 2017
Quarterback Hurries	1 (twice); last vs. Tennessee, 2017



**SOPHOMORE** (2017): Secured the starting right tackle spot as a freshman before moving to the left side in his sophomore campaign ... started all 24 games during his tenure in Tuscaloosa ... regarded as one of the top offensive linemen in the conference and nationally ... selected as a second team preseason All-American by four outlets ... received midseason All-America honors from USA Today and the Associated Press ... and named to the Outland Trophy Preseason Watch List ... has 20 knockdown blocks on the season and an average grade of 86.6 percent ... surrendered just half of a sack and four pressures in 574 offensive snaps while committing just two mental errors and only missing six assignments (98.3 percent success rate) ... anchors the left side of an offensive line anchors an offensive line that ranks ninth nationally in rushing with 278.4 yards per game the Alabama offense is also ranked first in the SEC and ninth nationally in scoring offense (40.9

FOOTBALL

ppg) and second in the SEC and 17th nationally in total offense (477.4 ypg) ... named an offensive player of the week by the Alabama coaches after his performance against Ole Miss and Arkansas ... also earned SEC Offensive Lineman of the Week for his play against the Razorbacks ... blocked for 16 100-yard rushers in his career, including six this season ... also helped Alabama rush for more than 300 yards in a game four times in seven games this season and six in his career. Florida State: Helped open holes for 173 rushing yards in a 24-7 win over No. 3 Florida State at Mercedes-Benz Stadium in Atlanta ... graded out at 83 percent on 63 snaps. Fresno State: Graded out at 90 percent in the win over the Bulldogs with two knockdown blocks ... did not allow a sack or a hurry and did not commit a penalty ... cleared a path for 305 rushing yards in the win, including a career-best 154 yards for quarterback Jalen Hurts. Colorado State: Tied for the team lead with four knockdown blocks ... graded out at 85 percent ... did not allow a sack or a hurry and did not commit a penalty ... helped open holes for 239 rushing yards and 487 total yards, including a second straight 100-yard rushing game from Jalen Hurts. Vanderbilt: Cleared a path on the left side of the offensive line for a Saban-era high 496 rushing yards and 677 total yards ... graded out at 91 percent with four knockdown blocks ... did not allow a sack. Ole Miss: Earned offensive player of the week honors from the UA coaches in a 66-3 win over the Rebels ... graded out at a team-high 87 percent with three knockdown blocks ... helped open holes for 365 rushing yards at 7.2 yards per carry ... did not allow a sack and provided time for 248 passing yards and 613 total yards ... the Tide had six runners gain at least 30 yards, led by Jalen Hurts (101). Texas A&M: Helped the Crimson Tide rush for 232 yards ... played all 69 snaps on offense ... opened holes for Damien Harris to rush for 124 yards on just 14 attempts. Arkansas: Earned SEC Offensive Lineman of the Week honors for his play against the Razorbacks ... graded out at a team-high 92 percent with four knockdown blocks ... cleared a path for 308 rushing yards and 496 yards of total offense ... did not allow a sack or a pressure in the passing game ... blocked for his sixth 100-yard rushing game this season. Tennessee: Blocked for 604 yards of total offense in a 45-7 victory over the Volunteers ... graded out at 87 percent with a knockdown block ... did not allow a sack or a pressure ... opened holes in the rushing game for 272 yards and four touchdowns. LSU: Graded out at 80 percent in a 24-10 win over the No. 19 Tigers ... opened holes for two rushing touchdowns and had a knockdown block.



FRESHMAN (2017): Powerful defensive lineman who waited his turn a season ago, redshirting as a freshman ... building a role along the Tide's vaunted defensive front while also working on offense in the jumbo package near the goal line ... has played in every game this season, recording his first career tackle against Florida State in the opener ... totaled nine tackles on the season, five of which have gone for a loss (-17 yards) ... added two sacks (-10 yards) and a quarterback hurry. Ole Miss: Made an impact along the defensive front following the loss of Da'Shawn Hand ... collected two tackles for loss (-5 yards) and one guarterback hurry - both career-high marks. Texas A&M: Saw significant playing time once again, making an impact along the defensive front ... recorded his first career sack (-4 yards), his lone tackle of the night. LSU: Set a career-high for tackles with five against the Tigers, including two tackles for loss (-8 yards) ... added to the Tide's season-high six sacks with one quarterback stop (-6 yards).

			ackle			Fumbles							
Year	G-S	TT	UT	AT	TFL	QBH	<b>Sacks</b> 2-10	FF	FR				
2017	9-0	9	7	2	5-17	1	2-10	0	0-0	0	0-0		
	C	AR	EEF	R B	EST	S							
							2 (tw						
							1 (tw						
Quar	terbac	k Hu	rries	• • • •	• • • • • •	• • • • • •	• • • • • • • •	1\	rs. Ole	e Miss	, 201		
	E		-				JEC						
	YF	2	8	1			VIL						
	1.	2	(8) ~~~~~~~~~~~~~~~~~~~~~~~~~~~~~~~~~~~~			V		LS	J	R.	N		
		AND A	(8).			V OFFI	VIL	LS /E I	J .ini	R. Ema			
			Carlo A			OFFI Fr.	VIL ENSIN • 6-5	LS /E I • 3	<b>J</b> .INI 314	<b>R</b> . ЕМА • Н			
						OFFI Fr.	VIL ENSIV • 6-5 Lexing	LS /El • ;	<b>J</b> <b>J</b> 314 n, K	<b>R</b> . ЕМА • Н			
7	24 24			A		OFFI Fr.	VIL ENSIV • 6-5 Lexing	LS /E I • 3	<b>J</b> <b>J</b> 314 n, K	<b>R</b> . ЕМА • Н			

in the second quarter of the Crimson Tide's home opener at right tackle ... made his first career start at right tackle in the Ole Miss game ... has seen action in eight games this season. **Fresno State:** Came off the bench at right tackle ... played on 22

PAGE 77

snaps and recorded two knockdown blocks while grading out at 85 percent ... did not allow a sack or a hurry and did not commit a penalty. Colorado State: Came off the bench to earn eight snaps with the first unit ... had two knockdown blocks. Vanderbilt: Played 18 snaps of offense with a grade of 87 percent and two knockdown blocks. Ole Miss: Made his first career start at RT as the Tide opened the game with a formation that included six offensive linemen ... played 23 total snaps and helped Alabama accumulate 365 rushing yards and 613 total yards against the Rebels. Texas A&M: Played two snaps on the offensive line in shortvardage situations. Arkansas: Came off the bench to play nine snaps on offense with one knockdown block. Tennessee: Earned 11 snaps against the Volunteers ... including two as an extra offensive lineman in goal-line situations. LSU: Came off the bench for one snap against the Tigers.



## MACK WILSON

So. • 6-2 • 236 • 1L Montgomery, Ala./ Carver

SOPHOMORE (2017): Earned his way onto the field as a freshman as one of the top athletes in the linebacking corps ... suffered a foot injury against LSU that will limit him going forward ... totaled 21 tackles on the season with at least one stop in his first eight games of action ... added half a tackle for loss (-1 yard), three quarterback hurries and one pass breakup ... tied for the team lead and second in the SEC with three interceptions ... named one of the UA coaching staff's special teams players of the week for his efforts against Fresno State and Ole Miss. Florida State: Saw significant minutes at linebacker while also playing on special teams ... finished with a career-high three tackles against the Seminoles. Fresno State: Registered a career-high four tackles against the Bulldogs ... his efforts earned him special teams player of the week recognition from the Alabama coaching staff. Colorado State: Matched his career high with a four-tackle effort against the Rams ... added half a tackle for a loss (-1 yard), the first of his career. Vanderbilt: Tied for second on the team in tackles with three against the Commodores ... added his first guarterback hurry and pass breakup of the season ... played a key role in limiting the VU offense to only three first downs and just 78 vards of total offense. Ole Miss: Earned special teams player of the week honors from the UA coaches for his efforts against the Rebels ... totaled two tackles with one coming on special teams and the other from his linebacker spot. Texas A&M: Collected one tackle on the night in College Station. Arkansas: Picked off his second pass of the season while adding three tackles and a quarterback hurry to his totals ... jumped a route early in the third guarter to intercept the pass which would lead to an Alabama made field goal. **Tennessee:** Collected his third interception of the season and his second in as many games, returning the pick 21 yards ... added one tackle and a quarterback hurry against the Volunteers. LSU: His night was cut short following a foot injury ... did not record any stats during his playing time.

CAREER STATISTICS											
		Т	ackle	Fumbles							
Year	G-S	TT	UT	AT	TFL	QBH	Sacks	FF	FR	PBU	INT
2016	15-0	8	5	3	0-0	1	0-0	0	1-0	0	0-0
2017	9-0	21	9	12	0.5-1	3	0-0	0	0-0	1	3-21
TOTAL	24-0	29	14	15	0.5-1	4	0-0	0	1-0	1	3-21
Rushing Year G-S Att. Yds. Avg. TD						LP	Rec.	Ro Yds.	eceiv Avg	I. TD	LP
2016	8-0	0	0	0.0	0		1	1	1.0	1	1

### **CAREER BESTS**

Tackles	4 (twice); last vs. Colorado State, 2017
Tackles for Loss	0.5 vs. Colorado State, 2017
Yards Lost	1 vs. Colorado State, 2017
Quarterback Hurries	1 (four times); last vs. Tennessee, 2017
Pass Breakups	1 at Vanderbilt, 2017
Interceptions	1 (three times); last vs. Tennessee, 2017
Return Yards	
Fumble Recoveries	1 at Arkansas, 2016
Receptions	
Receiving Yards	
Long Reception	1 vs. Kent State, 2016
Touchdowns	1 vs. Kent State, 2016



**SOPHOMORE** (2017): Earned the starting right tackle spot with a strong spring and fall camp ... solidifies the right side of an offensive line anchors an offensive line that ranks ninth nationally in rushing with 278.4 yards per game ... the Alabama offense is also ranked first in the SEC and ninth nationally in scoring offense (40.9 ppg) and second in the SEC and 17th nationally in total offense (477.4 ypg) ... named the SEC Offensive Lineman of the Week and UA coaches offensive player of the week for his efforts against Fresno State. Florida State: Helped open holes for 173 rushing yards in a 24-7 win over No. 3 Florida State at Mercedes-Benz Stadium in Atlanta. Fresno State: Graded out at 90 percent in the win over the Bulldogs with three knockdown blocks ... did not allow a sack or a hurry and did not commit a penalty ... cleared a path for 305 rushing yards in the win, including a career-best 154 yards for quarterback Jalen Hurts

... earned SEC Offensive Lineman of the Week and offensive player of the week recognition from the Tide coaching staff for his play against the Bulldogs. Colorado State: Tied for the team lead with four knockdown blocks ... did not allow a sack or a hurry and did not commit a penalty ... helped open holes for 239 rushing yards and 487 total yards, including a second straight 100-yard rushing game from Jalen Hurts. Vanderbilt: Cleared a path on the right side of the offensive line for a Saban-era high 496 rushing yards and 677 total yards ... graded out at 93 percent with five knockdown blocks ... did not allow a sack. Ole Miss: Started and played 51 snaps in a 66-3 win over the Rebels ... graded out at 85 percent with two knockdown blocks ... helped open holes for 365 rushing yards at 7.2 yards per carry ... did not allow a sack and provided time for 248 passing yards and 613 total yards ... the Tide had six runners gain at least 30 yards, led by Jalen Hurts (101). Texas A&M: Helped the Crimson Tide rush for 232 yards ... played all 69 snaps on offense ... opened holes for Damien Harris to rush for 124 yards on just 14 attempts. Arkansas: Helped clear a path for 308 rushing yards and 496 yards of total offense ... did not allow a sack in the passing game and added two knockdown blocks ... graded out at 86 percent ... blocked for his sixth 100-yard rushing game this season. Tennessee: Blocked for 604 yards of total offense in a 45-7 victory over the Volunteers ... had one knockdown block ... did not allow a sack or a pressure ... opened holes in the rushing game for 272 yards and four touchdowns. LSU: Started at right tackle in a 24-10 win over the No. 19 Tigers ... opened holes for two rushing touchdowns and had a knockdown block.



FRESHMAN (2017): Athletic defender who is producing on special teams ... all 10 of his tackles have come on kickoff coverage, a total that ties for the team ... selected as one the UA coaching staff's special teams players of the week for his efforts at Vanderbilt and Texas A&M and against Arkansas. Florida State: Made his first career tackle on a huge hit on kickoff coverage ... blew up the FSU returner after a return of only 10 yards. Fresno State: Saw time against the Bulldogs but did not record any stats. Colorado State: Made his second stop of the season on kickoff coverage, halting the Rams' returner after a 22-yard return. Vanderbilt: Totaled a career-high two tackles against the Commodores ... both stops came on special teams to earn him player of the week honors from the Alabama coaches. Ole Miss: Notched a seasonhigh four tackles against the Rebels ... made all four stops on special teams to help limit the Rebel return game to 84 yards on 11 total kickoffs, six of which were returned. Texas A&M: Totaled one tackle on the night, stopping the Aggie returner after a 12-yard gain on the Tide's kickoff following a blocked punt ... earned special teams player





of the week honors from the UA coaches for his efforts in College Station. **Arkansas:** Selected as a special teams player of the week by the Crimson Tide coaches for his play against the Razorbacks ... recorded one tackle on kickoff coverage, blowing up the Hogs' returner on his first return of the night to set the tone for the game early. **Tennessee:** Did not record a tackle for just the second game of his freshman campaign. **LSU:** Saw significant minutes in the Tide secondary following an injury to Minkah Fitzpatrick ... did not record any stats on the night with the Tigers.

CAREER STATISTICS											
Tackles Fumbles											
Year	G-S	Π	UT	AT	TFL	QBH	Sacks	FF	FR	PBU	INT
2017	9-0	10	4	6	0-0	0	0-0	0	0-0	0	0-0
	C	AR	EEF	R B	ESTS	5					

