



#### **NATIONAL CHAMPIONS** 1958 • 2003 • 2007 SEC CHAMPIONS 1935 • 1936 • 1958 • 1961 1970 • 1986 • 1988 • 2001 • 2003 • 2007 • 2011



2-0. 0-0 SEC

23-29

1-2 73-34-3

2-0

#11 Coaches/ #12 AP

Mississippi State SEPTEMBER 16, 2017

2017 SCHEDULE

Davis Wade Stadium (61,337) Starkville, Miss. 6 p.m. CT • ESPN

## **BREAKDOWN**

#### LSU

Record Ranking Last Game

Head Coach Career Record vs MSU LSU vs. Miss. State

## **Mississippi State**

Record Ranking Last Game

Head Coach Career Record vs. LSU MSU Record

Sept. 9 vs. Louisiana Tech Won, 57-21 Dan Mullen 63-42, 9th Season 1-7 Same

## **COACH** LOCATIONS

#### **On The Field**

Ed Orgeron, Head Coach Dave Aranda, Defensive Coordinator Jeff Grimes, Offensive Line Pete Jenkins, Defensive Line Mickey Joseph, Wide Receivers Dennis Johnson, Inside Linebackers Corey Raymond, Defensive Backs Tommie Robinson, Running Backs

#### **In The Press Box**

Matt Canada, Offensive Coordinator

## **ON THE AIR**



Chris Blair, Play-By-Play Doug Moreau, Analyst RTS & RADIO))) Gordy Rush, Reporter



Joe Tessitore, Play-By-Play Todd Blackledge, Analyst Holy Rowe, Reporter

#### **LSU MEDIA CENTRAL**

Media can access the current media guide, updated statistics and game notes all in one location at www. LSUsports.net/media



DATE	OPPONENT	TIME (CT)	SERIES RECORD
Sept. 2	vs. BYU (ESPN)	W, 27-0	LSU Leads 1-0
Sept. 9	Chattanooga (SEC Network)	W,45-10	LSU leads 2-0
Sept. 16	at Mississippi State * (ESPN)	6 p.m.	LSU leads 73-34-3
Sept. 23	Syracuse	TBA	LSU leads 2-1
Sept. 30	Troy (HC)	TBA	LSU leads 2-0
Oct. 7	at Florida *	TBA	Florida leads 32-28-3
Oct. 14	Auburn (GG)	TBA	LSU leads 28-22-1
Oct. 21	at Ole Miss *	TBA	LSU leads 59-41-4
Nov. 4	at Alabama *	TBA	Alabama leads 51-25-5
Nov. 11	Arkansas * (LSU Salutes)	TBA	LSU leads 38-22-2
Nov. 18	at Tennessee *	TBA	Tennessee leads 20-9-3
Nov. 25	Texas A&M * (Senior Tribute)	TBA	LSU leads 32-20-3
Dec. 2	SEC Championship (CBS)	3 p.m.	LSU 4-1 record in Title Game

\* - Denotes SEC Games | All dates & times are Central and Subject to Change

## **NEXT UP**

- ▶ With a 2-0 record, LSU travels to take on Mississippi State in its first Southeastern Conference game of the year at 6 p.m. CT Saturday. The game will be televised on ESPN.
- ▶ The Tigers are coming off of a 45-10 victory over Chattanooga on Saturday night in Tiger Stadium.
- ▶ With the win, LSU extended its streak of nonconference victories at home to 48. LSU has not lost at home since 2000. It also marked the 90th win a home opener inside Tiger Stadium.
- ▶ The LSU offense combined to rush for 222 yards. It marked the 12th-straight game in which an LSU player has rushed for more than 100 yards against a non-conference opponent.
- ▶ LSU's offense totaled 454 yards with 10 Tigers combining to rush for 222 yards.
- LSU's defense limited the Mocs to 242 total yards and with 68 coming on the ground.

- ▶ RB Derrius Guice totaled 102 yards on the ground with two touchdowns on 15 carries. Guice became the 16th player in school history to surpass 2,000 career rushing yards.
- > QB Danny Etling was 8-for-14 for 227 yard and one touchdown. Etling completed five passes of 20 or more yards, including a long of 48 yards.
- WR DJ Chark had three catches for a careerhigh 103 yards. Chark surpassed the 100-yard mark for the first time in his career. The senior also returned his first punt for a touchdown in just his fifth career return.
- > LB Devin White led the Tigers in tackles for a second-straight week after totaling nine against Chattanooga. LB Donnie Alexander finished second with eight tackles to tie his career high.
- > Freshmen Andraez "Greedy" Williams and Kary Vincent Jr. each ended the night with an interception. Williams was the second of the season and it was the first of Vincent's career.

## **BY THE NUMBERS**



Number of attempts needed by Derrius Guice to reach 2,000 career rushing yards. The fewest by any player in school history.



The number of true freshman who have played so far this (10 offense, 10 defense). The 20 true freshmen are the most in the nation



The number of times since 1937 LSU has gone through the first two games of a season without a turnover. LSU is one of 11 teams in the nation in 2017 without a turnover.

## @LSUfootball

# **Mississippi State Week**

WEDNESDAY

SEC Teleconference

10 a.m. Orgeron on call

4:30 p.m. - McClendon

Practice Facility (Open to

Practice

Media))

## MONDAY

Orgeron Press Luncheon 11:30 a.m. - Lawton Room, Tiger Stadium

1:15 p.m. - Player Interviews (Indoor Facility)

#### Practice

4:30 p.m. - McClendon Practice Facility (Open to Media)

TUESDAV 1:15 p.m. - Plaver Interviews (Indoor Facility)

Practice 4:30 p.m. - McClendon Practice Facility (Open to Media)

**Orgeron Radio Show** 7 pm - Tiger Stadium T.I Ribs Acadian

THURSDAY 6 p.m. - Orgeron Post-Practice Interview (Team

Room) Practice

Closed

FRIDAY Travel to Starkville

## 6 SATURDAY GameDay

Starkville, Miss.

6 p.m. CT • ESPN/2

SUNDAY **Off Day** No Media Availability

Return to Baton Rouge

LSU vs Mississippi St.

# **LSU Media Services**

## **Ed Orgeron Interviews Monday Press Luncheon:**

LSU head coach Ed Orgeron meets with the media each Monday of game week in the Lawton Room at Tiger Stadium. Lunch is served at 11:30 a.m. (CT) followed by comments from the Coach Orgeron at 12:30 p.m. (CT). Media members can park in Lot 104 (formerly Lot F) on campus, which is located off Nicholson Drive in front of the track stadium. A transcript of coach Orgeron's opening statement as well as the question and answer session can be found on the Internet at www.LSUsports.net.

## **Listen To Ed Orgeron's Weekly Press Conference**

Members of the media can access the audio portion of Coach Orgeron's Weekly Press Luncheon each Monday starting at 12:10 p.m. CT at www.LSUsports.net/live or over the radio in the Baton Rouge area on 104.5 FM.

#### **SEC Teleconference**

The 14 SEC coaches are featured on a weekly teleconference each Wednesday at 10 a.m. (CT) during the regular season. Coach Orgeron speaks for 10 minutes starting at 10 a.m. Contact the LSU Sports Information Department to obtain the phone number to access the call.

## **Thursday Post-Practice**

Coach Orgeron meets with the media at approx. 6 p.m. each Thursday during the regular season in the Team Room of the LSU Operations Center.

## **LSU Player Interviews**

LSU players are available to the media during a typical game week on Monday and Tuesday at 1:15 p.m. and following the game on Saturday. Interview requests for the Monday media opportunity should be made at least 24 hours in advance and emailed to Michael Bonnette (mbonnet@lsu.edu) and Brandon Berrio (bberri1@lsu.edu). Members of the media are not permitted to contact players on their cell phones under any circumstance.

### LSU Video Newsfeed

LSU will be distributing video interviews and other highlights via FTP during the 2017 season. A link to download the newsfeed will be emailed to members of the media each Monday afternoon during the season. Email Michael Bonnette at mbonnet@lsu.edu to be placed on the distribution list.

## **WHO TO CONTACT**

#### Communications Office • (225) 578-8226

Michael Bonnette • Assoc. AD/Communications Coach Orgeron and Player Interview Requests | E-mail: mbonnet@lsu.edu

**Brandon Berrio • Asst. Communications Director** Player Interview Requests |E-mail: bberri1@lsu.edu

#### **LSU Director of Digital Media**

Todd Politz - todd@lsusp.com

#### **LSU Creative Services**

Jason Feirman - jfeirman@lsu.edu (Logos) Chris Parent - cparen3@lsu.edu (Photos

**Network Operations/SEC Network** 

Kevin Wagner - jwagne2@lsu.edu

#### **LSU Sports Productions**

David Landry - david@lsusp.com Lee Scioneaux - lee@lsusp.com Andrew Franzella - andrew@lsusp.com Benjamin Bullock - benjamin@lsusp.com

#### LSU Radio

Chris Blair - chris@lsusp.com

#### **LSU Sports Information Mailing Address**

LSU Athletic Administration Building Baton Rouge, LA 70803

## **ON THE INTERNET**

#### www.LSUsports.net/media

The Official Website of LSU Athletics is home to all the football information you need. Schedules, results, rosters, bios, statistics and game notes can be found and are always up to date. The GAMEDAY section, updated daily, has all relevant info for the upcoming game.

## CollegePressBox.com

Collegepressbox.com is the official media website for SEC Football. Access and download weekly game notes, quotes, statistics, media guides, headshots, logos, flip cards and more for the conference and each of its member schools. Login information will be distributed to accredited media or you can apply for a password by sending an e-mail to password@collegepressbox.com.



## **LSU Football on Twitter & Facebook**

instagram.com/LSUfootball twitter.com/Coach\_EdOrgeron twitter.com/LSUMediaAlerts LSUsports.net/connect







## Ed Orgeron Head Coach

© @Coach\_EdOrgeron

LSU Record: 8-2 (Second year)

Ed Orgeron, who led the Tigers to a 5-2 mark as interim coach over the final two months of the 2016 season was named LSU's permanent head football coach on Nov. 26, 2016, two days after the Tigers defeated Texas A&M, 54-39 to finish the regular season with a 7-4 mark.

Orgeron, a native of Larose, Louisiana, is LSU's 33rd head football coach, and the first Louisiana native to serve as head coach of the Tigers since West Monroe native Jerry Stovall held the position for four seasons in the early 1980s.

Orgeron, who has also served as head coach at Ole Miss and Southern Cal, is 12-4 in his past 16 games as a head coach. Overall, Orgeron has a 22-29 overall mark as a collegiate head coach, which includes a 6-2 record at LSU and a 6-2 mark as Southern Cal's interim coach in 2013. Of Orgeron's six wins in his LSU debut season, four came against Southeastern Conference foes and all were by double-digits.

In his first game as LSU's permanent head coach, Orgeron guided the Tigers to a 29-9 win over No. 13 Louisville and its Heisman Trophy quarterback Lamar Jackson in the Buffalo Wild Wings Citrus Bowl.

The win over Louisville capped a remarkable turnaround for the Tigers under Orgeron, who assumed the role as interim coach of the Tigers a day after a disappointing 18-13 setback at Auburn.

Orgeron wasted little time in getting the attention of the Tigers as he immediately instilled energy and enthusiasm into the program, shortened practices with crisp, high intensity workouts, kept the players fresh with more time in the meeting room and held the players accountable for all areas of the program.

With the "One Team. One Heartbeat" motto, the Tigers seemingly became a different team overnight and the results that LSU sought soon followed. As the head coach of the Tigers, Orgeron said he was going to "flip the script" and he assigned a theme for the daily practices.

LSU's practices have a descriptive name for each day of the week, one of the ways that Orgeron and his staff hold the players accountable and focused both prior to and during the workout. The daily practice nicknames are as follows: **Tell the Truth Monday, Competition Tuesday**, T**urnover Wednesday**, **No Repeat Thursday** and **Focus Friday**.

Orgeron's first duty as interim head coach was to appoint veteran assistant and former LSU quarterback Steve Ensminger from tight ends coach to offensive coordinator and quarterbacks coach. The move paid immediate dividends as Ensminger injected life into the Tiger's offense by diversifying the play calling and bringing a culture of inclusion to the offensive staff room.

In eight games under Orgeron, LSU set offensive records for most yards in an SEC game (634 vs. Missouri), longest scoring play from scrimmage (Derrius Guice 96-yard TD run vs. Arkansas), and twice set the school single-game rushing record (Leonard Fournette 284 yards vs. Ole Miss, Derrius Guice 285 yards vs. Texas A&M).

Defensively, LSU held opponents scoreless for 15 of 32 quarters under Orgeron and limited the opposition to an average of 15.3 points per game over the eight contests. In 12 games, LSU allowed only 16 touchdowns all season, which led the nation. The Tigers also gave up just 1.3 TDs a contest, also first nationally.

Orgeron originally joined the Tiger staff in 2015 as defensive line coach, before adding the title of recruiting coordinator in the spring of 2016.

Prior to joining the LSU staff, Orgeron's last coaching stop came at Southern Cal where he served as recruiting coordinator and defensive line coach for the Trojans for four years (2010-13). Orgeron was elevated to interim head coach at USC for the final eight games of the 2013 season, leading the Trojans to a 6-2 mark over that span.

Orgeron served two stints at Southern Cal, the first as the Trojans' defensive line coach from 1998 to 2004. Orgeron coached under Paul Hackett at USC for three years from 1998 to 2000 and was one of just a handful of coaches retained by Pete Carroll when he took over as the Trojans' head coach in 2001.

#### THE ORGERON FILE

Year at LSU: Third (second as head coach) Birthdate: July 27, 1961, in Larose, La. Wife: Kelly Children: Tyler, Parker, Cody High School: South Lafourche High School (Galliano, La.) College: Northwestern State (La.), 1984

#### YEAR-BY-YEAR HEAD COACHING RECORD

YEAR	SCHOOL	OVERALL RECORD
2005	Ole Miss	3-8
2006	Ole Miss	4-8
2007	Ole Miss	3-9
2013	Southern Cal	6-2
2016	LSU	6-2
2017	LSU	2-0
Overall	24-29	

#### PLAYING EXPERIENCE

1981-84 Northwestern (La.) State (defensive line)

#### COACHING EXPERIENCE

CUACHING	APERIENCE
1984	Northwestern (La.) State (graduate assistant)
1985	McNeese State (graduate assistant)
1986-87	Arkansas (assistant strength coach)
1988-92	Miami (Fla.) (graduate assistant, 1988; defensive line 1989-92)
1994	Nicholls State (linebackers)
1995-97	Syracuse (defensive line)
1998-2004	Southern Cal (defensive line, 1998-2002; recruiting coordinator, 2001-04)
2005-07	Ole Miss (head coach)
2008	New Orleans Saints (defensive line)
2009	Tennessee (defensive line/recruiting coordinator)
2010-12	Southern Cal (defensive coordinator/defensive line/recruiting coordinator,
	2010-13; interim head coach, 2013
2015-16	LSU (defensive line; recruiting coordinator, 2016; interim head coach, Sept. 25,
	2016, head coach, Nov. 26, 2016

He added the title of recruiting coordinator for USC in 2001 and helped the Trojans to top

five signing classes for three straight years from 2002-04. Rivals.com and Sporting News named him the 2004 National Recruiter of the Year.

On the field, Orgeron was part of a Southern Cal staff that led the Trojans to a 12-1 mark and an AP National Championship in 2003 and a 13-0 record and another national title in 2004.

Orgeron left USC in 2005 to become the head coach at Ole Miss, where he went 10-25 in three years with Rebels from 2005–07.

Orgeron spent the 2008 season coaching the defensive line for the New Orleans Saints and then joined Tennessee as defensive line coach and recruiting coordinator in 2009. He returned to Southern Cal following the 2009 season.

Orgeron made a name for himself as a top defensive line coach at the University of Miami from 1988–92, where he coached eight All-Americans, including NFL first rounders Cortez Kennedy, Russell Maryland and Warren Sapp. In 1988, he was a graduate assistant at Miami, working with the defensive line. During his tenure, the Hurricanes won the national championship twice (1989 and 1991), finished second in the AP poll once (1988) and third twice (1990 and 1992) while appearing in five New Year's Day bowls (1989 Orange, 1990 Sugar, 1991 Cotton, 1992 Orange, 1993 Sugar).

Orgeron also was a graduate assistant at Northwestern (La.) State, his alma mater, in 1984 and McNeese State in 1985, working with the defensive line at both schools, then was an assistant strength coach at Arkansas for two years (1986-87).

As a player, Orgeron was a four-year starter on the defensive line for Northwestern State, captaining the Demons as a senior. He received his bachelor's degree in liberal arts from Northwestern State in 1984.

He starred in football, basketball and track at South Lafourche High in Galliano, La. On the big screen, Orgeron played himself in the 2009 Oscar-nominated movie, "The Blind Side."

Born July 27, 1961, he and his wife, Kelly, have three sons, Tyler, and twins Parker and Cody. Tyler is a member of the LSU football support staff, while twins Parker and Cody are entering their second season as part of the McNeese State football team.



TRACKI	NG T	<b>HE TIGERS</b>	i.
WEEK	AP	COACHES	CFP
Preseason	13	12	
Week 1	12	12	
Week 2	12	11	
Week 3			
Week 4			
Week 5			
Week 6			
Week 7			
Week 8			
Week 9			
Week 10			
Week 11			
Week 12			
Week 13			
Week 14			

AS	SOCIATED PRE	SS PO	DLL - Week 2
RK.	TEAM	REC.	POINTS
1	Alabama (58)	2-0	1522
2	Oklahoma (2)	2-0	1447
3	Clemson (1)	2-0	1380
4	USC	2-0	1324
5	Penn State	2-0	1299
6	Washington	2-0	1124
7	Michigan	2-0	1107
8	Ohio State	1-1	1003
9	Oklahoma State	2-0	1002
10	Wisconsin	2-0	993
11	Florida State	0-1	944
12	LSU	2-0	935
13	Georgia	2-0	882
14	Louisville	2-0	658
15	Auburn	1-1	591
16	Virginia Tech	2-0	559
17	Miami	1-0	542
18	Kansas State	2-0	475
19	Stanford	1-1	364
20	TCU	2-0	352
21	Washington State	2-0	233
22	South Florida	2-0	188
23	Tennessee	2-0	159
24	Florida	0-1	146
25	UCLA	2-0	119

#### AMWAY COACHES POLL - Week 2

RK.	TEAM	REC.	POINTS	PREVIOUS
1	Alabama (58)	2-0	1497	1
2	Clemson (2)	2-0	1386	3
3	Oklahoma	2-0	1385	6
4	Southern California	2-0	1308	5
5	Penn State	2-0	1256	4
6 7	Washington	2-0	1173	7
7	Michigan	2-0	1082	8
8	Oklahoma State	2-0	1026	10
9	Ohio State	1-1	962	2
10	Florida State	0-1	926	9
11	LSU	2-0	920	12
	Wisconsin	2-0	919	11
13	Georgia	2-0	830	15
14	Louisville	2-0	658	16
15	Miami	1-0	551	17
16	Virginia Tech	2-0	509	18
17	Auburn	1-1	488	13
18	Kansas State	2-0	487	19
19	Stanford	1-1	372	14
20	Texas Christian	2-0	271	26
21	South Florida	2-0	249	20
22	Washington State	2-0	244	22
23	Tennessee	2-0	219	21
24	Utah	2-0	182	23
25	Florida	0-1	134	24

#### NOTEBOOK

#### LSU Travels for SEC Opener

- LSU is 51-28-5 all-time in Southeastern Conference opening games, winning nine of the last 10 overall
- ▶ LSU has opened SEC play with the Bulldogs 14 times and is 12-1-1 all-time.

#### Guice Surpasses 2,000 Career Yards, Nearing Top-10 List

- RB Derrius Guice surpassed the 2,000 career rushing yard mark in LSU's win over Chattanooga. The Baton Rouge native became the 16th player in LSU history to rush for 2,000 or more yards in a career.
- Guice passed Leonard Fournette as the most efficient rusher to surpass 2,000 yards as he needed 271 attempts, 32 fewer than Forunette's 302. Guice is 170 yards away from moving into the top-10 of LSU's career rushing yard list.
- A year ago, Guice became the fastest player to reach 1,000 yards.
- CAREER

16.	2,047	Derrius Guice (26 games)	2015-present	
10.	2,217	Garry James (42 games)	1982-85	
9.	2,238	Rondell Mealey (46 games)	1996-99	
8.	2,317	Charles Scott (43 games)	2006-09	
7.	2,517	Terry Robiskie (42 games)	1973-76	
6.	2,576	Joseph Addai (51 games)	2001-05	
5.	2,860	Harvey Williams (40 games)	1986-90	
4.	3,830	Leonard Fournette (32 games)	2014-16	
3.	4,035	Charles Alexander (44 games)	1975-78	
2.	4,050	Dalton Hilliard (44 games)	1982-85	
1.	4,557	Kevin Faulk (41 games)	1995-98	
CARI	EER			

#### True Freshmen Continue to Play Big Roles at LSU

- So far this season, 20 true freshmen have played for the Tigers, which is the most in the nation after two weeks of the season.
- Against BYU, seventeen true freshmen saw action for the most by an LSU team in a season opener since at least 1995.
- LSU tied Georgia and Miami for the most true freshmen to play in a season opener in the nation. The following is a list of teams that played double-digit true freshmen in its season opener: LSU (17), Georgia (17), Miami (17), Arizona (12), Illinois (12), Baylor (11), USC (11), Colorado State (10), Duke (10), Florida (10, Michigan (10) and Viriginia (10)
- The following is a list of true freshman who have played this season: QB Myles Brennan, TE/F Tory Carter LB K'Lavon Chaisson, RG Saahdiq Charles, OG Austin Deculus, FS Grant Delpit, RB Clyde Edwards-Helaire, DE Neil Farrell Jr., S Todd Harris Jr., OG Ed Ingram, WR Justin Jefferson, CB Jontre Kirklin, WR Racey McMath, WR Mannie Netherly LB Jacob Phillips, LB Patrick Queen, WR JaCoby Stevens, LB Tyler Taylor, DE Justin Thomas, CB Kary Vincent Jr.

#### Thirteen First-Time Starters So Far in 2017

- Thirteen Tigers have earned starts for the first time so far this season: Garrett Brumfield, RG Saahdiq Charles, LB K'Lavon Chaisson, WR Drake Davis, S Grant Delpit, WR Derrick Dillon, OL Ed Ingram, DE Rashard Lawrence, DE Glen Logan, LB Tyler Taylor, Nickel Kary Vincent Jr., CB Andraez Williams and LB Devin White.
- LSU's six true freshmen starters in 2017 are tied for the second highest since the 2005 season.
- The four true freshmen (Charles, Chaisson, Taylor and Delpit) who started the season opener matched the total number between 2000-16.
- The four true freshmen starters were the most in the nation to start the 2017 season: 4 LSU (1 offense, 3 defense), 3 Arizona (0 offense, 3 defense), 3 Baylor (1 offense, 2 defense), 3 Illinois (0 offense, 3 defense)
- With Charles' start against BYU, he became the first true freshman to start a season opener on the offensive line since at least World War II.
- The following have started a season opener since 2000: Charles (RG, 2017), Chaisson (LB, 2017), Delpit (S, 2017), Taylor (LB, 2017), Kevin Tolliver (CB, 2015), Trey Quinn (WR, 2014), Jalen Mills, (CB, 2012) and Jessie Daniels, Nickle, 2003).

#### Most True Freshmen Starters by Year Since 2005

2015: 7 (Arden Key, Donte Jackson, Foster Moreau, Bry'Kiethon Mouton, Maea Teuhema, Kevin Toliver II, Toby Weathersby)

2017 6 (K'Lavon Chaisson, Saahdiq Charles, Grant Delpit, Ed Ingram, Tyler Taylo		
	Vincent Jr.)	
2014:	6 (Jamal Adams, Malachi Dupre, Leonard Fournette, Davon Godchaux, Brandon Harris, Trey	
	Quinn)	
2012:	6 (Kwon Alexander, Vadal Alexander, Reid Ferguson, Jeremy Hill, Lamar Louis, Jalen Mills)	
2013:	5 (Rickey Jefferson, Anthony Jennings, Ethan Pocic, Rashard Robinson, Tre'Davious White)	
2006:	4 (Jacob Cutrera, Richard Dickson, Charles Scott, Keiland Williams)	
2010:	3 (Alfred Blue, Tyrann Mathieu, Eric Reid)	
2011:	2 (Odell Beckham Jr., Jarvis Landry)	
2007:	2 (Drake Nevis, Terrence Toliver)	
2008:	2 (Jordan Jefferson, Patrick Peterson)	
2009:	2 (Dominique Allen, Rueben Randle)	
2016	1 (Dee Anderson)	



#### #NFLSU - 50 Tigers Lead Nation with Most Players on NFL Rosters

LSU can lay claim as #NFLU with 50 players on NFL opening day rosters for 2017
 The Tigers are the only team in the nation to reach the 50-player mark

Below is a list of the schools with the most players on NFL Rosters:

LSU	50
USC	45
Florida	45
Miam	44
Alabama	44
Ohio State	42
Florida State	40
Georgia	38
Clemson	38
Michigan	35
	USC Florida Miam Alabama Ohio State Florida State Georgia Clemson

#### **Chark Returns TD, Sets Career High**

- Senior WR DJ Chark returned a punt 65 yards for a touchdown against Chattanooga for his first career special teams touchdown.
- The punt return was the first since DB Tre'Davious White returned a 60-yard punt against Jacksonville State on Sept. 10, 2016.
- Chark also totaled three catches for a career-high 103 yards. The Alexandria, Louisiana native surpassed 100 receiving yards for the first time in his career.

#### Offense, Defense Winning Turnover Battle

- The LSU offense is just one of 11 teams without a turnover this season and one of eight teams without a turnover in two games.
- The defense has given LSU a +3 turnover margin with interceptions by Andraez "Greedy" Williams and true freshman Kary Vincent Jr. Williams has two interceptions through the first two games and Vincent Jr. intercepted his first ball against Chattanooga on a one-handed catch.

#### Louisiana's Own Takes the Field as Head Coach of the Tigers

- **Coach Orgeron** became the first Louisiana native to take the field as the head coach of the Tigers in a season-opener since 1983 when West Monroe native Jerry Stovall coached the Tigers. Stovall and the Tigers lost to Florida State, 40-35, to open the 1983 season.
- Prior to Stovall, the last time LSU was coached by a Louisiana native came from 1948-54 when Homer native Gaynell Tinsley was coach of the Tigers.
- Orgeron, Stovall and Tinsley are the only Louisiana natives to serve as head coach of the Tigers in the SEC era.

#### **Etling is Tigers' Starting Quarterback**

- When senior **Danny Etling** took the first snap against BYU, he became the most veteran LSU quarterback in terms of collegiate starts since Herb Tyler in 1998.
- Etling owns 24 career starts (12 at LSU, 12 at Purdue)
- Etling is 9-3 as LSU's starting quarterback. The LSU graduate has guided the Tigers to wins over Jacksonville State, Missouri, Southern Miss, Ole Miss, Arkansas, Texas A&M, Louisville in the Buffalo Wild Wings Citrus Bowl, BYU and Chattanooga.

#### LSU Has Fifth-Longest Non-Conference Home Winning Streak Of All-Time

- With 48 consecutive wins over non-conference opponents at home in Tiger Stadium, the LSU football team can lay claim to having the longest among current teams and the fifth-longest ever in college football.
- The last loss at home to a non-SEC opponent came in 2000 against UAB, but since 2001 LSU has gone unblemished when playing in front of their home fans. The only other team to have a longer streak in the modern era was Miami from 1985-94 with 48, putting LSU within striking distance just two away.
- Here's a look a the longest non-conference home winning streaks:

	Team	Years	Non-Conference Home Win Streak	
1.	Harvard	1890-1895	55	
2.	Carlisle	1901-1915	54	
3.	Yale	1886-1895	50	
4.	Wisconsin	1897-1909	50	
5.	LSU	2001-Present	48	
	Miami (FL)	1985-1994	48	

#### **Dominant Defense Shuts Out BYU**

- The LSU defense allowed just 97 total yards in the season opener and -5 yards on the ground. The 97 yards were the fewest since limiting ULM to 93 in 2014. The rushing yards were the fewest allowed since Ole Miss had -50 yards on Oct. 3, 1982.
- The BYU offense's average start was its own 19-yard line. The LSU defense did not allow BYU to cross the 50-yard line. LSU became the fifth FBS team in the last 10 seasons to now allow its FBS opponent to cross midfield. The following are the times a defense has not allowed its opponent to cross midfield: BYU vs LSU (Saturday); FIU vs Louisville (2013); UMASS vs Uconn (2012); New Mexico St vs Ohio St (2009); Washington St vs USC (2008).

#### **PRESEASON INDIVIDUAL HONORS**

#### William Clapp • 64 • OL

- ▶ Second Team All-SEC (Coaches
- ▶ Third Team All-SEC (Media)
- ▶ Rimington Trophy Watch List
- ► Outland Trophy Watch List

#### Danny Etling • 16 • QB

▶ Wuerffel Trophy Watch List

#### Josh Growden • 38 • P

▶ Ray Guy Award Watch List

#### Derrius Guice • 5 • RB

- ► First Team All-SEC (Coaches, Media)
- Second Team All-SEC All-Purpose (Coaches, Media)
- Maxwell Award Watch List
- ▶ Paul Hornung Award Watch List
- Doak Walker Award Watch List
- ▶ Walter Camp Award Watch List

#### Donte Jackson • 1 • DB

- Second Team All-SEC (Coaches, Media)
- ▶ Jim Thorpe Award Watch List

#### Arden Key • 49 • LB

- ▶ First Team All-SEC (Coaches, Media)
- Bednarik Award Watch List
- Maxwell Award Watch List
- Butkus Award Watch List
- ▶ Walter Camp Award Watch List

#### Christian LaCouture • 18 • DL

- Second Team All-SEC (Media)
- ▶ Third Team All-SEC (Coaches)

#### Rashard Lawrence • 90 • DL

▶ Third Team All-SEC (Media)

#### KJ Malone • 63 • OL

Second Team All-SEC (Coaches, Media)

#### Kevin Toliver II • 2 • DB

Bednarik Award Watch List

#### **FAMILY CONNECTIONS**

Justin Beckwith – Brother of former LSU linebacker Kendell Beckwith (now with Tampa Bay Buccaneers)

Matthew Clapp and Will Clapp – Brothers and sons of four-year starter defensive lineman Tommy Clapp

**Blake Ferguson** – Brother of former LSU snapper Reid Ferguson (now with Buffalo Bills)

Lanard Fournette - Brother of former LSU running back Leonard Fournette (now with Jacksonville Jaguars)

Justin Jefferson - Brother of former LSU quarterback Jordan Jefferson and defensive back Rickey Jefferson

Aaron Moffitt – Son of LSU Strength and Conditioning Coach Tommy Moffit



#### TIGER TRENDS

	2017	Orgeron	Streak
August	0-0	0-0	
September	2-0	2-0	W2
October	0-0	3-0	W7
November	0-0	2-2	W1
December-January	0-0	1-0	W2
LSU's Conference Record			
at home	0-0	2-2	L1
on the road	0-0	2-0	W2
LSU's Non-Conference Rec	ord		
at home	1-0	2-0	W48
on the road	0-0	0-0	W5
neutral	1-0	2-0	W2
LSU vs. Ranked Opponents	•••		
at home	0-0	1-2	L2
on the road	0-0	2-0	W2
neutral	0-0	1-0	W1
LSU's Record in Games			
decided by 7 pts or less	0-0	0-1	L2
decided by 3 pts or less	0-0	0-1	W1
Away/neutral during day	0-0	1-0	W1
Away/neutral at night	1-0	3-0	W3
Home during day	0-0	0-1	L1
Home at night	1-0	4-1	W1
LSU's Record When Scoring			
less than 20 points	0-0	0-2	L4
20+ points	2-0	8-0	W17
30+ points	1-0	6-0	W23
LSU's Record When Allowin		F 1	
14 or fewer points	2-0	5-1	W4
24 or fewer points	2-0	5-2	W1
25+ points LSU's Record When	0-0	1-0	W2
Leading after the 1st qtr	2-0	5-1	W3
Trailing after the 1st qtr	0-0	2-0	W1
Tied after the 1st gtr	0-0	1-1	L1
Leading at halftime	2-0	6-1	W4
Trailing at halftime	0-0	0-0	L2
Tied at halftime	0-0	2-1	 L1
Leading after the 3rd qtr	2-0	8-0	 W8
Trailing after the 3rd qtr	0-0	0-1	
Tied after the 3rd qtr	0-0	0-1	 L1
LSU's Record With		•	
less than 300 yds total offens	e0-0	0-1	L9
300+ yards total offense	2-0	8-1	W4
400+ yards total offense	2-0	7-1	W3
500+ yards total offense	0-0	4-0	W5
600+ yards total offense	0-0	2-0	W14
less than 100 yards rush	0-0	0-1	L12
100+ yards rushing	2-0	8-1	W4
150+ yards rushing	2-0	8-1	W4
200+ yards rushing	2-0	6-1	W3
250+ yards rushing	1-0	5-0	W9
less than 200 yards pass	1-0	2-1	W2
200+ yards passing	1-0	6-1	W3
300+ yards passing	0-0	1-0	W1
350+ yards passing	0-0	0-0	L1
400+ yards passing	0-0	0-0	
LSU's Record When Allowin			
less than 200 total yards	1-0	1-0	W17
less than 300 total yards	2-0	6-1	W3
less than 400 total yards	2-0	7-2	W3
400+ yards total offense	0-0	1-0	W1
less than 100 yards rush	2-0	6-0	W14
100+ yards rush	0-0	2-2	W1
less than 200 yards pass	2-0	5-1	W3
less than 300 yards pass	2-0	8-2	W4
300+ yards pass	0-0	0-0	W3

#### Brumfield Named SEC Offensive Lineman of the Week after BYU Performance

- Junior Garrett Brumfield was named the SEC Offensive Lineman of the Week after his performance int he season opener against BYU.
- Brumfield played 70 offensive snaps at left guard, leading the Tigers with 12 knockdown blocks in the win over the Cougars.
- It marked Brumfield's first honor and the first individual award for the Tigers in 2017.

#### Weather Impacted Games for LSU Football

- LSU played a weather-impacted game for the fourth time in three years against BYU. Following the devastating rain from Hurricane Harvey in Houston, the season opener was moved to New Orleans and the Mercedes Benz Superdome.
- Last year, LSU's game against Florida was relocated to Baton Rouge and moved to Nov. 19 following Hurricane Matthew. In 2015, LSU's home opener against McNeese State was canceled due to a nearly four-hour lightning delay. Then, in week five, horrific flooding in the state of South Caroline forced LSU to host the Gamecocks in tiger Stadium.

• The following is a look at some other notable weather-impacted LSU games through the years:

Date	Game	Impact	Weather Issue
Dec. 5, 1964	Florida	Game moved from Oct. 3 to Dec. 5	Hurricane Hilda
Sept. 10, 2005	Arizona State	Game moved from Baton Rouge to Tempe, Ariz.	Hurricane Katrina
Sept. 26, 2005	Tennessee	Game moved from Saturday to Monday	Hurricane Rita
Oct. 29, 2005	North Texas	Game moved from Sept. 3	Hurricane Katrina
Aug. 30, 2008	Appalachian State	Game moved from 4 p.m. to 10 a.m. CT	Hurricane Gustav
Nov. 15, 2008	Troy	Game moved from Sept. 6 (common open date)	Hurricane
Gustav			
Sept. 5, 2015	McNeese	Game canceled due to nearly 4-hour lightning delay	Lightning
Oct. 10, 2015	South Carolina	Game moved from Columbia, S.C. to Baton Rouge	Flooding
Nov. 19, 2016	Florida	Game moved from Gainesville to Baton Rouge	Hurricane
Matthew			
Sept. 2, 2017	BYU	Game moved from Houston to New Orleans	Hurricane Harvey

#### **Neutral Site Season Openers**

 Since 2010, LSU has played five of seven season openers at a neutral site and the Tigers own a 4-1 record in those games.

	leeela in these games.		
Year	Opponent	Score	Top Moment
2010	#18 North Carolina (Atlanta, Ga.)	W, 30-24	Russell Shepard 50-yd TD Run
2011	#3 Oregon (Arlington, Texas)	W, 40-27	Tyrann Matheiu Strip and TD
2013	#20 TCU (Arlington, Texas)	W, 37-27	Odell Beckham Jr. 75-yd KO Return
2014	#14 Wisconsin (Houston, Texas)	W, 28-24	Overcame a 21-point defect
2016	Wisconsin (Green Bay, Wisc.)	L, 16-14	
2017	BYU (New Orleans, La.)	W, 27-0	Defense allowed -5 rushing yards

#### Corey Thompson Is the Elder Statesman on Tiger Defense

- Graduate student Corey Thompson enters his sixth season with the Tigers in 2017 after getting an additional year of eligibility from the NCAA due to missing 2014 and 2016 with injuries.
- Thompson played as a true freshman in 2012, appearing in 13 games and recording 11 tackles. That year, Thompson played alongside nine defensive players who are currently in the NFL.
- This season, Thompson played alongside some LSU true freshmen who were in eighth grade when Thompson saw his first action as an LSU Tiger in 2012.
- Thompson graduated from LSU in December of 2015 with a degree in sports administration. At the time of Thompson's college graduation, members of LSU's 2017 freshman class were only sophomores in high school.

#### Six to Play in 2017 as LSU Graduate

 During the 2017 season, six Tigers are going to take the field as LSU graduates. The group owns more than 150 games of experience.

Name	Major	<b>Graduation Date</b>	Games Played
Danny Etling	Mass Communication	Summer 2017	11
Frank Herron	Interdisciplinary Studies	Summer 2017	26
Christian LaCouture	Sport Administration	Summer 2016	37
K.J. Malone	Interdisciplinary Studies	Spring 2017	29
Jonathan Rucker	Interdisciplinary Studies	Spring 2017	16
Corey Thompson	Sport Administration	Spring 2016	33

#### LSU's Has Had a 100-Yard Rusher In 12 Straight Non-Conference Games

- LSU is riding a streak of 12 consecutive non-conference games with a 100-yard rusher. LSU is 10-2 in those games with the setbacks coming in last year's season-opener against Wisconsin at Lambeau Field and the 2014 Music City Bowl against Notre Dame.
- The last time LSU failed to have a 100-yard rusher in a non-SEC game came in a 52-0 win over Louisiana-Monroe on September 13, 2014.

The following	is a look at LSU's current	t 10-game 100-yard rushing in non-conference games:
Date	Player (Yards)	Opponent

Sept. 27, 2014	Leonard Fournette (122 yards, 2 TDs)	Def. New Mexico State, 63-7
Dec. 30, 2014	Leonard Fournette (143 yards, 2 TDs)	Lost Notre Dame, 31-28 (Music City)
Sept. 26, 2015	Leonard Fournette (244 yards, 2 TDs)	Def. Syracuse, 34-24
Oct. 3, 2015	Leonard Fournette (233 yards, 3 TDs)	Def. Eastern Michigan, 44-22



Oct. 24, 2015	Leonard Fournette (150 yards, 1 TD)	Def. Western Kentucky, 48-20
Dec. 29, 2015	Leonard Fournette (212 yards, 4 TDs)	Def. Texas Tech, 56-27 (Texas
Bowl)		
Sept. 3, 2016	Leonard Fournette (138 yards)	Lost Wisconsin, 16-14
Sept. 10, 2016	Derrius Guice (155 yards, 1 TD)	Def. Jacksonville State, 34-13
Oct. 5, 2016	Derrius Guice (162 yards, 2 TDs)	Def. Southern Miss, 45-10
Dec. 31, 2016	Derrius Guice (138 yards, 1 TD)	Def. Louisville, 29-9 (Citrus Bowl)
Sept. 2, 2017	Derrius Guice (122 yards, 2 TDs)	Def. BYU, 27-0
Sept. 9, 2017	Derrius Guice (102 yards, 2 TDs)	Def. Chattanooga, 45-10

#### **Orgeron Begins New Tradition with Two No. 18's**

- > Senior defensive lineman Christian LaCouture was awarded the prestigious No. 18 during the spring after electing to return to Baton Rouge for a fifth season.
- LaCouture began a new tradition of two No. 18s as senior John David Moore was selected to wear the number on the offensive side. It marked the first time since the tradition began in 2003 that two players have worn the number.
- > The prestigious No. 18 began when, in 2003, guarterback Matt Mauck guided LSU to its first national championship since 1958. His number became synonymous with success – both on and off the field - as well as a selfless attitude that has become the epitome of being an LSU football plaver.

▶ Here is a look at the previous players to wear No. 18:

Years	Player	Position
2003	Matt Mauck	QB
2004-07	Jacob Hester	RB
2008-09	Richard Dickson	TE
2010	Richard Murphy	RB
2011	Brandon Taylor	S
2012	Bennie Logan	DT
2013	Lamin Barrow	LB
2014	Terrence Magee	RB
2015-16	Tre'Davious White	CB

#### Guice Joins Elite SEC Company With Two 250-Yard Rushing Games in 2016

- ▶ With a pair of 250-yard rushing games in 2016, RB Derrius Guice joined elite SEC company as he along with Moe Williams of Kentucky are the only two players in league history to have two 250-yard rushing games in the same season. Williams did it in 1995 with 299 yards vs. South Carolina and 272 vs. Cincinnati.
- ▶ Guice had 252 yards vs. Arkansas in week 9 and then followed that with a record-setting day of 285 yards vs. Texas A&M in week 11.
- Guice joins Williams are joined by Auburn's Bo Jackson and Georgia's Herschel Walker as the only four players in SEC history with two 250-yard games to their credit in a career.

#### Guice Breaks Single-Game Rushing Mark, Becomes First LSU Player With Two 250-Plus **Yard Rushing Games in Same Season**

- ▶ In the regular season finale against Texas A&M, running back **Derrius Guice** broke Leonard Fournette's LSU single-game rushing record by a yard with 285 and four touchdowns in LSU's 54-39 win over the Aggies.
- ▶ Guice carried the ball 37 times in the victory and out-rushed the entire Texas A&M unit by himself as he became the first LSU player in program history to have two games of 250 yards or more when coupled with his 252 against Arkansas just two weeks prior.
- In SEC history, he is only the fourth player ever to do so joining the likes of Herschel Walker, Bo Jackson and Moe Williams.

#### LSU is DBU

- ▶ With two first team All-America defensive backs in 2016, LSU can easily back up its claim as being "DBU". With the addition of Tre'Davious White and Jamal Adams, LSU has now produced 10 first team All-American defensive backs since 2003.
- > Overall, LSU claims 14 first team All-America defensive backs, including three-time selection Tommy Casanova (1969, 1970, 1971) and two-time pick Corey Webster (2003, 2004).
- In terms of the NFL, since 2007 LSU has had more defensive backs selected in the NFL Draft (17) than any other team in the nation. Of LSU's 17 NFL Draft picks since 2007, six have been first round picks and five came in either the second or third round.

#### LSU Welcomes Mike VII to Start Season

- ▶ LSU introduced the former Harvey as Mike VII on the first day of the fall semester, August 21, after a 10-month search for a new Tiger.
- ▶ Mike VII is a Siiberian-Bengal male Tiger and was donated to LSU from a sanctuary in Okeechobee, Fla., called "Wild at Heart Wildlife Center."
- Mikes IV, V and VI were also donated to LSU from rescue facilities. LSU has not purchased a tiger since Mike III in 1958, and LSU does not support the for-profit breeding of tigers.
- Here's a look at notable moments during the reign of each of the previous Mike's in LSU history:

Mascot	Years	Notable Moments (Football Record)
Mike I	1936-56	Purchased for \$750, was the longest living mascot at 20 years
		(115-83-14)

#### CAREER GAMES PLAYED/STARTED Player '13 '14 '15 '16 '17 Total

Donnie Alexander, LB		12/0	12/1	12/2 1/1	37/4
Ed Alexander, NT				11/0 2/0	13/0
Dee Anderson, WR				11/2	11/2
John Battle, S		1/0	12/0	12/7 2/2	27/9
Myles Brennan, QB Nick Brossette, RB			 9/0	2/0 12/0 2/0	2/0 23/0
Garrett Brumfield, OG			9/0 11/0	12/0 2/0	23/0
Donavaughn Campbell, OL				4/0 1/0	5/0
K'Lavon Chaisson				2/2	2/2
D.J. Chark, WR		6/0	5/0	12/6 2/1	25/7
Saahdiq Charles, OL				2/1	2/1
William Clapp, OG/C			12/12	11/11 2/2	25/25
Deondre Clark, DE		12/0	4/0	6/0 1/0	23/0
Connor Culp, PK				2/0 2/0	2/0
Lloyd Cushenberry II, C Drake Davis, WR				2/0 6/0 2/1	2/0 8/1
Austin Deculus, OL				2/0	2/0
Grant Delpit S				2/2	2/2
Derrick Dillon, WR				8/0 2/1	10/1
Michael Divinity Jr., LB				9/0 1/0	10/0
David Ducre, FB/TE			3/0	5/0 2/0	10/0
Clyde Edwards-Helaire, RB				2/0	2/0
Danny Etling, QB				11/10 2/2	13/12
Neil Farrel Jr., DE Blake Ferguson, SNP				2/0 12/0 2/0	2/0 14/0
Lanard Fournette, RB				3/0 1/0	4/0
Kristian Fulton, DB				3/0	3/0
Russell Gage, WR		2/0	1/0	11/4 2/0	16/4
Cameron Gamble, PK		7/0	9/0	12/0 1/0	29/0
Layton Garnett, LB				2/0	2/0
Greg Gilmore, NT		6/0	12/1	12/12 2/2	32/16
Jack Gonsulin, PK				2/0 2/0	4/0
Josh Growden, P				12/0 2/0	14/0
Derrius Guice, RB			12/0	12/6 2/2	26/8
Todd Harris Jr., S Poshaud Hapry PR				2/0 2/0 2/0	2/0 4/0
Reshaud Henry, RB Frank Herron, DE		4/0	12/0	10/0	26/0
Ed Ingram, OL				2/1	20/0
Donte Jackson, DB			12/1	12/11 2/2	26/14
Justin Jefferson, WR				2/0	2/0
Arden Key, LB			12/9	11/10	23/19
Jontre Kirklin, CB				2/0	2/0
Christian LaCouture, DE	13/0	13/13	11/10	2/2	39/25
Rashard Lawrence, DE				9/0 1/1	10/1
Xavier Lewis, CB				10/0 1/0 2/1	11/0
Glen Logan, DE Adrian Magee, OG				2/1 3/0 1/0	2/1 4/0
K.J. Malone, OT			12/0	12/12 2/2	31/14
Sci Martin, LB				5/0	5/0
Racey McMath, WR				2/0	2/0
Justin McMillian, QB			1/0	1/0	2/0
Eric Monroe, DB				1/0 2/0	3/0
John David Moore, FB		8/0	6/5	12/3 2/2	28/10
Foster Moreau, TE			12/3	11/3 2/2	25/8
Bry'Kiethon Mouton, FB		 12/0	11/5 12/0	4/0 1/0	16/5 39/2
Ed Paris, S M.J. Patterson, LB		3/0		12/2 2/0	3/0
Jamal Pettigrew, TE				2/0	2/0
Jacob Phillips, LB				2/0	2/0
Patrick Queen, LB				2/0	2/0
Caleb Roddy, TE				12/0	12/0
Jonathan Rucker, LB			5/0	12/0 2/0	19/0
Jakori Savage, OL				1/0	1/0
Stephen Sullivan, WR				8/0 2/0	10/0
Tyler Taylor, LB				2/1	2/1
Justin Thomas, DE Corey Thompson, LB 13/0			 9/3	2/0 1/0 2/1	2/0 35/9
Ray Thornton, LB				2/0	2/0
Kevin Toliver II, CB			12/8	7/5 1/0	20/13
Kary Vincent Jr., CB				2/0	2/0
Devin Voorhies, LB		8/0	12/0	12/0 2/0	34/0
Jacory Washington, TE				1/0 2/0	3/0
Toby Weathersby, OT			12/1	8/3 2/2	22/6
Devin White, LB				12/0 2/2	14/2
Andraez Williams, CB				2/2	2/2
Darrel Williams, RB		iz/0	12/0	11/2 2/1	36/3





## TIGERS IN THE NFL

Team

New York Jets

**Oakland Raiders** 

Miami Dolphins

New York Giants

Houston Texans

Minnesota Vikings

New Orleans Saints

Los Angeles Raiders

New York Jets

Atlanta Falcons

**Dallas Cowboys** 

New Orleans Saints

**Buffalo Bills** 

Jacksonville Jaguars

Miami Dolphins

Philadelphia Eagles

Pittsburgh Steelers

**Cincinnati Bengals** 

Minnesota Vikings

Green Bay Packers

New York Jets

Atlanta Falcons

Philadelphia Eagles

Cincinnati Bengals

Miami Dolphins

Kansas City Chiefs

**Cleveland Browns** 

Indianapolis Colts

Arizona Cardinals

Philadelphia Eagles

Cincinnati Bengals

Dallas cowboys

Seattle Seahawks

San Francisco 49ers

Atlanta Falcons

San Francisco 49ers

Carolina Panthers

Carolina Panthers

Kansas City Chiefs

Buffalo Bills

Los Angeles Raiders

**Buffalo Bills** 

New York Giants

Indianapolis Colts

Arizona Cardinals CB/RS

Pos.

S

OL

OT

ΙB

WR

RB

DE

СВ

DT

СВ

CB

0L

WR

IS

RB

DT

OG

OT

RB

DF

DF

DT

LB

P

WR

WR

DT

RB

DB

DB

FS

I B

DE

С

S

I B

CB

WR

OG

RB

CB

OG

DT

DT

Ρ

#### Name

Jamal Adams Kwon Alexander Tampa Bay Buccaneers LB Vadal Alexander Joe Barksdale Los Angeles Chargers Lamin Barrow \*\* Odell Beckham Jr. Kendell Beckwith Tampa Bay Buccaneers LB Alfred Blue Tashawn Bower Delvin Breaux \*\* Michael Brockers Morris Claiborne Jalen Collins La'el Collins Travin Dural \*\*\* Reid Ferguson Leonard Fournette Davon Godchaux Dillon Gordon \*\*\* Jerald Hawkins Jeremy Hill Danielle Hunter Ricky Jean Francois Anthony Johnson \*\* **Deion Jones** Donnie Jones Brandon LaFell Jarvis Landry Bennie Logan Terrence Magee \*\*\* Ronald Martin \*\*\* Tyrann Mathieu Jalen Mills Barkevious Mingo Kevin Minter Lewis Neal \*\*\* Patrick Peterson Ethan Pocic Eric Reid Duke Rilev Rashard Robinson Russell Shepard Trai Turner Spencer Ware \*\* Tre'Davious White Andrew Whitworth **Kyle Williams** Brad Wing Al Woods \*-Physically Unable to Perform \*\*- Injured Reserve \*\*\*-Practice Squad

Mike II	1956-58	The shortest reign with two tigers being used that season (8-12)
Mike III	1958-76	First football national title and three SEC titles during reign, (142-50-7)
Mike IV	1976-90	Two SEC championships (141-63-6 )
Mike V	1990-2007	Football national title, five baseball national championships (120-72-1)
Mike VI	2007-2016	Football national title, baseball national title (92–30)
Mike VII	2017-present	(1-0)

#### Non-Conference Regular Season Success since 2000

- LSU leads the Southeastern Conference in wins against non-conference opponents during the regular season since 2000.
- LSU has won 60 of 63 games and owns a .952 winning percentage.

School LSU	Games 64	Wins 61	Losses 3	Streak W4	
Arkansas	66	57	9	L1	
Georgia	66	58	8	W2	
Alabama	66	55	11	W35	
Auburn	66	54	12	L1	
Tennessee	66	54	11	W8	
South Carolina	65	53	12	W1	
Florida	64	49	15	L2	
Ole Miss	66	50	16	W5	
Kentucky	66	49	17	W5	
Mississippi State	66	47	19	W3	
Texas A&M	22	21	1	W1	
Missouri	21	17	4	W1	

#### LSU: One of Conference's Elite Teams Over Last 10 Seasons

> Over the last 10 seasons, LSU has been one of the Southeastern Conference's top teams with 99 wins. The program is just one of three teams with bowl appearances in all 10 seasons.

LSU is one of four teams to win an SEC Championship and one of four to win a national championship in that span.

			SEC	National	AP
School	Record	Bowls	Champ	Champ.	Top 25
Alabama	116-19	10	5	4	9
LSU	100-32	10	2	1	7
Georgia	95-39	10	0	0	5
Florida	91-41	9	1	1	5
Missouri	86-47	7	0	0	5
Auburn	83-49	8	2	1	4
South Carolina	80-51	8	0	0	4
Texas A&M	78-53	9	0	0	3
Mississippi State	75-55	8	0	0	2
Arkansas	72-57	7	0	0	2
Tennessee	70-59	6	0	0	2
Ole Miss	68-60	6	0	0	4
Kentucky	56-71	5	0	0	0
Vanderbilt	55-72	5	0	0	2

#### LSU Is 70-0 Under When Rushing For 100 Yards and Holding Opponents To Less Than 100 Yards

▶ In the last 156 games, LSU's success is easy to predict when it comes to net rushing yards. Get to 100 yards rushing and LSU will more than likely win as the Tigers are 117-16 when that happens.

▶ Hold the opponent to fewer than 100 yards and the Tigers are 71-5.

An even more telling stat is that when LSU rushes for 100-plus yards and holds the opponents to fewer than 100 vards, the Tigers are 70-0.

> The following is a look at LSU's rushing numbers and have the Tigers have fared in those games:

Year	LSU 100+	LSU 100-	Opp 100+	Opp 100-	LSU 100+/Opp 100-
2005	10-0	1-2	3-1	8-1	7-0
2006	10-0	1-2	5-0	6-2	6-0
2007	11-2	1-0	3-2	9-0	8-0
2008	8-3	0-2	2-5	6-0	6-0
2009	8-0	1-4	7-4	2-0	2-0
2010	11-2	0-0	7-1	5-0	5-0
2011	13-0	0-1	4-1	8-0	9-0
2012	9-1	1-2	4-2	6-1	6-0
2013	10-1	0-2	6-3	4-0	4-0
2014	8-3	0-2	4-4	4-1	4-0
2015	8-1	0-2	3-3	6-0	5-0
2016	8-3	0-1	3-3	5-0	5-0
2017	2-0	-	-	2-0	2-0
Totals	117-16	5-20	51-29	71-5	70-0

#### @LSUfootball

#### **True Freshmen Play Big Roles at LSU**

LSU recently has never shied away from playing true freshmen. In the last 12 years, a total of 145 true freshmen have seen action for LSU, including 17 just one week into 2017. Of the 145 true freshmen who have played, 50 have started at least once during their freshman season.

#### Aranda Returns as Nation's Elite Coordinator

- ▶ LSU's defense under coordinator **Dave Aranda** allowed the fewest touchdowns (16) and fewest touchdowns per game (1.3) in college football in 2016.
- The Tigers' defense finished ranked No. 5 in points per game and No. 10 in total yards. In 2016, LSU held six of its 12 opponents to fewer than 300 total yards.
- LSU's most dominant performance came against Louisville and the Heisman Trophy winner Lamar Jackson in the bowl game. Aranda's defense held Louisville to season lows for points and rushing yards as the Tigers recorded eight sacks, just one shy of tying the school record.

#### LSU Defense Has Allowed TDs on Consecutive Possessions Just Twice

- Under defensive coordinator **Dave Aranda**, LSU has allowed touchdowns on consecutive possessions just twice, against Mississippi State in week 3 and Texas A&M in week 13 of the 2016 season.
- In 169 possessions by the opponent, LSU's defense has yielded just 17 TDs and 25 field goals under Aranda

#### **The Aussie Punting Connection**

- Since the 2011 season, LSU has had the unique connection of having an Australian native punter. Brad Wing, a native of Melbourne, was a 2011 first-team All-American and served as the Tigers' punter in 2012 as well.
- Jamie Keehn took over punting duties in 2013 and finished his career with the fourth-best punting average for a career last year as a senior while being a permanent team captain and was named to the 2015 SEC Academic Honor Roll.
- > Sophomore Josh Growden has been the Tigers' punter over the last two seasons. Growden was selected to the All-SEC Freshman team after averaging 41.4 yards on 57 punts.

#### Aranda's LSU Defense Allowed Just 2 First Half Touchdowns In Final Five Games

- Dating back to the start of last year's Alabama game, LSU's defense, under the direction of Dave Aranda, limited opponents to only two touchdowns in the first half of the final five games of the season and thru week one of 2017
- Arkansas and Texas A&M were the only teams to score first half TDs against the Tigers over the final five games last year.
- In the first half of the last five games of the 2016 season, LSU allowed a total of 23 points (Alabama 0, Arkansas 7, Florida 3, Texas A&M 7, and Louisville 6). On the other hand, LSU's offense racked up 64 points during that span.

#### This Day vs. Night Thing in Tiger Stadium

- The facts indicate that LSU plays better at night in Tiger Stadium than they do during the day. The numbers show that since 1960, LSU is 246-65-4 at night under the lights compared to a 34-26-3 mark in Tiger Stadium during the day.
- > Since 2000, LSU is 104-17 overall at home, which includes a 80-10 mark at night in Tiger Stadium and a 24-7 record during the day.
- ▶ Prior to 2000, LSU had only won 10 games at home during the day in 32 tries.
- From 1960 to 1999, LSU posted a 10-19-3 (.359) record at home during the day. The following is a breakdown of LSU's night record, day record and overall record in Tiger Stadium since 1960:

Decade	at Night	during the day	Overall
1960-69	47-9-2	2-2-1	49-11-3
1970-79	51-12-1	1-2	52-14-1
1980-89	38-16-1	3-5-2	41-21-3
1990-99	30-18	4-10	34-28
2000-09	49-5	11-6	60-11
2010-15	25-4	13-0	38-4
2016-17	6-1	0-1	6-2
Totals	246-65-4	34-26-3	280-91-7

#### **Tiger Stadium Top Attendances**

		Top Accondunioos		
No.	Att.	Opponent	Date	Results
1.	102,321	Alabama	Nov. 5, 2016	Lost, 10-0
	102,321	Florida	Oct. 17, 2015	Won, 35-28
	102,321	Eastern Michigan	Oct. 3, 2015	Won, 44-22
	102,321	Auburn	Sept. 19, 2015	Won, 45-21
	102,321	Alabama	Nov. 8, 2014	Lost, 20-13 (OT)
	102,321	Ole Miss	Oct. 25, 2014	Won, 10-7
	102,321	Mississippi State	Sept. 20, 2014	Lost, 34-29
8.	102,164	Southern Miss	Oct. 15, 2015	Won, 45-10
9.	102,071	Missouri	Oct. 2, 2016	Won, 42-7
10	102,043	Florida	Nov 19, 2016	Lost, 16-10
11.	101,987	New Mexico State	Sept. 27, 2014	Won, 63-7
12.	101,803	Texas A&M	Nov. 28, 2015	Won, 19-7
13.	101,720	Ole Miss	Oct. 22, 2016	Won, 38-21
14.	101,699	Arkansas	Nov. 14, 2015	Lost, 31-14
15.	101,581	Kentucky	Oct. 18, 2014	Won, 41-3

## **TIGERS IN CAREER RANKINGS**

#### **All-Time Leading Rushers**

	Player (Years)	Yards	
1.	Kevin Faulk (1995–98)	4,557	
2.	Dalton Hilliard (1982-85)	4,050	
3.	Charles Alexander (1975-78)	4,035	
4.	Leonard Fournette (2014-16)	3,830	
5.	Harvey Williams (1986-90)	2,860	
6.	Joseph Addai (2001-05)	2,576	
7.	Terry Robiskie (1973-76)	2,517	
8.	Charles Scott (2006-09)	2,317	
9.	Rondell Mealey(1996-99)	2,238	
10.	Garry James (1982-85)	2,217	
11.	Brad Davis (1972-74)	2,163	
12.	Jeremy Hill (2012-13)	2,156	
13.	LeBrandon Toefield (2000-02)	2,149	
14.	Domanick Davis (1999-02)	2,056	
15.	Derrius Guice (ACTIVE)	2,047	
16.	Justin Vincent (2003-06)	2,021	
17.	Billy Cannon (1957-59)	1,867	

#### **All-Time Yards Per Game Rushing**

6.	79.1	Derrius Guice (2,057 • 26 games )	Active
5.	91.7	Charles Alexander (4,035 • 44 games )	1975-78
4.	92.0	Dalton Hilliard (4,050 • 44 games )	1982-85
3.	93.7	Jeremy Hill (2,156• 23 games )	2012-13
2.	111.1	Kevin Faulk (4,557 • 41 games )	1995-98
1.	119.7	Leonard Fournette (3,830 • 32 games )	2014-16

#### **200 Yard Rushing Games in a Career**

	2	Charles Alexander	1975-78	
3.	2	Derrius Guice	Active	
2.	4	Kevin Faulk	1995-98	
1.	5	Leonard Fournette	2014-16	

#### **100-Yard Rushing Games in a career**

1.	22	Kevin Faulk	1995-98	
2.	20	Charles Alexander	1976-78	
3.	19	Leonard Fournette	2014-16	
	19	Dalton Hilliard	1982-85	
5.	11	Jeremy Hill	2012-13	
6.	9	Derrius Guice	Active	
<b>6.</b> 7.	<b>9</b> 8	Derrius Guice Charles Scott	Active 2006-09	
<b>6.</b> 7.	•			
<b>6.</b> 7. 9.	8	Charles Scott	2006-09	
7.	8	Charles Scott Harvey Williams	2006-09 1986-90	

## **RETURNING STATISTICAL LEADERS**

Tackles Arden Key: 97 Tackles **Tackles for Loss** Arden Key: 21 for 133 yards Sacks Arden Key: 17 sacks for 118 yards Pass Break Ups Donte Jackson: 13 **QB Hurries** Arden Key: 20 Interceptions Donte Jackson: 3 for 40 yards **Forced Fumbles** Arden Key: 3 **Fumble Recoveries** Arden Key: 2

Rushing Carries Derrius Guice: 276 Rushing Yards Derrius Guice: 2,057 Rushing Touchdowns Derrius Guice: 22 Long Run Derrius Guice: 96 yards (TD)

#### Receptions D.J. Chark: 33 Receiving Yards D.J. Chark: 646 Receiving Touchdowns D.J. Chark: 3

**Long Receptions** D.J. Chark: 80 yards (TD) Completions

Danny Etling: 182 Passing Yards Danny Etling: 2,521 Touchdown Passes Danny Etling: 12 All Purpose Yards Danny Etling: 2,595

#### **Passing Yards Per Game in a Career**

1.	203.1	Tommy Hodson (8,938 • 44 games)	1986-89
2.	197.5	Josh Booty (3,951 • 20 games)	1999-00
3.	193.9	Danny Etling (2,521 • 13 games)	Active
4.	184.8	Herb Tyler (6,654 • 26 Games)	1995-98
5.	184.0	JaMarcus Russell (6,625 • 36 games)	2004-06

#### **Career Sacks**

11.	17	Arden Key	Active
	18	Michael Brooks	1983-86
10.	18	James Gillyard	1992-95
9.	18.5	Tyson Jackson	2006-09
	19	Chuck Wiley	1994-97
	19	Marcus Spears	2001-04
6.	19	Sam Montgomery	2010-12
	20	Jarvis Green	1998-01
4.	20	Melvin Oliver	2002-05
3.	21	Gabe Northern	1992-95
2.	23	Ron Sancho	1985-88
1.	25	Rydell Melancon	1980-83
Caree	er Sacks		

#### **Career Forced Fumbles**


Кеу	Active	
oleman	2006-09	
levis	2007-2010	
ious Mingo	2010-12	
Martin	2011-14	
I	1985-88	
orthern	1992-95	
oman	1996-99	
ce LeBlanc	1996-99	
Sheppard	2007-10	
nsmith	2004-07	
Mathieu	2010-11	
	4.11.1	



## 2017 LSU FOOTBALL COACHING STAFF RADIO/TV CHART



Ed Orgeron Head Coach



Pete Jenkins Defensive Line



Dave Aranda Associate Head Coach/ Defensive Coordinator/ Inside Linebackers



Dennis Johnson Outside Linebackers



Matt Canada Offensive Coordinator/ Quarterbacks



Mickey Joseph Wide Receivers



Steve Ensminger Tight Ends



Corey Raymond Defensive Backs



**Jeff Grimes** Offensive Line/ Running Game Coordinator



**Tommie Robinson** Assistant Head Coach/Running Backs

## "DEATH VALLEY IS THE POUND-FOR-POUND KING OF NOISE IN COLLEGE FOOTBALL." - Bruce Feldman, FoxSports.com



#### 74-12 Home record since 2005

414-149-18 All-time record

**327-106-13** All-time night record (.747)

## 55-6

Saturday night record since 2005

## 36-0

Record in non-conference home games since 2005

## 48

Consecutive home wins over nonconference teams dating back to 2001

## 51

Years ranked in the top 10 in national attendance

## 94th

Year of LSU Football in Tiger Stadium dating back to 1924

## 14

Undefeated home seasons

## 105

Times the crowd has exceeded 90,000 for a game

## 80-10

Saturday night record since 2000

## 11

Trips by the ESPN "College GameDay" crew

## 102,321

Stadium capacity and largest attendance set seven times since 2014

# **Tiger Stadium**

## **COLLEGE FOOTBALL'S ULTIMATE SETTING**

## Notables

- LSU began playing football in Tiger Stadium in 1924 and is currently in its 93rd year in the venerable stadium. This season marks the 86th year LSU has played under the lights in Death Valley. The Tigers defeated Spring Hill, 35-0, on Oct. 3, 1931 in the first night game in the stadium's history.
- LSU's last non-conference home loss was to UAB on Sept. 23, 2000.
- LSU has won 47 consecutive home games over non-conference opponents.

## **Quotables**

"I'm not sure what it was like to walk into the Coliseum, but I bet it was something like this. The best place in the world to watch a sporting event."

## - Wright Thompson, ESPN Senior Writer

"Dark. That combined with Tiger Stadium on a Saturday night is something loud, strange and holy. There is noise everywhere in stadiums from Eugene to Tuscaloosa. Only in Baton Rouge is there a living, breathing being lurking in its grand, old stadium."

## - Dennis Dodd, CBSSports.com

"Best stadium -- Tiger Stadium, LSU. The pregame festivities, the deafening noise -- there's no other place like it."

#### - Matt Hayes, Sporting News

"For three hours on Saturday night, I don't know that there has ever been an atmosphere in sports that I've been a part of that was as memorable to me. When you're there, you don't want to miss anything."

#### - Scott Van Pelt, ESPN

## @LSUfootball

## THE FACTS

Year Built: 1924 Capacity: 102,321 Largest Crowd: 102,321 (seven times since 2014) First Game: vs. Tulane, 11/25/24 First Night Game: vs. Spring Hill, 10/3/31

#### NATIONAL STADIUM CAPACITIES

1. Michigan	Michigan	109,901
2. Penn State	Beaver	106,572
3. Texas A&M	Kyle Field	106,512
4. Ohio State	Ohio	104,944
5. Tennessee	Neyland	102,455
6. LSU	Tiger	102,321
<b>6. LSU</b> 7. Alabama	<b>Tiger</b> Bryant-Denny	<b>102,321</b> 101,821
		1 1 1 1 1 1 1 1 1 1 1 1 1 1 1 1 1 1 1
7. Alabama	Bryant-Denny	101,821

## **The Last Meeting**



September 17, 2016 • Tiger Stadium • Baton Rouge, La.

## **Gold-Clad LSU Holds off State**

Leonard Fournette had 147 rushing yards and scored twice and first-time starting quarterback Danny Etling threw for 215 yards, as LSU built a 20-point lead before holding off a rally by Mississippi State, 23-20. LSU led 23-3 after dominating the first 30 minutes of play. The Tigers held a 282-80 advantage in total offense in the first half. Mississippi State used an onside kick recovery to score twice in 40 seconds late in the fourth quarter. However, LSU linebacker Arden Key came up with LSU's fifth sack of the night and forced a fumble to seal the victory. Etling completed 19-of-30 passes for 215 yards with a touchdown. He became the 13th-straight Tiger quarterback to win his first start in Tiger Stadium. Fournette ran 28 times for 17 yards with touchdown runs of 5 and 25 yards in the first half. LSU outgained Mississippi State, 392-270, while converting 7-of-16 third downs. The Bulldogs managed only 1-of-14 third-down conversions. On the ground, LSU out gained the Bulldogs, 177-56. LSU grabbed a 7-0 lead at the 9:28 mark of the first quarter when Etling hit wide receiver DJ Chark on a 37-vard touchdown connection in the back of the north endzone. The aerial culminated a seven-play, 64-yard drive and marked Chark's first career TD reception. Fournette dashed 25 yards for a touchdown with 8:25 remaining in the second quarter to give the Tigers a 20-0 lead after Colby Delahoussaye's PAT attempt was blocked. Delahoussaye booted a 27-yard field goal in the second quarter to lift LSU to 23-3. The Bulldogs recovered an onside kick and needed only two plays to pull within a field goal in the fourth quarter. Damian Williams completed passes of 25 and seven yards to Fred Ross, who leaped into the endzone with 3:30 to play. The Tigers defense came to life on the final series, forcing Williams into consecutive incomplete passes before Key came up with a game-clinching sack on fourth down with 42 seconds to play.

## **STATISTICAL** COMPARISON

			CONF.(FBS)	RANKING
Category	LSU	MSU	LSU	MSU
Record:	2-0	2-0		
Conference:	0-0	0-0		
3rd Down Conversion:	.455	.440	8(44)	9(53)
Opp. 3rd Down Conversion:	.208	.207	3(14)	2(12)
4th Down Conversion	.500	.500	5(55)	5(55)
4th Down Conversion Defense	.250	.500	4(36)	5(54)
Fewest Penalties	21	12	14(120)	10(66)
Fewest Penalty Yards	160	99	13(107)	9(63)
1st Down Defense	18	22	1(6)	4(17)
1st Down Offense	48	50	4(32)	2(23)
Kickoff Return Defense	20.50	15.75	10(72)	3(19)
Kickoff Returns	23.25	19.83	7(40)	11(78)
Net Punting	39.00	43.50	8(60)	6(21)
Passing Offense	207.5	203.0	5(84)	6(89)
Passing Yards Allowed	138.0	89.0	6(24)	1(4)
Punt Returns	19.8	7.00	1(11)	7(55)
Punt Return Defense	0.00	0.00	2(6)	2(6)
Red Zone Offense	750	.833	11(99)	7(74)
Red Zone Defense	1.000	.600	11(94)	5(19)
Rushing Defense	31.5	85.0	1(1)	7(26)
Rushing Offense	259.0	304.0	3(18)	1(11)
Sacks Allowed	1.00	0.00	4(24)	1(1)
Scoring Defense	5.0	27.0	2(6)	4(13)
Scoring Offense	36.0	13.0	5(45)	1(8)
Passing Efficiency	172.67	151.61	4(21)	6(36)
Passing Efficiency Defense	78.90	84.87	2(9)	3(12)
Sacks 4.00	2.50	3(10)	5(36)	
Tackles for Loss	5.5	8.0	11(77)	4(28)
Time of Possession	37:13	28:08	1(4)	10(85)
Total Defense	169.5	174.0	2(5)	3(6)
Total Offense	466.5	507.0	4(38)	3(24)
Turnover Margin	1.50	1.00	5(16)	7(25)
Turnovers Gained	3	3	5(52)	5(52)
Turnovers Lost	0	1	1(1)	5(12)

#### Series Record: Series Notes:

#### LSU leads 73-34-3

LSU and Mississippi State meet for the 111th time on Saturday with the Tigers leading the series 73-34-3 ... LSU has won 16 of the last 17 meetings with the Bulldogs with the exception coming in 2014 in Tiger Stadium ... LSU has won eight straight games over Mississippi State in Starkville, which includes a 21-19 victory the last time the teams played there in 2015 ... LSU won in Tiger Stadium, 23-20, last year ... Mississippi State's only win over LSU since 1999 came in 2014 in Tiger Stadium by a 34-29 margin ... That victory snapped a 14-game LSU winning streak in the series ... Last three games have been decided by a total of 10 points ... LSU goes into the State game ranked in the Top 25 for the 16th straight season, a streak that extends back to 2002 ... LSU is opening its SEC slate against Mississippi State for the fourth straight year and the fifth time in seven years ... With 73 wins in the series, LSU has more victories over Mississippi State than any other team in the history of the Tiger program ... The next closest is the 69 wins LSU has against Tulane ... The LSU-State series dates back to a 52-0 Tiger win in 1896 ... LSU is 15-6-1 all-time in games played in Starkville.

## The Series: LSU leads 73-34-3

Year Results	Date (Site)	1933 LSU, 21-6	Nov. 25 at Monroe	1963 MSU, 7-6	Nov. 16 at Jackson	1992 LSU, 24-3	Sept. 12 at Baton Rouge
1954 W, 26-19	November 6 (LSU)	1934 LSU, 25-3	Nov. 3 at Baton Rouge	1964 LSU, 14-10	Nov. 14 at Baton Rouge	1993 LSU, 18-16	Sept. 11 at Starkville
1896 LSU, 52-0	Nov. 20 at Baton Rouge	1935 LSU, 28-13	Nov. 9 at Baton Rouge	1965 LSU, 37-20	Nov. 13 at Baton Rouge	1994 LSU, 44-24	Sept. 10 at Baton Rouge
1902 LSU, 6-0	Nov. 27 at Starkville	1936 LSU, 12-0	Nov. 7 at Baton Rouge	1966 LSU, 17-7	Nov. 12 at Baton Rouge	1995 LSU, 34-16	Sept. 9 at Starkville
1903 MSU, 11-0	Nov. 7 at Starkville	1937 LSU, 41-0	Nov. 6 at Baton Rouge	1967 LSU, 55-0	Nov. 18 at Baton Rouge	1996 LSU, 28-20	Oct. 26 at Baton Rouge
1905 LSU, 15-0	Dec. 1 at Baton Rouge	1938 LSU, 32-7	Nov. 5 at Baton Rouge	1968 LSU, 20-16	Nov. 16 at Baton Rouge	1997 LSU, 24-9	Sept. 13 at Starkville
1906 Tie, 0-0	Oct. 27 at Columbus	1939 MSU, 15-12	Nov. 11 at Baton Rouge	1969 LSU, 61-6	Nov. 15 at Baton Rouge	1998 LSU, 41-6	Oct. 24 at Baton Rouge
1907 LSU, 23-1	1 Nov. 9 at Baton Rouge	1940 MSU, 22-7	Nov. 9 at Baton Rouge	1970 LSU, 38-7	Nov. 14 at Baton Rouge	1999 MSU, 17-16	Oct. 23 at Starkville
1908 LSU, 50-0	Nov. 7 at Baton Rouge	1941 Tie, 0-0	Oct. 11 at Baton Rouge	1971 LSU, 28-3	Nov. 13 at Jackson	2000 LSU, 45-38(0	DT) Oct. 21 at Baton Rouge
1909 LSU, 15-0	Oct. 16 at Baton Rouge	1942 LSU, 16-6	Oct. 10 at Baton Rouge	1972 LSU, 28-14	Nov. 18 at Baton Rouge	2001 LSU, 42-0	Oct. 20 at Starkville
1910 MSU, 3-0	Oct. 21 at Columbus	1944 MSU, 13-6	Oct. 21 at Baton Rouge	1973 LSU, 26-7	Nov. 17 at Baton Rouge	2002 LSU 31-13	Sept. 28 at Baton Rouge
1911 MSU, 6-0	Nov. 12 at Gulfport	1945 MSU, 27-20	Nov. 10 at Baton Rouge	1974 MSU, 7-6	Nov. 16 at Jackson	2003 LSU, 41-6	Sept. 27 at Starkville
1912 MSU, 7-0	Nov. 2 at Baton Rouge	1946 LSU, 13-6	Oct. 5 at Baton Rouge	*1975 MSU, 16-6	Nov. 15 at Baton Rouge	2004 LSU, 51-0	Sept. 25 at Baton Rouge
1913 Tie, 0-0	Nov. 15 at Starkville	1947 LSU, 21-6	Nov. 15 at Baton Rouge	*1976 MSU, 21-13	Nov. 13 at Jackson	2005 LSU, 37-7	Oct. 1 at Starkville
1915 LSU, 10-0	Oct. 29 at Baton Rouge	1948 MSU, 7-0	Nov. 13 at Baton Rouge	1977 LSU, 27-24	Nov. 12 at Baton Rouge	2006 LSU, 48-17	Sept. 30 at Baton Rouge
1916 LSU, 13-3	Nov. 12 at Starkville	1949 LSU, 34-7	Nov. 12 at Baton Rouge	1978 MSU, 16-14	Nov. 18 at Jackson	2007 LSU, 45-0	Aug. 30 at Starkville
1917 MSU, 9-0	Nov. 29 at Baton Rouge	1950 MSU, 13-7	Nov. 18 at Baton Rouge	1979 LSU, 21-3	Nov. 17 at Baton Rouge	2008 LSU, 34-24	Sept. 27 at Baton Rouge
1919 MSU, 6-0	Nov. 1 at Starkville	1951 LSU, 3-0	Nov. 17 at Baton Rouge	1980 MSU, 55-31 M	Nov. 15 at Jackson	2009 LSU 30-26	Sept. 26 at Starkville
1920 MSU, 12-7	Oct. 23 at Baton Rouge	1952 MSU, 33-14	Nov. 15 at Baton Rouge	1981 MSU, 17-9	Nov. 14 at Baton Rouge	2010 LSU, 29-7	Sept. 18 at Baton Rouge
1921 LSU, 17-14	Dec. 3 at Starkville	1953 MSU, 26-13	Nov. 14 at Baton Rouge	1982 MSU, 27-24	Nov. 13 at Starkville	2011 LSU, 19-6	Sept. 15 at Starkville
1922 MSU, 7-0	Nov. 18 at Baton Rouge	1954 MSU, 25-0	Nov. 13 at Baton Rouge	1983 MSU, 45-261	Nov. 12 at Baton Rouge	2012 LSU, 37-17	Nov. 10 at Baton Rouge
1923 MSU, 14-7	Dec. 1 at Starkville	1955 LSU, 34-7	Nov. 12 at Baton Rouge	1984 MSU, 16-14	Nov. 17 at Starkville	2013 LSU, 59-26	Oct. 5 at Starkville
1926 MSU, 7-6	Oct. 23 at Jackson	1956 MSU, 32-13	Nov. 17 at Baton Rouge	1985 LSU, 17-15	Nov. 16 at Baton Rouge	2014 MSU, 32-29	Sept. 20 at Baton Rouge
1927 LSU, 9-7	Oct. 22 at Jackson	1957 MSU, 14-6	Nov. 16 at Baton Rouge	1986 LSU, 47-0	Nov. 15 at Jackson	2015 LSU, 19-17	Sept. 12 at Starkville
1928 LSU, 31-0	Oct. 20 at Jackson	1958 LSU, 7-6	Nov. 15 at Jackson	1987 LSU, 34-14	Nov. 14 at Baton Rouge	2016 LSU, 23-20	Sept. 17 at Baton Rouge
1929 LSU, 31-6	Oct. 19 at Jackson	1959 LSU, 27-0	Nov. 14 at Baton Rouge	1988 LSU, 20-3	Nov. 12 at Starkville	*- Forfeited to LSU b	DY NCAA
1930 MSU, 8-6	Oct. 18 at Jackson	1960 LSU, 7-3	Nov. 12 at Baton Rouge	1989 LSU, 44-20	Nov. 18 at Baton Rouge		
1931 LSU, 31-0	Oct. 17 at Baton Rouge	1961 LSU, 14-6	Nov. 18 at Baton Rouge	1990 MSU, 34-22	Nov. 17 at Jackson		
1932 LSU, 24-0	Oct. 15 at Monroe	1962 LSU, 28-0	Nov. 17 at Jackson	1991 MSU, 28-19	Nov. 16 at Baton Rouge		



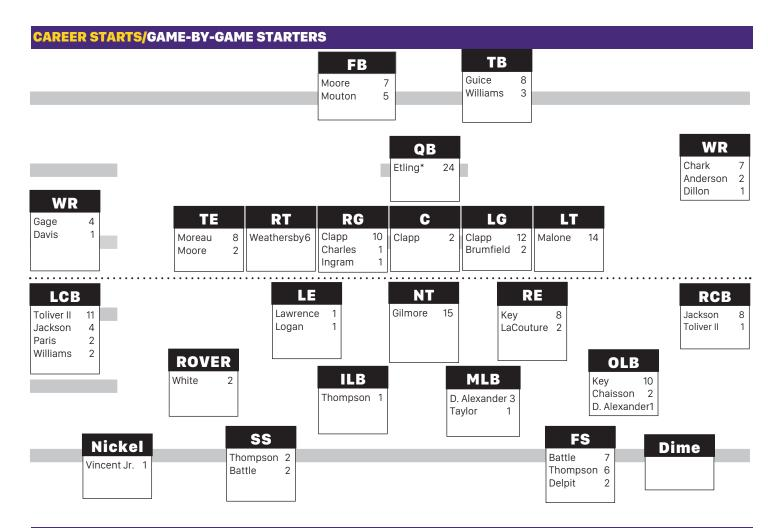
# LSU Tigers Depth Chart

LT       63       KJ Malone       6-4       3321       Sr3L         LG       78       Garrett Brumfield       6-3       299       Jr2L         C       64       Will Clapp       6-5       314       Jr2L         C       64       Will Clapp       6-5       314       Jr2L         C       64       Will Clapp       6-5       314       Jr2L         RG       70       Ed Ingram       6-4       316       FrRS         RG       70       Ed Ingram       6-4       314       FrRS         RG       70       Ed Ingram       6-4       314       FrRS         RT       66       Toby Weathersby       6-6       308       Jr2L         RT       66       Toby Weathersby       6-6       308       Jr2L         MR       84       Foster Moreau       6-6       255       Jr2L         MR       70       DJ Chark       6-7       262       FrRS         WR       7       DJ Chark       6-2       180       Sr1L         WR       70       DJ Chark       6-4       198       Sr1L         WR       10 <t< th=""><th>OFFENSE</th><th></th><th></th><th></th><th></th><th></th></t<>	OFFENSE					
71         Donovaughn Campbell6-4         343         So1L           C         64         Will Clapp Lloyd Cushenberry         6-5         314         Jr2L FrRS           RG -OR-         70         Ed Ingram Saahdiq Charles Lloyd Cushenberry         6-4         314         FrHS Saahdiq Charles           RT         66         Toby Weathersby Lloyd Cushenberry         6-6         308         Jr2L FrRS           RT         66         Toby Weathersby Austin Deculus         6-6         308         Jr2L FrRS           TE/F         18         John David Moore Foster Moreau David Ducre Jamal Petigrew Tory Carter         6-4         236         Sr3L Jr1L           WR         7         DJ Chark Justin Jefferson         6-4         198         Sr2L FrRS           WR         73         DJ Chark Justin Jefferson         6-6         184         Sr1L           WR         7         DJ Chark Stephen Sullivan         6-6         184         Sr1L           WR         19         Derrick Dillon Drake Davis         5-11         178         So1L           QB         16         Danny Etling Myles Brennan Lowell Narcisse         6-3         215         Sr1L FrHS           RB         58         Derrius Guice Darrel	LT			÷ .		
79         Lloyd Cushenberry         6-4         316         FrRS           RG         70         Ed Ingram         6-4         314         FrHS           -OR-         77         Saahdiq Charles         6-5         321         FrHS           79         Lloyd Cushenberry         6-6         308         Jr2L           RT         66         Toby Weathersby         6-6         308         Jr2L           FrRS         Austin Deculus         6-6         308         Jr2L           TE/F         18         John David Moore         6-4         236         Sr3L           WR         7         DJ Chark         6-6         255         Jr1L           80         Jamal Petigrew         6-7         262         FrRS           WR         7         DJ Chark         6-1         198         Sr2L           WR         732         Justin Jefferson         6-1         184         Sr1L           WR         10         Stephen Sullivan         6-6         184         So1L           WR         19         Derrick Dillon         5-11         178         So2L           QB         16         Danny Etling	LG					
-OR-       77       Saahdiq Charles Lloyd Cushenberry       6-5       321       FrHS         RT       66       Toby Weathersby Austin Deculus       6-6       308       Jr2L         TE/F       18       John David Moore Foster Moreau 41       6-4       236       Sr3L         WR       7       DJ Chark Justin Jefferson       6-4       236       Sr3L         WR       7       DJ Chark Justin Jefferson       6-4       198       Sr2L FrHS         WR       7       DJ Chark Stephen Sullivan       6-4       198       Sr2L So1L         WR       10       Stephen Sullivan       6-6       235       Sr1L So1L         WR       19       Derrick Dillon Drake Davis       5-11       178       So1L So2L         QB       16       Danny Etling Myles Brennan Lowell Narcisse       6-3       215       Sr1L FrHS         RB       5       Derrius Guice Darrel Williams Austin Jercester       5-11       218       Jr2L         RB       5       Derrius Guice Darrel Williams Austin Jercester       5-11       218       Jr2L	С					
76       Austin Deculus       6-6       324       FrRS         TE/F       18       John David Moore Foster Moreau 41       6-6       255       Jr2L Jr2L 6-0       236       Jr1L 72L 6-0         80       Jamal Petigrew 44       6-7       262       FrRS FrRS         WR       7       DJ Chark 32       6-4       198       Sr2L 180         WR       7       DJ Chark 32       6-4       198       Sr2L 180         WR       83       Russell Gage Stephen Sullivan       6-6       235       So1L So1L         WR       19       Derrick Dillon Drake Davis       5-11       178       So1L SoQL         QB       16       Danny Etling Myles Brennan 2       6-3       215       Sr1L FrHS         RB       5       Derrius Guice Darrel Williams 4       5-11       218       Jr2L Sr3L		77	Saahdiq Charles	6-5	321	FrHS
84       Foster Moreau       6-6       255       Jr2L         41       David Ducre       6-0       236       Jr1L         80       Jamal Petigrew       6-7       262       FrRS         44       Tory Carter       6-1       258       FrHS         WR       7       DJ Chark       6-4       198       Sr2L         Justin Jefferson       6-2       180       FrHS         WR       83       Russell Gage       6-0       184       Sr1L         WR       83       Russell Gage       6-0       184       Sr1L         WR       19       Derrick Dillon       5-11       178       So1L         WR       19       Derrick Dillon       5-11       178       So2L         QB       16       Danny Etling       6-3       215       Sr1L         RB       5       Derrius Guice       5-11       218       Jr2L         RB       5       Derrius Guice       5-11       218       Jr2L         RB       5       Derrius Guice       5-11       218       Jr2L         A       Nick Brossette       6-0       218       Jr2L <td>RT</td> <td></td> <td></td> <td></td> <td></td> <td></td>	RT					
32         Justin Jefferson         6-2         180         FrHS           WR         83         Russell Gage Stephen Sullivan         6-0         184 235         Sr1L           WR         19         Derrick Dillon Drake Davis         5-11         178 6-4         So1L           QB         16         Danny Etling Myles Brennan 2         6-3 Lowell Narcisse         215 6-2         Sr1L 193 231         Sr1L FrHS           RB         5 28 A         Derrius Guice Darrel Williams A         5-11 Nick Brossette         218 6-0         Jr2L 218         Jr2L	TE/F	84 41 80	Foster Moreau David Ducre Jamal Petigrew	6-6 6-0 6-7	255 236 262	Jr2L Jr1L FrRS
10Stephen Sullivan6-6235So1LWR19Derrick Dillon Drake Davis5-11178 6-4SoQLQB16 15 2Danny Etling Myles Brennan 26-3 6-4215 193 6-2Sr1L FrHS FrHSRB5 28 4Derrius Guice Darrel Williams 45-11 6-1 229 6-0218 218Jr2L Sr3L Jr2L	WR			÷ .		
14Drake Davis6-4218SoQLQB16Danny Etling Myles Brennan 26-3215 193Sr1L FrHS 6-2Sr1L 231RB5Derrius Guice Darrel Williams 45-11 RB218 193Jr2L Sr3L 6-0Jr2L 218	WR					
15         Myles Brennan         6-4         193         FrHS           2         Lowell Narcisse         6-2         231         FrHS           RB         5         Derrius Guice         5-11         218         Jr2L           28         Darrel Williams         6-1         229         Sr3L           4         Nick Brossette         6-0         218         Jr2L	WR					
28Darrel Williams6-1229Sr3L4Nick Brossette6-0218Jr2L	QB	15	Myles Brennan	6-4	193	FrHS
	RB	28 4	Darrel Williams Nick Brossette	6-1 6-0	229 218	Sr3L Jr2L

DEFENSE											
FIELD LB	23	Corey Thompson	6-2	228	Sr3L						
	45	Michael Divinity Jr.	6-2	239	So1L						
DE	90	Rashard Lawrence	6-3	300	So1L						
	96	Glen Logan	6-4	315	FrRS						
NT	99	Greg Gilmore	6-4	308	Sr2L						
	95	Ed Alexander	6-2	339	So1L						
DE	18	Christian LaCouture	6-5	292	Sr.3L						
	97	Frank Herron	6-4	312	Sr2L						
BENCH LB	4	K'Lavon Chaisson	6-4	240	FrHS						
	43	Ray Thornton	6-3	228	FrHS						
MLB	48	Donnie Alexander	6-1	230	Sr3L						
	24	Tyler Taylor	6-2	238	FrHS						
ROVER -OR-	40 6 8	Devin White Jacob Phillips Patrick Queen	6-1 6-3 6-1	248 237 220	So1L FrHS FrHS						
Nickel	15	Kary Vincent Jr.	5-10	182	FrHS						
	17	Xavier Lewis	6-0	200	So1L						
СВ	1	Donte Jackson	5-11	175	Jr2L						
	13	Jontre Kirklin	6-0	173	FrHS						
SS	26	John Battle	6-3	201	Jr2L						
	30	Eric Monroe	6-0	197	FrRS						
FS	9	Grant Delpit	6-3	201	FrHS						
	21	Ed Paris	6-1	210	Sr3L						
СВ	29	Greedy Williams	6-2	182	FrRS						
	2	Kevin Toliver II	6-3	204	Jr2L						

SPECIAL TEAMS														
Ρ	38 46	Josh Growden Zach Von Rosenberg	6-2 6-5	204 250	So1L FrRS	KOR	22 14	Clyde Edwards-Helaire Drake Davis	5-8 6-4	208 218	FrHS So1L			
PK	39	Jack Gonsoulin	5-9	165	SoSQ	PR	7	DJ Chark	6-4	198	Sr3L			
-OR-	34	Connor Culp	5-11	196	FrRS		1 19	Donte Jackson Derrick Dillon	5-11 5-11	175 178	Jr2L So.1L			
KO	36 34	Cameron Gamble Connor Culp	5-11 5-11	199 196	Sr2L FrRS	HOLD	38	Josh Growden	6-2	204	So1L			
SNP	50	Blake Ferguson	6-4	234	So1L									

@LSUfootball



OFFENSIVE GAME-BY-GAME STARTERS														
Game LT LG C RG RT TE TE RB RB WR QB														
BYU	Malone	Brumfield	Clapp	Charles	Weathersby	Moore	Moreau	Guice	Williams	Chark	Etling			
Chattanooga	Malone	Brumfield	Clapp	Ingram	Weathersby	Moore	Moreau	Guice	Dillon (WR)	Davis	Etling			
at Mississippi S	tate													
Syracuse														
Troy														
at Florida														
Auburn														
at Ole Miss														
at Alabama														
Arkansas														
at Tennessee														
Texas A&M														

DEFENSIVE GAME-BY-GAME STARTERS														
Game														
BYU	LaCouture	Gilmore	Lawrence	Chaisson	Thompson	Taylor	White	Williams	Jackson	Battle	Delpit			
Chattanooga	LaCouture	Gilmore	Logan	Chaisson	Vincent Jr. (NICK)	Alexander	White	Williams	Jackson	Battle	Delpit			
at Mississippi S	State													
Syracuse														
Troy														
at Florida														
Auburn														
at Ole Miss														
at Alabama														
Arkansas														
at Tennessee														
Texas A&M														





## **48 Donnie Alexander**

Linebacker • 6-1 • 230 • Sr. • 3L New Orleans, La. | Edna Karr High School

#### **2017 HIGHLIGHTS**

> Totaled eight tackles to match his career high in his first appearance of the season against Chattanooga (9/9)

#### **DONNIE ALEXANDER'S CAREER HIGHS**

Total tackles: 8, 3x (Last: vs. BYU, 2017; First: vs. Jacksonville State, 2016) Tackles for loss: 0.5 vs. Jacksonville State, 2016 Interceptions: 1 at Arkansas, 2016

Pass Breakups: 1, twice (Last: at Texas A&M, 2016; First: vs. Southern Miss, 2016)

	G-GS	UT	AT	тт	TFL	Sacks	PBU	QBH	INT	FF	FR
2014	12-0	0	1	1	0-0	0-0	0	0	0-0	0	0-0
2015	12-1	6	6	12	0-0	0-0	0	0	0-0	0	1-0
2016	12-2	12	29	41	0.5-1	0-0	2	2	1-14	0	0-0
2017	1-1	2	6	8	0-0	0-0	0	1	0-0	0	0
Total	38-4	22	44	66	0.5-1	0-0	2	3	1-14	0	1



## 95 Ed Alexander

Nose Tackle • 6-3 • 339 • So. • 1L Hammond, La. | St. Thomas Aquinas High School

#### 2017 HIGHLIGHTS

Matched a career high in tackles in the season opener against BYU (9/2)

#### ED ALEXANDER'S CAREER HIGHS

Total tackles: 2, 5x (Last: vs. BYU, 2017; First: at Auburn, 2016) Tackles for loss: 0.5 vs. Southern Miss, 2016

	G-GS	UT	AT	TT	TFL	Sacks	PBU	QBH	INT	FF	FR
2016	10-0	6	7	13	0.5-1	0-0	0	0	0	0	0
2017	2-0	1	2	3	0-0	0-0	0	0	0	0	0
Totals	s <b>12-0</b>	6	9	16	0.5-1	0-0	0	0	0	0	0



## 26 John Battle

Safety • 6-3 • 201 • Jr. • 2L Hallandale, Fla. | Hallandale High School

#### **2017 HIGHLIGHTS**

▶ Has started the last nine games at safety

- Finished with five tackles and his first career sack against Chattanooga (9/9)
- ▶ The Tigers' second-leading tackler with four in the season opener against BYU (9/2)

#### JOHN BATTLE'S CAREER HIGHS

Total tackles: 8 vs. Florida, 2016 Interceptions: 1 vs. South Carolina, 2015 Pass Breakups: 2 vs. Louisville, 2016 Sacks: 1 vs. Chattanooga, 2017

	G-GS	UT	AT	тт	TFL	Sacks	PBU	QBH	INT	FF	FR
2014	1-0	0	0	0	0-0	0-0	0	0	0-0	0	0-0
2015	12-0	1	4	5	0-0	0-0	1	1	1-0	1	0-0
2016	12-7	21	18	39	0-0	0-0	2	0	0-0	0	0-0
2017	2-2	6	3	9	0.5-3	0.5-3	0	0	-00	0	0-0
Total	27-9	28	25	53	0.5-3	0.5-3	3	1	1-0	1	0-0



## 15 Myles Brennan

Quarterback • 6-4 • 193 • Fr. • HS Long Beach, Miss. | St. Stanislaus High School

#### 2017 HIGHLIGHTS

▶ Has played in both games against BYU (9/2) and Chattanooga (9/9)

Passing	G-GS	CompATTINT.	YDS	TD	Long
2017	2-0	2-5-0	17	0	12

#### MYLES BRENNAN'S CAREER PASSING HIGHS

Attempts: 4 vs. Chattanooga, 2017 Completions: 1, twice (Last: vs. Chattanooga, 2017; Last: vs. BYU, 2017 Yards: 12 vs. BYU, 2017 Touchdowns: 0 Long: 12 vs. BYU, 2017



## **4** Nick Brossette

Running Back • 6-1 • 209 • Jr. • 2L Baton Rouge, La. | University High School

#### **2017 HIGHLIGHTS**

LSU's second-leading rusher with 63 yards on a career-high 11 attempts against Chattanooga (9/9)

#### NICK BROSSETTE'S CAREER RUSHING HIGHS

Attempts: 11 vs. Chattanooga, 2017 Yards: 73 vs. Missouri, 2016 Touchdowns: 0 Long: 60 vs. Missouri, 2016

#### NICK BROSSETTE'S CAREER RECEIVING HIGHS

Receptions: 1 vs. Auburn, 2015 Yards: -1 vs. Auburn, 2015 Long: 0 Touchdowns: 0

Rushing	G-GS	ATT	YDS.	TD	Long
2015	9-0	12	65	0	10
2016	12-0	15	146	0	60
2017	2-0	11	63	0	15
Total	23-0	38	273	0	60
Receiving	G-GS	REC.	YDS.	TD	Long
Receiving 2015	<b>G-GS</b> 9-0	<b>REC.</b> 1	YDS. -1	<b>TD</b> 0	Long -1
•					
2015	9-0	1	-1	0	-1



## 78 Garrett Brumfield

Offensive Guard • 6-3 • 305 • Jr. • 2L Baton Rouge, La. | University High School

SEC Offensive Lineman of the Week - BYU, Week 1

#### 2017 HIGHLIGHTS

▶ ▶ Made his first career start in the season opener at left guard against BYU and totaled a team-best 11.5 knockdowns (9/2)



## 4 K'Lavon Chaisson

Outside Linebacker • 6-4 • 240 • Fr. • HS Houston, Texas | North Shore High School

#### **2017 HIGHLIGHTS**

- ▶ Totaled a career high four tackles and two sacks against Chattanooga (9/9)
- Started the opener against BYU (9/2) and finished with three solo tackles

#### **K'LAVON CHAISSON'S CAREER HIGHS**

Total tackles: 4 vs. Chattanooga, 2017 Sacks: 2 vs. Chattanooga, 2017

	G-GS	UT	AT	тт	TFL	Sacks	PBU	QBH	INT	FF	FR
2017	2-2	5	2	7	2.5-17	2-15	0	1	0	0	0



## 7 DJ Chark

Wide Receiver • 6-4 • 198 • Sr. • 2L Alexandria, La. | Alexandria High School

#### 2017 HIGHLIGHTS

- Owns seven starts and has played in 25 games
- Recorded his first career punt return for a touchdown against Chattanooga (9/9). Also
  finished with three receptions for a career high 103 yards against the Mocs.
- Totaled four receptions for 77 yards and carried the ball twice for 11 yards in the season opener against BYU (9/2). Also the Tigers' punt returner with three for 26 yards

#### **D.J. CHARK'S CAREER RUSHING HIGHS**

Attempts: 3 vs. Florida, 2016 Yards: 79 vs. Texas Tech, 2015 Long: 79 (TD) vs. Texas Tech, 2015 Touchdowns: 1, three times (Last: at Texas A&M, 2016; First: vs. Texas Tech, 2015)

#### D.J. CHARK'S CAREER RECEIVING HIGHS

Receptions: 4 vs. BYU, 2017 Yards: 103 vs. Chattanooga, 2017 Long: 80 (TD) vs. Southern Miss, 2016 Touchdowns: 1, three times (Last: vs. Ole Miss, 2016; First: vs. Mississippi St., 2016)

#### **D.J. CHARK'S CAREER PUNT RETURN HIGHS**

Returns: 3 vs. BYU, 2017 Yards: 73 vs. Chattanooga, 2017 Long: 65 (TD) vs. Chattanooga, 2017 TD: 1 vs. Chattanooga, 2017

Receiving	G-GS	Rec.	YDS	TD	Long
2014	6-0	0	0	0	-
2015	5-0	0	0	0	-
2016	12-6	26	466	3	80
2017	2-1	7	180	0	52
Total	25-7	33	657	3	80
Rushing	G-GS	Att	YDS	TD	Long
2014	6-0	0	0	0	-
2015	5-0	1	79	1	79 (TD)
2016	12-6	12	122	2	35
2017	2-1	2	11	0	8
Total	25-7	15	212	3	79
Punt Retur	ns	No.	YDS	TD	Long
2017		5	99	1	65 (TD)



## 77 Saahdiq Charles

Offensive Line • 6-5 • 321 • Fr. • HS Jackson, Miss. | Madison-Ridgeland Academy

#### **2017 HIGHLIGHTS**

 Became the first LSU true freshman to start a season opener on the offensive line since at least World War II when he started at right guard



## 64 Will Clapp

Center/Offensive Guard • 6-5 • 314 • Jr. • 2L New Orleans, La. | Brother Martin High School

2016 First Team All-SEC (Coaches) 2016 Second Team All-SEC (Media) 2016 SEC Academic Honor Roll 2015 Freshman All-America (Sporting News, USA Today)

2015 SEC All-Freshman Team (Coaches)

#### **2017 HIGHLIGHTS**

- ▶ Has started in all 25 games he's played in.
- Finished with five knockdowns on 46 snaps against Chattanooga (9/9)
- Started his first career game at center in the season opener against BYU (9/2) and played all 79 snaps



## 34 Connor Culp

Placekicker • 5-11 • 196 • Fr. • RS Phoenix, Ariz. | Desert Vista High School

#### **2017 HIGHLIGHTS**

- Made his first career field goal from 45 yards and finished 1-for-2 in the game against Chattanooga (9/9)
- Totaled six kickoffs in his first career appearance in the season opener against BYU (9/2)

#### **CONNOR CULP'S CAREER FIELD GOAL HIGHS**

Field Goals Made: 1 vs. Chattanooga 2017 Field Goal Attempted: 2 vs. Chattanooga, 2017 Long FG: 45 vs. Chattanooga, 2017

#### **CONNOR CULP'S CAREER KICKOFF HIGHS**

Kickoffs: 6 vs. BYU, 2017 Kickoff Yards: 380 vs. BYU, 2017

Kickoff Avg.: 63.3 vs. BYU, 2017 Touchbacks: 1 vs. BYU, 2017

#### CONNOR CULP'S CAREER FIELD GOAL TOTALS

YEAR	FGM-FGA	1-19	20-29	30-39	40-49	<b>50+</b>	LG	PAT	POINTS
2017	1-2	0-0	0-0	0-0	1-2	0-0	45	4-4	7
Viekoffe		No	VDC		r D				

KICKOTTS	G	NO.	YDS	AVG	IR
2017	1	6	380	63.3	1



## 25 Drake Davis

Wide Receiver • 6-4 • 218 • So. • 1L Baton Rouge, La. | IMG Academy

#### **2017 HIGHLIGHTS**

 Made his first start against Chattanooga (9/9) and recorded his first career touchdown on a 36-yd pass from Etling.

#### DRAKE DAVIS' CAREER RECEIVING HIGHS

Receptions: 1, twice (Last: vs. Chattanooga, 2017; First: vs. Jacksonville State, 2016 Yards: 36 vs. Chattanooga 2017 Long: 36 vs. Chattanooga 2017 Touchdowns: 1 vs. Chattanooga, 2017

Receiving	G-GS	Rec.	YDS.	TD.	Long
2016	6-0	1	19	0	19
2017	2-1	1	36	1	36
Total	8-1	2	55	1	36
Rushing	G-GS	ATT	YDS	TD	Long
Rushing 2016	<b>G-GS</b> 6-0	<b>ATT</b> 1	<b>YDS</b> 4	<b>TD</b> 0	<b>Long</b> 4



## 9 Grant Delpit

Safety • 6-3 • 201 • Fr. HS Houston, Texas | IMG Academy

#### 2017 HIGHLIGHTS

LSU's starting free safety in games against BYU (9/2) and Chattanooga (9/9)

#### **GRANT DELPIT'S CAREER HIGHS**

Tackles: 4 vs. Chattanooga, 2017

	G-GS	UT	AT	тт	TFL	Sacks	PBU	QBH	INT	FF	FR
2017	2-2	3	3	6	0-0	0-0	1	0	0-0	0	0



## **19 Derrick Dillon**

Wide Receiver • 5-11 • 178 • So. • 1L Franklinton, La. | Pine High School

#### **2017 HIGHLIGHTS**

- Earned his first career start in the home opener against Chattanooga (9/9)
- Saw his first action at wide receiver and totaled a pair of receptions for 22 yards and a carry for eight yards against BYU (9/2)

#### DERRICK DILLON'S CAREER RECEIVING HIGHS

Receptions: 2 vs. BYU, 2017 Yards: 21 vs. BYU, 2017 Long: 11 vs. BYU, 2017

<b>Rushing</b>	<b>G-GS</b>	<b>ATT</b>	YDS	<b>TD</b>	<b>Long</b>
2016	8-0	0	0	0	0
2017	2-1	1	8	0	8
<b>Total</b>	<b>10-1</b>	<b>1</b>	8	<b>0</b>	<b>8</b>
<b>Receiving</b> 2016	<b>G-GS</b>	<b>REC</b>	<b>YDS</b>	<b>TD</b>	Long
	8-0	0	0	0	0
2016	2-1	2	21	0	11
<b>Total</b>	<b>10-1</b>	1	<b>8</b>	0	8



## 32 Clyde Edwards-Helaire

Running Back • 5-8 • 208 • Fr. • HS Baton Rouge, La. | Catholic HS

#### 2017 HIGHLIGHTS

- ▶ Returned three kickoffs for 72 total yards against Chattanooga (9/9)
- ▶ Totaled 28 yards on six carries and 19 yards on two receptions in the season opener against BYU (9/2)

#### **CLYDE EDWARDS-HELAIRE'S CAREER RUSHING HIGHS**

Attempts: 6 vs. BYU, 2017 Yards: 30 vs. BYU, 2017 Long: 10 vs. BYU, 2017

#### CLYDE EDWARDS-HELAIRE'S CAREER RECEIVING HIGHS

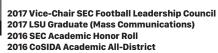
Receptions: 2 vs. BYU, 2017 Yards: 19 vs. BYU, 2017 Long: 12 vs. BYU, 2017

Rushing	<b>G-GS</b>	<b>ATT</b>	<b>YDS</b>	<b>TD</b>	<b>Long</b>
2017	1-0	6	28	0	10
Receiving	<b>G-GS</b>	<b>REC</b>	<b>YDS</b>	<b>TD</b>	<b>Long</b>
2016	1-0	2	19	0	12
Kick Return	ns G	<b>No.</b>	<b>YDS</b>	<b>TD</b>	<b>Long</b>
2016	2	3	72	0	26



## **16 Danny Etling**

Quarterback • 6-3 • 215 • Sr. • 1L Terre Haute, Ind. | South Vigo HS/Purdue



2016 SEC Community Service Team

#### **2017 HIGHLIGHTS**

- ▶ LSU's starting quarterback in 12 games and owns a record of 9-3
- Threw for 227 yards and a touchdown on eight completions against Chattanooga (9/9). Ended the night with five passes of 20 yards or more.
- Finished 14-for-17 for 171 yards in the season opener against BYU (9/2)

#### DANNY ETLING'S LSU CAREER PASSING HIGHS

Attempts: 30, twice (Last: vs. Missouri, 2016; First: vs. Mississippi State, 2016) Completions: 20 at Texas A&M, 2016 Yards: 324 at Texas A&M, 2016 Touchdowns: 3 vs. Southern Miss, 2016 Long: 80 vs. Southern Miss (TD), 2016

#### DANNY ETLING'S LSU CAREER RUSHING HIGHS

Attempts: 3, four times (Last: at Arkansas, 2016; First: vs. Jacksonville State, 2016) Yards: 23, twice (Last: at Auburn, 2016, First: vs. Mississippi State, 2016) Touchdowns: 1 vs. Jacksonville State, 2016 Long: 14 vs. Missouri, 2016

Passing	G-GS	Comp	ATTINT.	YDS	TD	Long
2013 (Purdue)	8-7	149-267	<b>'</b> -7	1,690	10	80 (TD)
2014 (Purdue)	5-5	89-162-	5	800	6	44
Purdue Totals	13-12	238-42	9-12	2,490	16	80 (TD)
2015 (LSU)	Transfe	Season				
2016 (LSU)	11-10	160-269	9-5	2,123	11	80 (TD)
2017	2-2	22-31-0		398	1	52
Total	26-24	420-72	9-17	5,011	28	80 (TD)
Rushing	G-GS	ATT	YDS	TD	Long	
2016	11-10	41	46	1	18	
2017	2-2	6	9	0	10	
Total	26-24	47	55	5	27	



## 83 Russell Gage

Wide Receiver • 6-0 • 184 • Sr. • 1L Baton Rouge, La. | Redemptorist High School

#### 2017 HIGHLIGHTS

Totaled two receptions for 36 yards, including a career-long of 32 in the season opener against BYU (9/2). Also carried the ball for the first time in his career and finished with 24 yards

#### **RUSSELL GAGE'S CAREER RECEIVING HIGHS**

Receptions: 5 vs. Texas A&M, 2016 Yards: 62 vs. Texas A&M, 2016 Long: 32 vs. BYU, 2017 TDs: 1 vs. Texas A&M, 2016

	G-GS	REC	YDS	TD	Long
2016	11-4	5	62	1	24
2017	2-0	5	56	0	32
Total	14-4	12	118	1	32



## 99 Greg Gilmore

Nose Tackle • 6-4 • 308 • Sr. • 2L Hope Mills, N.C. | South View High School

#### **2017 HIGHLIGHTS**

- An experience member of the defensive line with 15 career starts and 32 games played.
- Recorded a pair of tackles and a half sack for four yards against Chattanooga (9/9)
- Totaled one tackle and a half sack in the season opener against BYU (9/2)

#### **GREG GILMORE'S CAREER HIGHS**

Total tackles: 6 vs. Southern Miss, 2016 Tackles for a loss: 1.0 at Syracuse, 2015 Sacks: 1.0 at Syracuse, 2015

	G-GS	UT	AT	тт	TFL	Sacks	PBU	QBH	INT	FF	FR
2014	6-0	1	3	4	0.5-3	0.5-3	0	0	0-0	0	0-0
2015	12-1	4	9	13	1.5-10	1.0-8	0	1	0-0	0	0-0
2016	12-12	5	29	34	1.0-7	1.0-7	1	1	0-0	0	0-0
2017	2-2	0	3	3	1.0-7	1.0-7	0	0	0-0	0	0-0
Total	32-15	10	44	54	4.0-27	1.0-7	1	2	0-0	0	0-0



## 39 Jack Gonsoulin

Placekicker • 5-9 • 165 • So. • SQ Baton Rouge, La. | Catholic High School

2016 SEC Academic Honor Roll

#### 2017 HIGHLIGHTS

Connected on field goals of 23 and 29 yards on three attempts against BYU (9/2)

#### **JACK GONSOULIN'S CAREER HIGHS**

Field Goals Made: 2 vs. BYU, 2017 Field Goal Attempted: 3, vs. BYU, 2017 Long FG: 29 vs. BYU, 2017

#### JACK GONSOULIN'S CAREER FIELD GOAL TOTALS

YEAR	FGM-FGA	1-19	20-29	30-39	40-49	50+	LG	PAT	POINTS
2016	0-0	0-0	0-0	0-0	0-0	0-0	0-0	1-1	1
2017	2-4	0-0	2-2	0-1	0-1	0-0	29	4-4	11
TOTAL	2-4	0-0	0-0	0-0	0-1	0-0	29	5-5	12



## 38 Josh Growden

Punter • 6-2 • 204 • So. • 1L Sydney Australia | Clare High School

2016 SEC All-Freshman Team (Coaches) 2016 SEC Co-Special Teams Player of the Week (vs. Mississippi State)

2016 SEC Academic Honor Roll

2015 SEC First-Year Academic Honor Roll

#### 2017 HIGHLIGHTS

▶ The Tigers' starting punter in 14 games

#### JOSH GROWDEN'S CAREER HIGHS

Punts: 8 vs. Alabama, 2016 Punting Yards: 336 vs. Alabama, 2016 Punting Avg.: 58.0 vs. Southern Miss, 2016 Long: 68 vs. Southern Miss, 2016

	G	NO.	Yards	AVG	Long
2016	12	57	2357	41.4	68
2017	2	3	114	38.0	45
Total	13	60	2471	41.2	68



## **5 Derrius Guice**

Running Back • 5-11 • 218 • Jr. • 2L Baton Rouge, La. | Catholic High School

2016 Citrus Bowl MVP 2016 First Team All-America (Scout) 2016 First Team All-SEC (SEC Coaches, Associated Press) 2016 Second Team All-SEC – All Purpose (SEC Coaches)

2016 Walter Camp National Player of the Week (at Texas A&M) 2016 SEC Offensive Player of the Week (vs. Missouri, at Arkansas, at Texas A&M) 2015 SEC All-Freshman Team (SEC Coaches) 2015 SEC Freshman of the Week (vs. South Carolina)

#### **2017 HIGHLIGHTS**

- ▶ Totaled 102 yards and two touchdowns on 15 attempts against Chattanooga (9/9)
- Opened the season against BYU (9/2) with 122 yards and a pair of touchdowns on 27 attempts
- Has now rushed for 100 or more yards nine times in his career. LSU is 9-0 in those games.
- ▶ Became the 16th player in school history to surpass 2,000 career rushing yards.

#### **DERRIUS GUICE'S CAREER RUSHING HIGHS**

Attempts: 37 at Texas A&M, 2016 Yards: 292 at Texas A&M, 2016 Touchdowns: 3 vs. Missouri, 2016 Long: 96 at Arkansas, 2016

#### **DERRIUS GUICE'S CAREER RECEIVING HIGHS**

Receptions: 3 vs. Louisville, 2016 (Citrus Bowl) Yards: 29 vs. Florida, 2016 Long: 29 vs. Florida, 2016 Touchdowns: 1 vs. Louisville, 2016 (Citrus Bowl)

#### **DERRIUS GUICE'S SCHOOL RECORDS**

Longest rushing touchdown: 96 yards at Arkansas, 2016 Most rushing yards in a game: 285 yards at Texas A&M, 2016

#### DERRIUS GUICE'S 100-YARD RUSHING GAMES 2015

161 yards vs. South Carolina

#### 2016

155 yards vs. Jacksonville State 163 yards vs. Missouri 162 yards vs. Southern Miss 252 yards at Arkansas 285 yards at Texas A&M 138 yards vs. Louisville (Citrus Bowl)

#### 2017

122 yards vs. BYU 102 vs. Chattanooga



<b>Rushing</b> 2015 2016 2017 <b>Total</b>	<b>G-GS</b> 12-0 12-6 2-2 <b>26-8</b>	<b>ATT</b> 51 183 42 <b>276</b>	<b>YDS</b> 436 1387 224 <b>2047</b>	<b>TD</b> 3 15 4 <b>22</b>	Long 50 (TD) 96 (TD) 25 96 (TD)
Receiving	G-GS	REC	YDS	TD	Long
2015	12-0	5	20	0	10
2016	12-6	9	106	1	29
2017	1-1	1	4	0	4
Total	25-7	15	130	1	29



## 97 Frank Herron

Defensive End • 6-4 • 312 • Sr. • 2L Memphis, Tenn. | Memphis Central High School

2017 LSU Graduate (Interdisciplinary Studies)

#### **2017 HIGHLIGHTS**

▶ Has not seen action in either of LSU's games

#### FRANK HERRON'S CAREER HIGHS

Total tackles: 8 vs. Texas A&M, 2015 Tackles for loss: 1.0, 4x (Last: vs. Alabama, 2016; First: vs. Auburn, 2015) Sacks: 1.0, twice (Last: vs. Alabama, 2016; First: vs. Auburn, 2015) Forced Fumble: 1, twice (Last: vs. Alabama, 2016; First: vs. Auburn, 2015)

	G-GS	UT	AT	тт	TFL	Sacks	PBU	QBH	INT	FF	FR
2013	REDSH	HRT S	EASON								
2014	4-0	2	1	3	0	0	0	0	0	0	0
2016	10-0	6	14	20	2.0-7	1.0-5	0	0	0	1	0
Total	26-0	17	29	46	4.0-20	2.0-14	0	1	0	2	1



## 1 Donte Jackson

Defensive Back • 5-11 • 175 • Jr. • 2L Metairie, La. | Riverdale High School

#### **2017 HIGHLIGHTS**

- LSU's starting cornerback in the last 13 games and 14 games in his career
- Finished with four tackles against Chattanooga (9/9)

#### **DONTE JACKSON'S CAREER HIGHS**

Total tackles: 7 vs. Alabama, 2016 Tackles for loss: 0.5 vs. Texas Tech, 2015 Interceptions: 1, 3x (Last: vs. Ole Miss, 2016, First: vs. Texas A&M, 2015)

DEFENSE	G-GS	UT	AT	TT	TFL	Sacks	PBU	QBH	INT	FF	FR
2015	12-1	21	5	26	0.5-5	0	3	0	1-0	0	1-0
2016	12-11	32	7	39	0-0	0	10	0	2-40	1	0-0
2017	2-2	4	2	2	0.5-2	0	0	0	0-0	0	0-0
Total	26-14	57	14	67	1.0-7	0	13	0	3-40	1	1-0
Kick Dotu	rn	6-69		ATT	VDC	то	Long				

Kick Return	G-GS	ATT	YDS	TD	Long	
2015	12-1	8	164	0	27	
2016	12-11	7	164	0	40	
Total	24-12	15	328	0	40	
			1/20			
Punt Return	G-GS	ATT	YDS	TD	Long	
2015	<b>G-GS</b> 12-1	<b>ATT</b> 8	<b>YDS</b> 164	т <b>D</b> 0	Long 6	
					•	



## 49 Arden Key

Linebacker • 6-6 • 265 • Jr. • 2L Atlanta, Ga. | Hapeville Charter Academy

2016 First Team All-SEC (AP) 2016 Second Team All-SEC (Coaches) 2015 Freshman All-America (ESPN.com, 247Sports)

2015 SEC All-Freshman Team (Coaches)

#### **2017 HIGHLIGHTS**

▶ Has not seen action in either of LSU's games against Chattanooga or BYU.

#### **ARDEN KEY'S CAREER HIGHS**

Total tackles: 8, twice (Last: vs. Florida, 2016; First: vs. Texas A&M, 2015 Tackles for loss: 2.5 vs. Mississippi State, 2016 Sacks: 2.0, twice (Last: vs. Louisville, 2016; First: vs. Mississippi State, 2016)



## **18 Christian LaCouture**

Defensive End • 6-5 • 292 • Sr. • 3L Lincoln, Neb. | Lincoln Southwest High School

2016 LSU Graduate (Sport Administration) 2015 SEC Academic Honor Roll 2014 SEC Academic Honor Roll

#### 2017 HIGHLIGHTS

- ▶ The Tigers' starting defensive end in both games of 2017
- Finished with a season-high three tackles against Chattanooga (2017)

#### CHRISTIAN LaCOUTURE'S CAREER HIGHS

Total tackles: 6, 4x (Last: vs. Arkansas, 2015; First: at Auburn, 2014) Tackles for loss: 2.0 at Alabama, 2015 Sacks: 1.0, 4x (Last: at Alabama, 2015; First: at Mississippi State, 2013)

	G-GS	UT	AT	тт	TFL	Sacks	PBU	QBH	INT	FF	FR
2013	13-0	3	8	11	1.5-2	1.0-2	0	0	0	0	0
2014	13-13	7	33	40	4.0-14	2.5-13	2	1	0	0	0
2015	11-10	7	28	35	2.5-15	1.0-12	1	1	0	1	0
2016	Redshi	rt Se	ason								
2017	2-2	0	3	3	0-0	0-0	1	0	0	0	0
Totals	s 39-25	17	72	89	8.0-31	4.5-27	4	2	0	1	0



## 90 Rashard Lawrence

Defensive End • 6-3 • 300 • So. • 1L Monroe, La. | Neville High School

#### 2017 HIGHLIGHTS

- Did not play in the home opener against Chattanooga (9/9)
- Totaled a career high four tackles and a half sack in his first career start against BYU (9/2)

#### **RASHARD LAWRENCE'S CAREER HIGHS**

Total Tackles: 4 vs. BYU, 2017 Tackles for Loss: 1 vs. Louisville, 2016 Sacks: 1 vs. Louisville, 2016

	G-GS	UT	AT	тт	TFL	Sacks	PBU	QBH	INT	FF	FR
2016	9-0	2	4	6	1.0-5	1.0-5	0	0	0	0	0
2017	1-1	1	3	4	0.5-4	0.5-4	0	0	0	0	0
Total	10-1	3	7	10	2.5-9	2.5-9	0	0	0	0	0



#### Xavier Lewis 17

Cornerback • 6-0 • 200 • So. • 1L LaPlace, La. | East St. John High School

**2017 HIGHLIGHTS** 

Saw his first action of the season against Chattanooga (9/9)

	G-GS	UT	AT	тт	TFL	Sacks	PBU	QBH	INT	FF	FR
2016	11-0	3	5	8	0-0	0	0	0	0	0	0
Total	11-0	3	5	8	0-0	0	0	0	0	0	0



## 96 Glen Logan

Defensive End • 6-4 • 315 • Fr. • RS Destrehan, La. | Destrehan HS

#### **2017 HIGHLIGHTS**

▶ Made his first career start against Chattanooga (9/9) and totaled three tackles.

#### **GLEN LOGAN'S CAREER HIGHS**

Tackles: 3 vs. Chattanooga (9/9)

	G-GS	UT	AT	тт	TFL	Sacks	PBU	QBH	INT	FF	FR
2017	2-1	0	3	3	0-0	0-0	0	0	0	0	0



## 63 K.J. Malone

Offensive Tackle • 6-4 • 321 • Sr. • 3L Ruston, La. | Cedar Creek High School

2017 LSU Graduate (Sports Administration)

#### **2017 HIGHLIGHTS**

- ▶ Finished with a team-best seven knockdowns on 56 snaps against Chattanooga (9/9)
- ▶ Played all 79 snaps of the season opener against BYU (9/2) with a start at left tackle



## **30 Eric Monroe**

Defensive Back • 6-0 • 197 • Fr. • RS Houston, Texas | North Shore High School

#### 2017 HIGHLIGHTS

• Recorded the first tackle of his career in his first appearance in the season opener against BYU (9/2)



## 18 John David Moore

F-Back/Tight End • 6-4 • 236 • Sr. • 3L Ruston, La. | Ruston High School

2016 Charles. E. Coates Award Winner 2016 CoSIDA Academic All-District 2014, 15, 16 SEC Academic Honor Roll

#### 2017 HIGHLIGHTS

- ▶ LSU's starting tight end in both games in 2017
- > Totaled a carry and reception in his first career start at tight end in the season opener against BYU (9/2)

#### JOHN DAVID MOORE'S CAREER RUSHING HIGHS

Attempts: 4 vs. Florida, 2016 Yards: 15 vs. Florida, 2016 Long: 7, vs. Florida, 2016

Rushing 2013	<b>g-gs</b> Redshir	<b>ATT</b> T SEASON	Yards	TD	Long
2014	8-0	0	0	0	-
2015	6-5	0	0	0	0
2016	12-3	7	17	0	7
2017	2-2	1	1	0	1
Total	28-10	8	18	0	7
Receiving	I G-GS	REC	Yards	TD	Long
Receiving 2013		<b>REC</b> T SEASON	Yards	TD	Long
			<b>Yards</b> O	<b>TD</b> 0	Long
2013	REDSHIR	T SEASON			<b>Long</b> - 1
2013 2014	REDSHIR 8-0	T SEASON 0		0	<b>Long</b> - 1 10
2013 2014 2015	REDSHIR 8-0 6-5	T SEASON 0 1	0 1	0	- 1



## 84 Foster Moreau

Tight End • 6-6 • 255 • Jr. • 2L New Orleans, La. | Jesuit High School

#### 2017 HIGHLIGHTS

Starting tight end in both games of 2017

▶ Totaled one reception for 11 yards in the season opener against BYU (9/2)

#### FOSTER MOREAU'S CAREER HIGHS

Receptions: 2 vs. Missouri, 2016 Yards: 31 at Texas A&M, 2016 Touchdowns: 1 at Auburn, 2016 Long: 31 at Texas A&M, 2016

	G-GS	REC	Yards	TD	Long
2015	12-3	0	0	0	-
2016	11-3	6	79	1	31
2017	2-2	1	11	0	11
Total	25-8	7	90	1	31



## 21 Ed Paris

Safety • 6-1 • 210 • Sr. • 3L Arlington, Texas **Mansfield Timberview High School** 

#### **2017 HIGHLIGHTS**

• Finished with one tackle and three pass break ups in the season opener against BYU (9/2)

#### **ED PARIS' CAREER HIGHS**

Tackles: 3 at Auburn, 2016 PBUs:3 vs. BYU, 2017

	G-GS	UT	AT	TT	TFL	Sacks	PBU	QBH	INT	FF	FR
2014	13-0	0	3	3	0-0	0	0	0	0	0	0
2015	12-0	3	1	4	0-0	0	0	0	0	0	0
2016	12-2	4	6	10	0-0	0	1	0	0	0	0
2017	2-0	1	2	3	0-0	0	3	0	0	0	0
Total	39-2	8	12	20	0-0	0	4	0	0	0	0





## **Jacob Phillips**

Linebacker • 6-3 • 237 • Fr. • HS Nashville, Tenn. | East Nashville High School

#### **2017 HIGHLIGHTS**

Made his first career appearance in the season opener against BYU. Totaled one tackle against BYU (9/2) and Chattanooga (9/9)

#### **JACOB PHILLIP'S CAREER HIGHS**

Tackles: 1, twice (Last: vs. Chattanooga, 2017; First: vs. BYU, 2017

6

	G-GS	UT	AT	тт	TFL	Sacks	PBU	QBH	INT	FF	FR
2017	2-0	1	1	2	0-0	0	0	1	0	0	0



## 24 Tyler Taylor

Linebacker • 6-2 • 238 • Fr. • HS Buford, Ga. | Lanier High School

#### **2017 HIGHLIGHTS**

- Added a pair of tackles for the Tigers against Chattanooga (9/9)
- Started at middle linebacker and totaled two tackles in the first game of his career against BYU (9/2)

#### **TYLER TAYLOR'S CAREER HIGHS:**

Tackles: 2 twice (Last: vs. Chattanooga, 2017; First: vs. BYU, 2017

	G-GS	UT	AT	тт	TFL	Sacks	PBU	QBH	INT	FF	FR
2017	2-1	3	1	4	0-0	0	0	0	0	0	0



## **23 Corey Thompson**

Linebacker • 6-2 • 228 • Sr. • 3L Missouri City, Texas Lawrence Elkins High School

2015 LSU Graduate (Sport Administration)

#### **2017 HIGHLIGHTS**

- Finished with two tackles and 1.5 sacks against Chattanooga (9/9)
- Made his return to the field and totaled three tackles and his first career sack in the season opener against BYU (9/2)

#### **COREY THOMPSON'S CAREER HIGHS**

Total tackles: 8 at Alabama, 2013 Tackles for loss: 2 vs. BYU, 2017 Sacks: 2, vs. BYU, 2017 Interceptions: 0 PBUs: 3 at Mississippi State, 2013

	G-GS	UΤ	AT	тт	TFL	Sacks	PBU	QBH	INT	FF	FR
2012	13-0	5	6	11	0-0	0	0	0	0	0	0
2013	10-5	17	23	40	0.5-8	0	3	0	0	0	0
2014	REDSH	HRT S	EASON								
2015	9-3	8	7	15	0	0	0	0	0	0	0
2016	1-0	0	0	0	0	0	0	0	0	0	0
2017	2-1	4	1	5	3.5-26	3.5-26	0	1	0	0	0
Total	35-9	34	37	71	3.5-26	3.5-26	3	1	0	0	0



## 2 Kevin Toliver II

Cornerback • 6-2 • 204 • Jr. • 2L Jacksonville, Fla. | Trinity Christian High School

2015 True Freshman All-America (247Sports)

#### **2017 HIGHLIGHTS**

▶ Made his first appearance of the season against Chattanooga (9/9)

KEVIN TOLIVER'S CAREER HIGHS Total tackles: 7 at Mississippi State, 2015 PBUs: 2 vs. Texas Tech, 2015 INT: 1 vs. Eastern Michigan, 2015

	G-GS	UT	AT	тт	TFL	Sacks	PBU	QBH	INT	FF	FR
2015	12-8	24	11	35	2.0-5	0	6	0	1-1	0	0
2016	7-5	12	9	21	0-0	0	1	0	0-0	0	0
2017	1-0	0	1	1	0-0	0	0	0	0-0	0	0
Total	20-13	36	21	57	2.0-5	0	7	0	1-1	0	0



## 66 Toby Weathersby

Offensive Tackle • 6-6 • 308 • Jr. • 2L Houston, Texas | Westfield High School

2015 SEC First-Year Academic Honor Roll

#### 2017 HIGHLIGHTS

#### Played a

 Played all 79 snaps and recorded six knockdowns as the Tigers' starting right tackle in the season opener against BYU



## 40 Devin White

Linebacker • 6-1 • 248 • So. • 1L Springhill, La. | North Webster High School

2016 SEC All-Freshman Team (Coaches)

#### **2017 HIGHLIGHTS**

- Recorded a career high nine tackles as LSU's leading tackle and 1.5 tackles for loss against Chattanooga (9/9)
- ▶ LSU's leading tackler with five in his first career start in the season opener against BYU (9/2)

#### **DEVIN WHITE'S CAREER HIGHS**

Total tackles: 9 vs. Chattanooga (9/9) Tackles for loss: 1.5 vs. Chattanooga (9/9) Sacks: 1.0 vs. Louisville, 2016 Fumble Recoveries: 1 vs. Louisville, 2016 Forced Fumbles: 1 vs. Louisville, 2016

	G-GS	UT	AT	TT	TFL	Sacks	PBU	QBH	INT	FF	FR
2016	12-0	15	15	30	3.0-21	1.0-19	0	0	0	1	1
2017	2-2	3	11	14	1.5-8	0.5-3	0	0	0	0	0
Total	14-2	18	26	44	4.5-29	1.5-22	0	0	0	1	1

1



## **29 Andraez Williams**

Cornerback • 6-2 • 182 • Fr. • RS Shreveport, La. | Calvary Baptist Academy

#### **2017 HIGHLIGHTS**

- Recorded an interception for a second-straight game along with a career high five tackles and three pass breakups against Chattanooga (9/9)
- Totaled three tackles and in his first interception in the season opener against BYU (9/2)
- ▶ The game against BYU was his first career start and appearance

#### ANDRAEZ WILLIAMS' CAREER HIGHS

Tackles: 5 vs. BYU, 2017 Interceptions: 1 vs. BYU, 2017 PBUs:3 vs. Chattanooga, 2017

	G-GS	UT	AT	тт	TFL	Sacks	PBU	QBH	INT	FF	FR
2017	1-1	2	1	3	0-0	0-0	0	0	1-0	0	0



## 28 Darrel Williams

Running Back • 6-1 • 229 • Sr. • 3L Marrero, La. | John Ehret High School

#### **2017 HIGHLIGHTS**

- Totaled a pair of touchdowns and 38 yards on eight attempts against Chattanooga (9/9)
- Started the season off with 92 yards and one touchdown on 15 attempts in his third career start
- ▶ Just 39 yards away from the 1,000-yard career rushing mark

#### DARREL WILLIAMS' CAREER RUSHING HIGHS

Attempts: 21 vs. Missouri, 2016 Yards: 130 vs. Missouri, 2016 Touchdowns: 3 vs. Missouri, 2016 Long: 40 vs. Eastern Michigan, 2015

#### DARREL WILLIAMS' RECEIVING CAREER HIGHS

Receptions: 3 vs. Jacksonville State, 2016 Yards: 38, Mississippi State, 2014 Long: 21, Mississippi State, 2014

Rushing	G-GS	ATT	YDS	TD	Long
2014	12-0	62	302	3	22
2015	12-0	60	296	4	40
2016	11-2	52	233	3	22
2017	2-1	23	130	3	16
Total	37-3	199	961	13	40
Receiving	G-GS	REC	YDS	TD	Long
2014	12-0	6	63	0	25
2015	12-0	4	31	0	18
2016	11-2	5	37	0	12
2017	1-1	2	10	0	6
Total	36-3	17	141	0	25
<b>Kick Returning</b>	G-GS	ATT	YDS	TD	Long
2014	12-0	1	21	0	21
2015	12-0	4	49	0	21
2016	11-2	0	0	0	0
Total	35-2	5	70	0	21

#### LSU SUPERLATIVES

Points Scored Total Yards Rushing Yards Rushing Attempts Rushing TDs Passing Yards Passes Completed Passes Attempted Passes Intercepted First Downs Penalties Penalty Yards Sacks 45 vs. UTC (9/9) 479 vs. BYU (9/2) 296 vs. BYU (9/2) 57 vs. BYU (9/2) 4 vs. Chattnooga (9/9) 232 vs. UTC 15 vs. BYU (9/2) 18 vs. BYU (9/2), UTC (9/9) 1 vs. UTC (9/9) 2 vs. UTC (9/9) 26 vs. BYU (9/2) 11 vs. UTC (9/9) 86 vs. BYU (9/2) 5 vs. UTC (9/9) Lows 27 vs. BYU (9/2) 454 vs. UTC (9/9) 222 vs. UTC (9/9) 46 vs. UTC (9/9)

Highs

#### 10 vs. BYU (9/2) 74 vs. UTC (9/9) 3 vs. BYU (9/2)

3 vs. BYU (9/2)

9 vs. UTC (9/9)

0 vs. BYU (9/2)

0 vs. BYU (9/2)

22 vs. UTC (9/9)

185 vs. BYU (9/2)

18 vs. BYU (9/2), UTC (9/9)

#### Individual

	IIIuIviuudi
All-Purpose Yds	176 by DJ Chark vs. UTC (9/9)
Rushing Yards	122 yards by Derrius Guice vs. BYU (9/2)
Rushing Carries	27 by Derrius Guice vs. BYU (9/2)
Rushing TDs	2 by Guice vs. BYU (9/2), Williams vs. UTC (9/9)
Longest Rush	25 yards by Darrel Williams vs. UTC (9/9)
Passing Yards	227 yards by Danny Etling vs. UTC (9/9)
Pass Completions	14 by Danny Etling vs. BYU (9/2)
Passing Attempts	17 by Danny Etling vs. BYU (9/2)
Passes Intercepted	
Passing TDs	1 by Danny Etling vs. UTC (9/9)
Longest Pass	52 yards by Danny Etling vs. BYU (9/2)
Receiving Yards	103 by DJ Chark vs. UTC (9/9)
Receptions	4 by DJ Chark vs. BYU (9/2)
Receiving TDs	1 by Drake Davis vs. UTC (9/9)
Longest Reception	52 yards by DJ Chark vs. BYU (9/2)
FG's Made	2 by Jack Gonsoulin vs. BYU (9/2)
FG's Attempted	3 by Jack Gonsoulin vs. BYU (9/2)
Longest FG Made	45 yards by Connor Culp vs. UTC (9/9)
PAT's	4 by Connor Culp vs. UTC (9/9)
Punts	2 by Josh Growden vs. UTC (9/9)
Punts Average	42 yards by Josh Growden vs. BYU (9/2)
	Zach Von Rosenberg vs. UTC (9/9)
Longest Punt	45 yards by Josh Growden vs. UTC (9/9)
Punt Return Yds	73 yards by DJ Chark vs. UTC (9/9)
Longest Punt Ret.	65 yards by DJ Chark vs. UTC (9/9)
KO Return Yards	72 by C. Edwards-Helaire vs. UTC (9/9
Longest KO Ret.	26 yards by C. Edwards-Helaire vs. UTC (9/9
Total Tackles	9 by Devin White vs. UTC (9/9)
Tackles for Loss	2.5 by K'Lavon Chiasson vs. UTC (9/9)
Sacks	2 by Corey Thompson vs. BYU (9/2)
	K'Lavon Chiasson vs. UTC (9/9)
Interceptions	1 by Andreaz Williams vs. BYU (9/2)
	Andreaz Williams vs. UTC (9/9)
	Kary Vincent Jr. vs. UTC (9/9)
Int. Return Yards	0 by Andreaz Williams vs. BYU (9/2)
	Andreaz Williams vs. UTC (9/9)
	Kary Vincent Jr. vs. UTC (9/9)

#### **OPPONENT SUPERLATIVES** Highs **Points Scored** 10 by UTC (9/9) **Total Yards** 242 by UTC (9/9) **Rushing Yards** 68 by UTC (9/9) **Rushing Attempts** 27 by UTC (9/9) **Rushing TDs** 174 by UTC (9/9) **Passes Completed** 15 by UTC (9/9) **Passes Attempted** 32 by UTC (9/9) Passing TDs 0 by BYU (9/2), UTC (9/9) **Passes Intercepted** 0 by BYU (9/2), UTC (9/9) **First Downs** 12 by UTC (9/9) Penalties 5 by BYU (9/2) **Penalty Yards** 39 by BYU (9/2) Sacks 2 by UTC (9/9) Lows **Points Scored** 0 by BYU (9/2) **Total Yards** 97 by BYU (9/2) **Rushing Yards** -5 by BYU (9/2) **Rushing Attempts** 14 by BYU (9/2) **Rushing TDs** 0 by BYU (9/2) **Passing Yards** 102 by BYU (9/2) **Passes Completed** 12 by BYU (9/2) Passes Attempted 24 by BYU (9/2) **Passing TDs** 0 by BYU (9/2), UTC (9/9) **Passes Intercepted** 0 by BYU (9/2), UTC (9/9) **First Downs** 6 by BYU (9/2) Penalties 4 by UTC (9/9) **Penalty Yards** 10 by UTC (9/9) Sacks 0 by BYU (9/2) Individual 213 by Joseph Parker for UTC (9/9) **All-Purpose Yds Rushing Yards** 88 yards by Darrell Bridges for UTC (9/9) **Rushing Carries** 15 by Darrell Bridges for UTC (9/9) **Rushing TDs** 1 by Darrell Bridges for UTC (9/9) **Longest Rush** 27 yards by Darrell Bridges for UTC (9/9) **Passing Yards** 174 by Nick Tiano for UTC (9/9) **Pass Completions** 15 by Nick Tiano for UTC (9/9) **Passing Attempts** 32 by Nick Tiano for UTC (9/9) **Passes Intercepted** 2 by Nick Tiano for UTC (9/9) **Passing TDs** 67 yards by Nick Tiano for UTC (9/9) Longest Pass **Receiving Yards** 104 by Joseph Parker for UTC (9/9) Receptions 6 by Joseph Parker for UTC (9/9) **Receiving TDs Longest Reception** 67 by Joseph Parker for UTC (9/9) FG's Made 1 by Victor Ulmo for UTC (9/9) **FG's Attempted** 2 by Victor Ulmo for UTC (9/9) Longest FG Made 22 by Victor Ulmo for UTC (9/9) PAT's 1 by Victor Ulmo for UTC (9/9) Punts 7 by Jonny Linehan for BYU (9/2) **Punts Average** 43.8 by Colin Brewer for UTC (9/9) Longest Punt 52 yards by Colin Brewer for UTC (9/9) **Punt Return Yds** Longest Punt Ret. **KO Return Yards** 109 yards by Joseph Parker for UTC (9/9) Longest KO Ret. 26 yards by Jonah Trinnaman for BYU (9/2) Joseph Parker for UTC (9/9) **Total Tackles** 13 by Tae Davis for UTC (9/9)

1 by S.Takitaki/A.Pulsipher for BYU (9/2) T. Davis/ I. Hayes/ T.Jones/ J. Phillips for UTC

1 by T. Davis/I. Hayes for UTC (9/9)

(9/9)

\_\_\_

**Tackles for Loss** 

Interceptions Int. Return Yards

Sacks

#### LSU's 20-Plus Yards Play Breakdown

Pass7	
Rush1	
TOTAL	

#### **BY GAME**

vs. BYU 2
Chattanooga6
at Mississippi State
Syracuse
Troy
at Florida
Auburn
at Ole Miss
at Alabama
Arkansas
at Tennessee
Texas A&M
TOTAL

## **BY QUARTER**

1st	2
2nd	4
3rd	
4th	

#### RUSHING

Derrius Guid	e1

#### PASSING

Danny Etling	7

#### RECEIVING

DJ Chark
Drake Davis1
Russell Gage1
JaCoby Stevens1
Stephan Sullivan1

## 20 OR MORE YARD TOUCHDOWNS

Danny Etling	1	
Drake Davis	1	

## LSU's 20-Plus Yards Plays of 2017

Yard	s Type Player	Opp.	Qtr.
52	Pass DJ Chark from Danny Etling	BYU	2
48	Pass DJ Chark from Danny Etling	UTC	3
46	Pass DJ Chark from Danny Etling	UTC	2
46	Pass Stephan Sullivan from Danny Etling	UTC	1
36	Pass Drake Davis from Danny Etling	UTC	1*
32	Pass Russell Gage from Danny Etling	BYU	3
27	Pass JaCoby Stevens from Danny Etling	UTC	2
25	Rush Derrius Guice	UTC	2
*De	notes play resulted in touchdown		

\*Denotes play resulted in touchdown.

		Coin	Kickoff/	LSU	Game	Game		
Opponent	Captains	Toss	Receive	1st Poss.	Time (CT)	Length	Jerseys	Result
BYU	LaCouture, Moore, Battle, D. Williams	Lost	Receive	Punt	8:40 p.m .	2:54	White	W, 27-0
Chattanooga	Etling, Moore, Gilmore, Malone, Battle	Won	Kickoff	Touchdown	6:39 p.m.	3:17	White	W, 45-10
Mississippi State								
Syracuse								
Troy								
Auburn								
Florida								
Ole Miss								
Alabama								
Arkansas								
Tennessee								
Texas A&M								

#### @LSUfootball

## **DRIVE SUPERLATIVES**

Longest Drive	LSU	Opponents
No. of Plays	13; 4x (Last: 76 yards. 6:35) vs. Chattanooga results in TD	14; (65 yds, 6:00) by Chattanooga results in FG
By No. of Yards	80; (9p, 4:08) vs. BYU results in Field Goal	86; (3p, 1:40) by Chattanooga results in TD
By Time of Possession	7:13; (13p, 66 yds) vs. BYU results in Touchdown	6:00; (14p, 65 yds) by Chattanooga results in FG
Shortest Drive	LSU	Opponents
By No. of Plays	1; 2x (Last: 7 yds, 0:45) vs. Chattanooga results in End of Half	1; 2x (Last 0 yds, 0:05) by Chattanooga results in Interception
By No. of Yards	-11; (3p, 1:45) vs. Chattanooga results in Punt	-8; (3p, 1:02) by Chattanooga results in Punt
By Time of Possession Interception	0:00; (0p, 0 yds) vs. Chattanooga results in Punt Return for TD	0:05; (1p, 0 yds) by Chattanooga results in

## TURNOVERS

	Fo	rced by LS	SU				Forced		
Opponent	Fum	Int	Tot	Pts Off	Margin	Fum	Int	Tot	Pts Off
vs. BYU	0	1	1	7	+1	0	0	0	0
Chattanooga	0	2	2	7	+2	0	0	0	0
at Mississippi State									
Syracuse									
Troy									
at Florida									
Auburn									
at Ole Miss									
at Alabama									
Arkansas									
at Tennessee									
Texas A&M									
TOTALS	0	3	3	14	+3	0	0	0	0

	Rushin	g			Passing		Special Te	Special Teams		
Opponent	10-19	20-29	30-39	40+	20-29	30-39	40-49	50+	Block	Ret. TD
vs. BYU	8	-	-	-	-	1	-	1	-	-
Chattanooga	9	1	-	-	1	1	3	-	-	1
at Mississippi State										
Syracuse										
Troy										
at Florida										
Auburn										
at Ole Miss										
at Alabama										
Arkansas										
at Tennessee										
Texas A&M										
TOTALS	17	1	-	-	1	2	3	1	-	1

**OPPONENT BIG PLAYS** 

	Rushin	g			Passing	g		Special Teams				
Opponent	10-19	20-29	30-39	40+	20-29	30-39	40-49	50+	Block	Ret. TD		
vs. BYU	0	0	0	0	0	0	0	0	0	0		
Chattanooga	1	1	0	0	2	0	0	1	0	0		
at Mississippi State												
Syracuse												
Troy												
at Florida												
Auburn												
at Ole Miss												
at Alabama												
Arkansas												
at Tennessee												
Texas A&M												
TOTALS	1	1	0	0	2	0	0	1	0	0		



## 2017 LSU Football LSU Game Results (as of Sep 10, 2017) All games

Date	Opponent		Score	Overall	Conference	Time	Attend
09/02/17	vs BYU	W	27-0	1-0	0-0	2:54	53826
09/09/17	CHATTANOOGA	W	45-10	2-0	0-0	3:17	97289

## 2017 LSU Football LSU Overall Team Statistics (as of Sep 10, 2017) All games

Team Statistics							LSU		OPP
SCORING							72		10
Points Per Game							36.0		5.0
Points Off Turnovers							14		0
FIRST DOWNS							48		18
Rushing							30		4
Passing							16		12
							2		2
Penalty RUSHING YARDAGE							518		63
Yards gained rushing							557		128
Yards lost rushing							39		65
Rushing Attempts							103		41
Average Per Rush							5.0		1.5
Average Per Game							259.0		31.5
TDs Rushing							7		1
PASSING YARDAGE							415		276
Comp-Att-Int							24-36-0		27-56-3
Average Per Pass							11.5		4.9
Average Per Catch							17.3		10.2
Average Per Game							207.5		138.0
TDs Passing							1		(
TOTAL OFFENSE							933		339
Total Plays							139		97
Average Per Play							6.7		3.5
							466.5		169.5
Average Per Game									
KICK RETURNS: #-Yards							4-93		10-205
PUNT RETURNS: #-Yards							5-99		0-0
INT RETURNS: #-Yards							3-0		0-0
KICK RETURN AVERAGE							23.2		20.5
PUNT RETURN AVERAGE							19.8		0.0
INT RETURN AVERAGE							0.0		0.0
FUMBLES-LOST							1-0		0-0
PENALTIES-Yards							21-160		9-49
Average Per Game							80.0		24.5
PUNTS-Yards							4-156		13-557
Average Per Punt							39.0		42.8
Net punt average							39.0		35.2
KICKOFFS-Yards							14-904		4-240
Average Per Kick							64.6		60.0
Net kick average							42.8		36.8
TIME OF POSSESSION/Gam	0						37:13		22:47
							10/22		5/24
3RD-DOWN Conversions									
3rd-Down Pct							45%		21%
4TH-DOWN Conversions							1/2		1/4
4th-Down Pct							50%		25%
SACKS BY-Yards							8-58		2-19
MISC YARDS							0		(
TOUCHDOWNS SCORED							9		1
FIELD GOALS-ATTEMPTS							3-6		1-2
ON-SIDE KICKS							0-0		0-0
RED-ZONE SCORES							(9-12) 75%	()	2-2) 100%
RED-ZONE TOUCHDOWNS							(7-12) 58%		(1-2) 50%
PAT-ATTEMPTS							(9-9) 100%		1-1) 100%
ATTENDANCE							97289		(
Games/Avg Per Game							1/97289		0/0
Neutral Site Games							1151203		1/53826
									1/00020
Sooro by Quartara		<u>.</u>	<u>.</u>	4.4	<b>0</b>	Tatal			
Score by Quarters	1st	2nd	3rd	4th	OT	Total			

Score by Quarters	1st	2nd	3rd	4th	01	lotal
LSU	14	28	20	10	0	72
Opponents	3	0	0	7	0	10

#### @LSUfootball

## 2017 LSU Football LSU Overall Individual Statistics (as of Sep 10, 2017) All games

Rushing	gp-gs	att	gain	loss	net	avg	td	lg	avg/g
Derrius Guice	2-2	42	234	10	224	5.3	4	25	112.0
Darrel Williams	2-1	23	132	2	130	5.7	3	16	65.0
Nick Brossette	2-0	11	68	5	63	5.7	0	15	31.5
C. Edwards-Helaire	2-0	7	32	2	30	4.3	0	10	15.0
Russell Gage	2-0	6	27	1	26	4.3	0	10	13.0
DJ Chark	2-1	2	11	0	11	5.5	0	8	5.5
Derrick Dillon	2-1	2	10	0	10	5.0	0	8	5.0
Danny Etling	2-2	6	28	19	9	1.5	0	17	4.5
Lanard Fournette	1-0	1	7	0	7	7.0	0	7	7.0
Myles Brennan	2-0	2	7	0	7	3.5	0	6	3.5
John David Moore	2-2	1	1	0	1	1.0	0	1	0.5
Total	2	103	557	39	518	5.0	7	25	259.0
Opponents	2	41	128	65	63	1.5	1	27	31.5

Passing	gp-gs	effic	comp-att-int	pct	yds	td	lg	avg/g
Danny Etling	2-2	189.46	22-31-0	71.0	398	1	52	199.0
Myles Brennan	2-0	68.56	2-5-0	40.0	17	0	12	8.5
Total	2	172.67	24-36-0	66.7	415	1	52	207.5
Opponents	2	78.90	27-56-3	48.2	276	0	67	138.0

Receiving	gp-gs	no.	yds	avg	td	lg	avg/g
DJ Chark	2-1	7	180	25.7	0	52	90.0
Russell Gage	2-0	5	56	11.2	0	32	28.0
Derrick Dillon	2-1	2	21	10.5	0	11	10.5
C. Edwards-Helaire	2-0	2	19	9.5	0	12	9.5
Darrel Williams	2-1	2	10	5.0	0	6	5.0
Stephen Sullivan	2-0	1	46	46.0	0	46	23.0
Drake Davis	2-1	1	36	36.0	1	36	18.0
JaCoby Stevens	1-0	1	27	27.0	0	27	27.0
Foster Moreau	2-2	1	11	11.0	0	11	5.5
John David Moore	2-2	1	5	5.0	0	5	2.5
Derrius Guice	2-2	1	4	4.0	0	4	2.0
Total	2	24	415	17.3	1	52	207.5
Opponents	2	27	276	10.2	0	67	138.0

Punt Returns	no.	yds	avg	td	lg
DJ Chark	5	99	19.8	1	65
Total	5	99	19.8	1	65
Opponents	0	0	0.0	0	0
Interceptions	no.	yds	avg	td	lg
Andraez Williams	2	0	0.0	0	0
Kary Vincent Jr.	1	0	0.0	0	0
Total	3	0	0.0	0	0
Opponents	0	0	0.0	0	0
Kick Returns	no.	yds	avg	td	lg
Kick Returns C. Edwards-Helaire	<b>no.</b> 3		<b>avg</b> 24.0	<b>td</b>	<b>lg</b> 26
	-	72	<u> </u>		
C. Edwards-Helaire	3	72 21	24.0	0	26
C. Edwards-Helaire Darrel Williams	3 1	72 21 93	24.0 21.0	0 0	26 21
C. Edwards-Helaire Darrel Williams Total	3 1 4	72 21 93	24.0 21.0 23.2	0 0 0	26 21 26
C. Edwards-Helaire Darrel Williams Total Opponents	3 1 4 10	72 21 93 205	24.0 21.0 23.2 20.5	0 0 0	26 21 26 26

## 2017 LSU Football LSU Overall Individual Statistics (as of Sep 10, 2017) All games

Scoring	td	fg	kick	rush	rcv	pass	dxp	saf	pts
Derrius Guice	4	-	-	-	-	-	-	-	24
Darrel Williams	3	-	-	-	-	-	-	-	18
Jack Gonsoulin	-	2-4	5-5	-	-	-	-	-	11
Connor Culp	-	1-2	4-4	-	-	-	-	-	7
Drake Davis	1	-	-	-	-	-	-	-	6
DJ Chark	1	-	-	-	-	-	-	-	6
Total	9	3-6	9-9	-	-	-	-	-	72
Opponents	1	1-2	1-1	-	-	-	-	-	10

Total Offense	g	plays	rush	pass	total	avg/g
Danny Etling	2	37	9	398	407	203.5
Derrius Guice	2	42	224	0	224	112.0
Darrel Williams	2	23	130	0	130	65.0
Nick Brossette	2	11	63	0	63	31.5
C. Edwards-Helaire	2	7	30	0	30	15.0
Russell Gage	2	6	26	0	26	13.0
Myles Brennan	2	7	7	17	24	12.0
DJ Chark	2	2	11	0	11	5.5
Derrick Dillon	2	2	10	0	10	5.0
Lanard Fournette	1	1	7	0	7	7.0
John David Moore	2	1	1	0	1	0.5
Total	2	139	518	415	933	466.5
Opponents	2	97	63	276	339	169.5

Field Goals	fg	pct.	01-19	20-29	30-39	40-49	50-99	lg	blk
Jack Gonsoulin	2-4	50.0	0-0	2-2	0-1	0-1	0-0	29	0
Connor Culp	1-2	50.0	0-0	0-0	0-0	1-2	0-0	45	0
FG Sequence	LSU				Орро	nents			
BYU	34,(23)	),(29)			-				
Chattanooga	40,47,(	(45)			(22),4	7			

Numbers in (parentheses) indicate field goal was made.

Punting	no.	yds	avg	lg	tb	fc	i20	50+	blk
Josh Growden	3	114	38.0	45	0	2	2	0	0
Zach Von Rosenberg	1	42	42.0	42	0	1	0	0	0
Total	4	156	39.0	45	0	3	2	0	0
Opponents	13	557	42.8	52	0	1	3	2	0
Kickoffs	no.	yds	avg	tb	ob	retn	n	net y	/dln
Cameron Gamble	8	524	65.5	3	0				
ournoron ournoro		<u> </u>	00.0	0	0				
Connor Culp	6	380		1	0				
	6 14			Ţ.	0	20.5	6 42	2.8	22

## 2017 LSU Football LSU Overall Individual Statistics (as of Sep 10, 2017) All games

All Purpose	g	rush	rcv	pr	kr	ir	total	avg/g
DJ Chark	2	11	180	99	0	0	290	145.0
Derrius Guice	2	224	4	0	0	0	228	114.0
Darrel Williams	2	130	10	0	21	0	161	80.5
C. Edwards-Hel	2	30	19	0	72	0	121	60.5
Russell Gage	2	26	56	0	0	0	82	41.0
Nick Brossette	2	63	0	0	0	0	63	31.5
Stephen Sullivan	2	0	46	0	0	0	46	23.0
Drake Davis	2	0	36	0	0	0	36	18.0
Derrick Dillon	2	10	21	0	0	0	31	15.5
JaCoby Stevens	1	0	27	0	0	0	27	27.0
Foster Moreau	2	0	11	0	0	0	11	5.5
Danny Etling	2	9	0	0	0	0	9	4.5
Lanard Fournett	1	7	0	0	0	0	7	7.0
Myles Brennan	2	7	0	0	0	0	7	3.5
John David Moo	2	1	5	0	0	0	6	3.0
Total	2	518	415	99	93	0	1125	562.5
Opponents	2	63	276	0	205	0	544	272.0

## 2017 LSU Football LSU Overall Defensive Statistics (as of Sep 10, 2017) All games

			Tackles			Sacks	Pass o	lefense		Fumbles		blkd		
##	Defensive Leaders	gp-gs	ua	а	tot	tfl/yds	no-yds	int-yds	brup	qbh	rcv-yds	ff	kick	saf
40	Devin White	2-2	3	11	14	1.5-8	0.5-3							
26	John Battle	2-2	6	3	9	0.5-3	0.5-3							
29	Andraez Williams	2-2	6	2	8			2-0	3					
48	Donnie Alexander	1-1	2	6	8					1				
4K	K'Lavon Chaisson	2-2	5	2	7	2.5-17	2.0-15			1				
1	Donte Jackson	2-2	4	2	6	0.5-2								
9	Grant Delpit	2-2	3	3	6				1					
23	Corey Thompson	2-1	4	1	5	3.5-26	3.5-26			1				
92	Neil Farrell Jr.	2-0	1	3	4					1				
24	Tyler Taylor	2-1	3	1	4									
90	Rashard Lawrence	1-1	1	3	4	0.5-4	0.5-4							
18	Christian LaCouture	2-2		3	3				1					
96	Glen Logan	2-1		3	3									
99	Greg Gilmore	2-2		3	3	1.0-7	1.0-7							
1E	Kary Vincent Jr.	2-1	3		3			1-0	1					
95	Ed Alexander	2-0	1	2	3									
21	Ed Paris	2-0	1	2	3				3					
8	Patrick Queen	2-0		2	2	0.5-1								
43	Ray Thornton	2-0	1	1	2					1				
4	Nick Brossette	2-0		2	2									
6	Jacob Phillips	2-0	1	1	2					1				
2	Kevin Toliver II	1-0		1	1									
33	Todd Harris Jr.	2-0		1	1									
30	Eric Monroe	2-0	1		1									
51	Jonathan Rucker	2-0	1		1									
98	Deondre Clark	1-0		1	1					1				
45	Michael Divinity Jr.	1-0		1	1	0.5-1								
	Total	2	47	60	107	11-69	8-58	3-0	9	7				
	Opponents	2	69	110	179	8-46	2-19		2	3				

## 2017 LSU Football LSU Team Game-by-Game (as of Sep 10, 2017) All games

#### TEAM STATISTICS

			Rushin	g		Receiving			Passing			Kic	k Reti	urns		Pu		tot				
Date	Opponent	no.	yds	td	lg	no.	yds	td	lg	cmp-att-int	yds	td	lg	no.	yds	td	lg	no.	yds	td	lg	off
09/02/17	vs BYU	57	296	3	16	15	183	0	52	15-18-0	183	0	52	1	21	0	21	3	26	0	32	479
09/09/17	CHATTANOOGA	46	222	4	25	9	232	1	48	9-18-0	232	1	48	3	72	0	26	2	73	1	65	454
LSU		103	518	7	25	24	415	1	52	24-36-0	415	1	52	4	93	0	26	5	99	1	65	933
		41	63	1	27	27	276	0	67	27-56-3	276	0	67	10	205	0	26	0	0	0	0	339

Games: 2 • Avg/rush: 5.0 • Avg/catch: 17.3 • Pass effic: 172.67 • KR avg: 23.2 • PR avg: 19.8 • All purpose avg/game: 562.5 • Total offense avg/gm: 466.5

	Tackles			Sacks	Fun	nble	Pass Defense			blkd	PAT Attempts			off			
Date Opponent	ua	а	total	tfl-yds	no-yds	ff	fr-yds	int-yds	qbh	brup	kick	kick	rush	rcv	saf	t/o	pts
09/02/1 vs BYU	24	14	38	3.0-25	3.0-25	0	0-0	1-0	2	5	0	3-3	0	0	0	7	27
09/09/1 CHATTANOOGA	23	46	69	8.0-44	5.0-33	0	0-0	2-0	5	4	0	6-6	0	0	0	7	45
LSU	47	60	107	11.0-69	8.0-58	0	0-0	3-0	7	9	0	9-9	0	0	0	14	72
	69	110	179	8.0-46	2.0-19	0	0-0	0-0	3	2	0	1-1	0	0	0	0	10

				Pun	ting	Field	Goals			Ki	ckoffs						
Date Opponent	no.	yds	avg	long	blkd	tb	fc	50+	i20	md-att	long	blkd	no.	yds	avg	tb	ob
09/02/1 vs BYU	1	42	42.0	42	0	0	0	0	1	2-3	29	0	6	380	63.3	1	0
09/09/1 CHATTANOOGA	3	114	38.0	45	0	0	3	0	1	1-3	45	0	8	524	65.5	3	0
LSU	4	156	39.0	45	0	0	3	0	2	3-6	45	0	14	904	64.6	4	0
	13	557	42.8	52	0	0	1	2	3	1-2	22	0	4	240	60.0	0	0

## 2017 LSU Football LSU Opponent Game-by-Game (as of Sep 10, 2017) All games

#### **OPPONENT STATISTICS**

			Rushin	g		F	Receivir	•			Kio	k Ret	urns		Pu	nt Ret	urns		tot			
Date	Opponent	no.	yds	td	lg	no.	yds	td	lg	cmp-att-int	yds	td	lg	no.	yds	td	lg	no.	yds	td	lg	off
09/02/17	vs BYU	14	-5	0	6	12	102	0	17	12-24-1	102	0	17	5	96	0	26	0	0	0	0	97
09/09/17	CHATTANOOGA	27	68	1	27	15	174	0	67	15-32-2	174	0	67	5	109	0	26	0	0	0	0	242
Opponents	3	41	63	1	27	27	276	0	67	27-56-3	276	0	67	10	205	0	26	0	0	0	0	339
		103	518	7	25	24	415	1	52	24-36-0	415	1	52	4	93	0	26	5	99	1	65	933

Games: 2 • Avg/rush: 1.5 • Avg/catch: 10.2 • Pass effic: 78.90 • KR avg: 20.5 • All purpose avg/game: 272.0 • Total offense avg/gm: 169.5

		Та	ckles		Sacks	Fur	nble	Pass I	Defens	е	blkd	PAT A	Attempt	s		off	
Date Opponent	ua	а	total	tfl-yds	no-yds	ff	fr-yds	int-yds	qbh	brup	kick	kick	rush	rcv	saf	t/o	pts
09/02/1 vs BYU	42	60	102	3.0-8	0.0-0	0	0-0	0-0	1	1	0	0-0	0	0	0	0	0
09/09/1 CHATTANOOGA	27	50	77	5.0-38	2.0-19	0	0-0	0-0	2	1	0	1-1	0	0	0	0	10
Opponents	69	110	179	8.0-46	2.0-19	0	0-0	0-0	3	2	0	1-1	0	0	0	0	10
	47	60	107	11.0-69	8.0-58	0	0-0	3-0	7	9	0	9-9	0	0	0	14	72

				Pun	ting					Field	Goals			Ki	ckoffs		
Date Opponent	no.	yds	avg	long	blkd	tb	fc	50+	i20	md-att	long	blkd	no.	yds	avg	tb	ob
09/02/1 vs BYU	7	294	42.0	46	0	0	1	0	3	0-0	0	0	1	56	56.0	0	0
09/09/1 CHATTANOOGA	6	263	43.8	52	0	0	0	2	0	1-2	22	0	3	184	61.3	0	0
Opponents	13	557	42.8	52	0	0	1	2	3	1-2	22	0	4	240	60.0	0	0
	4	156	39.0	45	0	0	3	0	2	3-6	45	0	14	904	64.6	4	0

## **Player Game-by-Game Statistics**

<b>#16 Dan</b>	ny Etling	9						
Opponent	COMP.	ATT.	INT.	PCT.	YARDS	TD	LONG	SACKS-YDS
BYU	14	17	0	82.4	171	0	52	0-0
Chattanooga	8	14	0	57.1	227	1	48	2-19
TOTALS	22	31	0	71.0	398	1	52	2-19

#15 Myle	es Breni	nan						
Opponent	COMP.	ATT.	INT.	PCT.	YARDS	TD	LONG	SACKS-YDS
BYU	1	1	0	100.0	12	0	12	0-0
Chattanooga	1	4	0	25.0	5	0	5	0-0
TOTALS	2	5	0	40.0	17	0	12	0-0

P Josh G	rowde	n						
Opponent	No.	Yards	Avg.	Long	ТВ	FC	120	50+
BYU	1	42	42.0	42	0	0	1	0
Chattanooga	2	72	36.0	45	0	2	1	0
Totals	3	114	38.0	45	0	2	2	0

<b>PK Jack</b>	Gonsou	lin										
vs BYU	CHATT	at MSU	SYR	TROY	at UF	AUB	at OM	at ALA	ARK	TENN	at A&M	MADE-ATT.,LN
34, (23), (29)	40											2-4, 29

<b>PK Con</b>	nor Culp											
vs BYU	CHATT	at MSU	SYR	TROY	at UF	AUB	at OM	at ALA	ARK	TENN	at A&M	MADE-ATT.,LN
	47 (45)											1-2, 45

RUSHING													
Player (Att-Yds/TD	s) <b>VS BYU</b>	CHATT	at MSU	SYR	TROY	at UF	AUB	at OM	at ALA	ARK	TENN	at A&M	TOTALS
Derrius Guice	27-122/2	15-102/2											42-224/4
Darrel Williams	15-92/1	8-38/2											23-130/3
Nick Brossette	0-0/0	11-63/0											11-63/0
C. Edwards-Helaire	6-28/0	1-2/0											7-30/0
Russell Gage	3-24/0	3-2/0											6-26/0
DJ Chark	2-11/0	0-0/0											2-11/0
Derrick Dillon	1-8/0	1-2/0											2-10/0
Danny Etling	2-10/0	41/0											6-9/0
Lanard Fournette	DNP	1-7/0											1-7/0
Myles Brennan	0-0/0	2-7/0											2-7/0
John David Moore	1-1/0	0-0/0											1-1/0

RECEIVING													
Player (Att-Yds/TDs	s) <b>vs BYU</b>	CHATT	at MSU	SYR	TROY	at UF	AUB	at OM	at ALA	ARK	TENN	at A&M	TOTALS
DJ Chark	4-77/0	3-103/0											7-180/0
Russell Gage	2-36/0	3-20/0											5-56/0
Stephen Sullivan	0-0/0	1-46/0											1-46/0
Drake Davis	0-0/0	1-36/1											1-36/1
JaCoby Stevens	DNP	1-27/0											1-27/0
Derrick Dillon	2-21/0	0-0/0											2-21/0
C. Edwards-Helaire	2-19/0	0-0/0											2-19/0
Foster Moreau	1-11/0	0-0/0											1-11/0
Darrel Williams	2-10/0	0-0/0											2-10/0
John David Moore	1-5/0	0-0/0											1-5/0
Derrius Guice	1-4/0	0-0/0											1-4/0

<b>PLAYER DEFENS</b>	<b>IVE</b> GA	ME-B	-GAME	STAT	ISTICS								
Tackles (UT-AT-TOT)	vs BYU	СНАТТ	at MSU	SYR	TROY	at UF	AUB	at OM	at ALA	ARK	TENN	at A&M	TOTALS
Devin White	1-4	2-7											3-11-14
John Battle	3-1	3-2											6-3-9
Andraez Williams	2-1	4-1											6-2-8
Donnie Alexander	DNP	2-6											2-6-8
K'Lavon Chaisson	3-0	2-2											5-2-7
Donte Jackson	1-1	3-1											4-2-6
Grant Delpit	2-0	1-3											3-3-6
Corey Thompson	3-0	1-1											4-1-
Tyler Taylor	2-0	1-1											3-1-4
Neil Farrell Jr	-	1-3											1-3-4
Rashard Lawrence	1-3	DNP											1-3-4
Christian LaCouture	-	0-3											0-3-3
Ed Paris	1-0	0-2											1-2-3
Kary Vincent Jr	1-0	2-0											3-0-3
Ed Alexander	1-1	0-1											1-2-3
Greg Gilmore	0-1	0-2											0-3-3
Glen Logan	-	0-3											0-3-3
Patrick Queen	-	0-2											0-2-2
Ray Thornton	0-1	1-0											1-1-2
Nick Brossette	-	0-2											0-2-2
Jacob Phillips	1-0	0-1											1-1-2
Jonathan Rucker	1-0	-											1-0-1
Deondre Clark	DNP	0-1											0-1-1
Kevin Toliver	DNP	0-1											0-1-1
Mich. Divinity	DNP	0-1											0-1-1
Eric Monroe	1-0	-											1-0-1
Todd Harris Jr.	0-1	-											0-1-1

TFL-Yards	vs BYU	CHATT	at MSU	SYR	TROY	at UF	AUB	at OM	at ALA	ARK	TENN	at A&M	TOTALS
Corey Thompson	2.0-18	1.5-8											3-1-3.5
K'Lavon Chaisson	-	2.5-17											2-1-2.5
Devin White	-	1.5-8											1-1-1.5
Greg Gilmore	0.5-3	0.5-4											0-2-1.0
Patrick Queen	-	0.5-1											0-1-0.5
John Battle	-	0.5-3											0-1-0.5
Michael Divinity	DNP	0.5-1											0-1-0.5
Rashard Lawrence	0.5-4	DNP											0-1-0.5
Donte Jackson	-	0.5-2											0-1-0.5

Sacks-Yards	vs BYU	CHATT	at MSU	SYR	TROY	at UF	AUB	at OM	at ALA	ARK	TENN	at A&M	TOTALS
Corey Thompson	2.0-18	1.5-8											3-1-3.5
K'Lavon Chaisson	-	2.0-15											2-0 -2.0
Greg Gilmore	0.5-3	0.5-4											0-2-1.0
Devin White	-	0.5-3											0-1-0.5
Rashard Lawrence	0.5-4	DNP											0-1-0.5
John Battle	-	0.5-3											0-1-0.5

SPECIAL TEAMS TACKLES													
Player	vs BYU	CHATT	at MSU	SYR	TROY	at UF	AUB	at OM	at ALA	ARK	TENN	at A&M	TOTALS
John Battle	2	2.5											4.5
Nick Brossette	0	1											1.0
Todd Harris Jr.	0.5	-											0.5
Donte Jackson	0.5	-											0.5
Eric Monroe	1	-											1
Ed Paris	0	0.5											0.5
Kary Vincent Jr.	0	0.5											0.5
Andraez Williams	1	-											1

<b>OFFENSIVE LIN</b>	- SNAP	3 PLA	TED										
Player	vs BYU	CHATT	at MSU	SYR	TROY	at UF	AUB	at OM	at ALA	ARK	TENN	at A&M	TOTALS
KJ Malone	79	56											135
Toby Weathersby	79	46											125
Will Clapp	79	46											125
Garrett Brumfield	70	53											123
Saahdiq Charles	51	35											86
Ed Ingram	28	44											72
Lloyd Cushenberry	9	20											29
Adrian Magee	-	20											20
Austin Deculus	-	10											10

<b>OFFENSIVE LIN</b>	E KNOC	KDOW	NS									
<b>Player</b> Garrett Brumfield	<b>vs BYU</b> 11.5	CHATT 3	at MSU	SYR	TROY	at UF	AUB	at OM	at ALA	ARK	TENNat A&M	<b>TOTALS</b> 14.5
Will Clapp	9	5										14
Toby Weathersy	6	2										8
KJ Malone	4.5	7										11.5
Saahdiq Charles	3.5	4										7.5
Ed Ingram	2	3										5
Lloyd Cushenberry	0	2										2
Adrian Magee	-	1										1

OFFENSIVE LINE SACKS ALLOWED													
Player	vs BYU	CHATT	at MSU	SYR	TROY	at UF	AUB	at OM	at ALA	ARK	TENN	at A&M	TOTALS
KJ Malone	0												0
Garrett Brumfield	0												0
Will Clapp	0												0
Saahdiq Charles	0												0
Ed Ingram	0												0
Toby Weathersby	0												0
Lloyd Cushenberry	0												0

#### **OFFENSIVE LINEMAN OF THE WEEK NOMINATIONS**

## vs BYU CHATT at MSU SYR TROY at UF AUB at OM at ALA ARK TENN at A&M

Brumfield\*

\* Denotes named SEC Offensive Lineman of the Week

@LSUfootball

# Game 1

BYU	• • • •		••••	0	Mer	tembe cedes	Benz S		lome
#13 LSU				27	Nev 53,8	v Orlea 326	ns, La.		
LSU									
RUSHING		Gain			TD	Long			
Derrius Guice	27	126	4	122	2	13			
Darrel Williams	15	94	2	92	1	16			
C. Edwards-Helaire	6	30	2	28	0	10			
Russell Gage DJ Chark	3 2	24	0	24	0	10			
	2	11 10	0 0	11 10	0 0	8 6			
Danny Etling Derrick Dillon	2 1	10 8	0	10 8	0	ь 8			
JD Moore	1	o 1	0	o 1	0	o 1			
PASSING	Att.	Com	p	Int	Yds	TD	Lona	Sack	S
Danny Etling	17	14	•	0	171	0	52	0	
Myles Brennan	1	1		0	12	0	12	0	
RECEIVING	No.	Yds.	TD	Long					
DJ Chark	4	77	0	52					
Russell Gage	2	36	0	32					
Derrick Dillon	2	21	0	11					
C. Edwards-Helaire	2	19	0	12					
Darrel Williams	2	10	0	6					
Foster Moreau	1	11	0	11					
JD Moore	1	5	0	5					
Derrius Guice	1	4	0	4					
PUNTING	No.	Yds.	Avg.	Long	120	ТВ			
Josh Growden	1	42	42.0	42	1	0			
FIELD GOALS		Made	e	Long					
Jack Gonsoulin	3	2		29	Mad	e: 23, 2	9		
	Pun	ts	Kick	offs		Inter	ceptio	ons	
<b>ALL RETURNS</b>	No.	Yds.	Lg.	No.	Yds.		No.	Yds.	Lg.
DJ Chark	3	26	32	0	0	0	0	0	0
Darrel Williams	0	0	0	1	21	21	0	0	0
Andraez Williams	0	0	0	0	0	0	1	0	0
BYU									
RUSHING	Att.	Gain	Lost	Net	TD	Long			
Squally Canada	5	8	0	8	0	3			
Kavika Fonua	3	6	0	6	0	4			
Jonny Linehan	1	0	0	0	0	0			
Brayden El-Bakri	1	0	0	0	0	0			
Tanner Mangum	4	6	25	-19	0	6			
PASSING		Com	p	int.			-	Sack	S
<b>PASSING</b> Tanner Mangum	<b>Att.</b> 24	<b>Com</b> 12	p	<b>int.</b> 1	<b>Yds.</b> 102	<b>TD</b> 0	<b>Long</b> 17	<b>Sack</b> 3	S
Tanner Mangum	24 <b>No.</b>	12 Yds.	TD	1 Long	102		-		5
Tanner Mangum <b>RECEIVING</b> Matt Bushman	24 <b>No.</b> 4	12 <b>Yds.</b> 43	<b>TD</b> 0	1 <b>Long</b> 17	102		-		S
Tanner Mangum <b>RECEIVING</b> Matt Bushman Talon Shumway	24 <b>No.</b> 4 3	12 <b>Yds.</b> 43 18	<b>TD</b> 0 0	1 <b>Long</b> 17 9	102		-		S
Tanner Mangum RECEIVING Matt Bushman Talon Shumway Micah Simon	24 <b>No.</b> 4 3 2	12 <b>Yds.</b> 43 18 28	<b>TD</b> 0 0 0	1 <b>Long</b> 17 9 15	102		-		S
Tanner Mangum <b>RECEIVING</b> Matt Bushman Talon Shumway Micah Simon Trey Dye	24 <b>No.</b> 4 3 2 2	12 <b>Yds.</b> 43 18 28 8	<b>TD</b> 0 0 0 0	1 <b>Long</b> 17 9 15 6	102		-		S
Tanner Mangum RECEIVING Matt Bushman Talon Shumway Micah Simon	24 <b>No.</b> 4 3 2	12 <b>Yds.</b> 43 18 28	<b>TD</b> 0 0 0	1 <b>Long</b> 17 9 15	102		-		S
Tanner Mangum RECEIVING Matt Bushman Talon Shumway Micah Simon Trey Dye Aleva Hifo PUNTING	24 <b>No.</b> 4 3 2 2 1 <b>No.</b>	12 <b>Yds.</b> 43 18 28 8 5 <b>Yds.</b>	<b>TD</b> 0 0 0 0 0 <b>Avg.</b>	1 Long 17 9 15 6 5 Long	102 I20	0 <b>TB</b>	-		S
Tanner Mangum RECEIVING Matt Bushman Talon Shumway Micah Simon Trey Dye Aleva Hifo	24 <b>No.</b> 4 3 2 2 1	12 <b>Yds.</b> 43 18 28 8 5 <b>Yds.</b>	<b>TD</b> 0 0 0 0 0	1 Long 17 9 15 6 5 Long	102 I20	0	-		S
Tanner Mangum RECEIVING Matt Bushman Talon Shumway Micah Simon Trey Dye Aleva Hifo PUNTING	24 <b>No.</b> 4 3 2 2 1 <b>No.</b> 7	12 <b>Yds.</b> 43 18 28 8 5 <b>Yds.</b>	<b>TD</b> 0 0 0 0 0 <b>Avg.</b> 42.0	1 Long 17 9 15 6 5 Long	102 <b>120</b> 3	0 <b>TB</b> 0	-		S
Tanner Mangum RECEIVING Matt Bushman Talon Shumway Micah Simon Trey Dye Aleva Hifo PUNTING Jonny Linehan FIELD GOALS	24 No. 4 3 2 2 1 No. 7 Att. Pum	12 Yds. 43 18 28 8 5 Yds. 294 Made	TD 0 0 0 0 0 0 42.0 e Kick	1 Long 17 9 15 6 5 Long 46 Long offs	102 120 3 KICK	0 TB 0 S Inter	17	3 ons	
Tanner Mangum RECEIVING Matt Bushman Talon Shumway Micah Simon Trey Dye Aleva Hifo PUNTING Jonny Linehan	24 No. 4 3 2 2 1 No. 7 Att.	12 Yds. 43 18 28 8 5 Yds. 294 Made	TD 0 0 0 0 0 0 42.0 e Kick	1 Long 17 9 15 6 5 Long 46 Long	102 <b>120</b> 3	0 TB 0 S Inter	17	3	

## LSU Dominates BYU in Superdome Opener, 27-0

After the 2017 Advocare Texas Kickoff was relocated to the Mercedes-Benz Superdome in New Orleans due to Hurricane Harvey, LSU dominated BYU in all phases of the game to open the season with a 27-0 win. Following a scoreless first quarter, running back Derrius Guice ran the ball 10 times on a 13-play scoring drive and ended with a four-yard touchdown run. On the next play from scrimmage cornerback Andraez Williams intercepted BYU's Tanner Mangum to set up the next Tiger touchdown. A 52-yard hook-up from quarterback Danny Etling to wide receiver DJ Chark setup Guice's second touchdown of the game from 1 yard. LSU extended its advantage with a pair of field goals by placekicker **Jack Gonsoulin** from 23 and 29 yards in the third quarter. The Tigers took advantage of a failed fake punt to score the game's final touchdown, a one-yard run by running back **Darrel Williams**. Guice ran for 122 yards with two touchdowns, and Williams added 92 yards on 15 carries with a touchdown. Etling was nearly flawless, as the senior completed 14-of-17 passes for 171 yards. Gonsoulin connected on two-of-three field goals, missing a 34-yard attempt and made three extra point attempts. In his return to the field for the first time since 2015, Corey Thompson led the Tiger defense with two sacks, and linebacker Devin White recorded a team-best five tackles. The Tigers held the ball for more than two-thirds of the contest (41:54), committed no turnovers and did not allow a sack. The Tigers defense which started three true freshmen allowed only 97 yards of total offense including minus-5 rushing--the fewest by an opponent since 1982. BYU never crossed midfield in the contest, reaching its 47-yardline once. LSU (1-0) outgained BYU (1-1), 479-97, and earned its fourth shutout away from Tiger Stadium since 1987.

#### Scoring

1         2         3         4         F           BYU         0         0         0         0         0         0           LSU         0         14         6         7         27           LSU         2Q         14:22         Guice 4 yd run (Gonsoulin kick)         27           LSU         2Q         11:53         Guice 1 yd run (Gonsoulin kick)         28           LSU         3Q         8:00         Gonsoulin 23 yd field goal         29           LSU         3Q         3:08         Gonsoulin 29 yd field goal         20           LSU         4Q         8:12         D. Williams 1 yd run (Gonsoulin kick)         1           FIRST DOWNS         6         26         26           Rushing         1         16         2           Passing         4         8         2           Penalty         1         2         1           NET YARDS RUSHING         -5         296           Rushing Attempts         14         57           Average Per Rush         -0.4         5.2           Rushing Touchdowns         0         3           Yards Gained Rushing         25         8	Scoring	-	_	-	_	_
LSU0146727LSU2Q14:22Guice 4 yd run (Gonsoulin kick)LSU2Q11:53Guice 1 yd run (Gonsoulin kick)LSU3Q8:00Gonsoulin 23 yd field goalLSU3Q3:08Gonsoulin 29 yd field goalLSU4Q8:12D. Williams 1 yd run (Gonsoulin kick)FIRST DOWNS626Rushing116Passing48Penalty12NET YARDS RUSHING-5296Rushing Attempts1457Average Per Rush-0.45.2Rushing Touchdowns03Yards Gained Rushing20304Yards Lost Rushing258NET YARDS PASSING102183Completions-Attempts-Int12-24-1Average Per Attempt4.2Average Per Completion8.5174 LOFFENSE YARDS9747975Average Gain Per Play2.66.4Fumbles: Number-Lost0-0Penalties: Number-Yards5-3910-86		1	2	3	4	F
LSU2Q14:22Guice 4 yd run (Gonsoulin kick)LSU2Q11:53Guice 1 yd run (Gonsoulin kick)LSU3Q8:00Gonsoulin 23 yd field goalLSU3Q3:08Gonsoulin 29 yd field goalLSU4Q8:12D. Williams 1 yd run (Gonsoulin kick)Team StatsBYULSUFIRST DOWNS626Rushing116Passing48Penalty12NET YARDS RUSHING-5296Rushing Attempts1457Average Per Rush-0.45.2Rushing Touchdowns03Yards Gained Rushing20304Yards Lost Rushing258NET YARDS PASSING102183Completions-Attempts-Int12-24-115-18-0Average Per Completion8.512.2Passing Touchdowns00TOTAL OFFENSE YARDS97479Total offense plays3875Average Gain Per Play2.66.4Fumbles: Number-Lost0-00-0Penalties: Number-Yards5-3910-86		-	-	-	-	-
LSU2Q11:53Guice 1 yd run (Gonsoulin kick)LSU3Q8:00Gonsoulin 23 yd field goalLSU3Q3:08Gonsoulin 29 yd field goalLSU4Q8:12D. Williams 1 yd run (Gonsoulin kick)Team StatsBYULSUFIRST DOWNS626Rushing116Passing48Penalty12NET YARDS RUSHING-5296Rushing Attempts1457Average Per Rush-0.45.2Rushing Touchdowns03Yards Gained Rushing258NET YARDS PASSING102183Completions-Attempts-Int12-24-115-18-0Average Per Attempt4.210.2Average Per Completion875Average Gain Per Play3875Average Gain Per Play2.66.4Fumbles: Number-Lost0-00-0Penalties: Number-Yards5-3910-86	LSU	0	14	6	7	27
LSU3Q8:00Gonsoulin 23 yd field goalLSU3Q3:08Gonsoulin 29 yd field goalLSU4Q8:12D. Williams 1 yd run (Gonsoulin kick)Team StatsBYULSUFIRST DOWNS626Rushing116Passing48Penalty12NET YARDS RUSHING-5296Rushing Attempts1457Average Per Rush-0.45.2Rushing Touchdowns03Yards Gained Rushing258NET YARDS PASSING102183Completions-Attempts-Int12-24-115-18-0Average Per Attempt4.210.2Average Per Completion8.512.2Passing Touchdowns00TOTAL OFFENSE YARDS97479Total offense plays3875Average Gain Per Play2.66.4Fumbles: Number-Lost0-00-0Penalties: Number-Yards5-3910-86	LSU 2Q	14:22	Gui	ice 4 yd rur	n (Gonsoulin kie	ck)
LSU3Q3:08 3:08Gonsoulin 29 yd field goal LSULSU4Q8:12D. Williams 1 yd run (Gonsoulin kick)Team StatsBYULSUFIRST DOWNS626Rushing116Passing48Penalty12NET YARDS RUSHING-5296Rushing Attempts1457Average Per Rush-0.45.2Rushing Touchdowns03Yards Gained Rushing20304Yards Lost Rushing258NET YARDS PASSING102183Completions-Attempts-Int12-24-115-18-0Average Per Completion8.512.2Passing Touchdowns00TOTAL OFFENSE YARDS97479Total offense plays3875Average Gain Per Play2.66.4Fumbles: Number-Lost0-00-0Penalties: Number-Yards5-3910-86	LSU 2Q	11:53	Gui	ice 1 yd run	ı (Gonsoulin kic	:k)
LSU4Q8:12D. Williams 1 yd run (Gonsoulin kick)Team StatsBYULSUFIRST DOWNS626Rushing116Passing48Penalty12NET YARDS RUSHING-5296Rushing Attempts1457Average Per Rush-0.45.2Rushing Touchdowns03Yards Gained Rushing258NET YARDS PASSING102183Completions-Attempts-Int12-24-115-18-0Average Per Completion8.512.2Passing Touchdowns00TOTAL OFFENSE YARDS97479Total offense plays3875Average Gain Per Play2.66.4Fumbles: Number-Lost0-00-0Penalties: Number-Yards5-3910-86	LSU 3Q	8:00	Goi	nsoulin 23	yd field goal	
Team StatsBYULSUFIRST DOWNS626Rushing116Passing48Penalty12NET YARDS RUSHING-5296Rushing Attempts1457Average Per Rush-0.45.2Rushing Touchdowns03Yards Gained Rushing20304Yards Lost Rushing258NET YARDS PASSING102183Completions-Attempts-Int12-24-115-18-0Average Per Completion8.512.2Passing Touchdowns00TOTAL OFFENSE YARDS97479Total offense plays3875Average Gain Per Play2.66.4Fumbles: Number-Lost0-00-0Penalties: Number-Yards5-3910-86	LSU 3Q	3:08	Goi	nsoulin 29	yd field goal	
FIRST DOWNS626Rushing116Passing48Penalty12NET YARDS RUSHING-5296Rushing Attempts1457Average Per Rush-0.45.2Rushing Touchdowns03Yards Gained Rushing20304Yards Lost Rushing258NET YARDS PASSING102183Completions-Attempts-Int12-24-115-18-0Average Per Completion8.512.2Passing Touchdowns00TOTAL OFFENSE YARDS97479Total offense plays3875Average Gain Per Play2.66.4Fumbles: Number-Lost0-00-0Penalties: Number-Yards5-3910-86	LSU 4Q	8:12	D. \	Villiams 1 y	d run (Gonsou	lin kick)
Rushing116Passing48Penalty12NET YARDS RUSHING-5296Rushing Attempts1457Average Per Rush-0.45.2Rushing Touchdowns03Yards Gained Rushing20304Yards Lost Rushing258NET YARDS PASSING102183Completions-Attempts-Int12-24-115-18-0Average Per Attempt4.210.2Average Per Completion8.512.2Passing Touchdowns00TOTAL OFFENSE YARDS97479Total offense plays3875Average Gain Per Play2.66.4Fumbles: Number-Lost0-00-0Penalties: Number-Yards5-3910-86						
Passing48Penalty12NET YARDS RUSHING-5296Rushing Attempts1457Average Per Rush-0.45.2Rushing Touchdowns03Yards Gained Rushing20304Yards Lost Rushing258NET YARDS PASSING102183Completions-Attempts-Int12-24-115-18-0Average Per Attempt4.210.2Average Per Completion8.512.2Passing Touchdowns00TOTAL OFFENSE YARDS97479Total offense plays3875Average Gain Per Play2.66.4Fumbles: Number-Lost0-00-0Penalties: Number-Yards5-3910-86						
Penalty12NET YARDS RUSHING-5296Rushing Attempts1457Average Per Rush-0.45.2Rushing Touchdowns03Yards Gained Rushing20304Yards Lost Rushing258NET YARDS PASSING102183Completions-Attempts-Int12-24-115-18-0Average Per Attempt4.210.2Average Per Completion8.512.2Passing Touchdowns00TOTAL OFFENSE YARDS97479Total offense plays3875Average Gain Per Play2.66.4Fumbles: Number-Lost0-00-0Penalties: Number-Yards5-3910-86	0					
NET YARDS RUSHING-5296Rushing Attempts1457Average Per Rush-0.45.2Rushing Touchdowns03Yards Gained Rushing20304Yards Lost Rushing258NET YARDS PASSING102183Completions-Attempts-Int12-24-115-18-0Average Per Attempt4.210.2Average Per Completion8.512.2Passing Touchdowns00TOTAL OFFENSE YARDS97479Total offense plays3875Average Gain Per Play2.66.4Fumbles: Number-Lost0-00-0Penalties: Number-Yards5-3910-86						
Rushing Attempts1457Average Per Rush-0.45.2Rushing Touchdowns03Yards Gained Rushing20304Yards Lost Rushing258NET YARDS PASSING102183Completions-Attempts-Int12-24-115-18-0Average Per Attempt4.210.2Average Per Completion8.512.2Passing Touchdowns00TOTAL OFFENSE YARDS97479Total offense plays3875Average Gain Per Play2.66.4Fumbles: Number-Lost0-00-0Penalties: Number-Yards5-3910-86		G				
Average Per Rush-0.45.2Rushing Touchdowns03Yards Gained Rushing20304Yards Lost Rushing258NET YARDS PASSING102183Completions-Attempts-Int12-24-115-18-0Average Per Attempt4.210.2Average Per Completion8.512.2Passing Touchdowns00TOTAL OFFENSE YARDS97479Total offense plays3875Average Gain Per Play2.66.4Fumbles: Number-Lost0-00-0Penalties: Number-Yards5-3910-86		0				
Rushing Touchdowns03Yards Gained Rushing20304Yards Lost Rushing258NET YARDS PASSING102183Completions-Attempts-Int12-24-115-18-0Average Per Attempt4.210.2Average Per Completion8.512.2Passing Touchdowns00TOTAL OFFENSE YARDS97479Total offense plays3875Average Gain Per Play2.66.4Fumbles: Number-Lost0-00-0Penalties: Number-Yards5-3910-86						
Yards Lost Rushing258NET YARDS PASSING102183Completions-Attempts-Int12-24-115-18-0Average Per Attempt4.210.2Average Per Completion8.512.2Passing Touchdowns00TOTAL OFFENSE YARDS97479Total offense plays3875Average Gain Per Play2.66.4Fumbles: Number-Lost0-00-0Penalties: Number-Yards5-3910-86		/ns		0	3	
NET YARDS PASSING102183Completions-Attempts-Int12-24-115-18-0Average Per Attempt4.210.2Average Per Completion8.512.2Passing Touchdowns00TOTAL OFFENSE YARDS97479Total offense plays3875Average Gain Per Play2.66.4Fumbles: Number-Lost0-00-0Penalties: Number-Yards5-3910-86	Yards Gained Rush	ing		20	304	
Completions-Attempts-Int12-24-115-18-0Average Per Attempt4.210.2Average Per Completion8.512.2Passing Touchdowns00TOTAL OFFENSE YARDS97479Total offense plays3875Average Gain Per Play2.66.4Fumbles: Number-Lost0-00-0Penalties: Number-Yards5-3910-86						
Average Per Attempt4.210.2Average Per Completion8.512.2Passing Touchdowns00TOTAL OFFENSE YARDS97479Total offense plays3875Average Gain Per Play2.66.4Fumbles: Number-Lost0-00-0Penalties: Number-Yards5-3910-86						
Average Per Completion8.512.2Passing Touchdowns00TOTAL OFFENSE YARDS97479Total offense plays3875Average Gain Per Play2.66.4Fumbles: Number-Lost0-00-0Penalties: Number-Yards5-3910-86						
Passing Touchdowns00TOTAL OFFENSE YARDS97479Total offense plays3875Average Gain Per Play2.66.4Fumbles: Number-Lost0-00-0Penalties: Number-Yards5-3910-86						
TOTAL OFFENSE YARDS97479Total offense plays3875Average Gain Per Play2.66.4Fumbles: Number-Lost0-00-0Penalties: Number-Yards5-3910-86						
Average Gain Per Play2.66.4Fumbles: Number-Lost0-00-0Penalties: Number-Yards5-3910-86				97	479	
Fumbles: Number-Lost0-00-0Penalties: Number-Yards5-3910-86	Total offense plays				75	
Penalties: Number-Yards 5-39 10-86						
		rarus				
Average Yards Per Punt 42.0 42.0		Punt				
KICKOFFS-YARDS 1-56 6-380		Gint				
Average Yards Per Kickoff 56.0 63.3	Average Yards Per	Kickoff		56.0	63.3	
Touchbacks 0 1				-		
Punt returns: Number-Yards-TD 0-0-0 3-26-0						
Kickoff returns: Number-Yds-TD 5-96-0 1-21-0						
Interceptions: Number-Yds-TD 0-0-0 1-0-0 Fumble Returns: Number-Yds-TD 0-0-0 0-0-0						
Third-Down Conversions 2 of 10 5 of 10			10			
Fourth-Down Conversions 0 of 1 0 of 1						
Red-Zone Scores-Chances 0-0 5-7						
Touchdowns 0-0 3-7						
Field goals 0-0 2-7						
Sacks By: Number-Yards 0-0 3-25		′ards				
Points off turnovers 0 7	,					



# Game 2

Chattanoo #12 LSU	oga .		• • • •		<u>.</u> 5	Septer Tiger 9 Baton 97,289	Stadiu Rouge	m	
LSU									
RUSHING	Att.	Gain	Lost	Net	TD	Long			
Derrius Guice	15	108	6	102	2	25			
Nick Brossette	11	68	5	63	0	15			
Darrel Williams	8	38	0	38	2	12			
Myles Brennan	2	7	0	7	0	6			
Lanard Fournetts	1	7	0	7	0	7			
Derrick Dillon	1	2	0	2	0	2			
C. Edwards-Helaire	1 3	2 3	0 1	2 2	0 0	2 7			
Russell Gage Danny Etling	3 4	3 18	1 19	2 -1	0	/ 17			
Danny Lung	4	10	10	I	0	17			
PASSING	Att.	Com	р	Int	Yds	TD	Long	Sack	s
Danny Etling	14	8		0	227	1	48	2	
Myles Brennan	4	1		0	5	1	5	0	
RECEIVING	No.	Yds.	тр	Long					
DJ Chark	3	103	0	48					
Russell Gage	3	20	0	9					
Stephen Sullivan	1	46	0	46					
Drake Davis	1	36	1	36					
JaCoby Stevens	1	27	0	27					
PUNTING	No.	Velo	A.v.e.	Long	120	тв			
Josh Growden	2	72	<b>Avg.</b> 36.0		120	0			
Zach Von Rosenberg		42	42.0		0	0			
Zaon von Kooonborg	, .	12	12.0	12	0				
FIELD GOALS	Att.	Made	e	Long					
Connnor Culp	2	1		45	Made	: 45			
Jack Gonsoulin	1	0							
	Punt	ts		Kick	offs		Inter	cepti	ons
ALL RETURNS	No.	Yds.	Lg.	No.	Yds.	Lg.	No.	Yds.	Lg.
DJ Chark	2	73	65	0	0	0	0	0	0
C. Edwards-Helaire	0	0	0	3	72	26	0	0	0
Kary Vincent Jr.	0	0	0	0	0	0	1	0	0
Andraez Williams	0	0	0	0	0	0	1	0	0
Chattanooga									
RUSHING	Att.	Gain	Lost	Net	TD	Long			
Darrell Bridges	15	88	0	88	1	27			
Alex Trotter	3	2	7	-5	0	2			
Nick Tiano	9	18	33	-15	0	8			
PASSING	A++	Com		int.	Yds.	TD	Long	Saak	
Nick Tiano	<b>ALL.</b> 32	15	þ	2	174	0	67	Sack	3
RECEIVING	No.	Yds.		Long					
Joseph Parker	6	104	0	67					
Alphoso Stewart	4	42	0	22					
Bailey Lenoir	2	25	0	21					
Darrell Bridges James Stovall	2 1	0 3	0 0	4 3					
James Stovall	1	3	0	3					
PUNTING	No.	Yds.	Avg.	Long	120	тв			
Colin Brewer	6	263	43.8	52	0	0			
FIELD GOALS	Att.	Made	e	Long	кіск	S			
Victor Ulmo	2	1		22	Made				
	Punt	łe		Kick	offe		Inter	00m+1	000
ALL RETURNS		Yds.	La	NO.	Yds.	La.	Inter No.	Yds.	
Joseph Parker	0	1 <b>us.</b> 0	Ly. 0	5	109	<b>Lg.</b> 26	0	1 <b>us.</b> 0	Ly. 0
						-			

## No. 12 LSU Football Runs Past Mocs, 45-10

The 12th-ranked LSU Football team used a balanced attack to amass 454 yards of total offense in a 45-10 victory against Chattanooga in Death Valley. LSU (2-0) had 222 yards and 232 passing yards, as the Tigers won a home opener for the 70th time in Tiger Stadium (since 1925). Derrius Guice led LSU in rushing with 102 yards on 15 attempts, as the junior running back became the 16th Tiger to surpass 2,000 career yards and now sits at 15th overall, passing Justin Vincent with 2,047 yards. Nick Brossette added 63 yards on a career-high 11 carries in relief of Guice, whose night was complete after the first drive of the second half. Quarterback **Danny Etling** used five passes of more than 25 yards to finish 8-of-14 passing for 227 yards with a touchdown. DJ Chark, who scored on a 65-yard punt return, caught three passes for a career-high 103 yards including receptions of 46 and 48 yards. Chattanooga (0-2) had 122 of its 242 yards of total offense in the fourth quarter, as the Mocs ended LSU's streak of not allowing a touchdown at 12. LSU, which forced two turnovers on interceptions by Andraez Williams and a one-hander by Kary Vincent Jr., did not committ a turnover for the second-straight game to start the season. The Tigers were plagued by penalties early on, committing 10 of its 11 before halftime. In the first quarter, Etling conected with sophomore WR Drake Davis for a 36-yard touchdown pass, marking the sophomore's second career reception, first touchdown and longest grab On the defensive side, OLB K'Lavon Chiasson recorded two sacks and 2.5 tackles for loss. For the second straight week, LB Devin White led the team in tackles and recorded a career-best of nine. MLB Donnie Alexander also tied his career-best with eight tackles.

#### Scoring

Scoring				
	1	2 3	4	F
Chattanoooga	3	0 0	7	10
LSU	14	14 14	3	45
JTC 1Q	9:00	Ulmo 22 yo	d field goal	
SU 1Q	6:23			ling (Gonsoulin kick)
SU 1Q	0:11		run (Gonsou	•
SU 2Q	5:41	,	run (Culp ki	,
SU 2Q	3:22	,	d punt retur	,
.SU 3Q	8:18		s 4 yd run (Ci	
_SU 3Q	4:23		s 3 yd run (Ci	
-				
JTC 4Q	12:18		yd run (Ulm	D KICK)
SU 4Q	2:51	Culp 45 yd	I field goal	
leam Stats		UTC	LSI	J
RST DOWNS		12	22	
Rushing		3	14	
Passing		8	8	
Penalty IET YARDS RUSH		1 68	0 222	)
Rushing Attemp		68 27	46	
Average Per Rus		2.5	40	
Rushing Toucho		1	4	
Yards Gained Ru		108	253	3
Yards Lost Rush		40	31	
IET YARDS PASS	SING	174	232	
Completions-At		15-32-		
Average Per Att		5.4	12.9	
Average Per Cor		11.6	25.8	3
Passing Toucho OTAL OFFENSE		0 242	1 454	1
Total offense pl		59	454 64	
Average Gain Pe		4.1	7.1	
Fumbles: Numbe		0-0	1-0	
Penalties: Numb		4-10		
PUNTS-YARDS		6-263		
Average Yards F		43.8		
KICKOFFS-YARD		3-184		
Average Yards F	er Kickoff	61.3		D
Touchbacks	mbor Vorda T		3	1
Punt returns: Nui Kickoff returns: N				
nterceptions: Nu				
umble Returns:				
hird-Down Con		3 of 1		
ourth-Down Co		1 of 3		-
Red-Zone Scores	s-Chances	2-2	4-5	
Touchdowns		1-2	4-5	
Field goals		1-2	0-5	
Sacks By: Numbe	er-Yards	2-19	5-3	3
Points off turnov	ers	0	7	



## **2017 NUMERICAL ROSTER**

#### ALPHABETICAL ROSTER

IO. NAME	POS.	HT.	WT.	CL./EXP.	HOMETOWN (HS/PREVIOUS SCHOOL)
Donte Jackson	DB	5-11	175	Jr2L	Metairie, La. (Riverdale HS)
Donte Jackson	DB	5-11	175	Jr2L	Metairie, La. (Riverdale HS)
* Kevin Toliver II	CB	6-3	204	Jr2L	Jacksonville, Fla. (Trinity Christian)
* Lowell Narcisse	QB	6-2	231	FrHS	St. James, La. (St. James HS)
JaCoby Stevens	WR	6-2	216	FrHS	Murfreesboro, Tenn. (Oakland HS)
* Nick Brossette	RB	6-0	218	Jr2L	Baton Rouge, La. (University HS)
* K'Lavon Chaisson	OLB	6-4	240	FrHS	Houston, Texas (North Shore HS)
Derrius Guice	RB	5-11	218	Jr2L	Baton Rouge, La. (Catholic HS)
Jacob Phillips	LB	6-3	237	FrHS	Nashville, Tenn. (East Nashville Magnet)
DJ Chark	WR	6-4	198	Sr2L	Alexandria, La. (Alexandria HS)
* Patrick Queen	LB	6-1	220	FrHS	Livonia, La. (Livonia HS)
* Caleb Lewis	QB	6-4	223	SoSQ	Lakeland, Fla. (Victory Christian Academy)
Grant Delpit	S	6-3	201	FrHS	Houston, Texas (IMG Academy)
0 Stephen Sullivan	WR	6-6	235	So1L	Donaldsonville, La. (Donaldsonville HS)
1 Dee Anderson	WR	6-6	223	So1L	DeSoto, Texas (DeSoto HS)
2 Justin McMillan	QB	6-3	215	SoSQ	Cedar Hill, Texas (Cedar Hill HS)
3* Jontre Kirklin	CB	6-0	173	FrHS	Lutcher, La. (Lutcher HS)
3* Micah Dickens	WR	5-11	195	SrSQ	Dry Prong, La. (Grant HS)
4 Drake Davis	WR	6-4	218	So1L	Baton Rouge, La. (IMG Academy
5* Myles Brennan	QB	6-4	193	FrHS	Long Beach, Miss. (St. Stanislaus HS
5* Kary Vincent Jr.	CB	5-10	182	FrHS	Port Arthur, Texas (Port Arthur Memorial HS)
6 Danny Etling	QB	6-3	215	Sr1L	Terre Haute, Ind. (South Vigo HS/Purdue)
7 Xavier Lewis	CB	6-0	200	So1L	LaPlace, La. (East St. John HS
8* Christian LaCouture	DE	6-5	292	Sr3L	Lincoln, Neb. (Lincoln Southwest HS)
8* John David Moore	FB/TE	6-4	236	Sr3L	Ruston, La. (Ruston HS
) Derrick Dillon	WR	5-11	178	So1L	Franklinton, La. (Pine HS)
1 Ed Paris	S	6-1	210	Sr3L	Arlington, Texas (Mansfield Timberview HS)
2 Kristian Fulton	DB	6-1	195	So1L	Metairie, La. (Archbishop Rummel
2 Clyde Edwards-Helaire	RB	5-8	208	FrHS	Baton Rouge, La. (Catholic HS
3 Corey Thompson	LB	6-2	228	Sr3L	Missouri City, Texas (Lawrence Elkins HS
4 Tyler Taylor	LB	6-2	238	FrHS	Buford, Ga. (Lanier HS
6 John Battle	S	6-3	200	Jr2L	Hallandale, Fla. (Hallandale HS
7 Lanard Fournette	RB	5-10	201	So1L	New Orleans, La. (St. Augustine HS
8 Darrel Williams	RB	6-1	229	Sr3L	Marrero, La. (John Ehret HS
9 Andraez Williams	CB	6-2	182	FrRS	Shreveport, La. (Calvary Baptist Academy)
0 Eric Monroe	DB	6-0	197	FrRS	Houston, Texas (North Shore HS)
0 Michael Ostrom	WR	6-0	184	SoSQ	Baton Rouge, La. (St. Michael's HS
1 Cameron Lewis	DB	6-2	200	FrRS	Monroe, La. (Wossman HS
1 Justin Jones	WR	5-8	181	FrRS	Dallas, Texas (St. Mark's School of Texas
2 Justin Jefferson	WR	5-8 6-2	181	FrRS	St. Rose, La. (Destrehan HS
2 Justin Jenerson 3* Trey Gallman	FB	6-2	262	JrSQ	Baton Rouge, La. (Destrehan HS
3* Todd Harris Jr.	S S	6-2	186	FrHS	
4* Connor Culp	PK	6-0 5-11	196	FrRS	Plaquemine, La. (Plaquemine HS Phoenix, Ariz. (Desert Vista HS
			196		
4* Reshaud Henry	RB	5-9		Sr1L	Ponchatoula, La. (Ponchatoula HS
5 Devin Voorhies	LB	6-2	233	Sr3L	Woodville, Miss. (Wilkinson County HS
6 Cameron Gamble	PK	5-11	199	Sr3L	Flower Mound, Texas (Flower Mound HS
8 Josh Growden	P	6-2	204	So1L	Sydney, Australia (Clare HS
9 Jack Gonsoulin	PK	5-9	165	SoSQ	Baton Rouge, La. (Catholic HS
0 Devin White	LB	6-1	248	So1L	Springhill, La. (North Webster HS
David Ducre	FB/TE	6-0	236	Jr1L	Slidell, La. (Lakeshore HS
2 Aaron Moffitt	TE	6-2	266	FrHS	Baton Rouge, La. (Catholic HS
3 Ray Thornton	LB	6-3	228	FrRS	Killeen, Texas (Shoemaker HS
4 Tory Carter	FB	6-1	258	FrHS	Leesburg, Ga. (Lee County HS
5* Michael Divinity Jr.	LB	6-2	239	So1L	Marrero, La. (John Ehret HS
5* Matthew Clapp	FB	6-2	227	FrHS	New Orleans, La. (Brother Martin HS
6* Andre Anthony	OLB	6-5	242	FrRS	New Orleans, La. (Edna Karr HS
6* Zach Von Rosenberg	Р	6-5	250	FrRS	Lake Charles, La. (Zachary HS
7 Bry'Kiethon Mouton	FB/TE	6-1	261	Jr2L	Lafayette, La. (Acadiana HS
8 Donnie Alexander	LB	6-1	230	Sr3L	New Orleans, La. (Edna Karr HS
9 Arden Key	OLB	6-6	165	Jr2L	Atlanta, Ga. (Hapeville Charter Academy

NO.	NAME	POS.
58	Jibrail Abdul-Aziz	OL
85	Jamil Abdul-Aziz	DL
48	Donnie Alexander	LB
95	Ed Alexander	NT
11	Dee Anderson	WR
46*	Andre Anthony	OLB
26	John Battle	S
87*	Justin Beckwith	WR
15*	Myles Brennan	QB
43	Matt Brock	FB
4*	Nick Brossette	RB
78	Garrett Brumfield	OG
71	Donavaughn Campbell	OL
44	Tory Carter	FB
4*	K'Lavon Chaisson	OLB
7	DJ Chark	WR
77	Saahdig Charles	OL
45*	Matthew Clapp	FB
64	Will Clapp	C/OG
98	Deondre Clark	DE
34*	Connor Culp	PK
79	Lloyd Cushenberry III	C/OG
14	Drake Davis	WR
76	Austin Deculus	OL
9	Grant Delpit	S
13*	Micah Dickens	WR
19	Derrick Dillon	WR
45*	Michael Divinity Jr.	LB
41	David Ducre	FB/TE
22	Clyde Edwards-Helaire	RB
16	Danny Etling	QB
92	Neil Farrell Jr.	DE
50	Blake Ferguson	SNP
27	Lanard Fournette	RB
22	Kristian Fulton	DB
83	Russell Gage	WR
33*	Trey Gallman	FB
36	Cameron Gamble	PK
53	Layton Garnett	LB
99	Greg Gilmore	NT
39	Jack Gonsoulin	PK
38	Josh Growden	P
5	Derrius Guice	RB
55	Kody Hall	LB
33*	Todd Harris Jr.	S
33 34*	Reshaud Henry	RB
97	Frank Herron	
		DE
70	Ed Ingram	OG
1	Donte Jackson Justin Jefferson	DB
32		WR
31	Justin Jones	WR
49	Arden Key	OLB
13*	Jontre Kirklin	CB
18*	Christian LaCouture	DE
90	Rashard Lawrence	DE
8*	Caleb Lewis	QB
17	Xavier Lewis	CB
31	Cameron Lewis	DB
96	Glen Logan	DE
54	Rory Luke	OL

## 2017 NUMERICAL ROSTER

AL	PHABETICAL	ROSTER
73	Adrian Magee	(

50 Blake Ferguson	SNP	6-4	234	So1L	Buford, Ga. (Buford HS)
51 Jonathan Rucker	LB	6-1	240	Sr2L	Ponchatoula, La. (Ponchatoula HS)
53 Layton Garnett	LB	6-4	247	FrRS	West Monroe, La. (West Monroe HS)
54 Rory Luke	OL	6-4	273	SoSQ	New Orleans, La. (Brother Martin HS)
55 Kody Hall	LB	6-1	239	SoJC	Nacogdoches, Texas (Burnet HS-Blinn CC)
56 MJ Patterson	LB	6-4	235	SrSQ	Winnfield, La. (Winnfield HS)
58 Jibrail Abdul-Aziz	OL	6-2	298	JrSQ	Baton Rouge, La. (Broadmoor HS)
62 Justin Mikush	OL	6-4	298	JrSQ JrSQ	Tomball, Texas (Klein Oak HS)
63 KJ Malone	OL	6-4	321	Sr3L	Ruston, La. (Cedar Creek HS)
64 Will Clapp	C/OG	6-5	314	Jr2L	New Orleans, La. (Brother Martin HS)
65 Jakori Savage	OL	6-5	314	FrRS	Bay Minette, Ala. (Baldwin County HS)
	OT	6-6	308	Jr2L	Houston, Texas (Westfield HS)
67 Michael Smith	OL	6-2	290	FrRS	Kileen, Texas (Ellison HS)
69 Turner Simmers	OL	6-5	295	JrSQ	Prairieville, La. (St. Amant HS)
70 Ed Ingram	OG	6-4	314	FrHS	Desoto, Texas (Desoto HS)
71 Donavaughn Campbell	OL	6-4	343	So1L	Ponchatoula, La. (Ponchatoula HS)
73 Adrian Magee	OL	6-5	323	So1L	Franklinton, La. (Franklinton HS)
76 Austin Deculus	OL	6-6	324	FrHS	Cypress, Texas (Cy-Fair HS)
77 Saahdiq Charles	OL	6-5	321	FrHS	Jackson, Miss. (Madison-Ridgeland Academy)
78 Garrett Brumfield	OG	6-3	299	Jr2L	Baton Rouge, La. (University HS)
79 Lloyd Cushenberry III	C/OG	6-4	316	FrRS	Geismar, La. (Dutchtown HS)
80 Jamal Pettigrew	TE	6-7	262	FrRS	New Orleans, La. (Saint Augustine HS)
81 Racey McMath	WR	6-3	215	FrHS	New Orleans, La. (Edna Karr HS)
83 Russell Gage	WR	6-0	184	Sr1L	Baton Rouge, La. (Redemptorist HS)
84 Foster Moreau	TE	6-6	255	Jr2L	New Orleans, La. (Jesuit HS)
85* Caleb Roddy	TE	6-5	274	So1L	Denham Springs, La. (Denham Springs HS)
85* Jamil Abdul-Aziz	DL	6-2	306	FrSQ	Baton Rouge, La. (Broadmoor HS)
86 Mannie Netherly	WR	6-3	194	FrHS	Crosby, Texas (Crosby HS)
87* Sci Martin	LB	6-4	256	So1L	New Orleans, La. (McDonogh 35 HS)
87* Justin Beckwith	WR	6-2	197	FrRS	Jackson, La. (East Feliciana HS)
88 Jacory Washington	TE	6-6	248	JrSQ	Westlake, La. (Westlake HS)
90 Rashard Lawrence	DE	6-3	300	So1L	Monroe, La. (Neville HS)
92 Neil Farrell Jr.	DE	6-4	287	FrHS	Mobile, Ala. (Murphy HS)
93 Justin Thomas	DE	6-4	277	FrHS	Spanish Fort, Ala. (Spanish Fort HS)
95 Ed Alexander	NT	6-2	339	So1L	Hammond, La. (St. Thomas Aquinas HS)
96 Glen Logan	DE	6-4	315	FrRS	Destrehan, La. (Destrehan HS)
97 Frank Herron	DE	6-4	312	Sr2L	Memphis, Tenn. (Memphis Central HS)
98 Deondre Clark	DE	6-4	268	Sr1L	Oklahoma City, Okla. (Douglass HS)
	DL	0-4	200	011L	

73	Adrian Magee	OL
63	K.J. Malone	OT
87*	Sci Martin	LB
81	Racey McMath	WR
12	Justin McMillan	QB
62	Justin Mikush	OL
42	Aaron Moffitt	TE
30	Eric Monroe	DB
18*	John David Moore	FB/TE
84	Foster Moreau	TE
47	Bry'Kiethon Mouton	FB/TE
2*	Lowell Narcisse	QB
86	Mannie Netherly	WR
30	Michael Ostrom	WR
21	Ed Paris	S
56	M.J. Patterson	LB
80	Jamal Pettigrew	TE
6	Jacob Phillips	LB
8*	Patrick Queen	LB
85	Caleb Roddy	TE
51	Jonathan Rucker	LB
65	Jakori Savage	OL
69	Turner Simmers	OL
67	Michael Smith	OL
3	JaCoby Stevens	WR
10	Stephen Sullivan	WR
24	Tyler Taylor	LB
93	Justin Thomas	DE
23	Corey Thompson	LB
43	Ray Thornton	LB
2*	Kevin Toliver II	CB
15*	Kary Vincent Jr.	CB
46*	Zach Von Rosenberg	Р
35	Devin Voorhies	LB
88	Jacory Washington	TE
66	Toby Weathersby	OT
40	Devin White	LB
28	Darrel Williams	RB
29	Andraez Williams	СВ

## **Pronunciation Guide**

PLAYERS		18 Christian LaCouture	Lock-uh-chur
85 Jamil Abdul-Aziz	juh-Meel Ahb-duel-Ah-zeez	87 Sci Martin	Sye (rhymes with "eye")
58 Jibrail Abdul-Aziz	juh-Brail Ahb-duel-Ah-zeez	62 Justin Mikush	Mike-ish
4 Nick Brossette	bro-Sett	84 Foster Moreau	More-oh
4 K'Lavon Chaisson	K-luh-von Chase-on	47 Bry'Kiethon Mouton	Bry-keeth-un Moo-tawn
77 Saahdiq Charles	Sah-deek	2 Lowell Narcisse	Low-ell Nar-seese
76 Austin Deculus	Deck-you-luss	10 Stephen Sullivan	stuh-Fahn
41 David Ducre	Doo-cree	35 Devin Voorhies	Vor-eeze
32 Clyde Edwards-Helaire E-lair		29 Andraez Williams	Ahn-dray-ez
92 Neil Farrell Jr.	Fair-ull		
27 Lanard Fournette	luh-Nard	COACHES	
35 Jack Gonsoulin	Gon-suh-lan	Dave Aranda	uh-Ran-duh
8 Josh Growden Grow (rhymes with "cow")- den		Ed Orgeron	O-zhure-on
5 Derrius Guice	Dare-ee-us Gice (hard "G")		
97 Frank Herron	Hair-un		

## @LSUfootball