MISSISSIPPI STATE

SERIES HISTORY

Overall	1-0
In Starkville	1-0
In Johnson City	0-0
Neutral Sites	0-0
Last Meeting	MSU won, 53-6
· ·	(10/17/1998 in Starkville, Miss.)

TELEVISION: SEC Network+/ESPN+

Play-by-Play	Mike Corey
Analyst	Brian Kinchen
Reporter	Tera Talmadge

RADIO: MSU SPORTS NETWORK

Play-by-Play	Neil Price
Analyst	Matt Wyatt
Reporter	Jay Perry

ONLINE: HAILSTATE.COM

Visit **HailState.com** for previews, game recaps, feature stories, press conferences, video highlights, photo galleries, stats and more information. For all your game-day information, key policies and A-Z guide, visit HailState.com/Gameday.

MSU MEDIA PORTAL

Mississippi State has created an online portal for media members covering the Bulldogs' football program. To access the portal, visit HailState.com/FBMedia. The Football Press Box Page of HailState.com will include links to the record book, game notes, depth charts, box scores, recaps,

team and staff headshots and other useful items. **STAT PACKS**

Mississippi State's full statistics packet is available online at HailState.com/FBStats.

SOCIAL MEDIA: #HAILSTATE

For more information on the Bulldogs, follow MSU football on Twitter, like them on Facebook and join them on Instagram by searching for "HailStateFB."





MISSISSIPPI STATE BULLDOGS (6-4, 3-4 SEC)

Head Coach: Mike Leach (BYU '83) Career Record: 156-107 (21st Season) Mississippi State Record: 17-17 (3rd Season)



ETSU BUCCANEERS (3-7, 1-7 SOCON) Head Coach: George Quarles (Furman '89)

Career Record: 3-7 (1st Season) ETSU Record: 3-7 (1st Season)

TALKING POINTS

- ► Mississippi State is looking for its first six-win season at home since 2018. The Bulldogs have won at least six home games four times in program history (2018, 2014, 2012, 1999).
- ▶ MSU is 5-1 at home this season and is outscoring opponents 234-156 in Davis Wade Stadium. That's an average final score of 39-26.
- ▶ In 2022, MSU is outscoring opponents 76-21 in the first quarter. The Bulldogs are 13-4 when scoring first under Mike Leach.
- ▶ WR **Lideatrick Griffin** leads the nation in yards per kick return (31.2), and WR **Zavion Thomas** is fifth in yards per punt return (14.2). Griffin's career average (32.8) is tops among active FBS players and would exceed the school record by 6.1 yards.
- ▶ Mississippi State has scored on 28-of-31 red zone opportunities (90.3 percent), which ranks third in the SEC. MSU is third in the FBS in points per red zone drive (5.03) and second in red zone passing touchdown percentage (51.61 percent). The Bulldogs are sixth nationally in red zone touchdown percentage (77.42 percent).
- ▶ QB **Will Rogers** is one 200-yard passing game from matching Dak Prescott's (2012-15) school record of 29 in his career.
- ▶ Bulldog RBs Jo'quavious Marks and Dillon Johnson have caught 40 passes, which is tied for the SEC lead among running backs.
- Marks has caught a pass in 33 consecutive games, which is the second-longest active streak in the SEC and tied for No. 12 nationally. He has at least one reception in every game of his collegiate career. The MSU school record is 35 games set by Fred Ross (2013-16).
- ▶ WR **Austin Williams** was named one of 12 finalists for the William V. Campbell Trophy. He is MSU's fifth finalist and the only finalist this season with a perfect 4.0 GPA every year of his career. The last Bulldog finalist was Taveze Calhoun (2015), who now serves on staff as a graduate assistant.



WR Zavion Thomas scored his first career touchdown on a 63-yard punt return against No. 1 Georgia. His return makes MSU one of four FBS teams with both a punt return and kick return touchdown this season.

PROVEN WINNER

One of the most successful coaches in the history of college football, Mike Leach's 156 career wins as an FBS head coach are the second-most among active SEC coaches and tied for fifth among active Power 5 coaches.

oach	Wins
. Nick Saban	276
. Mike Leach	156
. Brian Kelly	153
. Jimbo Fisĥer	120
. Lane Kiffin	84

2022 SCHEDULE AND RESULTS »







a LSU













L. 6-30











W. 49-23

W. 39-17

L. 16-31

BOWLING GREEN Sept. 24 SEC Network W. 45-14

17 TEXAS A&M SEC Network W. 42-24

ARKANSAS (HC1 Oct. 8 SEC Network W. 40-17

@ 22 Kentucky Oct. 15 SEC Network L. 17-27

Oct. 22

AUBURN Nov. 5

W. 39-33 (OT)

GEORGIA Nov. 12

L. 19-45

ETSU Nov. 19 11 a.m. CT ESPN+ / SECN+

ESPN

QUICK FACTS »

BRANDON LANGLOIS (MIKE LEACH)

Senior Associate AD/Communications and Creative

Phone: (601) 405-5650

Email: blanglois@athletics.msstate.edu

ANNA CLAIRE THOMAS

Associate Director/Communications

Phone: (318) 331-3813

Email: acthomas@athletics.msstate.edu

BRIAN OGDEN

Associate Director/Communications

Phone: (972) 977-7459

Email: bogden@athletics.msstate.edu

JOSH BRUNNER

Assistant AD/Communications Phone: (205) 568-6559

Email: jbrunner@athletics.msstate.edu

HEAD COACH MIKE LEACH

Alma Mater:	BYU, 1983
Career Record:	156-107
Record at Mississippi State:	17-17
Record at Washington State:	55-47
Record at Texas Tech:	84-43

ASSISTANT COACHES LOCATION

Tony Hughes (Associate HC/Nickelbacks)	PB
Zach Arnett (Defensive Coordinator/Safeties)	SL
Matt Brock (Linebackers)	SL
Drew Hollingshead (Inside Receivers)	SL
Darcel McBath (Cornerbacks)	SL
Eric Mele (Special Teams Coordinator)	SL
Mason Miller (Run Game Coordinator/Offensive Line)	SL
Jeff Phelps (Defensive Line)	PB
Steve Spurrier Jr. (Pass Game Coord./Outside Receivers)	PB
Jason Washington (Running Backs)	SL

TEAM HISTORY

First Year of Football:	1895
Current Season:	123rd
All-Time Overall Record:	578-602-39 (.490)
All-Time SEC Record:	209-387-13 (.354)
All-Time Bowl Record:	14-11 (.560)

STADIUM INFORMATION

Name: Davis Wade Stadium
Field Name: Scott Field
Capacity: 60,311
Surface: Hybrid Bermuda Grass (Certified Tifway 419)
Constructed: 1914

UNIVERSITY INFORMATION

Location: Starkville, Miss.
Founded: February 28, 1878
Enrollment: 23,086
Colors: Maroon (PMS 202) and White
President: Dr. Mark Keenum
Interim Athletics Director: Bracky Brett

TALKING POINTS CONTINUED

- MSU is bowl eligible and will play in a postseason game for the 13th straight season, which is a program record. Entering the season, only eight schools had active streaks of at least 12 seasons and only Alabama, Georgia and Texas A&M joined MSU from the SEC.
- ▶ Mike Leach will now have taken 19 of his 21 teams to bowl games, including eight straight seasons.
- ▶ Rogers has thrown for 300-plus yards and at least three touchdowns in 15 of his 32 career games, which is tied for 14th in the FBS since 2000.
- State already has 25 runs of 10-plus yards through 10 games after posting just 23 in 13 games last year and 20 in 11 games in 2020.
- Three State receivers have caught at least 40 balls. Tennessee is the only other SEC schools with more than one.
- WRs Austin Williams (78) and Jaden Walley (77) are the SEC's active career leaders in first-down receptions.
- ► Walley made a season-long 47-yard reception against No. 1 Georgia (Nov. 12) that stands as the longest of his career since a 51-yard catch also against the Bulldogs in 2020.
- ► WR **Caleb Ducking** is one of four SEC players to turn in multiple receiving touchdowns in multiple games this season. He has caught a touchdown in six games, which is tied for 11th in the FBS. His eight receiving touchdowns are tied for second in the SEC and tied for 19th nationally this season.
- Four current Bulldogs are now among the top 10 in MSU career history for total receptions: RB **Jo'quavious Marks** (2nd, 183), WR **Austin Williams** (6th, 142), RB **Dillon Johnson** (7th, 141) and WR **Jaden Walley** (10th, 131).
- ► The Bulldogs are leading the nation with a 90.6 special teams grade from PFF.
- ► The Bulldogs have collected at least one takeaway in 27 of 34 games under defensive coordinator **Zach Arnett** with 51 total takeaways in that span. State has forced multiple turnovers 13 times in that span, going 10-3 when doing so.
- State posted its 10th multi-interception game under Arnett against No. 1 Georgia (Nov. 12). The Bulldogs have 33 total interceptions in 34 games since 2020.
- MSU's 17 turnovers forced in 2022 are third in the SEC.
- ▶ LB **Nathaniel Watson** made 16 tackles against No. 1 Georgia (Nov. 12), giving him an SEC-leading 94 stops this season. It was his third career game with 16-plus tackles, which is tied for second in MSU history (since 1988). Watson has led State in tackles six times this year and has eight career double-digit tackle games.
- Watson now has eight career double-digit tackle games, which is the ninth-most by a Bulldog since 1988. Johnson boasts six career games with 10 or more tackles, which ranks 12th.
- ► CB **Emmanuel Forbes** is second in the nation with five interceptions and is second in the SEC with 11 total passes defended. He boasts the No. 8 coverage grade (83.9) in the conference per PFF, and his 81.5 overall defensive grade ranks 15th.
- S Collin Duncan boasts the No. 2 coverage grade (87.0) in the SEC per PFF, and CB Decamerion Richardson's 83.3 tackling grade is 12th.
- ▶ LB **Tyrus Wheat** is tied for eighth in the SEC with 5.0 sacks and now has 17.5 career sacks, which is ninth in MSU history. His 0.56 career sacks per game mark ranks 13th among active players.
- ▶ Under Mike Leach, the Bulldogs are 13-0 when scoring at least 30 points.

ENTERING YEAR 3 UNDER LEACH

- ▶ Mike Leach was hired as the 34th head coach in program history on Jan. 9, 2020. He previously spent eight seasons at Washington State where he was twice named Pac-12 Coach of the Year. In 2018, he was tabbed the AFCA National Coach of the Year for the second time in his career. Prior to his stint with the Cougars, Leach took Texas Tech to a bowl game in 10 consecutive seasons, setting a program record with 84 victories in his tenure.
- ▶ One of the most successful coaches in the history of college football, Leach's 156 career wins as an FBS head coach are the second-most among active SEC coaches and tied for the fifth-most among active Power 5 coaches. Leach is the only active Power 5 head coach to produce an 11-win season at two different programs since 2008 and one of two active FBS head coaches to win 50-plus games at multiple Power 5 programs.

50 BURGER

- MSU came one point shy of scoring 50 points against Memphis (Sept. 3) in its season opener, a 49-23 victory. The Bulldogs' 49 points were their highest scoring total in a season opener since a 63-6 win against Stephen F. Austin in 2018.
- ▶ With its 55-10 victory against Tennessee State on Nov. 20, 2021, Mississippi State has now scored 50+ points in at least one game in 11 consecutive seasons. The 55 points were MSU's most in a game since a 56-10 victory against Louisiana on Sept. 15, 2018.
- State has put up 50+ points six times since 2018, with three of those games coming against SEC opponents. MSU has scored 50+ points 19 times over the last 16 seasons and is 19-0 in those games.

MISSISSIPPI STATE'S RECORD »

> MISSISSIPPI STAT	LJ	LEGGILE	
WHEN PLAYING IN August September October November December-January	2022 0-0 3-1 2-2 1-1 0-0	0-0 6-3 5-7 4-5 2-2	W2 W1 L2 L1 L1
IN SEC PLAY At home On the road	3-1 0-3	6-7 4-8	L1 L3
VS RANKED OPPONEN	ITS (A	P IINTII (CFP)
Overall At home On the road Neutral vs. Top 10	1-3 1-1 0-2 0-0 0-2	6-8 2-4 3-4 1-0 1-5	L3 L1 L2 W1 L5
IN GAMES Decided by 7 pts or less Decided by 3 pts or less Road during the day Road at night Home during the day Home at night	1-0 0-0 0-0 1-3 3-0 2-1	5-6 2-3 3-3 2-6 7-2 4-5	W1 L3 W1 L3 W4 L1
WHEN SCORING Less than 21 points 21 or more points 24 or more points 30 or more points	0-4 6-0 6-0 6-0	0-11 17-6 17-5 13-0	L21 W6 W8 W15
WHEN ALLOWING Less than 21 points 21 or more points 24 or more points 30 or more points	3-1 3-4 2-4 1-3	8-0 9-16 7-15 5-11	W10 L1 L1 L1
WHEN SCORING MSU scores first Opponent scores first	5-2 1-2	13-4 4-13	W1 L2
WHEN LEADING After the 1st qtr At halftime After the 3rd qtr	5-1 6-1 6-1	14-3 15-2 15-2	W3 W4 W4
WHEN TRAILING After the 1st qtr At halftime After the 3rd qtr	0-2 0-2 0-3	2-10 2-14 2-14	L3 L4 L5
WITH Less than 300 yards 400+ yards total offense 500+ yards total offense 600+ yards total offense less than 100 yards rush 100+ yards rushing 250+ yards passing 300+ yards passing 400+ yards passing	2-0 0-0	2-7 13-6 5-0 2-0 11-16 6-1 15-10 13-8 7-3	L4 W5 W10 W8 L1 W4 L1 W6 W4

RECORD RALLIES

- Mike Leach has led record-setting comebacks at Texas Tech, Washington State and now Mississippi State.
- ► The Bulldogs broke the school record for the largest comeback twice in 2021. In the season-opener against Louisiana Tech, MSU trailed by 20 points in the fourth quarter before securing a one-point victory. State then scored 40 straight points to erase a 25-point deficit at No. 17 Auburn.
- Leach's Texas Tech team overcame a 31-point deficit in the 2006 Insight Bowl, which is tied for the largest comeback in a bowl game in FBS history.
- WR Jamire Calvin played in the record-setting comebacks under Leach at both MSU and Washington State.

SCHOOL-RECORD COMEBACK VICTORIES UNDER MIKE LEACH

School	Opponent (Date)	Deficit	Score	Time	Final
Mississippi State	at Auburn (11-13-2021)	25	3-28	6:10 (2md)	43-34
Washington State	Boise State (9-10-2017)	21	10-31	10:53 (4th)	47-44 (3 OT)
Texas Tech	vs. Minnesota (12-29-2006)	31	7-38	7:47 (3rd)	44-41 (OT)

RIVALING THE RANKINGS

- Last fall, MSU was the only school in the country that faced six teams ranked in the final College Football Playoff Top 25 and was one of four teams with three wins against teams ranked in the final poll. **Mike Leach** became the first MSU head coach, at least in the modern era, to beat three teams in one season who finished ranked in a final poll.
- ▶ Over the last six seasons, Leach's teams have defeated 10 opponents ranked inside the AP Top 25, which is 10th in that span. Only three current SEC head coaches have more such wins in that span. Since he arrived at MSU in 2020, Leach's six Top 25 wins are tied for fifth nationally.
- ► Under Leach, State has already defeated four AP-ranked opponents in road or neutral site contests with wins at then-No. 6 LSU (2020), vs. then-No. 22 Tulsa (2020), at then-No. 15 Texas A&M (2021) and at No. 16 Auburn (2021).
- Leach's six total ranked wins are the most of any Bulldog head coach in his first three years, and his four away from Starkville are tied for the most by an MSU head coach in program history.
- Leach is eighth in the nation since 2001 in wins over AP Top 25 opponents (26).

MSU RECORD BOOK: COACHES' AP-RANKED WINS						LEACH REACHING 6 AP WINS		
	Head Coach	Total	All Games	Head Coach	Road/Neutral	School	Games Needed	
1.	Dan Mullen	9	115	1. Mike Leach	4	Mississippi State	29	
	Jackie Sherril	9	152	Emory Bellard	4	Texas Tech	58	
2.	Emory Bellard	7	79	Allyn McKeen	3	Washington State	71	
3.	Mike Leach	6	34	3. Rocky Felker	2			
4.	Sylvester Croom	4	59	Dan Mullen	2			
	Allyn McKeen	4	87					

LEADING THE NATION

Player WR Caleb Ducking CB Emmanuel Forbes WR Lideatrick Griffin	Statistic Receiving Touchdowns Interceptions/Game Total Interceptions Passes Defended/Game Combined Kick Returns Kickoff Return TDs Kickoffs Yards/Return	Value 8 0.6 5 1.2 558 1	FBS 18 2 2 14 8 1	SEC 3 1 1 1 1
CB Emmanuel Forbes	Interceptions/Game Total Interceptions Passes Defended/Game Combined Kick Returns Kickoff Return TDs	0.6 5 1.2 558	2 2 14	3 1 1 1 1
	Total Interceptions Passes Defended/Game Combined Kick Returns Kickoff Return TDs	5 1.2 558 1	2 14	1 1 1
NR Lideatrick Griffin	Passes Defended/Game Combined Kick Returns Kickoff Return TDs	1.2 558 1	14	1 1 1
WR Lideatrick Griffin	Combined Kick Returns Kickoff Return TDs	558 1		1 1
NR Lideatrick Griffin	Kickoff Return TDs	1	8 1	1
		1	1	1
	Kickoffs Yards/Return	01.0		I
		31.2	1	1
QB Will Rogers	Completion Pct.	.671	21	4
	Completions/Game	32.90	1	1
	Passing Touchdowns	27	8	1
	Passing Yards	3,173	5	1
	Passing Yards/Game	317.3	5	1
	Points Responsible For	162	19	2
	Points Responsible For/Game	16.2	25	4
	Total Offense/Game	305.1	17	2
WR Zavion Thomas	Punt Return TDs	1	5	1
	Punts Yards/Return	14.2	5	2
B Nathaniel Watson	Tackles/Game	9.4	24	2
_B Tyrus Wheat	Fumbles Recovered	2	14	1

BOWLING BULLDOGS

- ▶ MSU is now bowl eligible and will play in a postseason game for the 13th straight season, which is a program record. Entering the season, only eight schools had active streaks of at least 12 seasons and only Alabama, Georgia and Texas A&M joined MSU from the SEC.
- ▶ Mike Leach will have taken 19 of his 21 teams to bowl games, including eight straight seasons.

@HAILSTATEFB HAILSTATE.COM 3

BULLDOGS IN THE NFL »

NAME	MSU	TEAM	YR.	POS.
Johnathan Abram*	2017-18	Green Bay	4	S
Denico Autry*	2012-13	Tennessee	9	DE
Logan Cooke	2014-17	Jacksonville	5	P
Fletcher Cox*	2009-11	Philadelphia	11	DT
Charles Cross	2020-21	Seattle	R	OT
Cameron Dantzler	2016-19	Minnesota	3	CB
Greg Eiland+	2016-20	Seattle	1	OT
Martin Emerson Jr.	2019-21	Cleveland	R	CB
Willie Gay Jr.*	2017-19	Kansas City	3	LB
J.T. Gray [^]	2014-17	New Orleans	5	DB
Gerri Green+	2014-18	Chicago	1	DE
Kylin Hill	2017-20	Green Bay	2	RB
Gabe Jackson*	2009-13	Seattle	9	OG
Elgton Jenkins	2014-18	Green Bay	4	OG
Chris Jones*^	2013-15	Kansas City	7	DE
Kobe Jones+	2017-20	Carolina	1	LB
Tyre Phillips	2017-19	NY Giants	3	OG
Makai Polk+	2021	NY Giants	R	WR
Dak Prescott*	2011-15	Dallas	7	QB
Jeffery Simmons*^	2016-18	Tennessee	4	DT
Darius Slay*^	2011-12	Philadelphia	10	CB
Preston Smith*	2011-14	Green Bay	8	LB
Montez Sweat*	2017-18	Washington	4	DE
Darryl Williams+	2015-19	Jacksonville	1	С
Isaiah Zuber+	2019	Las Vegas	1	WR
		•		

- * 2021 Regular Starter (50 percent of games)
- ^ 2021 Pro Bowl Selection
- + Practice Squad

2022 TOP GAMES »

400-YARD PASSING GAMES

QB Will Rogers, Jr.

450, Memphis

409, Bowling Green

406, Arkansas

300-YARD PASSING GAMES

QB Will Rogers, Jr.

357, Auburn

329, No. 17 Texas A&M

313, at Arizona

100-YARD RECEIVING GAMES

WR Rara Thomas, So.

134, No. 17 Texas A&M

100-YARD ALL-PURPOSE GAMES

WR Lideatrick Griffin, Jr.

199, Auburn

127, Bowling Green

RB Dillon Johnson, Jr.

149 Arkansas

106, Memphis

RB Jo'quavious Marks, Jr.

132, Arkansas

RB Simeon Price, R-Fr.

102, Alabama

WR Rara Thomas, So.

134, No. 17 Texas A&M

RULING THE RETURN GAME

- ▶ Mississippi State boasts some of the best special teams return units in the nation. State's kickoff return unit ranks second in the nation, averaging 27.2 yards per return. Both the Bulldogs' kickoff and punt return teams have broken a return for a touchdown this season, and only 12 teams nationally have scored multiple special teams offensive touchdowns.
- ► WR Lideatrick Griffin leads the nation in yards per kick return (31.2), and WR Zavion Thomas is fifth in yards per punt return (14.2). Griffin's career average (32.8) is tops among active FBS players and would exceed the school record by 6.1 yards.
- ► Griffin returned a kickoff 92 yards for a touchdown against Auburn (Nov. 5), and Thomas took a punt back 63 yards against No. 1 Georgia (Nov. 12). Thomas' punt return touchdown was MSU's first since Deddrick Thomas took one 83 yards at UMass in 2017.
- ▶ Since 2020, MSU leads the nation, averaging 26.9 yards per kickoff return. NC State is the next closest team at 25.5 yards.

BULLDOGS' YAC ATTACK

► Mississippi State has ranked among the top five Power 5 teams in the nation in yards after catch in back-to-back seasons under head coach **Mike Leach**. The Bulldogs led the nation in yards after catch in 2021, and State ranked second in the SEC and third nationally in 2020.

POWER 5 LEADERS IN YARDS AFTER CATCH PER PFF

Rank	School	YAC	GP	YAC/G
1.	USC	1,897	10	189.7
2.	Mississippi State	1,880	10	188.0
3.	UCLA	1,732	10	173.2
4.	Washington	1,726	10	172.6
5.	Georgia	1,696	10	169.6

CHUNK PLAYS

- ► The Bulldogs have turned in the three longest runs of the **Mike Leach** era this season. RB **Dillon Johnson** turned in a 40-yard sprint against Bowling Green (Sept. 24). Prior to that, RB **Jo'quavious Marks** scored on a 37-yard scamper at LSU (Sept. 17), and Johnson broke free for 35 yards against the Tigers.
- ▶ QB Will Rogers connected with WR Rara Thomas for a 75-yard touchdown pass that was tied for State's longest passing play under Leach. It was tied with a 75-yard strike in Leach's first game at then-No. 6 LSU in 2020.
- Against Bowling Green (Sept. 24), the Bulldogs turned in their longest rush (40 yards), kick return (42 yards) and field goal (53 yards) of the season to that point. The Bulldogs have since posted a longer kick return (92 yards vs. Auburn, Nov. 5) and their longest punt return (63 yards vs. No. 1 Georgia, Nov. 12)

RED ALERT

- ▶ Mississippi State has scored on 28-of-31 red zone opportunities (90.3 percent) this season with 23 touchdowns. That scoring rate is third in the SEC and 20th in the FBS.
- ► MSU is third in the FBS in points per red zone drive (5.03) and second in red zone passing touchdown percentage (51.61 percent). The Bulldogs are sixth nationally in red zone touchdown percentage (77.42 percent).

ON THE LINE

- MSU's offensive line has shuffled this year, with multiple linemen playing new positions.
- C LaQuinston Sharp is the only lineman returning to the same position he played in 2021. Sharp snapped the ball 1,002 times last year, and is the most-veteran of the group with 1,699 snaps across the line in his career. Last season, Sharp, who was named to the Rimington Trophy watch list, earned a career-best 83.8 percent pass blocking grade from PFF. He surrendered only two sacks in 786 passing snaps.
- ▶ The offensive line entered 2022 with 5,175 career snaps, but only 1,893 (36.6 percent) of those had been taken at their current positions.
- ► Head coach **Mike Leach** and offensive line tutor **Mason Miller** are no strangers to development on the line, however. In fact, with the first-round selection of OT Charles Cross in the 2022 NFL Draft, Leach and Miller are one of just three coaching tandems with a first-round offensive lineman in two of the last four Drafts.
- Leach and Miller's lines since 2018 are tied for second in the nation in lowest tackles for loss percentage allowed (6.8 percent) and are tied for fourth in sacks percentage allowed (3.7 percent). Their 80.5 offensive line efficiency from SportSource Analytics ranks 15th in the nation.

OFFENSIVE LINE SNAP COUNTS (ENTERING 2022)

			(=:::=:::::=:;			
Pos.	Name	2021 All Pos.	Prior At Current Pos.	Career Total		
LT	Kwatrivous Johnson	616	24	863		
LG	Nick Jones	105	5	105		
C	LaQuinston Sharp	1,002	1,003	1,699		
RG	Cole Smith	472	346	1,130		
RT	Kameron Jones	985	515	1,378		
	TOTAL	3.180	1.893	5.175		

> HONORS & AWARDS >>

DT Jaden Crumedy, Gr.

Senior Bowl Watch List

CB Emmanuel Forbes, Jr.

Jim Thorpe Award Semifinalist Chuck Bednarik Award Semifinalist Bronko Nagurski Award Watch List Nagurski National Defensive Player of the Week - Week 5 SEC Defensive Player of the Week - Week 5

WR Lideatrick Griffin, Jr.

SEC Special Teams Player of the Week - Week 10

RB Dillon Johnson, Jr.

Doak Walker Award Watch List

RB Jo'quavious Marks, Jr.

Paul Hornung Award Watch List Doak Walker Award Watch List

QB Will Rogers, Jr.

Davey O'Brien Class of 2022 Johnny Unitas Golden Arm Award Top 10 Manning Award Watch List Athlon Preseason All-SEC (QB) SEC Offensive Player of the Week - Week 6 Davey O'Brien Great 8 - Weeks 1, 5, 6 Manning Award Stars of the Week - Weeks 1, 2, 5 Manning Award QB of the Week - Weeks 2, 5

OL LaQuinston Sharp, Gr.

Rimington Trophy Watch List

SEC Offensive Lineman of the Week - Weeks 1, 2

LB Sherman Timbs, Gr.

Burlsworth Trophy Nominee

LB Tyrus Wheat, Gr.

Senior Bowl Watch List

WR Austin Williams, Gr.

2021-22 SEC H. Boyd McWhorter Student-Athlete of the Year 2021-22 First Team CoSIDA Academic All-American William V. Campbell Trophy Finalist Wuerffel Trophy Semifinalist Allstate AFCA Good Works Team Nominee

DT Cameron Young, R-Sr.

Senior Bowl Watch List

> 2022 STAT LEADERS >>

Points Scored	WR Caleb Ducking (48)
Touchdowns	WR Caleb Ducking (8)
Rushing Yards	RB Dillon Johnson (415)
Rushing Touchdowns	RB Jo'quavious Marks (7)
Receiving Yards	WR Rara Thomas (563)
Receiving TD	WR Caleb Ducking (8)
Passing Yards	QB Will Rogers (3,173)
Passing TD	QB Will Rogers (27)
Tackles	LB Nathaniel Watson (94)
Tackles For Loss LB Natha	niel Watson/Tyrus Wheat (8.0)
Sacks	LB Tyrus Wheat (5.0)
Interceptions	CB Emmanuel Forbes (5)

GRADUATES ON ROSTER »

- Massimo Biscardi (K)
- ► Jackie Matthews (S)
- ► Jamire Calvin (WR)
- ► Ben Ravbon (K)
- ► Jaden Crumedy (DT)
- LaQuinston Sharp (OL)
- ► Jordan Davis (LB)
- Cole Smith (OL)
- George Georgopoulos (P) J.J. Jernighan (RB)
- ► Sherman Timbs (LB) ► Nathaniel Watson (LB)
- ► Jett Johnson (LB)
- Tvrus Wheat (LB) ► Chance Lovertich (OB)
 - Austin Williams (WR)

NEW AIR

- ▶ There have been 18 games of 400-plus passing yards in Mississippi State history. Eleven of those performances occurred in the first 34
- MSU had thrown for 400-plus yards just seven total times in the previous 1,193 games prior to Leach's arrival in Starkville.
- State, Arizona, Tennessee and Western Kentucky are the only FBS teams with three 400-yard passing games this season.
- ▶ The Bulldogs were second in the nation with six 400-yard passing games and one of 18 schools nationally and three SEC teams with multiple such games in 2021. State was one of five teams nationally with at least 11 300-yard passing games.
- State's most recent 400-plus passing yard performance came against Arkansas (Oct. 8). QB Will Rogers threw for 406 yards with three touchdowns. It was his eighth career 400-yard game, which leads the nation among active players since 2020.
- Rogers is the eighth SEC quarterback to ever record a 4,000-yard passing season, ranks third in conference history and holds the MSU school record. He is the 10th different passer that Leach has coached to the 4,000-yard mark.

MSU RECORD BOOK: 400-YARD PASSING GAMES

Yds	Opponent	Date	Stats
623	at LSU	9-26-2020	36-of-60, 5TD
508	at Arkansas	11-21-2015	38-of-51, 5TD
493	Tennessee State	11-20-2021	36-of-46, 5TD
466	Tulane	10-22-1994	21-of-30, 4TD
461	at Vanderbilt	10-23-2021	46-of-64, 5TD
456	vs. Alabama (Birmingham)	11-4-1978	31-of-53, 1TD
453	vs. Georgia Tech (Miami)	12-31-2014	33-of-51, 5TD
450	Memphis	9-3-2022	38-of-49, 5TD
440	at Ole Miss	11-28-2020	45-of-62, 3TD
421	at Arkansas (Little Rock)	11-17-2007	29-of-51, 4TD
420	Bowling Green	9-24-2022	42-of-54, 6TD
419	at Memphis	9-18-2021	50-of-67, 3TD
417	at Arkansas	11-6-2021	36-of-48, 4TD
417	Samford	10-29-2016	20-of-35, 5TD
415	at Auburn	11-13-2021	44-of-56, 6TD
408	at Texas A&M	10-2-2021	46-of-59, 3TD
406	Arkansas	10-8-2022	32-of-49, 3TD
405	at Florida	10-2-1993	24-of-44, 2TD

SEC RECORD BOOK: 4,000-YARD PASSERS

Rank	Yards	Name	School	Year
1.	5,671	Joe Burrow	LSU	2019
2.	4,872	Bryce Young	Alabama	2021
3.	4,739	Will Rogers	Mississippi State	2021
4.	4,500	Mac Jones	Alabama	2020
5.	4.283	Kyle Trask	Florida	2020

ROGERS FOR SIX... TIMES SIX

- ▶ OB Will Rogers tied his own school record with six passing touchdowns against Bowling Green (Sept. 24) while throwing for 409 yards, marking his seventh career 400-yard passing game. Rogers has since turned in his eighth 400-yard game, while no other SEC passer has had more than five 400-yard games in his career dating back to 2000.
- Since 2000, only 13 quarterbacks have had more games with six passing touchdowns than Rogers, and only one of those (C.J. Stroud, Ohio State) is active.
- Since 2020, Rogers is tied for third nationally among active players with four games of five or more passing touchdowns and is fifth with 74 total passing touchdowns. He also leads the nation in passing yards (9,888).
- The game against the Falcons marked the third time this year that Rogers has thrown at least four touchdown passes, which is tied for sixth in the FBS. It is also just the third year in school history that a Bulldog has passed for four or more touchdowns in three games. Rogers threw four touchdowns in four games last year, and Dak Prescott did so three times in 2015.

RETURNING TO RUSHING

- MSU posted 162 rushing yards against Arkansas (Oct. 8), which is the Bulldogs' highest total under Mike Leach. MSU's 36 carries were the fourth-most by a Leach team in his career.
- The Bulldogs are running the ball at their highest clip (77.3 ypg) under Leach. State has rushed on 31 percent of their plays, its highest rate
- State already has 25 runs of 10-plus yards through 10 games after posting just 23 in 13 games last year and 20 in 11 games in 2020.

RECORD WATCH

- ▶ QB Will Rogers broke a pair of Dak Prescott's [2012-15] MSU career records against Auburn (Nov. 5]. He threw his 71st touchdown and surpassed Prescott's 9,376 passing yards. Rogers now boasts 74 touchdowns and 9,888 yards passing.
- ▶ Rogers is one 200-yard passing game from matching Prescott's school record of 29 in his career.
- ▶ Rogers broke Aaron Murray's (Georgia, 2010-13) SEC career completions record against Arkansas (Oct. 8). Murray completed 921 passes in 52 career games. Rogers surpassed that mark in just 28 games and finished the game with the Razorbacks with 947 career completions.
- Later at No. 6 Alabama (Oct. 22), Rogers became the second-fastest player in FBS history to complete 1,000 passes, needing just 30 games (Luke Falk, Washington State, 29 games). He is the 36th passer in FBS history to reach the mark.

GO DEEP

- MSU has found success with the deep ball this season. QB **Will Rogers** has thrown eight touchdowns on passes where the ball was in the air for more than 20 yards, which is second the SEC.
- ▶ Rogers' 93.7 passing grade on passes of 20-plus air yards is also third in the conference per PFF.
- ► WR Caleb Ducking is tied for second among SEC receivers with three touchdowns on 20-plus-yard passes, and his 94.3 receiving grade from PFF on such throws ranks 11th in the conference.

ROGERS ON A ROLL

- ▶ QB **Will Rogers** has tossed a touchdown in 27 of his last 29 games with 73 scores in that span. Since 2020, Rogers has tossed multiple touchdowns in 17 different games, which is fourth among active SEC quarterbacks.
- ▶ Rogers has thrown for 300-plus yards and at least three touchdowns in 15 of his 32 career games, which is tied for 14th in the FBS since 2000. The closest active players to him since 2020 are at 12 games.
- ▶ Rogers threw for at least 300 yards in ten straight games in 2021, while averaging 378.7 yards during the streak and completing 75.1 percent of his passes (402-of-535) with 30 touchdowns before the streak was snapped in State's bowl game.
- ► Since 2004, the only quarterbacks with a longer streak are Graham Harrell (16) and Gardner Minshew (11).

LONGEST 300-YARD PASSING GAME STREAKS (COLLEGE FOOTBALL PLAYOFF ERA)

Name	School	Dates	Total Yds.	Avg.
Gardner Minshew*	Washington St.	09/01/18-11/17/18	4,328 (11 gm)	393.5
Will Rogers*	Mississippi St.	09/18/21-11/25/21	3,787 (10 gm)	378.7
Joe Burrow	LSU	10/19/19-01/13/20	3,514 (10 gm)	351.4
Luke Falk*	Washington St.	09/12/15-11/14/15	3,778 (9 gm)	419.8
Anthony Gorgon* * coached by Mike Leach	Washington St.	10/12/19-12/27/19	3,433 (8 gm)	429.1

REVIEWING ROGERS' RUN ON THE RECORD BOOKS

- ► In 2021, OB Will Rogers at only 20 years old became the first MSU quarterback to lead the SEC in passing yards per game (364.5). His 4,739 passing yards were the third most in SEC single-season history (the two quarterbacks ahead of Rogers played in two more games than he did during their respective seasons).
- ► Rogers joined 2019 Heisman Trophy winner Joe Burrow of LSU as the only QBs in college football over the last 22 seasons to throw for 4,700+ yards and 35+ touchdowns while completing at least 73 percent of their passes.
- After breaking nearly every freshman passing mark in MSU history in 2020, Rogers broke 25 more records, including Dak Prescott's records set as a fourth-year junior and fifth-year senior for single-season total offense, passing yards and passing touchdowns.
- ▶ Rogers passed for at least 300 yards with completing 70 percent of his passes and tossing three touchdowns in eight separate games in 2021, which was three more than any other Power 5 passer.
- ▶ Rogers broke the school record with six passing touchdowns at No. 17 Auburn (Nov. 13, 2021). He's since tied that mark on Sept. 24 against Bowling Green.

- Against No. 12 Kentucky, Rogers broke MSU and SEC records for completion percentage with a 92.3 percent mark. The previous MSU record (min. 35 att.) was his 83.0 percent mark in the season opener against Louisiana Tech (Sept. 4). The previous SEC mark (min. 30 comp.) was 91.2 percent by Josh Dobbs (Tennessee) vs. Vanderbilt (2016).
- ▶ Rogers stands as MSU's career leader and the second among active FBS players leader in completion percentage: 70.6 percent (1,073-of-1,519). He also leads the FBS among active players in career passes per game [47.5] and career completions per game [33.5].
- ▶ He broke his own MSU single-game record for consecutive completions twice against No. 12 Kentucky (Oct. 30, 2021) with two streaks of 15 completions. Previous: 14 at Vanderbilt (Oct. 23, 2021) and 12 vs. Louisiana Tech (Sept. 4, 2021).
- ► Broke his own MSU single-game-record with 50 completions at Memphis (2021), which stands as the SEC record (Previous MSU: 45 by Rogers, at Ole Miss, 2020; Previous SEC: 47 by Tim Couch, Kentucky, vs. Arkansas. 1998).
- Now boasts 19 career 300-yard passing games, which is an MSU career record (Previous: 9 by Dak Prescott, 2012-15) and 23 career 30-completion games, also an MSU record (Previous: 5 by Dak Prescott, 2012-15) and fifth-most in the FBS since 2000.
- ► Through 32 games and 29 starts, QB **Will Rogers** has moved to the top of State's career leaderboard in total offense. His 300.9 yards per game (9,630 total yards) currently leads all Bulldogs.
- ▶ Bulldog legend Dak Prescott held the record previously, averaging 242.8 yards per game of total offense [11,897 yards in 49 games], but Prescott recorded more than half of his career yardage in his senior season. With his senior year removed, Prescott averaged 155.1 yards per game [5,583 yards in 36 games].
- ▶ In 29 career starts, Rogers has thrown just 17 interceptions despite having 1,449 passing attempts [1.17 percent].

MSU RECORD BOOK: ROGERS' RANKS SO FAR

Statistic	2022	MSU Rank	Career	MSU Rank (Rec.)	SEC Rank (Rec.)
300-yard passing games	6		19	1st	
200-yard passing games	10		28	2nd (29)	
Completions	329	2nd	1,073	1st	1st
Pass attempts	490	2nd	1,519	1st	2nd (1,533)
Completion Pct.	67.1	3rd	70.6	1st	2nd (74.3)
Passing yards	3,173	4th	9,888	1st	10th (13,166)
Passing yards/game	317.3	2nd	309.0		
Passing touchdowns	27	T-3rd	74	1st	T-16th (121)
Passing efficiency	137.68	7th	138.63	2nd (146.10)	

HIGHEST ADJUSTED COMPLETION PCT. IN A SEASON BY SEC QBS

Rank	Name	School	Year	Adj. Cmp. Pct.			
1.	Mac Jones	Alabama	2020	84.2%			
2.	Joe Burrow	LSU	2019	81.9%			
3	Will Rogers	Mississinni State	2021	81 4%			

MOVE THOSE CHAINS

- ▶ Entering 2022, WRs **Austin Williams** (35) and **Jaden Walley** (33) were the SEC's returning leaders in receptions for a first down from a year ago. The pair are the SEC's active career leaders in first-down receptions.
- ▶ RB **Dillon Johnson** and Walley are the SEC's active career leaders in missed tackles forced after a reception (37) per PFF. Meanwhile, Williams is second among active SEC players with 21 career contested catches per PFF.
- ▶ Of the Bulldogs' 228 first downs this year, 149 have come through the air, which is sixth in the FBS.

SEC ACTIVE CAREER LEADERS: FIRST-DOWN RECEPTIONS

Rank	Name	School	Rec.	1st
1.	Austin Williams	Mississippi State	140	78
2.	Jaden Walley	Mississippi State	131	77
3.	Ainias Smith	Texas A&M	127	76
4.	Kayshon Boutte	LSU	121	67
5.	Josh Vann	South Carolina	104	56

ROARING FOR RARA

- ▶ WR **Rara Thomas** turned in his second career multi-touchdown game against Auburn (Nov. 5) on passes of 22 and 33 yards. He now has four touchdowns of 20-plus yards this year.
- ► Thomas has matched his total from last season (5) and now has 10 career receiving scores.
- It was the sixth time this season that Thomas led MSU in receiving yards (84) and his second-highest total of the season (134 vs. Texas A&M).

DUCKING DANCING

- ► WR **Caleb Ducking** is one of four SEC players to turn in multiple receiving touchdowns in multiple games this season. He has caught a touchdown in six games, which is tied for 11th in the FBS.
- ► He caught a 22-yard and a 26-yard touchdown pass against Bowling Green (Sept. 24). Ducking also caught nine-yard and two-yard passes in the end zone at Arizona (Sept. 10).
- ► His eight receiving touchdowns are tied for second in the SEC and tied for 19th nationally this season. He has caught 39 passes, which is 14th in the conference.

MSU RECORD BOOK: SEASON RECEIVING TOUCHDOWNS

Rank	TDs	Name	Year	Rec.
1.	12	Chad Bumphis	2012	58
	12	Fred Ross	2016	72
3.	10	De'Runnya Wilson	2015	60
4.	9	Makai Polk	2021	105
	9	De'Runnya Wilson	2014	47
	9	Justin Jenkins	2003	62
7.	8	Caleb Ducking	2022	37
	8	Justin Jenkins	2001	42

SPREADING THE LOVE

- Three State receivers have caught at least 40 balls, which leads the SEC. Tennessee is the only other SEC school with more than one.
- Last year, WR Makai Polk (105), RB **Jo'quavious Marks** (83), RB **Dillon Johnson** (65), WR **Jaden Walley** (55) and WR **Austin Williams** (52) gave State four 50-catch receivers in the same year for the first time in program history. The Bulldogs return four of the five.
- MSU had just four prior seasons with two 50-catch players: 2020 Marks and Jaden Walley, 2015 Fred Ross and De'Runnya Wilson, 1969 Sammy Milner and David Smith.
- ► The Bulldogs had multiple 500-yard receivers for just the seventh time on record (since 1961) and saw three receivers reach that mark for the first time in program history: Polk, 989; Walley, 610 and Williams, 543. WR **Rara Thomas** (540) has already reached the mark this season.

SEC TEAM LEADERS RETURNING PERCENTAGE OF 2021 RECEPTIONS

Rank	School	Rec. Returning	2021 Rec.	Pct.
1.	LSU	190	262	72.5
2.	Mississippi State	374	518	72.2
3.	Georgia	187	264	70.8
4.	South Carolina	148	211	70.1
5.	Tennessee	158	243	65.0

MSU RECORD BOOK: 500-YARD RECEIVER PAIRS (SINCE 1961)

Year 2021	Leading Receiver Makai Polk	Yds. 989	Second Receiver Jaden Walley	Yds. 610
			Austin Williams	543
2020	Jaden Walley	718	Osirus Mitchell	505
2016	Fred Ross	917	Donald Gray	709
2015	Fred Ross	1,007	De'Runnya Wilson	918
2012	Chad Bumphis	922	Chris Smith	564
2002	Terrell Grindle	608	Ray Ray Bivines	511

RACING FOR THE RECEPTIONS RECORD

- Four current Bulldogs are now among the MSU career top 10 for total receptions, and RB **Jo'quavious**Marks holds the career record for a running back.
- ▶ Marks is sixth among active players nationally, averaging 5.55 receptions per game in his career.

MSU RECORD BOOK: CAREER RECEPTIONS

Rank	Rec.	Name	Years	Yds.	Avg.
1.	199	Fred Ross	2013-16	2,528	12.7
2.	183	Jo'quavious Marks	2020-р	993	5.4
3.	162	David Smith	1968-70	2,168	13.4
4.	159	Chad Bumphis	2009-12	2,270	14.3
5.	146	Sammy Milner	1968-70	1,806	12.4
6.	142	Austin Williams	2018-р	1,479	10.4
7.	141	Dillon Johnson	2020-р	818	5.8
8.	139	Justin Jenkins	2000-03	1,974	14.2
9.	133	De'Runnya Wilson	2013-15	1,758	13.2
10.	131	Jaden Walley	2020-р	1,608	12.3

WILLIAMS' CAREER AT A GLANCE

- ▶ WR **Austin Williams** is tied for the lowest drop rate of any active SEC wide receiver with a minimum of 100 targets since 2019 (1.9 percent). His 92.3 hands grade from PFF ranked second in the FBS in 2021 and was the highest among players returning for 2022.
- ▶ Williams is in his final campaign following a career year in 2021 that saw him set new personal season highs with 52 catches for 617 yards and four touchdowns. He caught 52 of his 59 targets [88.1 percent], which ranked fifth in the nation among players with at least 40 targets.
- ▶ Of his 142 career receptions, 66.2 percent have led to a touchdown or first down. He is now sixth in MSU career history with 16 receiving touchdowns.
- ▶ Williams tied the school record with three receiving touchdowns against Tennessee State (Nov. 20) last year. He caught four passes for a career-high 75 yards, including 21-yard and 30-yard scores.
- ▶ Williams has excelled in the classroom, already completing a bachelor's degree in finance and his master's in business administration. He is working on a third degree and was recently named a semifinalist for the NFF Campbell Trophy for the second straight year. This summer he became first reigning SEC H. Boyd McWhorter Scholar-Athlete of the Year Award winner to represent his school at SEC Media Days.
- ▶ He is an outstanding example in the community, reaching the semifinalist stage for both the Wuerffel Trophy and Witten Man of the Year Award in 2021.
- ▶ Williams was named one of 12 finalists for the William V. Campbell Trophy on Oct. 26. He is MSU's fifth finalist and the only finalist this season with a perfect 4.0 GPA every year of his career. The last Bulldog finalist was Taveze Calhoun (2015), who now serves on staff as graduate assistant.

AUSTIN WILLIAMS' CAREER RECEPTIONS

Year	Rec.	TDs	1st	15+	25+
2022	26	4	16	3	0
2021	52	4	35	13	5
2020	43	3	17	7	0
2019	11	2	5	2	1
2018	10	3	5	4	2
Total	142	16	78	29	8

MSU RECORD BOOK: CAREER RECEIVING TOUCHDOWNS

Rank	TDs	Name	Years	Rec.
1.	24	Chad Bumphis	2009-12	159
2.	22	Fred Ross	2013-16	199
	22	De'Runnya Wilson	2013-15	133
4.	17	Justin Jenkins	2000-03	139
	17	Eric Moulds	1993-95	118
6.	16	Austin Williams	2017-pr.	131

@HAILSTATEFB HAILSTATE.COM 7

VERIFIED VETERAN

- ► WR **Austin Williams** broke the school record for games played at LSU (Sept. 10). Williams is one of eight players in MSU history to play in 52 or more career games in the maroon and white.
- ▶ Only 31 Bulldogs have ever played in 50 career games. Williams ranks 19th among active FBS players in career games played.

		MSU RECORD BOOK: CAREER GAMES				
Rank	GP	Name	Years	Starts		
1.	60	Austin Williams	2017-pr.	36		
2.	52	Gerri Green	2014-18	27		
	52	Nelson Adams	2012-16	16		
	52	Richie Brown	2012-16	26		
	52	Kaleb Eulls	2010-14	52		
	52	Christian Holmes	2010-14	1		
	52	Matthew Wells	2010-14	33		
	52	Gabe Jackson	2009-13	52		

RECEIVING LEADERS

- Bulldog RBs Jo'quavious Marks and Dillon Johnson have caught 40 passes, which is tied for the SEC lead among running backs.
- ▶ WR **Rara Thomas** is 14th in the SEC, averaging 56.3 receiving yards per game, and 13th in total receiving yards (563), which leads the team. Thomas' five receiving touchdowns are tied for fifth in the conference
- ▶ WR Caleb Ducking's eight receiving touchdowns are third in the SEC and tied for 19th in the FBS.
- ► State has four receivers among the SEC's top 15 in catches. WR **Rufus Harvey** is tied for seventh with 44, while Johnson and Marks are tied for 11th. Ducking is 14th with 39 receptions.

RELIABLE RECEIVERS

- ▶ RB **Jo'quavious Marks** has caught a pass in 33 consecutive games, which is the second-longest active streak in the SEC and tied for No. 12 nationally. He has at least one reception in every game of his collegiate career.
- ▶ The MSU school record is 35 games set by Fred Ross (2013-16).
- ▶ There are just 19 players nationally in the FBS with active streaks of 30 or more games and only two in the SEC.

MAKING HIS MARKS

- ▶ RB **Jo'quavious Marks** was named to the watch list for the Paul Hornung Award, which recognizes the most-versatile player in college football. He has not only proven he can pick up yardage by carrying the football but can also be an effective option in the passing game as both a blocker and receiver out of the backfield.
- ▶ Marks was second on the team with 83 receptions in 2021, which led all FBS running backs and broke his own MSU record for the most catches in a season by a running back. He totaled 502 yards through the air.
- Marks' 106 rushes and six touchdowns on the ground were both team highs for the Bulldogs in 2021. He has rushed 260 times for 1,138 yards and 16 touchdowns in his career.
- ▶ His 183 career receptions are second in MSU history, and he holds the MSU career record for receptions by a running back. He ranks 20th among active players in the FBS.

ANALYZING ARNETT'S DEFENSE

- Since his arrival in 2020, defensive coordinator **Zach Arnett's** defense has been one of the best in the country. In both 2020 and 2021 with Arnett at the helm of the defense, State finished inside the top five in the SEC in total defense, fewest first downs allowed, takeaways, rushing defense and yards allowed per rush.
- Against SEC teams, Arnett's defense ranked third in total defense (352.3) in 2021 and fourth in total defense (380.3) in 2020 after ranking 11th (419.3) in 2019 before his arrival at MSU.
- Since 2020, MSU has allowed fewer than 150 rushing yards in 20 games, which trails only Georgia (34) and Alabama (32) in the SEC during that span. MSU is holding its opponents to just 131.05 rushing yards per game, which ranks fourth in the SEC during that span.

DAWG DEFENSE QUICK HITS

- ▶ CB Emmanuel Forbes is second in the nation with five interceptions and is second in the SEC with 11 total passes defended. He boasts the No. 8 coverage grade (83.9) in the conference per PFF, and his 81.5 overall defensive grade ranks 15th.
- ▶ LB **Tyrus Wheat** is tied for eighth in the SEC with 5.0 sacks and now has 17.5 career sacks, which is ninth in MSU history. His 0.55 career sacks per game mark ranks 13th among active players.
- ▶ Wheat now has five career fumble recoveries, which is tied for eighth in MSU history.
- ▶ Wheat is also tied for ninth in the SEC per PFF with 30 total pressures, and his pass rush productivity score ranks eighth among SEC defenders with at least 150 pass rush snaps. From the left side alone, his score ranks fifth in the league.
- ► S Collin Duncan boasts the No. 2 coverage grade (87.0) in the SEC per PFF, and CB Decamerion Richardson's 83.3 tackling grade is 12th.
- ▶ LB **Nathaniel Watson** is tied for third in the SEC with 37 "stops," which are tackles that constitute a failure for the offense per PFF.
- ▶ The Bulldogs are tied for the SEC lead with 11 interceptions and are fifth in the league with 45 pass defenses this season.

STATE HAS A TAKEAWAY IN 27 OF ITS LAST 34 GAMES

- ▶ The Bulldogs have collected at least one takeaway in 27 of 34 games under defensive coordinator Zach Arnett with 51 total takeaways in that span. State has forced multiple turnovers 13 times in that span, going 10-3 when doing so.
- ▶ Under Arnett, the Bulldogs had a takeaway streak of nine straight games (Nov. 23, 2019-Nov. 7, 2020). Since 2020, the Bulldogs longest takeaway streak is seven consecutive games twice, most recently in the first seven games of the 2022 season (also: Dec. 19, 2020-Oct. 2, 2021).
- ▶ MSU has an interception in 19 games under Arnett with multiple picks in 10 games for 33 total picks in 34 games. The Bulldogs are 9-1 in multi-interception games.
- ► Ten active players have collected 29 total interceptions in their careers.
- MSU's 17 turnovers forced in 2022 are third in the SEC

HOLDING TEAMS TO FEWER THAN 200 YARDS RUSHING

- ➤ Since the start of the 2018 season, MSU has held 49 of its 60 opponents below the 200-yard rushing mark, which is the third-most in the SEC and tied for 16th in the nation during that stretch. Thirty-five of those 49 games holding teams below 200 yards have been SEC games.
- ▶ Under defensive coordinator **Zach Arnett**, MSU has held the opponent below the 200-yard rushing mark in 26 of 34 games.
- ▶ MSU held opponents to 113.4 rushing yards per game last year, which was third in the SEC. Just 48 of opponents' 406 rushing attempts went for 10 or more yards in 2021.
- ▶ Only two teams rushed for 200+ yards on the Bulldogs in 2021 Arkansas (202) and Texas Tech (260).

SEC LEADERS HOLDING TEAMS BELOW 200 YARDS RUSHING (SINCE 2018)

		(SINGL ZOIG)	
Rank	School	Opp. Below 200+ Rushing	Record When
1.	Alabama	62	55-7
	Georgia	62	55-7
3.	Mississippi State	49	29-20
4.	LSU	47	39-8
	Kentucky	47	35-12

HOLDING TEAMS TO FEWER THAN 100 YARDS RUSHING

- ► The Bulldogs have held 13 opponents to less than 100 rushing yards in 34 games under defensive coordinator **Zach Arnett** since 2020, which is tied for third in the SEC and tied for 16th in the FBS. Nine of those have come against SEC teams and seven have come on the road.
- ➤ State held No. 6 Alabama (Oct. 22) to 29 rushing yards on 27 carries (1.1 ypc). The Bulldogs are the fifth team since 2020 to hold Alabama to fewer than 100 yards on the ground and only the second to hold the Crimson Tide to fewer than 30 (LSU, 6 yards, Nov. 6, 2021).
- ► State held six opponents, including three SEC teams, to fewer than 100 yards on the ground in 2021, and allowed just 101 yards in the season opener against Louisiana Tech (Sept. 4).
- ➤ Since 1976, MSU has held opponents under 100 yards rushing in at least three straight games on five occasions. Prior to Arnett's arrival State had held three straight opponents under 100 yards rushing just three times with the last coming in 2000 and the Bulldogs have already done so twice under his leadership.

LOWEST OPPONENT RUSHING TOTALS UNDER ZACH ARNETT (SINCE 2020)

Rank	Yards	Opponent	Date	Result
1.	8	at No. 13 Georgia	Nov. 11, 2020	L, 24-31
2.	9	at Vanderbilt	Oct. 23, 2021	W, 45-6
3.	29	at No. 6 Alabama	Oct. 22, 2022	L, 6-30
4.	34	NC State	Sept. 11, 2021	W, 24-10
5.	35	Tennessee State	Nov. 20, 2021	W, 55-10

NO FLY FORBES

- ► CB Emmanuel Forbes has four interceptions in his last five games, including two returned for touchdowns. He picked off two passes against No. 17 Texas A&M (Oct. 1) for his second career multi-interception game. He returned the second one 33 yards for a touchdown, breaking the MSU career pick-six record in the process. He then tied the SEC career record with his fifth pick-six at No. 22 Kentucky (Oct. 15).
- ► He was named a midseason All-American by the Associated Press, CBS Sports and the Athletic and is one of 12 semifinalists for the Jim Thorpe Award given to the nation's best defensive back.
- Forbes is tied for second in the nation in interceptions (5) and is tied for second in the SEC in total passes defended (11).
- ▶ He is the FBS active career leader in interceptions returned for a touchdown and in overall defensive touchdowns. He has tied the SEC career pick-six record held by Tennessee's Jackie Walker (5, 1969-71).
- ► Forbes' five interceptions this year are tied for eighth in MSU single-season history along with his 2020 campaign when he was the first Bulldog with five or more interceptions in a season since Mark McLaurin tied the school record with six in 2017.
- ▶ With 13 total picks in his career, he is the active career interceptions leader in the SEC and tied for the national lead among active players in the FBS. He leads the nation since his career began in 2020 and is now tied for fourth in MSU history.
- Forbes is also second among active FBS players in career interception return yards (308).
- ► The junior was named a Freshman All-American in 2020 after leading the nation in interception touchdowns (3) and leading the SEC in total interceptions (5). His five interceptions led all true freshmen nationally and were tied for third overall. He was also tied for third among FBS freshmen with 11 total pass defenses in 2020 and was 12th overall.

SECONDARY STRENGTH

- ▶ S **Collin Duncan** boasts an 87.0 coverage grade from PFF, which is leads all SEC safeties and 17th among FBS safeties. When including cornerbacks as well, Duncan is No. 24 in the nation.
- ► CB **Emmanuel Forbes** has the No. 3 coverage grade (83.9) among SEC safeties and corners.
- ► Forbes has allowed a 46.3 passer rating against, which is third in the SEC lead among corners and safeties and among the top 20 in the Power 5, minimum 150 coverage snaps.
- ▶ CB **Decamerion Richardson** has made 67 tackles, which is second among SEC safeties and corners

DAWG DEFENSE ONE OF THE MOST-EXPERIENCED

- MSU returns 79.1 percent of its defensive snaps from 2021. The Bulldogs played 807 snaps with 11 players on the field for a total of 8,877 snaps. Bulldog returners combined for 7,020 snaps last year.
- ▶ Of the 22 players on defensive side of the two-deep, 17 have been playing for the past two years under defensive coordinator **Zach Arnett**. Three more have at least played a season in Arnett's system.
- ▶ Only one starter on the depth chart was not on the roster last year, and nine of the 11 starters have been in the system since 2020.

TURN ON THE JETTS

- ▶ LB **Jett Johnson** has led MSU in tackles in four games and is second on the team with 84 stops this season, which is fifth in the SEC.
- ▶ Johnson posted a career-best 13 tackles against Memphis (Sept. 3), and he has four double-digit tackle games this season and six in his career.
- ▶ His six career double-digit tackle games are the 12th-most by any Bulldog since 1988.
- ▶ He also led State in tackles in 2021 with 87 total stops, including six tackles for loss. He had an interception and a team-high two fumble recoveries last fall.
- ▶ Johnson returned his first career interception 48 yards against No. 9 Ole Miss (Nov. 25) while making a then-career-high 11 tackles. He ecovered his first fumble against No. 12 Kentucky (Oct. 30) after having a previous recovery in that game erased upon review. Also recovered a fumble against Tennessee State (Nov. 20)

BOOKIE'S BEST

- ▶ LB **Nathaniel Watson** has led MSU in tackles in seven games and has made an SEC-leading 94 stops this season, which ranks 20th nationally. He now has eight career double-digit tackle games, which is the ninth-most by a Bulldog since 1988.
- ▶ Watson led the Bulldogs in tackles at No. 22 Kentucky (Oct. 15) with a career-high 17, including nine in the first half alone. That total is tied for the 14th-most tackles in a game by a Bulldog since 1988.
- ▶ It was the 31st time a Bulldog had 16 or more tackles in a game since 1988 and marked his second career 16-plus-tackle game, which trails only three other Bulldogs in that span.
- ▶ Watson collected 16 tackles against No. 1 Georgia (Nov. 12) for his third career game with 16 or more tackles. He is the Bulldogs' active career leader with 224 total tackles.
- ▶ Watson also made a then-career-high 16 tackles against No. 5 Alabama (2021). That stands as the most tackles by a Bulldog in a single game since Brandon Wilson recorded 18 vs. Louisiana Tech on Sept. 24, 2011. He had a season-high nine tackles in the first half alone and recorded his second career sack.
- ▶ Watson is second on the team with 4.0 sacks, which is tied for 12th in the SEC.
- ▶ Watson has led MSU in tackles six other times: against No. 1 Georgia (16, Nov. 12), against Auburn (10, Nov. 5), at No. 6 Alabama (10, Oct. 22), against Bowling Green (10, Sept. 24) and at LSU (11, Sept. 17). He was second on the team in total tackles (84), second in sacks (5.0) and tied for fourth in tackles for loss (6.0) last year.

MSU RECORD BOOK: 16-PLUS TACKLE GAME CAREER LEADERS (SINCE 1988)

Rank	School	16+ Tackle Games	Seasons
1.	Reggie Stewart	6	1987-90
2.	Nathaniel Watson	3	2018-р
	Mario Haggan	3	1999-02
	Paul Lacoste	3	1993-96

STOP ON RED

- Mississippi State made two crucial stops in the red zone against Arkansas (Oct. 8), both on fourth down to result in turnovers.
- ▶ MSU stopped Arkansas on a 4th-and-1 at the MSU eight-yard line in the first quarter. The Bulldogs later held the Razorbacks at the one-yard line on three straight snaps to force a turnover on downs in the third quarter.
- ▶ The Bulldogs have stopped the opponent from scoring in the red zone seven times this year, which is tied for third in the SEC.

9

@HAILSTATEFB HAILSTATE.COM

GROUNDED IN THE DESERT

- ► Mississippi State's pass defense turned in one of the best performances in school history at Arizona (Sept. 10). State's nine pass breakups were tied for the third-most in program history since 2000.
- ▶ MSU picked off three passes, marking its fourth time intercepting three or more passes under defensive coordinator Zach Arnett. The three picks are tied for the seventh-most by the Bulldogs in a game since 2000.
- ▶ The Bulldogs have 33 pass defenses (INT+PBU) this year, which is third in the SEC.

MSU RECORD BOOK: SINGLE-GAME PASS DEFENSES (SINCE 2000)

		,,,,,,	,		
Rank	PDs	Opponent	Date	Int.	PBUs
1.	14	Kentucky	9-21-2019	1	13
2.	12	at Arizona	9-10-2022	3	9
3.	11	vs. Tulsa	12-31-2020	2	9
	11	Troy	10-12-2002	6	5
	11	Middle Tennessee	10-28-2000	3	8
	11	at BYU	9-14-2000	2	9

"TULU" TAKES IT BACK

- ▶ WR Lideatrick Griffin returned his second career kickoff for a touchdown (92 yards) against Auburn (Nov. 5). That return tied him with Leon Berry (2009-10) and Kevin Prentiss (1997-98) for the MSU career record
- ► Griffin finished the game against the Tigers with a career-high 199 all-purpose yards, including a career-long 57-yard reception. He totaled 144 yards on three kick returns, giving him five career games with 100-plus kick return yards, which is also tied for an MSU career record (since 1979).
- ▶ "Tulu" has returned 18 kickoffs this season, averaging 31.2 yards, and his career average is now 32.8 yards, which is the most among active FBS players and would exceed the school record by 6.1 yards (minimum 30 attempts).
- ▶ He finished the 2021 season averaging 32.8 yards per kickoff return which tied Eric Moulds' mark in 1994 for the highest single-season average in school history and was third in the FBS last year.
- ▶ Griffin had three games with 100-plus kick return yards last season and four individual returns of 35 or more yards (100, 70, 38 and 35 yards). He has five returns of 35-plus yards this season (92, 42, 37, 37 and 35 yards) for nine total in his career.
- ► Through the first two games of 2021, Griffin ranked second nationally in kickoff return yardage averaging 48.8 yards on his five returns. In the remaining eight games in which Griffin played, however, he only had nine more return opportunities as teams started kicking away from him.
- ▶ In the 10 games in which he was the primary kickoff returner, the Bulldogs' offense started drives with an average field position at the 27.7 yard line and averaged beginning at the 35.1 yard line when he was the one actually returning the kickoff.
- ▶ He returned the opening kickoff 100 yards for a touchdown against NC State (Sept. 11, 2021). It was the fifth 100-yard kick return in program history and the first 100-yard return since Brandon Holloway did so against Southern Miss (Sept. 5, 2015).
- ► Griffin's kick return was the first time MSU had scored on its first kickoff return of a game since Jameon Lewis returned the second kickoff of the game 100 yards against 0le Miss on Nov. 24, 2012 following the Rebels' game-opening scoring drive. It was the first opening kickoff return for a touchdown since Kevin Prentiss returned the opening kick 91 yards at South Carolina on Sept. 26, 1998.

MSU RECORD BOOK: SINGLE-GAME KICK RETURN YARDS (SINCE 1998)

Rank	Name	Opponent (Date)	Ret.	Yds.	Yds./Ret.
1.	Leon Berry	at Auburn (9-12-2009)	7	186	26.6
2.	Leon Berry	Florida (10-24-2009)	7	184	26.3
3.	Fred Reid	Kentucky (11-2-2002)	7	176	25.1
4.	Derek Pegues	at LSU (9-27-2008)	7	166	23.7
5.	Nick Turner	at Tennessee (11-15-2003)	7	163	23.3
6.	Leon Berry	Alcorn State (10-2-2010)	3	153	51.0
7.	Derek Pegues	vs. Arkansas (11-17-2007)	5	149	29.8
8.	Leon Berry	Georgia Tech (10-3-2009)	3	145	48.3
9.	Lideatrick Griffin	Auburn (11-5-2022)	3	144	48.0
	Lideatrick Griffin	Louisiana Tech (9-4-2021)	4	144	36.0

SPECIAL SPECIAL TEAMS

- ► The Bulldogs are leading the nation with a 90.6 special teams grade from PFF.
- ► State returned a blocked field goal for a touchdown against No. 17 Texas A&M (Oct. 1).
- Against Arkansas (Oct. 8), State downed a punt on the one, forced a punt return for a loss of three yards and trapped the Razorbacks at their own 1-yard line on a kickoff.
- ▶ Against Auburn (Nov. 5), MSU returned a kickoff for a touchdown and recovered a muffed kickoff in a tie game with 26 seconds left to give the Bulldogs a chance to win the contest before heading to overtime.
- Last week against No. 1 Georgia (Nov. 12), MSU returned a punt for touchdown.

BEN'S BIG BOOT

- ► K **Ben Raybon** made a 53-yard field goal against Bowling Green (Sept. 24) that is tied for the second-longest field goal in program history. He was one yard shy of Artie Cosby's school record from 1985 [54 yards vs. Memphis, Oct. 5].
- Raybon's kick is tied with four others, and the most-recent make of that length came on from Brent Smith against Tennessee on Nov. 16, 2002.
- ► The kick was State's first 50-plus-yarder since 2019 when Jace Christman made a 51-yard attempt at Tennessee (Oct. 12).
- ► His 53-yard make is tied for the 14th-longest made field goal in the FBS this year.

BALL HOGS

- ► State held the ball for 41:11 in the season opener against Memphis (Sept. 3). That was State's highest total under **Mike Leach**, surpassing last year's game against Kentucky (41:10).
- ► Thanks in large part to its stout defense, Mississippi State dominated time of possession last year. The Bulldogs led the SEC and ranked 10th in the FBS at 33:12 of possession per game.
- MSU's defense allowed the fewest first downs in the SEC and played the second-fewest snaps in the conference. State's offense ran 975 total plays which was third in the SEC and 13th nationally.
- ▶ The Bulldogs averaged +6:53 in time of possession differential and 12.9 more plays per game than their opponent in 2021.

MOST POSSESSION TIME BY MIKE LEACH-COACHED TEAMS (SINCE 2005)

School	Opponent	Result	Date	TOP
Washington State	at Colorado	W, 31-7	11-10-2018	41:46
Mississippi State	Memphis	W, 49-23	9-3-2022	41:11
Mississippi State	Kentucky	W, 31-17	10-30-2021	41:10
	Washington State Mississippi State	Washington State at Colorado Mississippi State Memphis	Washington State at Colorado W, 31-7 Mississippi State Memphis W, 49-23	Washington State at Colorado W, 31-7 11-10-2018 Mississippi State Memphis W, 49-23 9-3-2022

TOPPLING TEXAS A&M

- ▶ MSU upset a ranked Aggie team for the fourth time in five such meetings with a 42-24 win over then-No. 17 Texas A&M (Oct. 1). The Bulldogs scored in all three phases and forced four turnovers, marking the fourth time MSU has forced four or more turnovers since 2020.
- ► CB Emmanuel Forbes blocked a field goal that was returned 50 yards by CB Decamerion Richardson. It was the first blocked field goal returned for a touchdown by the Bulldogs since Jay Hughes went 70 yards against Southern Miss in 2014.
- Forbes also returned an interception 33 yards for a touchdown.
- ▶ It was MSU's first game with multiple non-offensive touchdowns since Dec. 19, 2020 against Missouri (INT and FR).
- ▶ State's 42 points were the sixth-most the Bulldogs had ever scored against an AP-ranked opponent.
- ▶ The win marks just the third time that MSU has defeated the same AP-ranked opponent in back-to-back seasons along with the 1940-41 wins against Ole Miss and the 1980-81 upsets of Miami.

ADDITIONAL PERIOD AGAINST AUBURN

- ▶ MSU defeated Auburn in overtime on Nov. 5. It was the 11th overtime game in school history (6-5) and the first since a loss at BYU (21-28; 20T) on Oct. 14, 2016.
- ▶ It was State's first overtime win since defeating Ole Miss (17-10; 10T) on Nov. 28, 2013.
- MSU has won four of its last five overtime games.

IT JUST MEANS MORE

SEC GRADUATES PLAYING IN 2022

Rank	School	Graduat
1.	South Carolina	21
2.	Arkansas	17
	Auburn	17
4.	Mississippi State	16
	LSU	16
	Tennessee	16

2021 IN REVIEW

- Last fall, MSU was the only school in the country that faced six teams ranked in the final College Football Playoff Top 25 and was one of four teams with three wins against teams ranked in the final poll.
- ▶ Mike Leach became the first MSU head coach, at least in the modern era, to beat three teams in one season who finished ranked in a final poll.
- Over the last five seasons, **Mike Leach**'s teams have defeated nine opponents ranked inside the AP Top 25. Only two current SEC head coaches have more such wins in that span.
- ▶ The Bulldogs were one of four teams to rank inside the top 25 nationally in both total offense and total defense during the 2021 regular season, joining Alabama, Michigan and Coastal Carolina.
- Following the 2021 regular season, MSU was the third most improved scoring offense in the SEC and 10th most improved nationally at +9.5 from 2020 (21.4 ppg to 30.9 ppg).

@HAILSTATEFB HAILSTATE.COM 11

NOTEBOOK

INSIDE THE SERIES VS. ETSU

SERIES SUPERLATIVES

Most points scored by Mississippi State: 53 (1998)

Most points scored by ETSU: 6 (1998)

Largest margin of victory by Mississippi State: +47 (1998) Largest margin of victory by East Tennesee State: N/A Longest winning streak by Mississippi State: 1 (1998)

Longest winning streak by ETSU: N/A Last win by Mississippi State: 53-6 (1998)

James Johnson

Last win by ETSU: N/A

137

Current winning streak: 1, Mississippi State (1998)

SERIES NOTABLES

MSU and ETSU meet for the second time in the series history ... The previous matchup in 1998 ended in a 53-6 MSU victory ... Quarterback Wayne Madkin threw three touchdowns along with career highs in completions (13), attempts (18) and yards (194) ... Head coach Jackie Sherrill improved his non-conference record to 19-5-1 at the time with the win ... MSU's record improved to 5-1 after the victory, which was the best start for the program since the 1986 season ... That matchup was a homecoming contest, and State improved its homecoming record to 40-17-3 at that time ... The Bulldogs are now 58-22-3 in homecoming games ... 501 miles seperate the two campuses

2022 TEAM COMPARISONS

TOP INDIVIDUAL PERFORMANCES

INDIVIDUAL 100-YARD RUSHING GAMES (1) Yds. Player Date Att.

INDIVIDUAL 100-YARD RECEIVING GAMES (0)

10/17/1998

Yds. Player Date Att.

INDIVIDUAL 250-YARD PASSING GAMES (0)

Yds. Player Date Cmp.-Att.-Int.

SERIES HISTORY VS. ETSU

OVERALL: 1-0

10/17/1998: MSU, 53-6 at Starkville

at Starkville: 1-0 at Johnson City: 0-0 at Neutral Sites: 0-0

	MISSISS	IPPI STA	\TF	ETSU		
Statistic	Value	FBS	SEC	Value	FCS	SOCON
3rd Down Conversion Pct	0.365	92	12	0.325	104	8
3rd Down Conversion Pct Defense	0.369	52	6	0.391	53	4
4th Down Conversion Pct	0.538	52	5	0.385	87	8
4th Down Conversion Pct Defense	0.400	74	4	0.625	107	9
Blocked Kicks	1	55	8	3	23	2
Blocked Kicks Allowed	0	1	1	0	1	1
Blocked Punts				2	11	1
Blocked Punts Allowed	0	1	1	0	1	1
Completion Percentage	0.666	22	4	0.533	103	8
Defensive TDs	2	17	2	2	16	1
Fewest Penalties	68	85	7	59	63	7
Fewest Penalties Per Game	6.8	87	7	5.9	60	7
Fewest Penalty Yards	673	117	12	550	74	7
Fewest Penalty Yards Per Game	67.3	117	12	55	75	7
First Downs Defense	190	43	5	229	105	7
First Downs Offense	228	40	7	196	64	6
Fumbles Lost	8	88	6	3	9	1
Fumbles Recovered	7	40	7	9	18	3
Kickoff Return Defense	18.24	41	5	19.74	57	6
Kickoff Returns	27.24	2	1	19.9	61	4
Net Punting	37.73	79	11	38.36	21	2
Passes Had Intercepted	5	20	3	12	91	7
Passes Intercepted	11	21	1	11	22	3
Passing Offense	319.1	8	2	208.6	69	6
Passing Yards Allowed	218.1	51	8	264.5	110	9
Passing Yards per Completion	9.58	129	14	12.96	33	5
Punt Return Defense	5.45	36	5	8.09	62	6
Punt Returns	10.69	25	5	17.1	6	1
Red Zone Defense	0.821	52	6	0.829	72	6
Red Zone Offense	0.903	20	3	0.794	64	5
Rushing Defense	153.4	76	9	145.9	51	4
Rushing Offense	77.3	130	14	176.3	36	5
Sacks Allowed	2.0	61	6	2.2	69	7
Scoring Defense	26.1	66	9	28.0	62	6
Scoring Offense	31.2	46	7	31.6	32	4
Tackles for Loss Allowed	4.8	40	5	5.7	56	7
Team Passing Efficiency	136.03	65	9	119.78	84	8
Team Passing Efficiency Defense	119.61	26	4	132.31	58	4
Team Sacks	2.1	75	8	1.7	78	6
Team Tackles for Loss	5.4	81	9	5.4	75	5
Time of Possession	29:12	82	9	29:36	68	7
Total Defense	371.5	58	6	410.4	84	7
Total Offense	396.4	62	8	384.9	55	6
			_			_

0.5

20

24

15

60

3

Turnover Margin

Turnovers Gained

Turnovers Lost

0.5

18

13

25

INSIDE THE SERIES VS. ETSU

LAST GAME VS. ETSU

ETSU Mississipp	i Statı	P		6 53		Oct. 17, Scott Fi Starkvil			
			•			37,573			
MISSISSIPPI ST	ATE								
RUSHING	Att.	Gain	Lost	Net	TD	Long	Avg.		
James Johnson	21	141	4	137	1	26	6.5		
Dicenzo Miller	4	68	2	66	1	43	16.5		
Chris Rainey	3	18	0	18	1	7	6.0		
Dennis McKinley	2	17	0	17	0	12	8.5		
Rod Gibson	3	10	0	10	0	6	3.3		
Kevin Prentiss	1	6	0	6	0	6	6.0		
Pig Prather	3	7	1	6	0	5	2.0		
Wayne Madkin	2	0	27	(-27)	0	0	(-13.5)		
PASSING	Com	Att	Int	Yds	TD	Long	Sacks		
Wayne Madkin	13	18	0	194	3	43	1		
Matt Wyatt	0	1	1	0	0	0	0		
RECEIVING	No.	Yds.	TD	Long					
Kevin Cooper	3	38	1	22					
Matt Butler	3	27	0	19					
Kevin Prentiss	3	25	1	12					
Kelvin Love	2	84	1	43					
James Johnson	1	13	0	13					
Reggie Kelly	1	7	0	7					
PUNTING none	No.	Yds.	Avg.	Long	120	TB			
FIELD GOALS	Att.	Made	Long	KICKS					
Brian Hazelwood	2	1	30	7					
	Punts	;		Kickof			Interce	epted	
ALL RETURNS	No.	Yds.	Lg.	No.	Yds.	Lg.	No.	Yds.	Lg.
Kevin Prentiss	1	24	24	0	0	0	0	0	0
Matt Butler	2	18	14	0	0	0	0	0	0
Anthony Derricks	0	0	0	0	0	0	1	10	10
Dennis McKinley	0	0	0	2	32	20	0	0	0
ETSU									
RUSHING	Att.	Gain	Lost	Net	TD	Long	Avg.		
Brian Edwards	23	73	0	73	0	9	3.2		
Eric Cooper	14	55	4	51	0	18	3.6		
David Cason	1	4	0	4	0	4	4.0		
Todd Wells	1	3	0	3	0	3	3.0		
Rocky Woolfolk	1	2	0	2	0	2	2.0		
Corey Martin	1	0	5	-5	0	0	-5.0		
Jamey Chadwell	5	4	17	-13	0	4	-2.6		
PASSING	Com	Att	Int	Yds	TD	Long	Sacks		
Jamey Chadwell	4	8	0	21	0	10	2		
Todd Wells	1	4	1	6	0	6	0		
RECEIVING	No.	Yds.	TD	Long					
Brian Edwards	3	10	0	6					
Charvin Clark	1	10	0	10					
Marcus Satterfield	1	7	0	7					
PUNTING	No.	Yds.	Avg.	Long	120	TB			
David Helton	6	229	38.2	47	0	0			
FIELD GOALS	Att.		Long	KICKS					
Jarny Chanman	2	2	1.6	Π					

46

0

0

Yds. Lg.

0

Kickoffs

Yds. Lg.

12 12

0

No.

Intercepted

Yds. Lg.

0

0

14 14

No.

0

Punts

No.

ETSU Miss	J issippi S	3 State	0 7	3 22	10	0	6 14	53
1st	6:59	ETSU	Jerry	Chapman	42 yard	d fie	ld go	oal
	3:19	MS	James	s Johnsor	ı 8 yd rı	Jn (Brian	n Hazelwood kick)
2nd	11:52	MS	Kevin	Cooper 6	yd pas:	s fro	om W	Vayne Madkin (Brian Hazelwood kick)
	00:42	MS	Kevin	Prentiss	9 yd pa	ss f	rom \	Wayne Madkin (Brian Hazelwood kick)
	00:33	MS	Eugen	e Clinton	20 yd f	um	ble re	ecovery (Reggie Kelly rushes)
3rd	9:24	ETSU	Jerry	Chapman	46 yard	l fie	ld go	oal
	7:07	MS	Brian	Hazelwoo	d 30 ya	rd f	ield g	goal
	3:28	MS	Kelvin	Love 41	yd pass	fro	m W	/ayne Madkin (Brian Hazelwood kick)
4th	12:31	MS	Chris	Rainey 4	yd run l	Bria	an Ha	azelwood kick)
	3:29	MS	Dicen	zo Miller	12 yd ru	ın (I	Brian	n Hazelwood kick)

Team Stats

	ETSU	MSU
FIRST DOWNS	11	23
Rushing	6	11
Passing	2	10
Penalty	3	2
NET YARDS RUSHING	115	233
Rushing Attempts	46	39
Average Per Rush	2.5	5.9
Rushing Touchdowns	0	3
Yards Gained Rushing	141	267
Yards Lost Rushing	26	34
NET YARDS PASSING	27	194
Completions-Attempts-Int	5-12-1	13-19-1
Average Per Attempt	2.25	10.2
Average Per Completion	5.4	14.9
Passing Touchdowns	0	3
TOTAL OFFENSE YARDS	142	427
Total offense plays	58	58
Average Gain Per Play	2.4	7.4
Fumbles: Number-Lost	1-1	1-1
Penalties: Number-Yards	5-45	7-66
PUNTS-YARDS	6-229	0-0
KICKOFFS-YARDS		
Punt returns: Number-Yards-TD	0-0-0	3-42-0
Kickoff returns: Number-Yds-TD	4-68-0	2-32-0
Interceptions: Number-Yds-TD	1-14-0	1-10-0
Fumble Returns: Number-Yds-TD	0-0-0	1-20-1
Possession Time	35:35	24:25
Third-Down Conversions	4 of 14	5 of 8
Fourth-Down Conversions	1 of 1	0 of 0
Red-Zone Scores-Chances		
Sacks By: Number-Yards	1-27	2-13
PAT Kicks	0-0	6-6
Field Goals	0-0	0-0
Points off turnovers	7	7

@HAILSTATEFB

Jerry Chapman

ALL RETURNS

Charvin Clark Marcus Satterfield

Eric Cooper

Adam Walton

David Cason



THE LEACH FILE

Hometown: Cody, Wyoming

Education: BYU, 1983 (Bachelor's); Pepperdine, 1986 (J.D.);

U.S. Sports Academy, 1988 (Master's)

Wife: Sharon

Children: Janeen, Kim, Cody and Kiersten

Birthday: March 9, 1961

COACHING CAREER

2020-p: Mississippi State (Head Coach)

2012-19: Washington State (Head Coach/OC/QBs)

2000-09: Texas Tech (Head Coach/OC/QBs)

1999: Oklahoma (OC/QBs)

1997-98: Kentucky (OC/QBs)

1994-96: Valdosta State (OC/WRs/QBs)

1992-93: Valdosta State (OC/Offensive Line)

1989-91: Iowa Wesleyan (OC/Offensive Line)

1989: Pori, Finland - European League (Head Coach)

1988: College of the Desert [Calif.] (Linebackers)

1987: Cal Poly (Offensive Line)

BOWL GAMES AS A HEAD COACH

2021: Liberty Bowl (Mississippi State)

2020: Armed Forces Bowl (Mississippi State)

2019: Cheez-It Bowl (Washington State)

2018: Alamo Bowl (Washington State)

2017: Holiday Bowl (Washington State)

2016: Holiday Bowl (Washington State)

2015: Sun Bowl (Washington State)

2013: New Mexico Bowl (Washington State)

2009: Alamo Bowl* (Texas Tech)

2008: Cotton Bowl (Texas Tech)

2007: Gator Bowl (Texas Tech)

2006: Insight Bowl (Texas Tech)

2005: Cotton Bowl (Texas Tech)

2004: Holiday Bowl (Texas Tech)

2003: Houston Bowl (Texas Tech)

2002: Tangerine Bowl (Texas Tech)

2001: Alamo Bowl (Texas Tech)

2000: GalleryFurniture.com Bowl (Texas Tech)

* - denotes did not coach in game

MIKE LEACH

Third Season @Coach_Leach

34TH HEAD FOOTBALL COACH AT MISSISSIPPI STATE 2018 & 2008 NATIONAL COACH OF THE YEAR

Mike Leach, a two-time national coach of the year, three-time conference coach of the year and the mastermind behind the NCAA record-setting "Air Raid" offense, was tabbed Mississippi State's 34th head football coach on January 9, 2020.

The accomplishments for Leach in his 21st year as a head coach are long and distinguished. He has compiled a 156-107 (.595) record, guided his squads to 18 bowl games, produced seven seasons of at least nine victories, captured two division titles, become the winningest coach in Texas Tech history and set school records for bowl appearances at both Texas Tech (10) and Washington State (6). During 10 of those 19 seasons, Leach's passing attack led the FBS – six at Texas Tech and four at Washington State.

One of the most successful coaches in the history of college football, Leach's 156 career wins as an FBS head coach are the second-most among active SEC coaches and the fifth-most among active Power 5 coaches. Leach is the only active Power 5 head coach to produce an 11-win season at two different programs since 2008 and one of two active FBS head coaches to win 50-plus games at multiple Power 5 programs.

Of the 50 most productive passing yardage seasons in FBS history, 10 have come from quarterbacks coached by Leach since his hiring as head coach at Texas Tech in 2000. That includes one season by Kliff Kingsbury, one by B.J. Symons (2003), one by Sonny Cumbie, three by Graham Harrell (2006-08), one by Connor Halliday, one by Luke Falk (2015), one by Gardner Minshew II (2018) and one by Anthony Gordon (2010)

During Leach's second season in Starkville, MSU was the only school in the country that faced six teams ranked in the final College Football Playoff Top 25 and was one of four teams with three wins against teams ranked in the final poll. Leach became the first MSU head coach, at least in the modern era, to beat three teams in one season who finished ranked in a final poll.

In 2021, quarterback Will Rogers – at only 20 years old – became the first MSU quarterback to lead the SEC in passing yards per game (364.5). His 4,739 passing yards are the third most in SEC single-season history (the two quarterbacks ahead of Rogers played in two more games than he did during their respective seasons). Rogers joined 2019 Heisman Trophy winner Joe Burrow of LSU as the only 08s in college football over the last 22 seasons to throw for 4,700+ yards and 35+ touchdowns while completing at least 73 percent of their passes. After breaking nearly every freshman passing mark in MSU history in 2020, Rogers broke 25 more records, including Dak Prescott's records set as a fourth-year junior and fifth-year senior for single-season total offense, passing yards and passing touchdowns. It was the 20th consecutive season that Leach's

offense eclipsed the 3,000-yard passing mark (every season of his head coaching career).

The Bulldogs were one of four teams to rank inside the top 25 nationally in both total offense and total defense during the 2021 regular season, joining Alabama, Michigan and Coastal Carolina.

Following the 2021 regular season, MSU was the third most improved scoring offense in the SEC and 10th most improved nationally at +9.5 from 2020 (21.4 ppg to 30.9 ppg).

Leach, 59, arrived in Starkville after eight seasons at the helm at Washington State where he compiled a 55-47 (.539) record and was named the 2018 American Football Coaches Association National Coach of the Year and two-time Pac-12 Coach of the Year (2015, 2018). Leach spearheaded WSU to a school-record six bowl appearances and became the first coach in school history to lead the Cougars to five consecutive bowl games. They also led the nation in passing offense in four out of his last six seasons in charge.

The 2018 campaign saw Leach produce one of the finest coaching performances as WSU posted its first 11-win season in school history and a share of the Pac-12 North Division. The Cougars were ranked in the top 13 of each College Football Playoff rankings, including four consecutive weeks at No. 8. WSU capped the season with a win over lowa State in the Alamo Bowl and finished No. 10 in the Associated Press and Coaches polls. Senior quarterback and Mississippi native Minshew captivated the nation, leading the FBS in passing yards per game (367.6).

Leach previously spent 10 seasons as head coach at Texas Tech (2000-09) where his squads produced bowl appearances all 10 years. He compiled a school-record 84 victories, a school-record five bowl wins and eight consecutive seasons of at least eight victories.

The architect of the most prolific passing offense in the country, Leach received three national coach of the year awards in 2008 - the Woody Hayes Award, Howie Long/Fieldturf Coach of the Year and George Munger Award. Leach's offense captured six NCAA passing titles and three total offense titles during his 10 seasons in Lubbock.

Leach led Texas Tech to one of the most memorable seasons in school history in 2008 as the team set a program record with 11 regular-season wins en route to an 11-2 record. The win total tied the mark, set previously by the 1953 and 1973 Red Raider squads. Numerous accolades poured in from across the country as an unprecedented four players earned first-team All-America status, in addition to Leach's three coach of the year honors. Harrell, offensive tackle Rylan Reed and offensive guard Brandon Carter each garnered first-team honors, while wide receiver Michael Crabtree was honored as a unanimous All-American for the second-straight season.

LEACH'S YEAR-BY-YEAR HEAD COACHING RECORD

Year	School	Overall	Conf.	Notable
2000	Texas Tech	7-6	3-5	
2001	Texas Tech	7-6	4-4	
2002	Texas Tech	9-5	5-3	Beat No. 4 Texas, Tangerine Bowl Champions
2003	Texas Tech	8-5	4-4	Houston Bowl Champions
2004	Texas Tech	8-4	5-3	No. 18 in AP/No. 17 in Coaches, Holiday Bowl Champions
2005	Texas Tech	9-3	6-2	No. 20 in AP/No. 19 in Coaches
2006	Texas Tech	8-5	4-4	Insight Bowl Champions
2007	Texas Tech	9-4	4-4	Beat No. 3 Oklahoma, No. 22 in AP/No. 23 in Coaches
2008	Texas Tech	11-2	7-1	No. 7 in BCS, Two top-10 wins including No. 1 Texas
2009	Texas Tech	8-4	5-3	Beat No. 15 Nebraska
2012	Washington State	3-9	1-8	Beat No. 25 Washington
2013	Washington State	6-7	4-5	Beat No. 25 USC
2014	Washington State	3-9	2-7	
2015	Washington State	9-4	6-3	Sun Bowl Champions
2016	Washington State	8-5	7-2	Beat No. 15 Stanford
2017	Washington State	9-4	6-3	Beat No. 5 USC and No. 18 Stanford
2018	Washington State	11-2	7-2	AFCA Coach of the Year, Pac-12 North Co-Champions
2019	Washington State	6-7	3-6	Fifth straight bowl appearance at WSU
2020	Mississippi State	4-7	3-7	Beat No. 5 LSU, Armed Forces Bowl Champions
2021	Mississippi State	7-6	4-4	Three top-20 wins
2022	Mississippi State	6-4	3-4	<u>'</u>
TOTALS	(21st season)	156-107	93-84	
MSU Record	(3rd season)	17-17	10-15	
TTU Record	(10 seasons)	84-43	47-33	
WSU Record	(8 seasons)	55-47	36-36	

ASSISTANT COACHES »



TONY HUGHES

IN THE BOO

Associate Head Coach/Nickelbacks | 11th season (second stint)

Veteran coach and heralded recruiter with three decades of experience in his home state of Mississippi ... Spent seven seasons (2009-15) as recruiting coordinator and safeties coach at Mississippi State prior to becoming the head coach at Jackson State University

... Boasting a reputation as being one of the top recruiters in college football, Hughes played a pivotal role in helping State land 22 signees for the 2020 class, including 11 top-30 prospects from Mississippi ... A teacher and mentor to his student-athletes, Hughes has excelled at identifying players in the state of Mississippi that leave MSU as NFL prospects, including Super Bowl Champions Fletcher Cox and Chris Jones, three-time Pro Bowl defensive back Darius Slay, 2012 Jim Thorpe Award winner Johnthan Banks and first-team All-American Benardrick McKinney.



ZACH ARNETT

Defensive Coordinator/Safeties | 3rd season

Rising star in college football's coaching ranks who was hired as defensive coordinator at Mississippi State in January 2020 ... Worked with linebackers during his first two seasons before transitioning to leading the safeties unit in 2022 ... Runs a signature

3-3-5 scheme and has as a reputation for aggressive play, heavy blitzing and a commitment to physicality ... The Bulldogs have ranked in the top five of the SEC in each of his first two seasons in total defense, rushing defense, yards per rush, first downs allowed per game, and takeaways ... State led the SEC in fewest first downs allowed in 2021 (219), and the Bulldogs were one of the best in the league at getting off the field as they allowed the second fewest total plays on the year (807) ... Prior to MSU, spent the previous nine seasons at San Diego State under the mentorship of one of the game's great defensive minds in Rocky Long.



MATT BROCK

Linebackers | 3rd season

Selected to the AFCA's prestigious 35 Under 35 Coaches Leadership Institute for 2020 ... In 2019 at Washington State, coached kicker Blake Mazza who led the Pac-12 in scoring [115 points] on his way to first-team All-Pac-12 honors ... Mazza was a Lou Groza Award

finalist and midseason All-America second team selection by The Athletic and made a program-record 18 straight field goals to start the season ... Tutored eight all-conference performers and a pair of All-Americans during his coaching career, with six specialists and two linebackers earning the honor ... Played and began his coaching career at Baker University in Baldwin City, Kansas ... A two-time all-conference pick and two-time NAIA Academic All-American who tallied 277 career tackles and seven interceptions.



DREW HOLLINGSHEAD

Inside Receivers | 1st season

Has served as an offensive assistant under Mike Leach for the last six seasons working primarily with quarterbacks ... Boasts more than a decade's worth of experience in the record-setting Air Raid offense ... Was instrumental in helping develop Air Raid

quarterbacks Luke Faulk (WSU), Gardner Minshew II (WSU), Anthony Gordon (WSU) and most recently Will Rogers (MSU) into some of the most prolific passers in college football ... All four have each posted 4,000-plus-yard passing seasons while ranking top five nationally in passing yards per game ... Minshew II led the nation in passing in 2018 (367.6 ypg), and Gordon continued the trend in 2019 (429.2 ypg) ... In 2021, Rogers became the first MSU quarterback to lead the SEC in passing yards per game (364.5) ... His 4,739 passing yards are the third most in SEC single-season history.



DARCEL McBATH

Cornerbacks | 3rd season

Spent three seasons at Washington State (2017-19), including part of the 2019 season as interim co-defensive coordinator and cornerbacks coach ... Led a defense in 2019 as co-interim defensive coordinator that finished the year No. 5 in the Pac-12 in takeaways

(19) and tied for second in fumbles gained (9) ... Cornerbacks unit combined for five takeaways in 2018, highlighted by four interceptions while breaking up 18 passes on the year and adding 3.0 sacks ... Earned his degree in four years while playing for Mike Leach at Texas Tech from 2004-08 and spent five seasons in the NFL after being selected in the second round of the 2009 NFL Draft by the Denver Broncos ... Played five seasons in the NFL with two seasons in Denver, one in Jacksonville and two in San Francisco ... Appeared in Super Bowl XLVII as a member of the 49ers and made one tackle.



ERIC MELE

Special Teams Coordinator | 3rd season

Coached running backs in his first two years at MSU before moving to special teams this spring ... Spent eight seasons at Washington State, coaching the running backs during his final two seasons [2018-19] ... Spent three seasons coaching special teams [2015-17]

after three seasons as an offensive quality control (2012-14) ... Tutored three All-Pac-12 honorees at WSU, including running back Max Borghi who was named Pac-12 Freshman of the Year honorable mention ... Kicker Erik Powell earned All-Pac-12 second team honors and finished No. 3 on WSU's all-time points kicking list with a school-record 164 career extra points ... Powell ranked third in school history in field goals made and career field goal percentage ... Helped WSU's special teams record a kick return TD and punt return for a score for the first time in the same season since 1968 ... Punt return unit finished No. 9 nationally (13.48 yd/rtn).



MASON MILLER

Offensive Line/Run Game Coordinator | 3rd season

No stranger to the Air Raid system, after working with both Mike Leach and Hal Mumme, two of the Air Raid's architects ... Has coached at all three levels of the NCAA and been a key part in establishing lethal offenses at each stop ... In two seasons at Washington

State, three student-athletes earned All-Pac-12 honors and the offensive line allowed the fewest sacks in the Pac-12 during that span while protecting college football's top passing attack in consecutive seasons, generating 437.2 passing yards per game during the 2019 campaign ... Helped Andre Dillard become the top pass-blocking tackle in the country per Pro Football Focus and earn first-team All-Pac-12 and second-team All-America honors in 2019 before becoming the highest drafted Cougar offensive lineman in program history when the Philadelphia Eagles selected him in the first round of the 2019 NFL Draft.



JEFF PHELPS

IN THE BOOTH

Defensive Line | 3rd season

Has been a part of vaunted defensive fronts at nearly every stop of his coaching career, helping produce NFL talent and All-American pass rushers in the Pac-12, Mid-American and Big 10 conferences ... In 2018, saw the Cougar "Speed D" lead the Pac-12 with 38.0

sacks and finish No. 2 in the league with 88.0 tackles for loss ... Tutored Hercules Mata'afa to Consensus All-American and AP Pac-12 Defensive Player of the Year honors in 2017 after totaling a WSU-record 22.5 tackles for loss that season ... In six seasons as the defensive line coach at Minnesota, the Gophers earned five bowl berths ... Coached four All-Big Ten performers, including 2013 third-team All-American and 2014 second-round NFL Draft pick Ra'Shede Hagemen ... Helped Larry English to a pair of MAC Most Valuable Player honors, the 2008 MAC Defensive Player of the Year award and the No. 16 pick in the 2009 NFL Draft.



STEVE SPURRIER JR.

IN THE BOOTH

15

Outside Receivers/Pass Game Coordinator | 3rd season

Collegiate coaching career includes 17 postseason bowl games, including the Sugar Bowl, Fiesta Bowl, Cotton Bowl and Orange Bowl, and two national championships (Oklahoma, 2000; Florida, 1996) ... In two seasons at Washington State, helped three

receivers top the 60-catch mark, including Easop Winston Jr.'s 85-catch, 11-touchdown campaign in 2019 ... Spent one season as the assistant head coach/quarterbacks coach at Western Kentucky and developed Mike White who led the nation in completions (368) and ranked fourth in passing yards (4,177) ... No stranger to the SEC, he coached 11 seasons at South Carolina (2005-15) and spent five seasons at Florida (1994-98), helping develop numerous All-SEC performers and NFL Draft picks ... At South Carolina, coached NFL stars Sidney Rice, Alshon Jeffery and Kenny McKinley ... Worked with Mike Leach during his first stint at Oklahoma (1999).



JASON WASHINGTON

Running Backs | 3rd season

Spent his first two seasons at MSU coaching the safeties before moving to running backs this spring ... Previously, spent three seasons at Texas as the recruiting coordinator and cornerbacks coach, where he was tabbed the top Big 12 recruiter in 2018 by 247Sports ...

In 2018, both Longhorn starting cornerbacks garnered All-Big 12 honors after combining for two interceptions, 24 pass breakups and 109 tackles ... With 23 all-conference honorees coached over his 17 years as a collegiate coach, he has also seen 10 pupils reach the NFL ... Spent a week during the 2009 season with the Minnesota Vikings as part of the Bill Walsh Minority Coaching Fellowship program ... Four-year letterwinner at Texas State in both football and baseball, starting at cornerback and in centerfield, respectively. Still ranks tied for No. 9 on the Bobcats' career stolen base charts (38).

@HAILSTATEFB HAILSTATE.COM

DEPTH CHART

OFFENSE

- QB 2 Will Rogers (6-2, 210, Jr.) 12 Sawyer Robertson (6-4, 215, R-Fr.)
- RB 7 Jo'quavious Marks (5-10, 205, Jr.) **OR** 23 Dillon Johnson (6-0, 215, Jr.) **OR**
 - 22 Simeon Price (6-0, 205, R-Fr.)
- X 0 Rara Thomas (6-2, 200, So.)
 5 Lideatrick Griffin (5-10, 180, Jr.) OR
 - 18 Justin Robinson (6-4, 220, R-So.)
- H 85 Austin Williams (6-3, 200, Gr.)
 6 Jamire Calvin (5-10, 160, Gr.)
- LT 69 Kwatrivous Johnson (6-7, 315, R-Sr.)
 - 75 Percy Lewis (6-8, 345, Jr.)
- **LG** 66 Nick Jones (6-3, 295, R-Jr.)
 - 51 Reed Buys (6-4, 295, R-Jr.)
- 63 LaQuinston Sharp (6-3, 305, Gr.)
 64 Steven Losoya III (6-4, 305, R-Jr.)
- **RG** 57 Cole Smith (6-3, 300, R-Sr.)
- 76 Albert Reese IV (6-7, 315, R-Fr.)
- RT 58 Kameron Jones (6-5, 305, R-Jr.) **OR**
 - 76 Albert Reese IV (6-7, 315, R-Fr.)
- **Y** 82 Rufus Harvey (5-10, 165, R-So.)
 - 11 Jaden Walley (6-0, 185, Jr.) **OR**
 - 24 Scoobie Ford (5-11, 175, R-Sr.)
- **Z** 4 Caleb Ducking (6-5, 205, R-Sr.)
 - 81 Antonio Harmon (6-3, 210, R-Fr.) **OR**
 - 8 Jordan Mosley (6-0, 195, R-Fr.)

DEFENSE

- DE 6 Jordan Davis (6-4, 270. Gr.)9 De'Monte Russell (6-4, 265, R-Jr.)
- NG 93 Cameron Young (6-3, 310, R-Sr.)
 - 22 Nathan Pickering (6-4, 285, Sr.)
- **DT** 94 Jaden Crumedy (6-5, 310, Gr.)
 - 5 Randy Charlton (6-3, 265, 5th)
- **SAM** 2 Tyrus Wheat (6-2, 265, Sr.)
 - 34 Sherman Timbs (6-2, 260, Gr.)
- MIKE 14 Nathaniel Watson (6-2, 240, R-Sr.)
 - 26 J.P. Purvis (6-2, 225, R-Jr.)
- WILL 44 Jett Johnson (6-2, 235, R-Jr.)
 - 16 DeShawn Page (6-1, 230, R-Jr.)
- **CB** 13 Emmanuel Forbes (6-0, 180, Jr.)
 - 27 Esaias Furdge (6-0, 185, Gr.)
- **S** 8 Jackie Matthews (6-0, 195, Gr.)
 - 24 Dylan Lawrence (6-4, 205, R-Jr.)
- **S** 19 Collin Duncan (6-0, 205, Sr.)
 - 12 Shawn Preston Jr. (6-0, 205, R-Sr.)
- **S** 0 Jalen Green (6-1, 200, 5th)
 - 10 Corey Ellington (6-3, 205, So.)
- CB 3 Decamerion Richardson (6-2, 190, Jr.)
 - 1 Marcus Banks (6-0, 185, Sr.)

SPECIAL TEAMS

- **K** 29 Massimo Biscardi (5-11, 205, Gr.)
 - 89 Ben Raybon (5-11, 185, Gr.) **OR**
 - 98 Jordan Kennedy (6-0, 175, Fr.)
- P 56 Archer Trafford (6-2, 230, R-Sr.) **OR** 88 George Georgopoulos (6-2, 225, Gr.)
- **KO** 89 Ben Raybon (5-11, 185, Gr.)
 - 29 Massimo Biscardi (5-11, 205, Gr.) **OR**
 - 90 Hudson Hollenbeck (6-3, 195, Fr.)

- KR 5 Lideatrick Griffin (5-10, 180, So.)
 - 87 Zavion Thomas (5-11, 190, Fr.)
- PR 85 Austin Williams (6-3, 200, Gr.) OR 13 Emmanuel Forbes (6-0, 180, Jr.)
- **LS** 43 Hayes Hammond (5-10, 195, R-So.)
 - 55 Rex Robich (6-4, 215, R-Fr.)
- **H** 88 George Georgopoulos (6-2, 225, Gr.)
 - 56 Archer Trafford (6-2, 230, R-Sr.)

Nov. 12, 2022

LAST TIME OUT: MISSISSIPPI STATE VS. NO. 1 GEORGIA

45

No. 1 Georgia

Mykel Williams

No. 1 Georgia				45			7. 12, 2022 ris Wade S		l
Mississippi S	tate			19			rkville, M	iss.	
оолоолрр. о	1410			• •		60,	352		
MISSISSIPPI STATE									
RUSHING	Att.	Gain	Lost	Net	TD	Long	Avg.		
Jo'quavious Marks	7	41	0	41	0	14	5.9		
Dillon Johnson	6	9	0	9	0	3	1.5		
Simeon Price	1	4	0	4	0	4	4.0		
Will Rogers	1	0	7	-7	0	0	[-7.0]		
PASSING	Com	Att	Int	Yds	TD	Long	Sacks		
Will Rogers	29	51	0	261	1	47	1		
TEAM	0	1	0	0	0	0	0		
RECEIVING	No.	Yds.	TD	Long					
Rufus Harvey	6	64	1	36					
Lideatrick Griffin	4	26	0	11					
Jo'quavious Marks	4	19	0	8					
Dillon Johnson	4	19	0	16					
Jaden Walley	3	52	0	47					
Rara Thomas	2	23	0	24					
Caleb Ducking	2	20	0	13					
Justin Robinson	2	18	0	12					
Austin Williams	2	10	0	9					
PUNTING	No.	Yds.	Avg.	Long	120	TB			
George Georgopoulos	5	182	36.4	46	1	0			
FIELD GOALS	Att.	Made	Long	Kicks					
Massimo Biscardi	2	2	36	Made 2	5, Made	36			
	Punts			Kickof			Interce		
ALL RETURNS	No.	Yds.	Lg.	No.	Yds.	Lg.	No.	Yds.	Lg.
Zavion Thomas	2	71	63	0	0	0	0	0	0
Simeon Price	0	0	0	1	9	9	0	0	0
Lideatrick Griffin	0	0	0	3	63	30	0	0	0
Collin Duncan	0	0	0	0	0	0	1	13	13
Tyrus Wheat	0	0	0	0	0	0	1	0	0
GEORGIA									
RUSHING	Att.	Gain	Lost	Net	TD	Long	Avg.		
Ladd McConkey	1	70	0	70	1	70	70.0		
Kenny McIntosh	13	44	3	41	0	12	3.2		
Kendall Milton	5	41	0	41	1	34	8.2		
Stetson Bennett	6	14	0	14	1	5	2.3		
Daijun Edwards	6	13	2	11	0	6	1.8		
Branson Robinson	2	3	1	2	0	3	1.0		
PASSING	Com	Att	Int	Yds	TD	Long	Sacks		
Stetson Bennett	25	37	2	289	3	30	0		
RECEIVING	No.	Yds.	TD	Long					
Ladd McConkey	5	71	1	28					
Darnell Washington	5	60	1	30					
Brock Bowers	5	41	1	15					
Kearis Jackson	4	69	Ö	30					
Marcus Rosemy-Jacksaint	3	29	0	12					
Daijun Edwards	2	18	0	15					
Dillon Bell	1	1	0	1					
PUNTING	No.	Yds.	Λva	Long	120	TB			
Brett Thorson	NO. 3	143	Avg. 47.7	62	0	0			
FIELD GOALS	Att.	Made	Long	Kicks					
Jack Podlesny	1	Maue 1	28	Made 2	8				
	Punts			Kickof	fs		Interce	nted	
ALL RETURNS	No.	Yds.	Lg.	No.	Yds.	Lg.	No.	Yds.	Lg.
Kearis Jackson	0	0	0	1	19	19	0	0	0
Mukal Williama	n	n	n	1	n	n	n	n	n

State falls to No. 1 Georgia
An electric, 63-yard punt return for a touchdown by Zavion Thomas sent Mississippi State into the locker room at halftime with loads of momentum, but No. 1 Georgia ultimately pulled away after the intermission as MSU fell 45-19 at Davis Wade Stadium on Saturday. Thomas' punt return pulled State to within a score at 17-12 in the waning moments of the second quarter. However, Georgia scored 28 of the game's next 35 points to defeat MSU. State still had several big moments in the loss. Outside of Thomas' big return, **Tyrus Wheat** collected his third career interception when he batted a ball at the line before hauling it in. Wheat had also previously pressured Georgia quarterback Stetson Bennett, leading to an interception for **Collin Duncan**. Offensively, State got a pair of field goals from **Massimo Biscardi**. Biscardi connected on a both a 25-yarder and a 36-yarder in the second quarter. **Rufus Harvey** collected his third touchdown reception of the year for MSU, It came in the third quarter on a six-yard pass from **Will Rogers**, who finished the evening completing 29 of his 52 passes for 263 yards.

No. 1	Georgia		7	10	14	14	45	
Missi	issippi St	ate	0	12	7	0	19	
1st	09:50	UGA	Brock	Bowers 2	yd pass	from Ste	etson Benn	ett (Podlesny kick)
2nd	11:57	UGA	Jack F	odlesny	28 yd fie	ld goal		
2nd	05:01	MS	Massi	mo Bisca	rdi 25 yd	field goa	ıl	
2nd	02:29	UGA	Stetso	n Bennet	t 4 yd ru	sh (Podle	esny kick)	
2nd	00:03	MS	Zavior	Thomas	63 yd pu	ınt return	(Griffin pa	ss from Rogers failed)
3rd	14:13	UGA	Ladd I	McConkey	70 yd ri	ush (Podl	esny kick)	·
3rd	09:19	UGA	Ladd I	McConkey	17 yd p	ass from	Steton Ber	nnett (Podlesny kick)
3rd	05:17	MS	Rufus	Harvey 6	yd pass	from Rog	jers (Biscai	rdi kick)
4th	14:55	UGA	Darne	ll Washin	gton 2 y	d pass fro	om Stetson	Bennett (Podlesny kick)
4th	02:04	UGA	Kenda	ll Milton	34 yd ru	sh (Podle	snv kick)	•

Team Stats

	UGA	MSU	
FIRST DOWNS	21	18	
Rushing	4	2	
Passing	14	12	
Penalty	3	4	
NET YARDS RUSHING	179	47	
Rushing Attempts	33	15	
Average Per Rush	5.4	3.1	
Rushing Touchdowns	3	0	
Yards Gained Rushing	185	54	
Yards Lost Rushing	6	7	
NET YARDS PASSING	289	261	
Completions-Attempts-Int	25-37-2	29-52-0	
Average Per Attempt	7.8	5.0	
Average Per Completion	11.6	9.0	
Passing Touchdowns	3	1	
TOTAL OFFENSE YARDS	468	308	
Total offense plays	70	67	
Average Gain Per Play	6.7	4.6	
Fumbles: Number-Lost	1-0	0-0	
Penalties: Number-Yards	6-66	5-41	
PUNTS-YARDS	3-143	5-182	
KICKOFFS-YARDS	8-487	5-293	
Punt returns: Number-Yards-TD	0-0-0	2-71-1	
Kickoff returns: Number-Yds-TD	2-19-0	4-72-0	
Interceptions: Number-Yds-TD	0-0-0	2-13-0	
Fumble Returns: Number-Yds-TD	0-0-0	0-0-0	
Possession Time	31:46	28:14	
Third-Down Conversions	6 of 13	3 of 14	
Fourth-Down Conversions	1 of 1	0 of 3	
Red-Zone Scores-Chances	5-5	3-4	
Sacks By: Number-Yards	1-7	0-0	
PAT Kicks	6-6	1-1	
Field Goals	1-1	2-2	
Points off turnovers	0	7	

@HAILSTATEFB HAILSTATE.COM 17

GAME 1: MISSISSIPPI STATE VS. MEMPHIS

Memphis			4	23			it. 3, 2022 rid Wade S		
Mississippi St	ate		4	49			rkville, Mi		
MISSISSIPPI STATE									
RUSHING	Att.	Gain	Lost	Net	TD	Long	Avg.		
Dillon Johnson	14	67	0	67	0	10	4.8		
Jo'quavious Marks	12	36	0	36	2	7	3.0		
Simeon Price	4	10	0	10	0	3	2.5		
Will Rogers	4	0	16	-16	0	0	(-4.0)		
PASSING	Com	Att	Int	Yds	TD	Long	Sacks		
Will Rogers	38	49	1	450	5	35	1		
RECEIVING	No.	Yds.	TD	Long					
Dillon Johnson	6	39	0	12					
Rara Thomas	5	81	1	27					
Rufus Harvey	5	61	1	33					
Lideatrick Griffin	5	60	0	17					
Caleb Ducking	3	73	1	35					
Jaden Walley	3	30	1	12					
Antonio Harmon	3	30	0	13					
Jamire Calvin	3	11	Ō	7					
Jo'quavious Marks	2	21	Ō	12					
Justin Robinson	1	23	1	23					
Simeon Price	1	20	Ö	20					
Austin Williams	1	1	0	1					
PUNTING	No.	Yds.	Avg.	Long	120	TB			
Archer Trafford	1	53	53.0	53	0	0			
George Georgopoulos	1	32	32.0	32	1	0			
FIELD GOALS None	Att.	Made	Long	Kicks					
Holic									
ALL DETUDNO	Punts	V.I.		Kickof		1	Interce		1
ALL RETURNS	No.	Yds.	Lg.	No.	Yds.	Lg.	No.	Yds.	Lg.
Acception IMCIII common	9	г	າ້	n	n		n	n	
Austin Williams Lideatrick Griffin	2	5	3	0	0 37	0 37	0	0	0
Lideatrick Griffin						0			
Lideatrick Griffin MEMPHIS	0	0	0	1	37	37	0		
Lideatrick Griffin MEMPHIS RUSHING	O Att.	0 Gain	0 Lost	1 Net	37 TD	0 37 Long	O Avg.		
Lideatrick Griffin MEMPHIS RUSHING Jevyon Ducker	0 Att. 5	0 Gain 63	O Lost O	1 Net 63	37 TD 1	0 37 Long 50	Avg. 12.6		
Lideatrick Griffin MEMPHIS RUSHING Jevyon Ducker Brandon Thomas	0 Att. 5 7	Gain 63 34	0 Lost 0	Net 63 33	37 TD 1	0 37 Long 50 18	Avg. 12.6 4.7		
Lideatrick Griffin MEMPHIS RUSHING Jevyon Ducker Brandon Thomas Asa Martin	0 Att. 5 7 3	Gain 63 34 20	0 Lost 0 1	Net 63 33 20	37 TD 1 0	0 37 Long 50 18	Avg. 12.6 4.7 6.7		
Lideatrick Griffin MEMPHIS RUSHING Jevyon Ducker Brandon Thomas Asa Martin Seth Henigan	0 Att. 5 7 3 5	Gain 63 34 20	0 Lost 0 1 0 2	Net 63 33 20	37 TD 1 0 0	0 37 Long 50 18 14	0 Avg. 12.6 4.7 6.7 3.4		
MEMPHIS RUSHING Jevyon Ducker Brandon Thomas Asa Martin Seth Henigan Gabriel Rogers	0 Att. 5 7 3 5 1	Gain 63 34 20 19	0 Lost 0 1 0 2	Net 63 33 20 17 -4	37 TD 1 0 0 1 1 0	0 37 Long 50 18 14 8	Avg. 12.6 4.7 6.7 3.4 [-4.0]		
Lideatrick Griffin MEMPHIS RUSHING Jevyon Ducker Brandon Thomas Asa Martin Seth Henigan	0 Att. 5 7 3 5	Gain 63 34 20	0 Lost 0 1 0 2	Net 63 33 20	37 TD 1 0 0	0 37 Long 50 18 14	0 Avg. 12.6 4.7 6.7 3.4		
MEMPHIS RUSHING Jevyon Ducker Brandon Thomas Asa Martin Seth Henigan Gabriel Rogers PASSING	0 Att. 5 7 3 5 1	Gain 63 34 20 19 0	0	Net 63 33 20 17 -4 Yds	37 TD 1 0 0 1 TD 1 TD	0 37 Long 50 18 14 8 0 Long	Avg. 12.6 4.7 6.7 3.4 [-4.0]		
MEMPHIS RUSHING Jeyyon Ducker Brandon Thomas Asa Martin Seth Henigan Gabriel Rogers PASSING Seth Henigan RECEIVING Eddie Lewis	0 Att. 5 7 3 5 1 Com 19 No. 6	Gain 63 34 20 19 0 Att 30 Yds.	D Lost 0 2 4 Int 0 TD 1	Net 63 33 20 17 -4 Yds 165 Long 15	37 TD 1 0 0 1 TD 1 TD	0 37 Long 50 18 14 8 0 Long	Avg. 12.6 4.7 6.7 3.4 [-4.0]		
MEMPHIS RUSHING Jevyon Ducker Brandon Thomas Asa Martin Seth Henigan Gabriel Rogers PASSING Seth Henigan RECEIVING Eddie Lewis Asa Martin	0 Att. 5 7 3 5 1 Com 19 No. 6 5	Gain 63 34 20 19 0 Att 30 Yds. 38	Lost 0	Net 63 33 20 17 -4 Yds 165 Long 15 43	37 TD 1 0 0 1 TD 1 TD	0 37 Long 50 18 14 8 0 Long	Avg. 12.6 4.7 6.7 3.4 [-4.0]		
MEMPHIS RUSHING Jevyon Ducker Brandon Thomas Asa Martin Seth Henigan Gabriel Rogers PASSING Seth Henigan RECEIVING Eddie Lewis Asa Martin Gabriel Rogers	0 Att. 5 7 3 5 1 Com 19 No. 6 5 2	Gain 63 34 20 19 0 Att 30 Yds. 38 58	Lost 0	Net 63 33 20 17 -4 Yds 165 Long 15 43 21	37 TD 1 0 0 1 TD 1 TD	0 37 Long 50 18 14 8 0 Long	Avg. 12.6 4.7 6.7 3.4 [-4.0]		
MEMPHIS RUSHING Jevyon Ducker Brandon Thomas Asa Martin Seth Henigan Gabriel Rogers PASSING Seth Henigan RECEIVING Eddie Lewis Asa Martin Gabriel Rogers Caden Prieskorn	0 Att. 5 7 3 5 1 Com 19 No. 6 5 2 2	Gain 63 34 20 19 0 Att 30 Yds. 38 58 33 25	Lost 0	Net 63 33 20 17 -4 Yds 165 Long 15 43 21	37 TD 1 0 0 1 TD 1 TD	0 37 Long 50 18 14 8 0 Long	Avg. 12.6 4.7 6.7 3.4 [-4.0]		
Lideatrick Griffin MEMPHIS RUSHING Jeyyon Ducker Brandon Thomas Asa Martin Seth Henigan Gabriel Rogers PASSING Seth Henigan RECEIVING Eddie Lewis Asa Martin Gabriel Rogers Caden Prieskorn Javon Ivory	0 Att. 5 7 3 5 1 Com 19 No. 6 5 2 2 2	Gain 63 34 20 19 0 Att 30 Yds. 38 58 33 25 1	D C C C C C C C C C	Net 63 33 20 17 -4 Yds 165 Long 15 43 21 17 2	37 TD 1 0 0 1 TD 1 TD	0 37 Long 50 18 14 8 0 Long	Avg. 12.6 4.7 6.7 3.4 [-4.0]		
MEMPHIS RUSHING Jevyon Ducker Brandon Thomas Asa Martin Seth Henigan Gabriel Rogers PASSING Seth Henigan RECEIVING Eddie Lewis Asa Martin Gabriel Rogers Caden Prieskorn	0 Att. 5 7 3 5 1 Com 19 No. 6 5 2 2 2 1	Gain 63 34 20 19 0 Att 30 Yds. 38 58 33 25 1	Cost	Net 63 33 20 17 -4 Yds 165 Long 15 43 21 17 7	37 TD 1 0 0 1 TD 1 TD	0 37 Long 50 18 14 8 0 Long	Avg. 12.6 4.7 6.7 3.4 [-4.0]		
Lideatrick Griffin MEMPHIS RUSHING Jeyyon Ducker Brandon Thomas Asa Martin Seth Henigan Gabriel Rogers PASSING Seth Henigan RECEIVING Eddie Lewis Asa Martin Gabriel Rogers Caden Prieskorn Javon Ivory	0 Att. 5 7 3 5 1 Com 19 No. 6 5 2 2 2	Gain 63 34 20 19 0 Att 30 Yds. 38 58 33 25 1	D C C C C C C C C C	Net 63 33 20 17 -4 Yds 165 Long 15 43 21 17 2	37 TD 1 0 0 1 TD 1 TD	0 37 Long 50 18 14 8 0 Long	Avg. 12.6 4.7 6.7 3.4 [-4.0]		
MEMPHIS RUSHING Jeyyon Ducker Brandon Thomas Asa Martin Seth Henigan Gabriel Rogers PASSING Seth Henigan RECEIVING Eddie Lewis Asa Martin Gabriel Rogers Caden Prieskorn Javon Ivory Jeyyon Ducker Marcayll Jones PUNTING	Att. 5 7 3 5 1 Com 19 No. 6 5 2 2 2 1 1 1 No.	Gain 63 34 20 19 0 Att 30 Yds. 38 58 33 25 1 7 3 3 Yds.	Lost 0 1 0 2 4 Int 0 TD 1 0 0 0 0 0 0 0 0 Avg.	Net 63 33 20 17 -4 Yds 165 Long 15 43 21 17 2 7 3 Long 10 17 2 7 3	37 TD 1 0 0 1 0 TD 1	Long 50 18 14 8 0 Long 43	Avg. 12.6 4.7 6.7 3.4 [-4.0]		
MEMPHIS RUSHING Jevyon Ducker Brandon Thomas Asa Martin Seth Henigan Gabriel Rogers PASSING Seth Henigan RECEIVING Eddie Lewis Asa Martin Gabriel Rogers Caden Prieskorn Javon Ivory Jevyon Ducker Marcayll Jones	Att. 5 7 3 5 1 Com 19 No. 6 5 2 2 2 1 1 1	Gain 63 34 20 19 0 Att 30 Yds. 38 58 33 25 1 7 3 3	Lost 0 1 0 2 4	Net 63 33 20 17 -4 Yds 165 Long 15 43 21 17 7 3	37 TD 1 0 0 1 0 TD 1 1 0 1 1 0 1 1 0 TD 1	Long 50 18 14 8 0 Long 43	Avg. 12.6 4.7 6.7 3.4 [-4.0]		
MEMPHIS RUSHING Jeyyon Ducker Brandon Thomas Asa Martin Seth Henigan Gabriel Rogers PASSING Seth Henigan RECEIVING Eddie Lewis Asa Martin Gabriel Rogers Caden Prieskorn Javon Ivory Jeyyon Ducker Marcayll Jones PUNTING	Att. 5 7 3 5 1 Com 19 No. 6 5 2 2 2 1 1 1 No.	Gain 63 34 20 19 0 Att 30 Yds. 38 58 33 25 1 7 3 3 Yds.	Lost 0 1 0 2 4 Int 0 TD 1 0 0 0 0 0 0 0 0 0	Net 63 33 20 17 -4 Yds 165 Long 15 43 21 17 2 7 3 Long 10 17 2 7 3	37 TD 1 0 0 1 0 TD 1	Long 50 18 14 8 0 Long 43	Avg. 12.6 4.7 6.7 3.4 [-4.0]		
Lideatrick Griffin MEMPHIS RUSHING Jevyon Ducker Brandon Thomas Asa Martin Seth Henigan Gabriel Rogers PASSING Seth Henigan RECEIVING Eddie Lewis Asa Martin Gabriel Rogers Caden Prieskorn Javon Ivory Jevyon Ducker Marcayll Jones PUNTING Joe Doyle	Att. 5 7 3 5 1 Com 19 No. 6 5 2 2 1 1 1 No. 6	Gain 63 34 20 19 0 Att 30 Yds. 38 58 33 25 1 7 3 Yds. 252	Lost 0 1 0 2 4 4 1 1 0 0 0 0 0 0 0 0	Net 63 33 20 17 -4 Yds 165 Long 15 43 21 17 3 Long 51	10 0 0 1 0 TD 1 1 1 1 1 1 1 1 1 1 1 1 1 1 1 1 1 1	Long 50 18 14 8 0 Long 43	Avg. 12.6 4.7 6.7 3.4 [-4.0]		
Lideatrick Griffin MEMPHIS RUSHING Jevyon Ducker Brandon Thomas Asa Martin Seth Henigan Gabriel Rogers PASSING Seth Henigan RECEIVING Eddie Lewis Asa Martin Gabriel Rogers Caden Prieskorn Javon Ivory Jevyon Ducker Marcayll Jones PUNTING Joe Doyle FIELD GOALS Chris Howard	Att. 5 7 3 5 1 Com 19 No. 6 5 2 2 2 1 1 No. 6 Att. 1	Gain 63 34 20 19 0 Att 30 Yds. 38 58 17 7 3 Yds. 252 Made	Lost 0 1 0 2 4 4 1 1 0 0 0 0 0 0 42.0 Long 42	Net 63 33 20 17 -4 Yds 165 Long 15 43 21 17 2 7 3 Long 51 Kicks made 4 Kickof	37 TD 1 0 0 1 1 0 1 1 0 1 1 2 2 fs	Long 50 18 14 8 0 Long 43	Avg. 12.6 4.7 6.7 3.4 (-4.0) Sacks 1	()	0
Lideatrick Griffin MEMPHIS RUSHING Jevyon Ducker Brandon Thomas Asa Martin Seth Henigan Gabriel Rogers PASSING Seth Henigan RECEIVING Eddie Lewis Asa Martin Gabriel Rogers Caden Prieskorn Javon Ivory Jevyon Ducker Marcayll Jones PUNTING Joe Doyle FIELD GOALS Chris Howard ALL RETURNS	Att. 5 7 3 5 1 Com 19 No. 6 5 2 2 2 1 1 1 No. 6 Att. 1 Punts No.	Gain 63 34 20 19 0 Att 30 Yds. 38 58 33 25 1 1 7 3 Yds. 4 252 Made 1 Yds.	Lost 0 1 0 2 4 4 1 1 0 0 0 0 0 0 42.0 Long 42 Lg.	Net 63 33 20 17 -4 Yds 165 Long 15 43 21 17 2 7 3 Long 51 Kicks made 4 Kickof No.	37 TD 1 0 0 1 1 0 1 1 1 1 2 1 1 2 1 1 2 1 1 1 1	Long 50 18 14 8 0 Long 43	Avg. 12.6 4.7 6.7 3.4 (-4.0) Sacks 1	pted Yds.	Lg.
Lideatrick Griffin MEMPHIS RUSHING Jevyon Ducker Brandon Thomas Asa Martin Seth Henigan Gabriel Rogers PASSING Seth Henigan RECEIVING Eddie Lewis Asa Martin Gabriel Rogers Caden Prieskorn Javon Ivory Jevyon Ducker Marcayll Jones PUNTING Joe Doyle FIELD GOALS Chris Howard ALL RETURNS Eddie Lewis Eddie Lewis ALL RETURNS Eddie Lewis Eddie Lewis Eddie Lewis Branda All RETURNS Eddie Lewis Eddie Lewis Eddie Lewis	Att. 5 7 3 5 1 Com 19 No. 6 5 2 2 1 1 No. 6 Att. 1 Punts No. 1	Gain 63 34 20 19 0 Att 30 Yds. 38 25 1 7 3 Yds. 252 Made 1 Yds. 19	Lost 0 1 0 2 4 1 1 1 0 0 1 0 0 0 0	Net 63 33 20 17 -4 Yds 165 Long 15 43 21 17 2 7 3 Long 51 Kicks made 4 Kickof, 0	120 1 2 4 5 5 Yds. 0	Long 50 18 14 8 0 Long 43	0 Avg. 12.6 4.7 6.7 3.4 (-4.0) Sacks 1	pted Yds. 0	Lg. 0
MEMPHIS RUSHING Jevyon Ducker Brandon Thomas Asa Martin Seth Henigan Gabriet Rogers PASSING Seth Henigan RECEIVING Eddie Lewis Asa Martin Javon Ivory Jevyon Ducker Marcayll Jones PUNTING Joe Doyle FIELD GOALS Chris Howard ALL RETURNS Eddie Lewis Eddie Lewis Eddie Lewis FIELD GOALS Chris Howard	Att. 5 7 3 5 1 Com 19 No. 6 5 2 2 1 1 No. 6 Att. 1 Punts No. 1 0	Gain 63 34 20 19 0 Att 30 Yds. 38 58 32 51 7 3 Yds. 252 Made 1 Yds. 19	Lost 0 1 0 2 4 1 1 0 0 0 0 0 0 0 42.0 Long 42 Lg. Lg. 19 0 0 0 0 0 0 0 0 0	Net 63 33 20 17 -4 Yds 165 Long 15 43 21 17 2 7 3 Long 51 Kicks made 4 Kickof No. 0 5	120 1 2 2 4 5 5 Yds. 0 0 117	Long 50 18 14 8 0 Long 43	Avg. 12.6 4.7 6.7 3.4 [-4.0] Sacks 1	pted Yds. 0	Lg. 0
Lideatrick Griffin MEMPHIS RUSHING Jevyon Ducker Brandon Thomas Asa Martin Seth Henigan Gabriel Rogers PASSING Seth Henigan RECEIVING Eddie Lewis Asa Martin Gabriel Rogers Caden Prieskorn Javon Ivory Jevyon Ducker Marcayll Jones PUNTING Joe Doyle FIELD GOALS Chris Howard ALL RETURNS Eddie Lewis Eddie Lewis ALL RETURNS Eddie Lewis Eddie Lewis Eddie Lewis Branda All RETURNS Eddie Lewis Eddie Lewis Eddie Lewis	Att. 5 7 3 5 1 Com 19 No. 6 5 2 2 1 1 No. 6 Att. 1 Punts No. 1	Gain 63 34 20 19 0 Att 30 Yds. 38 25 1 7 3 Yds. 252 Made 1 Yds. 19	Lost 0 1 0 2 4 1 1 1 0 0 1 0 0 0 0	Net 63 33 20 17 -4 Yds 165 Long 15 43 21 17 2 7 3 Long 51 Kicks made 4 Kickof, 0	120 1 2 4 5 5 Yds. 0	Long 50 18 14 8 0 Long 43	0 Avg. 12.6 4.7 6.7 3.4 (-4.0) Sacks 1	pted Yds. 0	Lg. 0

Bulldogs Roll To 49-23 Win Over Memphis In Opener A dominant first half set the tone as Mississippi State rode its early success to an eventual 49-23 win over

A dominant first half set the tone as Mississippi State rode its early success to an eventual 49-23 win over Memphis in the season opener at Davis Wade Stadium. The Bulldogs outscored the Tigers 28-3 over the first two quarters on the way to victory. About the only thing that could slow down MSU early on was the weather. Lightning in the area delayed the contest for more than two hours. MSU scored touchdowns on four of its first five drives. Quarterback Will Rogers threw a pair of touchdown passes in the game's opening stanza – one a 23-yarder to Rara Thomas and the other a nine-yard strike to Jaden Walley. Jo'quavious Marks added a couple of second-quarter rushing touchdowns to account for State's scoring before the intermission. The Bulldog defense was also impressive over the first two quarters. State limited Memphis to only 29 first-half yards and just 1.8 yards per play. The Tigers did find the end zone three times in the second half. However, MSU denied a Tiger comeback with three more touchdowns of its own. Rogers hit Caleb Ducking, Rufus Harvey and Justin Robinson with scoring tosses over the contest's final 30 minutes to cement the victory. Rogers went on to throw for 450 yards and five touchdowns. It was the sixth time in his State career that he's eclipsed the 400-yard mark and the five scoring passes were tied for second in MSU single-game history. A dozen different Bulldogs caught passes from Rogers, led by Thomas who accumulated 81 yards on his five catches. Seven MSU players tallied at least 30 yards receiving. Dillon Johnson led State with his 63 rushing yards. On defense, last season's returning tackler Jett Johnson carried over his 2021 success into a new year with a team-best 13 stops.

Mem	phis		0	3	7	13	23	
Miss	issippi S	tate	14	14	7	14	49	
1st	09:53	MS	Rara T	homas 2	3 yd pas	ss from W	ill Rogers (N	Massimo Biscardi)
	00:53	MS	Jaden	Walley 9	yd pas	s from Wil	l Rogers (M	lassimo Biscardi)
2nd	13:57	MEM	Chris I	Howard 4	2 yd fie	ld goal		
	10:00	MS	Jo'qua	vious Ma	arks 1 y	d rush (Ma	ssimo Bisc	ardi)
	01:40	MS	Jo'qua	vious Ma	arks 2 yı	d rush (Ma	ssimo Bisc	ardi)
3rd	10:48	MS	Caleb	Ducking	35 yd p	ass from V	Vill Rogers	(Massimo Biscardi kick)
	07:37	MEM	Jevyor	Ducker	50 yd ru	ısh (Chris	Howard kic	k)
4th	10:13	MEM						J. Ivory pass from S. Henigan failed)
	05:59	MS	Rufus	Harvey 3	3 yd pa	ss from W	ill Rogers (1	Massimo Biscardi kick)
	03:14	MEM	Seth H	enigan 1	yd rush	(Chris Ho	ward kick)	
	02:05	MS	Justin	Robinso	n 23 yd	pass from	Will Roger	s (Massimo Biscardi kick)

MFM

MS

Team Stats

	MEM	MS
FIRST DOWNS	13	34
Rushing	6	6
Passing	5	24
Penalty	2	4
NET YARDS RUSHING	129	97
Rushing Attempts	21	34
Average Per Rush	6.1	2.9
Rushing Touchdowns	2	2
Yards Gained Rushing	136	113
Yards Lost Rushing	7	16
NET YARDS PASSING	165	450
Completions-Attempts-Int	19-30-0	38-49-1
Average Per Attempt	5.5	9.2
Average Per Completion	8.7	11.8
Passing Touchdowns	1	5
TOTAL OFFENSE YARDS	294	547
Total offense plays	51	83
Average Gain Per Play	5.8	6.6
Fumbles: Number-Lost	1-1	1-1
Penalties: Number-Yards	8-44	5-55
PUNTS-YARDS	6-252	2-85
KICKOFFS-YARDS	4-258	8-483
Punt returns: Number-Yards-TD	1-19-0	2-5-0
Kickoff returns: Number-Yds-TD	6-117-0	1-37-0
Interceptions: Number-Yds-TD	1-0-0	0-0-0
Fumble Returns: Number-Yds-TD	1-5-0	0-0-0
Possession Time	18:49	41:11
Third-Down Conversions	3 of 12	11 of 13
Fourth-Down Conversions	0 of 1	0 of 0
Red-Zone Scores-Chances	2-2	3-4
Sacks By: Number-Yards	1-8	1-2
PAT Kicks	2-2	7-7
Field Goals	1-1	0-0
Points off turnovers	9	0

C--+ 10 2022

GAME 2: MISSISSIPPI STATE AT ARIZONA

Mississippi Sta Arizona	ate			39 17		Ariz	t. 10, 2022 ona Stadium on, Ariz. 75			
MISSISSIPPI STATE	Att.	Gain	Lost	Net	TD	Long	Avg.			
Dillon Johnson	11	62	2	60	0	14	5.5			
Jo'quavious Marks	8	55	2	53	1	16	6.6			
Simeon Price	2	7	0	2	Ö	2	1.0			
	3	6	15	-9	0	6	(-3.0)			
Will Rogers	J	U	10	-7	U	U	(-3.0)			
PASSING	Com	Att	Int	Yds	TD	Long	Sacks			
Will Rogers Sawyer Robertson	39	48 1	1 0	313 7	<u>4</u> 0	20 7	2 0			
Jawyer Robertson	'	1	U	,	U	,	U			
RECEIVING	No. 7	Yds. 56	TD	Long						
Caleb Ducking			2	14 20						
Rufus Harvey	6	54	0							
Dillon Johnson	6	34	0	9						
Rara Thomas	5	63	0	18						
Austin Williams	5	31	2	8						
Jo'quavious Marks	5	19	0	11						
Lideatrick Griffin	2	28	0	18						
Jaden Walley	2	12	0	7						
Antonio Harmon	1	16	0	16						
Jamire Calvin	1	7	0	7						
PUNTING	No.	Yds.	Avg.	Long	120	ТВ				
George Georgopoulos	Nu. 2	86	43.0	45	1	0				
Archer Trafford	1	60	60.0	60	1	0				
FIELD GOALS Ben Raybon	Att. 2	Made 2	Long 39	Kicks Made 3	9, Made	22				
	Punts			V:alva£	4.		luteveeut	لمم		
ALL RETURNS	No.	Yds.	Lg.	Kickof No.	rs Yds.	Lg.	Intercept No.	eu 'ds.	Lg.	
Zavion Thomas	2	29	20	0	0	0	0 0		0	
Lideatrick Griffin	0	0	0	1	30	30	0 0		0	
Jalen Green	0	0	0	Ò	0	0		9	29	
Emmanuel Forbes	0	0	0	0	0	0	1 (0	
Nathaniel Watson	0	0	0	0	0	0		i1	51	
	•	•	•	Ü	•	Ü	, ,		01	
ARIZONA										
RUSHING	Att.	Gain 49	Lost O	Net 49	TD 1	Long 34	Avg. 8.2			
Michael Wiley	U	12	0	12	Ö	4	2.4			
	Б		U				1.4			
Jonah Coleman	5		2	10						
Jonah Coleman DJ Williams	7	13	3	10	0	6				
Jonah Coleman DJ Williams Jamarye Joiner	7	13	0	2	0	2	2.0			
Jonah Coleman DJ Williams Jamarye Joiner TEAM	7 1 1	13 2 0	0	2 -8	0	2	2.0 (-8.0)			
Jonah Coleman DJ Williams Jamarye Joiner TEAM	7	13	0	2	0	2	2.0			
Jonah Coleman DJ Williams Jamarye Joiner TEAM Jayden de Laura	7 1 1 2 Com	13 2 0 0	0 8 25 Int	2 -8 -25 Yds	0 0 0 TD	2 0 0 Long	2.0 (-8.0) (-12.5) Sacks			
Jonah Coleman DJ Williams Jamarye Joiner TEAM Jayden de Laura PASSING Jayden de Laura	7 1 2 Com 23	13 2 0 0 Att 45	0 8 25 Int 3	2 -8 -25 Yds 220	0 0 0 TD	2 0 0 Long 30	2.0 (-8.0) (-12.5) Sacks 2			
Jonah Coleman DJ Wiltiams Jamarye Joiner TEAM Jayden de Laura PASSING Jayden de Laura Noah Fifita	7 1 1 2 Com 23 4	13 2 0 0 Att 45 8	0 8 25 Int 3	2 -8 -25 Yds 220 56	0 0 0 TD 1	2 0 0 Long 30 27	2.0 (-8.0) (-12.5) Sacks 2 0			
Jonah Coleman DJ Wiltiams Jamarye Joiner TEAM Jayden de Laura PASSING Jayden de Laura Noah Fifita	7 1 2 Com 23	13 2 0 0 Att 45	0 8 25 Int 3	2 -8 -25 Yds 220	0 0 0 TD	2 0 0 Long 30	2.0 (-8.0) (-12.5) Sacks 2			
Jonah Coleman DJ Williams Jamarye Joiner TEAM Jayden de Laura PASSING Jayden de Laura Noah Fifita Jamarye Joiner	7 1 1 2 Com 23 4 0	13 2 0 0 Att 45 8 1	0 8 25 Int 3 0	2 -8 -25 Yds 220 56 0	0 0 0 TD 1	2 0 0 Long 30 27	2.0 (-8.0) (-12.5) Sacks 2 0			
Jonah Coleman DJ Williams Jamarye Joiner TEAM Jayden de Laura PASSING Jayden de Laura Noah Fifita Jamarye Joiner RECEIVING Jacob Cowing	7 1 1 2 Com 23 4 0	13 2 0 0 Att 45 8 1 Yds.	0 8 25 Int 3 0 0	2 -8 -25 Yds 220 56 0 Long	0 0 0 TD 1	2 0 0 Long 30 27	2.0 (-8.0) (-12.5) Sacks 2 0			
Jonah Coleman DJ Wiltiams Jamarye Joiner TEAM Jayden de Laura PASSING Jayden de Laura Noah Fifita Jamarye Joiner RECEIVING Jacob Cowing Tetairoa McMillan	7 1 1 2 Com 23 4 0	13 2 0 0 Att 45 8 1 Yds. 38 69	0 8 25 Int 3 0 0 TD 1	2 -8 -25 Yds 220 56 0 Long 10 27	0 0 0 TD 1	2 0 0 Long 30 27	2.0 (-8.0) (-12.5) Sacks 2 0			
Jonah Coleman DJ Williams Jamarye Joiner TEAM Jayden de Laura PASSING Jayden de Laura Noah Fifita Jamarye Joiner RECEIVING Jacob Cowing Tetairoa McMillan Michael Wiley	7 1 1 2 Com 23 4 0 No. 7	13 2 0 0 Att 45 8 1 Yds. 38 69 54	0 8 25 Int 3 0 0 TD 1	2 -8 -25 Yds 220 56 0 Long 10 27	0 0 0 TD 1	2 0 0 Long 30 27	2.0 (-8.0) (-12.5) Sacks 2 0			
Jonah Coleman DJ Williams Jamarye Joiner TEAM Jayden de Laura PASSING Jayden de Laura Noah Fifita Jamarye Joiner RECEIVING Jacob Cowing Tetairoa McMillan Michael Wiley Tanner McLachlan	7 1 1 2 Com 23 4 0 No. 7 4 4	13 2 0 0 Att 45 8 1 Yds. 38 69 54	0 8 25 Int 3 0 0 TD 1 0	2 -8 -25 Yds 220 56 0 Long 10 27 16 30	0 0 0 TD 1	2 0 0 Long 30 27	2.0 (-8.0) (-12.5) Sacks 2 0			
Jonah Coleman DJ Williams Jamarye Joiner TEAM Jayden de Laura PASSING Jayden de Laura Noah Fifita Jamarye Joiner RECEIVING Jacob Cowing Tetairoa McMillan Michael Wiley Tanner McLachlan Dorian Singer	7 1 1 2 Com 23 4 0 No. 7 4 4 4 4 4 3	13 2 0 0 Att 45 8 1 Yds. 38 69 54 51 39	0 8 25 Int 3 0 0 TD 1 0 0	2 -8 -25 Yds 220 56 0 Long 10 27 16 30 21	0 0 0 TD 1	2 0 0 Long 30 27	2.0 (-8.0) (-12.5) Sacks 2 0			
Jonah Coleman DJ Williams Jamarye Joiner TEAM Jayden de Laura PASSING Jayden de Laura Noah Fifita Jamarye Joiner RECEIVING Jacob Cowing Tetairoa McMillan Michael Wiley Tanner McLachlan Dorian Singer Jonah Coleman	7 1 1 2 Com 23 4 0 No. 7 4 4 4 4 4 3 2	13 2 0 0 Att 45 8 1 Yds. 38 69 54 51 39 8	0 8 25 Int 3 0 0 TD 1 0 0	2 -8 -25 Yds 220 56 0 Long 10 27 16 30 21 5	0 0 0 TD 1	2 0 0 Long 30 27	2.0 (-8.0) (-12.5) Sacks 2 0			
Jonah Coleman DJ Williams Jamarye Joiner IEAM Jayden de Laura PASSING Jayden de Laura Noah Fifita Jamarye Joiner RECEIVING Jacob Cowing Ietairoa McMillan Michael Wiley Ianner McLachlan Dorian Singer Jonah Coleman	7 1 1 2 Com 23 4 0 No. 7 4 4 4 4 4 3	13 2 0 0 Att 45 8 1 Yds. 38 69 54 51 39	0 8 25 Int 3 0 0 TD 1 0 0	2 -8 -25 Yds 220 56 0 Long 10 27 16 30 21	0 0 0 TD 1	2 0 0 Long 30 27	2.0 (-8.0) (-12.5) Sacks 2 0			
Jonah Coleman DJ Wiltiams Jamarye Joiner TEAM Jayden de Laura PASSING Jayden de Laura Noah Fifita Jamarye Joiner RECEIVING Jacob Cowing Tetairoa McMillan Michael Wiley Tanner McLachlan Dorian Singer Jonah Coleman Anthony Simpson	7 1 1 2 Com 23 4 0 No. 7 4 4 4 4 4 3 2	13 2 0 0 Att 45 8 1 Yds. 38 69 54 51 39 8	0 8 25 Int 3 0 0 TD 1 0 0	2 -8 -25 Yds 220 56 0 Long 10 27 16 30 21 5	0 0 0 TD 1	2 0 0 Long 30 27	2.0 (-8.0) (-12.5) Sacks 2 0			
Jonah Coleman DJ Williams Jamarye Joiner TEAM Jayden de Laura PASSING Jayden de Laura Noah Fifita Jamarye Joiner RECEIVING Jacob Cowing Tetairoa McMillan Michael Wiley Tanner McLachlan Dorian Singer Jonah Coleman Anthony Simpson Alex Lines	7 1 1 2 Com 23 4 0 No. 7 4 4 4 4 4 3 2 1	13 2 0 0 Att 45 8 1 Yds. 38 69 54 51 39 8	0 8 25 Int 3 0 0 TD 1 0 0 0	2 -8 -25 Yds 220 56 0 Long 10 27 16 30 21 5	0 0 0 TD 1	2 0 0 Long 30 27	2.0 (-8.0) (-12.5) Sacks 2 0			
Jonah Coleman DJ Williams Jamarye Joiner TEAM Jayden de Laura PASSING Jayden de Laura Noah Fifita Jamarye Joiner RECEIVING Jacob Cowing Tetairoa McMillan Michael Wiley Tanner McLachlan Dorian Singer Jonah Coleman Anthony Simpson Alex Lines Rayshon Luke	7 1 1 2 Com 23 4 0 0 No. 7 4 4 4 4 1 1 1	13 2 0 0 0 Att 45 8 1 1 Yds. 38 69 54 51 39 8 8	0 8 25 Int 3 0 0 0 TD 1 0 0 0 0 0	2 -8 -25 Yds 220 56 0 Long 10 27 16 30 21 5 8 8	0 0 0 TD 1 0	2 0 0 Long 30 27 0	2.0 (-8.0) (-12.5) Sacks 2 0			
Jonah Coleman DJ Williams Jamarye Joiner TEAM Jayden de Laura PASSING Jayden de Laura Noah Fifita Jamarye Joiner RECEIVING Jacob Cowing Tetairoa McMillan Michael Wiley Tanner McLachlan Dorian Singer Jonah Coleman Anthony Simpson Alex Lines Rayshon Luke	7 1 1 2 Com 23 4 0 No. 7 4 4 4 3 2 1 1	13 2 0 0 Att 45 8 1 Yds. 38 69 54 51 39 8 8	0 8 25 Int 3 0 0 TD 1 0 0 0 0	2 -8 -25 Yds 220 56 0 Long 10 27 16 30 21 5	0 0 0 TD 1	2 0 0 Long 30 27	2.0 (-8.0) (-12.5) Sacks 2 0			
Jonah Coleman DJ Williams Jamarye Joiner TEAM Jayden de Laura PASSING Jayden de Laura Noah Fifita Jamarye Joiner RECEIVING Jacob Cowing Tetairoa McMillan Michael Wiley Tanner McLachlan Dorian Singer Jonah Coleman Anthony Simpson Alex Lines Rayshon Luke PUNTING Kyle Ostendorop	7 1 1 2 2 Com 23 4 0 No. 7 4 4 4 4 4 4 3 2 1 1 1 1 1 1 1 1 1 1 1 1 1 1 1 1 1 1	13 2 0 0 Att 45 8 1 Yds. 38 69 54 51 39 8 8 8 1	0 8 25 Int 3 0 0 TD 1 0 0 0 0 0 0 0 0 0 0 0 0 0 0 0 0 0 0	2 -8 -25 Yds 220 56 0 Long 10 27 16 30 21 5 8 8 1 Long 64	0 0 0 TD 1 0 0	2 0 0 Long 30 27 0	2.0 (-8.0) (-12.5) Sacks 2 0			
Jonah Coleman DJ Williams Jamarye Joiner TEAM Jayden de Laura PASSING Jayden de Laura Noah Fifita Jamarye Joiner RECEIVING Jacob Cowing Tetairoa McMillan Michael Wiley Tanner McLachlan Dorian Singer Jonah Coleman Anthony Simpson Alex Lines Rayshon Luke PUNTING Kyle Ostendorop FIELD GOALS	7 1 1 2 2 Com 23 4 0 No. 7 4 4 4 4 3 2 1 1 1 1 1 1 1 1 1 1 1 1 1 1 1 1 1 1	13 2 0 0 0 Att 45 8 1 1 Yds. 38 69 51 39 8 8 8 1 1 Yds. 45 1 1 1 1 1 1 1 1 1 1 1 1 1 1 1 1 1 1 1	0 8 25 Int 3 0 0 TD 1 0 0 0 0 0 0 0 0 0 0 0	2 -8 -25 Yds 220 56 0 Long 10 27 16 58 8 8 1 Long 64 Kicks	120 0	2 0 0 Long 30 27 0	2.0 (-8.0) (-12.5) Sacks 2 0			
Jonah Coleman DJ Williams Jamarye Joiner TEAM Jayden de Laura PASSING Jayden de Laura Noah Fifita Jamarye Joiner RECEIVING Jacob Cowing Tetairoa McMillan Michael Wiley Tanner McLachlan Dorian Singer Jonah Coleman Anthony Simpson Alex Lines Rayshon Luke PUNTING Kyle Ostendorop FIELD GOALS	7 1 1 2 2 Com 23 4 0 No. 7 4 4 4 4 4 4 3 2 1 1 1 1 1 1 1 1 1 1 1 1 1 1 1 1 1 1	13 2 0 0 Att 45 8 1 Yds. 38 69 54 51 39 8 8 8 1	0 8 25 Int 3 0 0 TD 1 0 0 0 0 0 0 0 0 0 0 0 0 0 0 0 0 0 0	2 -8 -25 Yds 220 56 0 Long 10 27 16 30 21 5 8 8 1 Long 64	120 0	2 0 0 Long 30 27 0	2.0 (-8.0) (-12.5) Sacks 2 0			
Jonah Coleman DJ Wiltiams Jamarye Joiner TEAM Jayden de Laura Naah Fifita Jamarye Joiner RECEIVING Jacob Cowing Tetairoa McMillan Michael Wiley Tanner McLachlan Dorian Singer Jonah Coleman Anthony Simpson Alex Lines Rayshon Luke PUNTING Kyle Ostendorop FIELD GOALS Tyler Loop	7 1 1 2 Com 23 4 0 No. 7 4 4 4 3 2 1 1 1 No. 4 1 1 1 1 1 1 1 1 1 1 1 1 1 1 1 1 1 1	13 2 0 0 0 Att 45 8 1 1 Yds. 38 654 51 39 8 8 8 1 Yds. 45 197 Made 1	0 8 25 Int 3 0 0 TD 1 0 0 0 0 0 0 0 0 0 0 0	2 -8 -25 Yds 220 56 0	120 0 0 10 1 0 0	2 0 0 Long 30 27 0	2.0 [-8.0] (-12.5] Sacks 2 0			
Michael Wiley Jonah Coleman DJ Williams Jamarye Joiner TEAM Jayden de Laura PASSING Jayden de Laura Noah Fifita Jamarye Joiner RECEIVING Jacob Cowing Tetairoa McMillan Michael Wiley Tanner McLachlan Dorian Singer Jonah Coleman Anthony Simpson Alex Lines Rayshon Luke PUNTING Kyle Ostendorop FIELD GOALS Tyler Loop ALL RETURNS Treydan Stukes	7 1 1 2 2 Com 23 4 0 No. 7 4 4 4 4 3 2 1 1 1 1 1 1 1 1 1 1 1 1 1 1 1 1 1 1	13 2 0 0 0 Att 45 8 1 1 Yds. 38 69 51 39 8 8 8 1 1 Yds. 45 1 1 1 1 1 1 1 1 1 1 1 1 1 1 1 1 1 1 1	0 8 25 Int 3 0 0 TD 1 0 0 0 0 0 0 0 0 0 0 0	2 -8 -25 Yds 220 56 0 Long 10 27 16 30 21 5 8 8 8 1 Long 64	120 0	2 0 0 Long 30 27 0	2.0 [-8.0] (-12.5] Sacks 2 0 0	ed (ds. 1	Lg. 11	

Dawgs Take 39-17 Win Over ArizonaFacing its first road test of the season, Mississippi State emerged from the desert with a 39-17 win over Arizona. Bulldog quarterback Will Rogers threw for 313 yards and four touchdowns and running backs **Dillon Johnson** and **Jo'quavious Marks** combined to rush for 113 yards and a score to power the MSU offensive attack. Defensively, State forced three Arizona turnovers with three different Bulldogs recording interceptions as MSU kept the Wildcats at bay. Jalen Green, Emmanuel Forbes and Nathaniel Watson all had picks that halted Arizona drives. Two of the three interceptions led to Bulldog touchdowns on the ensuing possessions. A pair of Mississippi State receivers had a couple of touchdown receptions as Austin Williams and Caleb Ducking had two apiece. Ducking ended the game with a team-best seven receptions.

Rara Thomas led the way in receiving yardage with 63. In all, 10 different Bulldogs caught passes with half of them racking up more than 30 yards. State led the way for most of the evening. After Arizona found the end zone on its first possession, MSU responded with 15 unanswered first-quarter points. Marks put the Bulldogs on the board with a nine-yard rush midway through the first quarter and just over four minutes later – after Green's interception – Rogers delivered a nine-yard scoring toss to Ducking. Though MSU missed both extra point attempts on its first two scores, the Bulldogs were able to add a first-quarter field goal courtesy of **Ben** Raybon's 39-yarder. Raybon added a 22-yarder just before halftime. It gave Mississippi State an 18-10 lead at the intermission. The Bulldogs ultimately pulled away in the second half as they outscored the Wildcats 21-7 over the final two quarters. Rogers found Williams on touchdown passes in both the third and fourth periods. Williams' first score was a five-yard catch ahead of a four-yarder in the game's final quarter that came on a possession that started via Watson's pick. Ducking put the exclamation point on the victory with a two-yard touchdown reception with just over three minutes to play.

Miss	issippi S	tate	15	3	7	14	39	
Arizo	ona		7	3	7	0	17	
1st	12:57	ARI	Micha	el Wiley	34 yd ru	sh (Tyler l	Loop kick)	
	09:14	MS	Jo'qua	vious M	arks 9 yo	d rush (Ma	ssimo Biscardi kick missed)	
	05:27	MS	Caleb	Ducking	9 yd pas	ss from W	ill Rogers (Massimo Biscardi kick missed	J)
	00:40	MS	Ben R	aybon 39	yd field	goal		
2nd	12:55	ARI	Tyler l	.oop 43	/d field o	oal		
	00:33	MS	Ben R	aybon 22	yd field	goal		
3rd	10:45	MS	Austin	William	ıs 5 yd p	ass from V	Will Rogers (Ben Raybon kick)	
	07:37	ARI	J. Cov	ring 2 yd	pass fro	m Jayden	de Laura (Tyler Loop kick)	
4th	14:17	MS	Austin	William	ıs 4 yd p	ass from V	Will Rogers (Ben Raybon kick)	
	03:18	MS	Caleb	Ducking	2 yd pas	ss from W	ill Rogers (Ben Raybon kick)	

Team Stats

	MS	ARI	
FIRST DOWNS	27	19	
Rushing	9	3	
Passing	15	13	
Penalty	3	3	
NET YARDS RUSHING	106	40	
Rushing Attempts	24	22	
Average Per Rush	4.4	1.8	
Rushing Touchdowns	1	1	
Yards Gained Rushing	125	76	
Yards Lost Rushing	19	36	
NET YARDS PASSING	320	276	
Completions-Attempts-Int	40-49-1	27-54-3	
Average Per Attempt	6.5	5.1	
Average Per Completion	8.0	10.2	
Passing Touchdowns	4	1	
TOTAL OFFENSE YARDS	426	316	
Total offense plays	74	76	
Average Gain Per Play	5.8	4.2	
Fumbles: Number-Lost	2-2	0-0	
Penalties: Number-Yards	7-80	6-46	
PUNTS-YARDS	3-146	4-197	
KICKOFFS-YARDS	8-520	4-260	
Punt returns: Number-Yards-TD	2-29-0	0-0-0	
Kickoff returns: Number-Yds-TD	1-30-0	0-0-0	
Interceptions: Number-Yds-TD	3-80-0	1-11-0	
Fumble Returns: Number-Yds-TD	0-0-0	1-47-0	
Possession Time	36:57	23:03	
Third-Down Conversions	5 of 12	4 of 14	
Fourth-Down Conversions	1 of 1	1 of 4	
Red-Zone Scores-Chances	6-6	1-2	
Sacks By: Number-Yards	2-25	2-15	
PAT Kicks	3-5	2-2	
Field Goals	2-2	1-1	
Points off turnovers	13	10	

@HAILSTATEFB HAILSTATE.COM 19

GAME 3: MISSISSIPPI STATE AT LSU

Mississippi St LSU			16 31		Sept. 17, 2022 Tiger Stadium Baton Rouge, La. 98,520				
MISSISSIPPI STATE									
RUSHING	Att.	Gain	Lost	Net	TD	Long	Avg.		
Dillon Johnson	7	52	2	50	0	35	7.1		
Jo'quavious Marks	9	51	1	50	1	37	5.6		
Simeon Price	1	0	3	-3	0	0	(-3.0)		
Will Rogers	5	6	28	-22	0	6	(-4.4)		
PASSING	Com	Att	Int	Yds	TD	Long	Sacks		
Will Rogers	24	42	1	214	1	24	Jacks 4		
Witt Nogers	24	42	'	214		24	4		
RECEIVING	No.	Yds.	TD	Long					
Dillon Johnson	5	29	0	10					
Rara Thomas	4	67	1	24					
Caleb Ducking	4	33	0	16					
Lideatrick Griffin	3	32	0	18					
Rufus Harvey	3	22	Ō	18					
Jaden Walley	2	16	Ō	11					
Jamire Calvin	2	15	0	9					
Jo'quavious Marks	1	0	Û	Ó					
1	•	-	-	-					
PUNTING	No.	Yds.	Avg.	Long	120	TB			
George Georgopoulos	3	135	45.0	50	2	0			
Archer Trafford	3	133	44.3	48	2	0			
FIELD GOALS Ben Raybon	Att. 1	Made 1	Long 45	Kicks Made 4	5				
	Punts			Kickof	fe		Interce	nted	
ALL RETURNS	No.	Yds.	Lg.	No.	Yds.	Lg.	No.	Yds.	Lg.
Zavion Thomas	2	48	26	0	0	0	0	0	0
Austin Williams	1	-1	0	Ö	Û	Ö	Ö	Ö	0
Lideatrick Griffin	0	0	0	2	64	37	0	0	Ō
LSU									
RUSHING	Att.	Gain	Lost	Net	TD	Long	Avg.		
Jayden Daniels	16	107	14	93	1	20	5.8		
Armoni Goodwin	9	75	0	75	1	47	8.3		
John Emery Jr.	11	32	0	32	0	9	2.9		
Josh Williams	1	7	0	7	1	7	7.0		
TEAM	1	0	1	-1	0	0	(-1.0)		
PASSING	Com	A ++	Int	Vdo	TD	Lana	Cooko		
	Com 22	Att 37	Int O	Yds 210	עו 1	Long 27	Sacks 3		
Jayden Daniels	LL	3/	U	210	1	LI	J		
RECEIVING	No.	Yds.	TD	Long					
Malik Nahers	6	76	0	27					
Josh Williams	4	18	0	8					
Kayshon Boutte	3	31	Ō	18					
Jaray Jenkins	3	23	1	12					
Brian Thomas Jr.	2	22	Ō	15					
John Emery Jr.	2	15	0	10					
Armoni Goodwin	1	14	0	14					
Mason Taylor	1	11	0	11					
PUNTING Jay Bramblett	No.	Yds. 269	Avg. 44.8	Long 55	120	TB			
FIELD GOALS Damian Ramos	Att.	Made 1	Long 35	Kicks Made 3		·			
Damiuli Nulliud	'		00	riduc d	•				
	Punts			Kickof	fs		Interce	epted	
ALL RETURNS	No.	Yds.	Lg.	No.	Yds.	Lg.	No.	Yds.	Lg.
Gregory Calyton Jr.	1	1	1	0	0	0	0	0	0
Javen Nicholas	0	0	0	1	18	18	0	0	0
Jay Ward	0	0	0	0	0	0	1	19	19
,									

Bulldogs Drop 31-16 Decision At LSU
Mississippi State led for most of the game, but a late LSU surge was key as the Bulldogs fell to the Tigers 31-16. LSU scored three touchdowns in the fourth quarter to turn away State after the Bulldogs led by as many as 13 points over the course of the evening. Mississippi State built a 13-0 advantage courtesy of a pair of first-half scores. **Jo'quavious Marks** had a 37-yard touchdown run in the first quarter and **Rara Thomas** made a highlight-reel catch on a 13-yard pass from **Will Rogers** in the second to give MSU early momentum. State later added a 45-yard field goal from **Ben Raybon** in the third quarter, but it wasn't enough to hold off the Tigers. Marks and **Dillon Johnson** combined for an even 100 rushing yards. Both had runs of more than 30 yards and set new career longs — Johnson with a 35-yard rush and Marks with his 37-yarder. Rogers completed 24 of his 42 passes for 214 yards and a touchdown. He completed passes to eight different receivers. Thomas led the way for Bulldog pass catchers with his 67 yards receiving. Defensively, **Decamerion** Richardson and Nathaniel Watson tied for the team lead with 11 tackles apiece. Watson added a sack. Nathan Pickering and Tyrus Wheat also recorded sacks for State.

ıssıppı S	tate	6	7	3	U	16	
		0	7	3	21	31	
07:30	MS	Jo'qua	avious M	arks 37 y	/d rush (B	en Raybon	kick missed)
02:14	MS	Rara 1	homas 1	13 yd pas	s from Wi	ill Rogers ((Ben Raybon kick)
00:46	LSU	Jaray	Jenkins	8 yd pas:	s from Jay	/den Danie	ls (Damian Ramos kick)
10:56	LSU	Damia	ın Ramos	s 35 yd fi	eld goal		
06:31	MS	Ben R	aybon 45	yd field	goal		
14:11	LSU	Jayde	n Daniel	s 3 yd rus	sh (Damia	n Ramos k	rick)
06:53	LSU	Josh V	Villiams	7 yd rus	h (Damiar	Ramos ki	ck)
04:50	LSU	Armor	ni Goodw	in 47 yd 1	rush (Dam	nian Ramos	s kick)
	07:30 02:14 00:46 10:56 06:31 14:11 06:53	02:14 MS 00:46 LSU 10:56 LSU 06:31 MS 14:11 LSU 06:53 LSU	0 07:30 MS Jo'qua 02:14 MS Rara T 00:46 LSU Jaray 10:56 LSU Damia 06:31 MS Ben R 14:11 LSU Jayde 06:53 LSU Josh N	0 7 07:30 MS Jo'quavious M 02:14 MS Rara Thomas 1 00:46 LSU Jaray Jenkins 10:56 LSU Damian Ramo: 06:31 MS Ben Raybon 45 14:11 LSU Jayden Daniel: 06:53 LSU Josh Williams	0 7 3 07:30 MS Jo'quavious Marks 37 y 02:14 MS Rara Thomas 13 yd pas 00:46 LSU Jaray Jenkins 8 yd pas 10:56 LSU Damian Ramos 35 yd fi 06:31 MS Ben Raybon 45 yd field 14:11 LSU Jayden Daniels 3 yd rus 06:53 LSU Josh Williams 7 yd rus	0 7 3 21 07:30 MS Jo'quavious Marks 37 yd rush (B 02:14 MS Rara Thomas 13 yd pass from W 00:46 LSU Jaray Jenkins 8 yd pass from Jay 10:56 LSU Damian Ramos 35 yd field goal 06:31 MS Ben Raybon 45 yd field goal 14:11 LSU Jayden Daniels 3 yd rush (Damian 06:53 LSU Josh Williams 7 yd rush (Damian	0 7 3 21 31 07:30 MS Jo'quavious Marks 37 yd rush (Ben Raybon 02:14 MS Rara Thomas 13 yd pass from Will Rogers I 00:46 LSU Jaray Jenkins 8 yd pass from Jayden Danie 10:56 LSU Damian Ramos 35 yd field goal 06:31 MS Ben Raybon 45 yd field goal 14:11 LSU Jayden Daniels 3 yd rush (Damian Ramos ki 06:53 LSU Josh Williams 7 yd rush (Damian Ramos ki

Team Stats

	MS	LSU
FIRST DOWNS	15	20
Rushing	6	8
Passing	9	11
Penalty	0	1
NET YARDS RUSHING	75	206
Rushing Attempts	22	38
Average Per Rush	3.4	5.4
Rushing Touchdowns	1	3
Yards Gained Rushing	109	221
Yards Lost Rushing	34	15
NET YARDS PASSING	214	210
Completions-Attempts-Int	24-42-1	22-37-0
Average Per Attempt	5.1	5.7
Average Per Completion	8.9	9.5
Passing Touchdowns	1	1
TOTAL OFFENSE YARDS	289	416
Total offense plays	64	75
Average Gain Per Play	4.5	5.5
Fumbles: Number-Lost	2-1	1-1
Penalties: Number-Yards	3-40	7-39
PUNTS-YARDS	6-268	6-269
KICKOFFS-YARDS	4-258	6-361
Punt returns: Number-Yards-TD	3-47-0	1-1-0
Kickoff returns: Number-Yds-TD	2-64-0	1-18-0
Interceptions: Number-Yds-TD	0-0-0	1-19-0
Fumble Returns: Number-Yds-TD	0-0-0	0-0-0
Possession Time	27:18	32:42
Third-Down Conversions	3 of 14	6 of 15
Fourth-Down Conversions	1 of 4	1 of 2
Red-Zone Scores-Chances	1-1	4-4
Sacks By: Number-Yards	3-12	4-28
PAT Kicks	1-2	4-4
Field Goals	1-1	1-1
Points off turnovers	0	7

21

GAME 4: MISSISSIPPI STATE VS. BOWLING GREEN

Bowling Green Mississippi Sta				14 45		Dav	t. 24, 202 id Wade S rkville, Mi 376	Stadium	
MISSISSIPPI STATE									
RUSHING	Att.	Gain	Lost	Net	TD	Long	Avg.		
Dillon Johnson	4	57	0	57	0	40	14.2		
J.J. Jernighan	1	6	0	6	0	6	6.0		
Simeon Price	3	4	1	3	0	2	1.0		
Sawyer Robertson	1	0	8	-8	0	0	(-8.0)		
Will Rogers	2	0	13	-13	0	0	(-6.5)		
PASSING	Com	Att	Int	Yds	TD	Long	Sacks		
Will Rogers	39	50	0	409	6	Long 32	Jacks 1		
Sawyer Robertson	3	4	0	11	n	7	1		
Dawyer Nubertsun	J	4	U	11	U	,	1		
RECEIVING	No.	Yds.	TD	Long					
Caleb Ducking	7	96	2	26					
Lideatrick Griffin	6	57	1	21					
Rufus Harvey	5	51	Ò	16					
Dillon Johnson	4	21	Û	13					
Jamire Calvin	4	17	1	8					
Simeon Price	3	49	1	32					
Jaden Walley	3	39	1	22					
Scoobie Ford	3	20	0	17					
Justin Robinson	2	20	0	11					
Austin Williams	2	19	0	13					
Antonio Harmon	1	15	0	15					
Rara Thomas	1	14	0	14					
J.J. Jernighan	1	7	0	2					
J.J. Jennynan	1	L	U	L					
PUNTING	No.	Yds.	Avg.	Long	120	TB			
George Georgopoulos	3	136	45.3	47	2	1			
Archer Trafford	1	43	43.0	43	Ō	Ô			
alonor marrora			.0.0		•	Ü			
FIELD GOALS Ben Raybon	Att. 1	Made 1	Long 53	Kicks Made 5	3				
	Punts			Kickof	fs		Interce	pted	
ALL RETURNS	No.	Yds.	Lg.	No.	Yds.	Lg.	No.	Yds.	Lg.
Zavion Thomas	2	7	5	1	21	21	0	0	0
Lideatrick Griffin	0	0	0	2	70	42	0	0	0
Shawn Preston Jr.	0	0	0	0	0	0	1	20	20
BOWLING GREEN									
RUSHING	Att.	Gain	Lost	Net	TD	Long	Avg.		
Jaylen Jennings	6	28	0	28	0	8	4.7		
Jaison Patterson	7	23	0	23	0	9	3.3		
Januari i accoluuli		ZJ			U	7	0.0		
	5	20	0	20	Ō	9	4.0		
Nick Mosley Ta'ron Keith	3	20 6	0	20 5		9	4.0 1.7		
Nick Mosley Ta'ron Keith		20			0	9	4.0		
Nick Mosley Ta'ron Keith PaSean Wimberly	3	20 6	1	5	0	9	4.0 1.7		
Nick Mosley Ta'ron Keith PaSean Wimberly Camden Orth	3	20 6 10 12	1	5 4 -2	0 0 0 0	9 5 10 7	4.0 1.7 1.3 (-0.40		
Nick Mosley Ta'ron Keith PaSean Wimberly Camden Orth	3 3 5 Com	20 6 10 12 Att	1 6 14 Int	5 4 -2 Yds	0 0 0 0	9 5 10 7 Long	4.0 1.7 1.3 (-0.40 Sacks		
Nick Mosley Ta'ron Keith PaSean Wimberly Camden Orth	3 5	20 6 10 12	1 6 14	5 4 -2	0 0 0 0	9 5 10 7	4.0 1.7 1.3 (-0.40		
Nick Mosley Fa'ron Keith PaSean Wimberly Camden Orth PASSING Camden Orth	3 3 5 Com 17	20 6 10 12 Att 28	1 6 14 Int 1	5 4 -2 Yds 172	0 0 0 0	9 5 10 7 Long	4.0 1.7 1.3 (-0.40 Sacks		
Nick Mosley Ta'ron Keith PaSean Wimberly Camden Orth PASSING Camden Orth RECEIVING	3 3 5 Com 17	20 6 10 12 Att 28 Yds.	1 6 14 Int 1	5 4 -2 Yds 172 Long	0 0 0 0	9 5 10 7 Long	4.0 1.7 1.3 (-0.40 Sacks		
Nick Mosley Fa'ron Keith PaSean Wimberly Camden Orth PASSING Camden Orth RECEIVING Harold Fannin Jr.	3 3 5 Com 17 No. 5	20 6 10 12 Att 28 Yds. 49	1 6 14 Int 1 TD 1	5 4 -2 Yds 172 Long 23	0 0 0 0	9 5 10 7 Long	4.0 1.7 1.3 (-0.40 Sacks		
Nick Mosley Ta'ron Keith PaSean Wimberly Camden Orth PASSING Camden Orth RECEIVING Harold Fannin Jr. Tyrone Broden	3 3 5 Com 17 No. 5	20 6 10 12 Att 28 Yds. 49	1 6 14 Int 1 TD 1	5 4 -2 Yds 172 Long 23 25	0 0 0 0	9 5 10 7 Long	4.0 1.7 1.3 (-0.40 Sacks		
Nick Mosley Ta'ron Keith PaSean Wimberly Camden Orth PASSING Camden Orth RECEIVING Harold Fannin Jr. Tyrone Broden Odieu Hiliare	3 3 5 Com 17 No. 5 2	20 6 10 12 Att 28 Yds. 49 30 21	1 6 14 Int 1 TD 1 1	5 4 -2 Yds 172 Long 23 25 19	0 0 0 0	9 5 10 7 Long	4.0 1.7 1.3 (-0.40 Sacks		
Nick Mosley Ta'ron Keith PaSean Wimberly Camden Orth PASSING Camden Orth RECEIVING Harold Fannin Jr. Tyrone Broden Odieu Hiliare CJ Lewis	3 3 5 Com 17 No. 5 2 2	20 6 10 12 Att 28 Yds. 49 30 21	1 6 14 Int 1 TD 1 1 0 0 0	5 4 -2 Yds 172 Long 23 25 19 6	0 0 0 0	9 5 10 7 Long	4.0 1.7 1.3 (-0.40 Sacks		
Nick Mosley Ta'ron Keith PaSean Wimberly Camden Orth PASSING Camden Orth RECEIVING Harold Fannin Jr. Tyrone Broden Odieu Hiliare CJ Lewis Ta'ron Keith	3 3 5 Com 17 No. 5 2 2 2	20 6 10 12 Att 28 Yds. 49 30 21 11 6	1 6 14 Int 1 TD 1 1 0 0	5 4 -2 Yds 172 Long 23 25 19 6	0 0 0 0	9 5 10 7 Long	4.0 1.7 1.3 (-0.40 Sacks		
Nick Mosley Ta'ron Keith PaSean Wimberly Camden Orth PASSING Camden Orth RECEIVING Harold Fannin Jr. Tyrone Broden Odieu Hiliare CJ Lewis Ta'ron Keith Andrew Bench	3 3 5 Com 17 No. 5 2 2 2 2	20 6 10 12 Att 28 Yds. 49 30 21 11 6 31	1 6 14 Int 1 TD 1 1 0 0 0 0 0 0	5 4 -2 Yds 172 Long 23 25 19 6 6 6 31	0 0 0 0	9 5 10 7 Long	4.0 1.7 1.3 (-0.40 Sacks		
Nick Mosley Ta'ron Keith PaSean Wimberly Camden Orth PASSING Camden Orth RECEIVING Harold Fannin Jr. Tyrone Broden Odieu Hiliare CJ Lewis Ta'ron Keith Andrew Bench Griffin Little	3 3 5 Com 17 No. 5 2 2 2 2 2 1	20 6 10 12 Att 28 Yds. 49 30 21 11 6 31 13	1 6 14 Int 1 TD 1 1 0 0 0 0 0 0 0 0	5 4 -2 Yds 172 Long 23 25 19 6 6 31	0 0 0 0	9 5 10 7 Long	4.0 1.7 1.3 (-0.40 Sacks		
Nick Mosley Faron Keith PaSean Wimberly Camden Orth PASSING Camden Orth RECEIVING Harold Fannin Jr. Flyrone Broden Odieu Hiliare CJ Lewis Faron Keith Andrew Bench Oriffin Little Cavon Croom	3 3 5 Com 17 No. 5 2 2 2 2 2 1 1	20 6 10 12 Att 28 Yds. 49 30 21 11 6 31 13 7	1 6 14 Int 1 TD 1 1 0 0 0 0 0 0 0 0 0 0	5 4 -2 Yds 172 Long 23 25 19 6 6 31 13 7	0 0 0 0	9 5 10 7 Long	4.0 1.7 1.3 (-0.40 Sacks		
Nick Mosley Ta'ron Keith PaSean Wimberly Camden Orth PASSING Camden Orth RECEIVING Harold Fannin Jr. Tyrone Broden Odieu Hiliare CJ Lewis Ta'ron Keith Andrew Bench Oriffin Little Cavon Croom	3 3 5 Com 17 No. 5 2 2 2 2 2 1	20 6 10 12 Att 28 Yds. 49 30 21 11 6 31 13	1 6 14 Int 1 TD 1 1 0 0 0 0 0 0 0 0	5 4 -2 Yds 172 Long 23 25 19 6 6 31	0 0 0 0	9 5 10 7 Long	4.0 1.7 1.3 (-0.40 Sacks		
Nick Mosley Ta'ron Keith PaSean Wimberly Camden Orth PASSING Camden Orth RECEIVING Harold Fannin Jr. Tyrone Broden Odieu Hilliare CJ Lewis Ta'ron Keith Andrew Bench Griffin Little Cavon Croom Jaison Patterson	3 3 5 Com 17 No. 5 2 2 2 2 1 1 1	20 6 10 12 Att 28 Yds. 49 30 21 11 6 31 13 7	1 6 14 Int 1 TD 1 1 0 0 0 0 0 0 0 0 0 0 0 0	5 4 -2 Yds 172 Long 23 25 19 6 6 31 13 7	0 0 0 0 TD 2	9 5 10 7 Long 31	4.0 1.7 1.3 (-0.40 Sacks		
Nick Mosley Ta'ron Keith PaSean Wimberly Camden Orth PASSING Camden Orth RECEIVING Harold Fannin Jr. Tyrone Broden Odieu Hiliare CJ Lewis Ta'ron Keith Andrew Bench Griffin Little Cavon Croom Jaison Patterson	3 3 5 Com 17 No. 5 2 2 2 2 1 1 1 1	20 6 10 12 Att 28 Yds. 49 30 21 11 6 31 7 4 Yds.	1 6 14 Int 1 TD 1 1 0 0 0 0 0 0 0 0 0 0 0 0 0 0 0 0 0	5 4 -2 Yds 172 Long 23 25 19 6 6 6 31 13 7 4	0 0 0 0 TD 2	9 5 10 7 Long 31	4.0 1.7 1.3 (-0.40 Sacks		
Nick Mosley Ta'ron Keith PaSean Wimberly Camden Orth PASSING Camden Orth RECEIVING Harold Fannin Jr. Tyrone Broden Odieu Hiliare CJ Lewis Ta'ron Keith Andrew Bench Griffin Little Cavon Croom Jaison Patterson	3 3 5 Com 17 No. 5 2 2 2 2 1 1 1	20 6 10 12 Att 28 Yds. 49 30 21 11 6 31 13 7	1 6 14 Int 1 TD 1 1 0 0 0 0 0 0 0 0 0 0 0 0	5 4 -2 Yds 172 Long 23 25 19 6 6 31 13 7	0 0 0 0 TD 2	9 5 10 7 Long 31	4.0 1.7 1.3 (-0.40 Sacks		
Nick Mosley Ta'ron Keith PaSean Wimberly Camden Orth PASSING Camden Orth RECEIVING Harold Fannin Jr. Tyrone Broden Odieu Hillare CJ Lewis Ta'ron Keith Andrew Bench Griffin Little Cavon Croom Jaison Patterson PUNTING Sami Sir FIELD GOALS	3 3 5 Com 17 No. 5 2 2 2 2 1 1 1 1	20 6 10 12 Att 28 Yds. 49 30 21 11 6 31 7 4 Yds.	1 6 14 Int 1 TD 1 1 0 0 0 0 0 0 0 0 0 0 0 0 0 0 0 0 37.8	5 4 -2 Yds 172 Long 23 25 19 6 6 6 31 13 7 4	0 0 0 0 TD 2	9 5 10 7 Long 31	4.0 1.7 1.3 (-0.40 Sacks		
Nick Mosley Fa'ron Keith PaSean Wimberly Camden Orth PASSING Camden Orth RECEIVING Harold Fannin Jr. Flyrone Broden Dodieu Hilliare CJ Lewis Fa'ron Keith Andrew Bench Griffin Little Cavon Croom Jaison Patterson PUNTING Sami Sir	3 3 5 Com 17 No. 5 5 2 2 2 1 1 1 1 No. 8	20 6 10 12 Att 28 Yds. 49 30 21 11 6 31 13 7 4 Yds. 30 21 21 21 21 21 21 21 21 21 21 21 21 21	1 6 14 Int 1 TD 1 1 0 0 0 0 0 0 0 0 0 0 0 0 0 0 0 0 37.8	5 4 -2 Yds 172 Long 23 25 19 6 6 6 31 13 7 4 Long 52 Kicks	0 0 0 0 7 7 2	9 5 10 7 Long 31	4.0 1.7 1.3 (-0.40 Sacks 2		
Nick Mosley Taron Keith PaSean Wimberly Camden Orth PASSING Camden Orth RECEIVING Harold Fannin Jr. Tyrone Broden Odieu Hiliare CJ Lewis Taron Keith Andrew Bench Griffin Little Cavon Croom Jaison Patterson PUNTING Sami Sir FIELD GOALS None	3 3 5 Com 17 No. 5 5 2 2 2 1 1 1 1 No. 8 Att.	20 6 10 12 Att 28 Yds. 49 30 21 11 6 31 7 4 Yds. 49 30 Made	1 6 14 Int 1 TD 1 1 0 0 0 0 0 0 0 0 0 0 C Avg. 37.8 Long	5 4 -2 Yds 172 Long 23 25 19 6 6 6 31 13 7 4 Long 52 Kicks	0 0 0 0 7 7 2	9 5 10 7 Long 31	4.0 1.7 1.3 [-0.40] Sacks 2		
Nick Mosley Ta'ron Keith PaSean Wimberly Camden Orth PASSING Camden Orth RECEIVING Harold Fannin Jr. Tyrone Broden Odieu Hiliare CJ Lewis Ta'ron Keith Andrew Bench Granden Weith Little Cavon Croom Jaison Patterson PUNTING Sami Sir FIELD GOALS None	3 3 5 5 Com 17 No. 5 2 2 2 2 1 1 1 1 No. 8 Att.	20 6 10 12 Att 28 Yds. 49 30 21 11 6 31 13 7 4 Yds. Made	1 6 14 Int 1 TD 1 1 0 0 0 0 0 0 0 0 Avg. 37.8 Long	5 4 -2 Yds 172 Long 23 25 19 6 6 6 6 6 6 6 7 4 Long 52 Kicks	0 0 0 0 7 7 7 2	9 5 10 7 Long 31	1.7 1.3 (-0.40 Sacks 2	Yds.	Lg.
Nick Mosley Ta'ron Keith PaSean Wimberly Camden Orth PASSING Camden Orth RECEIVING Harold Fannin Jr. Tyrone Broden Odieu Hiliare CJ Lewis Ta'ron Keith Andrew Bench Griffin Little Cavon Croom Jaison Patterson PUNTING Sami Sir FIELD GOALS None ALL RETURNS Jhaylin Embry	3 3 5 Com 17 No. 5 2 2 2 2 1 1 1 No. 8 Att.	20 6 10 12 Att 28 Yds. 49 30 21 11 6 31 13 7 4 Yds. 302 Made	1 6 14 Int 1 TD 1 1 0 0 0 0 0 0 0 0 0 C	5 4 -2 Yds 172 Long 23 25 19 6 6 6 31 13 7 4 Long 52 Kicks	0	9 5 10 7 Long 31	1.7 1.3 (-0.40 Sacks 2	Yds.	0
Nick Mosley	3 3 5 5 Com 17 No. 5 2 2 2 2 1 1 1 1 No. 8 Att.	20 6 10 12 Att 28 Yds. 49 30 21 11 6 31 13 7 4 Yds. Made	1 6 14 Int 1 TD 1 1 0 0 0 0 0 0 0 0 Avg. 37.8 Long	5 4 -2 Yds 172 Long 23 25 19 6 6 6 6 6 6 6 7 4 Long 52 Kicks	0 0 0 0 7 7 7 2	9 5 10 7 Long 31	1.7 1.3 (-0.40 Sacks 2	Yds.	

Bulldogs Roll To 45 -14 Win Over Bowling GreenMississippi State got off to a fast start and didn't let up as the Bulldogs rolled to a 45-14 victory over Bowling Green at Davis Wade Stadium on Saturday. MSU scored 14 points in the first four minutes of the game, led 17-0 after the first quarter and controlled things from there. Bulldog quarterback **Will Rogers** tied his own single-game school record with six touchdown passes, and five different State targets caught at least one scoring toss to pace the Bulldog offense. **Caleb Ducking** led the way for MSU receivers as he caught seven passes for 96 yards and two touchdowns. **Simeon Price, Lideatrick Griffin, Jamire Calvin** and **Jaden Walley** also found the end zone on passes from Rogers. In all, 13 different Bulldogs caught passes with eight of those racking up 20 or more yards. **Dillon Johnson** led State on the ground, rushing for 57 yards. Included in that total was a 40-yard run that stands as a career long, as well as the longest rush of the head coach **Mike Leach** era at Mississippi State. Defensively, **Nathaniel Watson** paced MSU with a team-best 10 tackles, including a sack. Overall, the Bulldog defense allowed just 251 yards of offense to the Falcons

	ling Gree issippi S		0 17	7 14	0 7	7 7	14 45	
1st	13:07	MS	Caleb	Ducking	22 yd pa	ass from V	Will Rogers	(Ben Raybon kick)
1st	11:01	MS	Simeo	Price 3	2-yd pa	ss from W	/ill Rogers (I	Ben Raybon kick)
1st	02:59	MS	Ben Ra	ybon 53	yd field	goal		
2nd	08:55	BGS	Tyrone	Broden	25 yd pa	iss from C	Camden Orth	n (Mason Lawler kick)
2nd	06:18	MS	Caleb	Ducking	26 yd pa	ass from V	Will Rogers	(Ben Raybon kick)
2nd	02:49	MS	Jamire	Calvin 2	yd pas	s from Wi	ll Rogers (B	len Raybon kick)
3rd	11:10	MS	Lideatı	ick Griff	in 9 yd p	oass from	Will Rogers	s (Ben Raybon kick)
4th	14:55	BGS	Harold	Fannin .	Jr. 5 yd j	pass from	Camden Or	th (Mason Lawler kick)
4th	11:37	MS	Jaden	Walley 8	yd pass	s from Wi	ll Rogers (B	en Raybon kick)

Team Stats

	BGS	MSU
FIRST DOWNS	13	25
Rushing	4	3
Passing	7	21
Penalty	2	1
NET YARDS RUSHING	78	45
Rushing Attempts	29	11
Average Per Rush	2.7	4.1
Rushing Touchdowns	0	0
Yards Gained Rushing	99	67
Yards Lost Rushing	21	22
NET YARDS PASSING	172	420
Completions-Attempts-Int	17-28-1	42-54-0
Average Per Attempt	6.1	7.8
Average Per Completion	10.1	10.0
Passing Touchdowns	2	6
TOTAL OFFENSE YARDS	250	465
Total offense plays	57	65
Average Gain Per Play	4.4	7.2
Fumbles: Number-Lost	2-0	2-0
Penalties: Number-Yards	5-40	3-30
PUNTS-YARDS	8-302	4-179
KICKOFFS-YARDS	3-184	8-517
Punt returns: Number-Yards-TD	2-8-0	2-7-0
Kickoff returns: Number-Yds-TD	2-36-0	3-91-0
Interceptions: Number-Yds-TD	0-0-0	1-20-0
Fumble Returns: Number-Yds-TD	0-0-0	0-0-0
Possession Time	32:48	27:12
Third-Down Conversions	3 of 12	4 of 11
Fourth-Down Conversions	0 of 0	2 of 2
Red-Zone Scores-Chances	1-1	3-3
Sacks By: Number-Yards	2-17	2-13
PAT Kicks	2-2	6-6
Field Goals	0-0	1-1
Points off turnovers	0	0

@HAILSTATEFB HAILSTATE.COM

GAME 5: MISSISSIPPI STATE VS. NO. 17 TEXAS A&M

No. 17 Texas Mississippi S		-	24 42		Oct. 1, 2022 David Wade Stadium Starkville, Miss. 51,930				
MISSISSIPPI STA									
RUSHING	Att.	Gain	Lost	Net	TD 1	Long	Avg.		
Dillon Johnson	14 7	69 54	1 0	68 54	1 0	16 26	4.9		
Jo'quavious Marks Simeon Price	3	23	1	22	0	19	7.7		
SIIIIEUII FIICE	J	ZJ	ı	LL	U	17	7.3		
PASSING	Com	Att	Int	Yds	TD	Long	Sacks		
Will Rogers	31	45	0	329	3	75	0		
RECEIVING	No.	Yds.	TD	Long					
Justin Robinson	6	50	0	18					
Rara Thomas	5	134	1	75					
Rufus Harvey	5	41	1	16					
Dillon Johnson	4	27	0	14					
Jo'quavious Marks	4	20	0	7					
Lideatrick Griffin	3	29	0	27					
Caleb Ducking	3	14	1	7					
Austin Williams	1	14	0	14					
PUNTING	No.	Yds.	Avg.	Long	120	TB			
George Georgopoulos	2	73	36.5	38	1	0			
Archer Trafford	1	34	34.0	34	1	0			
FIELD GOALS	Att.	Made	Long	Kicks					
Ben Raybon	1	0		Missed	39				
	Punts			Kickof	fs		Interce	oted	
ALL RETURNS	No.	Yds.	Lg.	No.	Yds.	Lg.	No.	Yds.	Lg.
Zavion Thomas	1	5	5	0	0	0	0	0	0
ideatrick Griffin	0	0	0	1	15	15	0	0	0
Emmanuel Forbes	0	0	Û	Ò	0	0	7	33	33
TEXAS A&M	Att.	Gain	Lost	Net	TD	Long	Avg.		
Devon Achane	16	116	5	111	Ó	20	6.9		
LJ Johnson, Jr.	3	25	Ō	25	1	14	8.3		
		14	0	14	1	10	7.0		
Havnac Kinn	2								
	2				N	2	7 11		
Le'Veon Moss	1	2	Ō	2	0	2	2.0		
Le'Veon Moss Evan Stewart					0 0	2 0 7	[-1.0] [-1.9]		
Le'Veon Moss Evan Stewart Max Johnson	1 1 8	0 17	0 1 32	-1 -15	0	7	[-1.0] [-1.9]		
Le Veon Moss Evan Stewart Max Johnson PASSING	1 1 8 Com	2 0 17 Att	0 1 32 Int	2 -1 -15 Yds	0 0 TD	7 Long	[-1.0] [-1.9] Sacks		
Le'Veon Moss Evan Stewart Max Johnson PASSING Max Johnson	1 1 8	0 17	0 1 32	-1 -15	0	7	[-1.0] [-1.9]		
e-Veon Moss Evan Stewart Max Johnson PASSING Max Johnson Haynes King	1 1 8 Com 19	2 0 17 Att 26 13	0 1 32 Int 0 2	2 -1 -15 Yds 203 49	0 0 TD 1	0 7 Long 36	[-1.0] [-1.9] Sacks		
Le'Veon Moss Evan Stewart Max Johnson PASSING Max Johnson Haynes King RECEIVING	1 1 8 Com 19 6	2 0 17 Att 26 13 Yds.	0 1 32 Int 0 2	2 -1 -15 Yds 203 49 Long	0 0 TD 1	0 7 Long 36	[-1.0] [-1.9] Sacks		
Le'Veon Moss Evan Stewart Max Johnson PASSING Max Johnson Haynes King RECEIVING Mosse Muhammad III	1 1 8 Com 19 6 No.	2 0 17 Att 26 13 Yds. 119	0 1 32 Int 0 2	2 -1 -15 Yds 203 49 Long 36	0 0 TD 1	0 7 Long 36	[-1.0] [-1.9] Sacks		
Le'Veon Moss Evan Stewart Max Johnson PASSING Max Johnson Haynes King RECEIVING Moose Muhammad III Devon Achane	1 1 8 Com 19 6 No. 6	2 0 17 Att 26 13 Yds. 119 21	0 1 32 Int 0 2 TD 1	2 -1 -15 Yds 203 49 Long 36 9	0 0 TD 1	0 7 Long 36	[-1.0] [-1.9] Sacks		
Le'Veon Moss Evan Stewart Max Johnson PASSING Max Johnson Haynes King RECEIVING Moose Muhammad III Devon Achane Evan Stewart	1 1 8 Com 19 6 No. 6 6	2 0 17 Att 26 13 Yds. 119 21 56	0 1 32 Int 0 2 TD 1 0	2 -1 -15 Yds 203 49 Long 36 9 26	0 0 TD 1	0 7 Long 36	[-1.0] [-1.9] Sacks		
Le'Veon Moss Evan Stewart Max Johnson PASSING Max Johnson Haynes King RECEIVING Moose Muhammad III Devon Achane Evan Stewart Chris Marshall	1 1 8 Com 19 6 No. 6 6 5	2 0 17 Att 26 13 Yds. 119 21 56 27	0 1 32 Int 0 2 TD 1 0 0	2 -1 -15 Yds 203 49 Long 36 9 26 12	0 0 TD 1	0 7 Long 36	[-1.0] [-1.9] Sacks		
Le'Veon Moss Evan Stewart Max Johnson PASSING Max Johnson Haynes King RECEIVING Moose Muhammad III Devon Achane Evan Stewart Chris Marshall Donovan Green	1 1 8 Com 19 6 No. 6 6	2 0 17 Att 26 13 Yds. 119 21 56 27	0 1 32 Int 0 2 TD 1 0 0	2 -1 -15 Yds 203 49 Long 36 9 26 12	0 0 TD 1	0 7 Long 36	[-1.0] [-1.9] Sacks		
e'Veon Moss Evan Stewart Max Johnson PASSING Max Johnson laynes King RECEIVING Moose Muhammad III Devon Achane Evan Stewart This Marshall Jonovan Green	1 1 8 Com 19 6 No. 6 6 5	2 0 17 Att 26 13 Yds. 119 21 56 27	0 1 32 Int 0 2 TD 1 0 0	2 -1 -15 Yds 203 49 Long 36 9 26 12	0 0 TD 1	0 7 Long 36	[-1.0] [-1.9] Sacks		
Le'Veon Moss Evan Stewart Max Johnson PASSING Max Johnson Haynes King RECEIVING Moose Muhammad III Devon Achane Evan Stewart Chris Marshall Donovan Green Devin Price PUNTING	1 1 8 Com 19 6 No. 6 6 5 4 2 2	2 0 17 Att 26 13 Yds. 119 21 56 27 19 10 Yds.	0 1 32 Int 0 2 TD 1 0 0 0	2 -1 -15 Yds 203 49 Long 36 9 26 12 15 5 Long	0 0 TD 1 0	0 7 Long 36 26	[-1.0] [-1.9] Sacks		
Le'Veon Moss Evan Stewart Max Johnson PASSING Max Johnson Haynes King RECEIVING Moose Muhammad III Devon Achane Evan Stewart Chris Marshall Donovan Green Devin Price	1 1 8 Com 19 6 No. 6 6 5 4 2	2 0 17 Att 26 13 Yds. 119 21 56 27 19	0 1 32 Int 0 2 TD 1 0 0 0	2 -1 -15 Yds 203 49 Long 36 9 26 12 15	0 0 TD 1 0	0 7 Long 36 26	[-1.0] [-1.9] Sacks		
Le'Veon Moss Evan Stewart Max Johnson PASSING Max Johnson Haynes King RECEIVING Moose Muhammad III Devon Achane Evan Stewart Donovan Green Devin Price PUNTING Was Stewart Wik Constantinou	1 1 8 Com 19 6 No. 6 6 5 4 2 2	2 0 17 Att 26 13 Yds. 119 21 56 27 19 10 Yds.	0 1 32 Int 0 2 TD 1 0 0 0	2 -1 -15 Yds 203 49 Long 36 9 26 12 15 5 Long	0 0 TD 1 0	0 7 Long 36 26	[-1.0] [-1.9] Sacks		
Le'Veon Moss Evan Stewart Max Johnson PASSING Max Johnson Haynes King RECEIVING Moose Muhammad III Devon Achane Evan Stewart Donovan Green Devin Price PUNTING Wik Constantinou FIELD GOALS	1 1 8 8 Com 19 6 No. 6 6 5 4 2 2 No. 3	2 0 17 Att 26 13 Yds. 119 21 56 27 19 10 Yds.	0 1 32 Int 0 2 TD 1 0 0 0 0 0 0 0 0	2 -1 -15 Yds 203 49 Long 36 9 26 12 15 5 Long 40 Kicks	0 0 TD 1 0	0 7 Long 36 26	[-1.0] [-1.9] Sacks		
Le'Veon Moss Evan Stewart Max Johnson PASSING Max Johnson Haynes King RECEIVING Moose Muhammad III Devon Achane Evan Stewart Donovan Green Devin Price PUNTING Wik Constantinou FIELD GOALS	1 1 8 8 Com 19 6 No. 6 6 5 4 2 2 No. 3 Att.	2 0 17 Att 26 13 Yds. 119 21 56 27 19 10 Yds. 118 Made	0 1 32 Int 0 2 TD 1 0 0 0 0 0 0 0 0 0 0 0 0 0 0 0 0 0 0	2 -1 -15 Yds 203 49 Long 36 9 26 12 15 5 Long 40 Kicks	0 0 TD 1 0	0 7 Long 36 26	[-1.0] [-1.9] Sacks	oted	
Le'Veon Moss Evan Stewart Max Johnson PASSING Max Johnson Haynes King RECEIVING Moose Muhammad III Devon Achane Evan Stewart Chris Marshall Donovan Green Devin Price PUNTING Wik Constantinou FIELD GOALS Randy Bond	1 1 8 8 Com 19 6 No. 6 6 5 4 2 2 No. 3 Att. 2	2 0 17 Att 26 13 Yds. 119 21 56 27 19 10 Yds. 118 Made	1 32 Int 0 2 Int 0 0 0 0 0 0 0 0 0 0 0 0 0 0 0 0 0 0 0	2 -1 -15 Yds 203 49 Long 36 9 26 12 15 5 Long 40 Kicks Made 2	0 0 TD 1 0	0 7 Long 36 26 TB 0	[-1.0] [-1.9] Sacks 4 0	oted Yds.	Lg.
Le'Veon Moss Evan Stewart Max Johnson PASSING Max Johnson Haynes King RECEIVING Moose Muhammad III Devon Achane Evan Stewart Chris Marshall Donovan Green Devin Price PUNTING Nik Constantinou FIELD GOALS Randy Bond ALL RETURNS	1 1 8 8 Com 19 6 No. 6 6 5 5 4 2 2 No. 3 Att. 2 Punts	2 0 17 Att 26 13 Yds. 119 21 56 27 19 10 Yds. 118 Made	0 1 32 Int 0 2 TD 1 0 0 0 0 0 0 0 0 0 0 0 0 0 0 0 0 0 0	2 -1 -15 Yds 203 49 Long 36 9 26 12 15 5 Long 40 Kicks Made 2	0 0 TD 1 0	0 7 Long 36 26	[-1.0] [-1.9] Sacks 4 0		Lg. 0
Haynes King Le'Veon Moss Evan Stewart Max Johnson PASSING Max Johnson Haynes King RECEIVING Mose Muhammad III Devon Achane Evan Stewart Chris Marshall Donovan Green Devin Price PUNTING Nik Constantinou FIELD GOALS Randy Bond ALL RETURNS Moose Muhammad III Devon Achane	1 1 8 8 Com 19 6 No. 6 6 5 4 2 2 No. 3 Att. 2 Punts No.	2 0 17 Att 26 13 Yds. 119 21 56 27 19 10 Yds. 118 Made 1	1 32 Int 0 2 TD 1 0 0 0 0 0 0 0 0 0 C 2 S 4 Long 24 Lg.	2 -1 -15 Yds 203 49 Long 36 9 26 115 5 Long 40 Kicks Made 2	0 0 TD 1 0	0 7 Long 36 26 TB 0	[-1.0] [-1.9] Sacks 4 0	Yds.	

Dawgs Dominant In 42-24 Win Over No. 17 AggiesMississippi State excelled on both sides of the football as the Bulldogs took down No. 17 Texas A&M by

a score of 42-24 at Davis Wade Stadium. MSU racked up 473 yards of total offense and State forced four turnovers to pave the way to another upset win over the Aggies. State has played a ranked A&M team five times since the Aggies joined the Southeastern Conference in 2012 and the Bulldogs have claimed victory in four of those five meetings. State ran for 144 yards - the team's second-highest single-game rushing yardage total in the Mike Leach era - and Will Rogers had his 17th career game with 300 or more yards passing. Receiver **Rara Thomas** had a banner day catching the football, setting a new career high with 134 receiving yards, as well as hauling in a career long 75-yard touchdown pass. **Decamerion Richardson** and **Jett Johnson** tied for the team lead with nine tackles each. The Bulldogs also recorded four sacks. The State defensive effort laid the foundation for the victory. The Bulldogs held the Aggies scoreless in the first half and MSU took a 14-0 lead into the locker room at the intermission. State led by at least 11 points the rest of the way and put the game away with multiple big second-half plays including a blocked field goal returned 50 yards for a score, the 75-yard touchdown pass to Thomas and a 33-yard pick-six from **Emmanuel Forbes**, who notched two interceptions in the game.

	17 Texas issippi S		0 0	0 14	10 7	14 21	24 42	
2nd	06:10	MS	Caleb	Ducking	5 yd pas	s from W	ill Rogers (I	Ben Raybon kick)
2nd	00:58	MS	Rufus	Harvey 4	yd pass	from Wil	l Rogers (B	en Raybon kick)
3rd	08:49	TAM	Randy	Bond 24	yd field	goal		•
3rd	05:02	MS	Decar	nerion Ri	chardson	50 yd bl	ocked field	goal return (Ben Raybon kick)
3rd	02:35	TAM	Moose	e Muham	mad III 1	8 yd pass	from Max .	Johnson (Randy Bond kick)
4th	12:42	MS	Dillon	Johnson	1 yd rus	h (Ben Ra	aybon kick)	•
4th	07:14	TAM	Hayne	s King 4	yd rush (Randy Bo	nd kick)	
4th	07:03	MS	Rara 1	Thomas 7	5 yd pas	s from W	ill Rogers (E	Ben Raybon kick)
4th	03:29	MS	Emma	nuel Fort	oes 33 yo	l intercep	tion return	(Ben Raybon kick)
4th	01:34	TAM	LJ Joh	nnson, Jr.	1 yd rus	h (Randy	Bond kick)	

Team Stats

	TAM	MSU	
FIRST DOWNS	27	22	
Rushing	11	6	
Passing	9	15	
Penalty	7	1	
NET YARDS RUSHING	136	144	
Rushing Attempts	31	24	
Average Per Rush	4.4	6.0	
Rushing Touchdowns	2	1	
Yards Gained Rushing	174	146	
Yards Lost Rushing	38	2	
NET YARDS PASSING	252	329	
Completions-Attempts-Int	25-39-2	31-45-0	
Average Per Attempt	6.5	7.3	
Average Per Completion	10.1	10.6	
Passing Touchdowns	1	3	
TOTAL OFFENSE YARDS	388	473	
Total offense plays	70	69	
Average Gain Per Play	5.5	6.9	
Fumbles: Number-Lost	3-2	1-1	
Penalties: Number-Yards	3-24	13-138	
PUNTS-YARDS	3-118	3-107	
KICKOFFS-YARDS	4-248	7-450	
Punt returns: Number-Yards-TD	2-22-0	1-5-0	
Kickoff returns: Number-Yds-TD	5-117-0	1-15-0	
Interceptions: Number-Yds-TD	0-0-0	2-33-1	
Fumble Returns: Number-Yds-TD	1-9-0	1-6-0	
Possession Time	31:12	28:48	
Third-Down Conversions	2 of 9	5 of 11	
Fourth-Down Conversions	1 of 2	2 of 2	
Red-Zone Scores-Chances	4-6	3-3	
Sacks By: Number-Yards	0-0	4-32	
PAT Kicks	3-3	6-6	
Field Goals	1-2	0-1	
Points off turnovers	0	14	

23

GAME 6: MISSISSIPPI STATE VS. ARKANSAS

Arkansas No. 23 Missis	sippi	Sta		17 40		Dav	. 8, 2022 id Wade S rkville, Mi 349		
MISSISSIPPI STAT	E Att.	Gain	Lost	Net	TD	Long	Aug		
Dillon Johnson	A tt. 16	89	LUSI ()	Net 89	1 U	Long 30	Avg. 5.6		
Jo'quavious Marks	16	52	0	52	1	7	3.2		
J.J. Jernighan	3	13	0	13	Ö	7	4.3		
Simeon Price	1	8	0	8	0	8	8.0		
PASSING	Com	Att	Int	Yds	TD	Long	Sacks		
Will Rogers	32	49	0	406	3	38	0		
RECEIVING	No.	Yds.	TD	Long					
Jo'quavious Marks	11	80	0	16					
Caleb Ducking	4	50	1	33					
Dillon Johnson	3	60	0	38					
Rufus Harvey	3	42	0	20					
Austin Williams	3	42	1	20					
Jordan Mosley	2	43 27	1	28					
Jaden Walley Lideatrick Griffin	1	33	0	33					
Justin Robinson	1	11	0	11					
Scoobie Ford	1	9	0	9					
Rara Thomas	1	9	0	9					
PUNTING	No.	Yds.	Avg.	Long	120	ТВ			
Archer Trafford	2	87	43.5	46	1	0			
George Georgopoulos	1	44	44.0	44	0	0			
FIELD GOALS Ben Raybon	Att. 1	Made 0	Long 	Kicks Missed	40				
	Punts			Kickof			Interce		
ALL RETURNS	No.	Yds.	Lg.	No.	Yds.	Lg.	No.	Yds.	Lg.
Zavion Thomas	No. 2	Yds. 7	12	No. 0	Yds. O	0	No. O	Yds.	0
Zavion Thomas Lideatrick Griffin	No. 2	Yds. 7	12 0	No. 0 2	Yds. 0 64	0 33	No. 0	Yds. O	0
Zavion Thomas	No. 2	Yds. 7	12	No. 0	Yds. O	0	No. O	Yds.	0
Zavion Thomas Lideatrick Griffin Jackie Matthews Emmanuel Forbes	No. 2 0	Yds. 7 0 0	12 0 0	No. 0 2 0	Yds. 0 64 0	0 33 0	No. 0 0 1	Yds. 0 0 7	0 0 7
Zavion Thomas Lideatrick Griffin Jackie Matthews Emmanuel Forbes ARKANSAS	No. 2 0 0	Yds. 7 0 0 0	12 0 0	No. 0 2 0 0	Yds. 0 64 0	0 33 0 0	No. 0 0 1	Yds. 0 0 7	0 0 7
Zavion Thomas Lideatrick Griffin Jackie Matthews Emmanuel Forbes ARKANSAS RUSHING	No. 2 0 0 0 0	Yds. 7 0 0 0 0 Gain	12 0 0 0	No. 0 2 0 0	Yds. 0 64 0 0	0 33 0 0	No. 0 0 1 1	Yds. 0 0 7	0 0 7
Zavion Thomas Lideatrick Griffin Jackie Matthews Emmanuel Forbes ARKANSAS RUSHING Malik Hornsby	No. 2 0 0 0 0 Att. 8	Yds. 7 0 0 0 0 0 0 0 0 0 0 0 0 0 0 0 0 0 0	12 0 0 0 0	No. 0 2 0 0 0 Net	Yds. 0 64 0 0	0 33 0 0 0 Long 52	No. 0 0 1 1 1 Avg. 14.2	Yds. 0 0 7	0 0 7
Zavion Thomas Lideatrick Griffin Jackie Matthews Emmanuel Forbes ARKANSAS RUSHING Malik Hornsby Raheim Sanders	No. 2 0 0 0 0 Att. 8 20	Yds. 7 0 0 0 0 0 Gain 116 86	12 0 0 0 0 Lost 2	No. 0 2 0 0 0 Net 114 86	Yds. 0 64 0 0 0 TD 0 1	0 33 0 0 0 Long 52	No. 0 0 1 1 1 Avg. 14.2 4.3	Yds. 0 0 7	0 0 7
Zavion Thomas Lideatrick Griffin Jackie Matthews Emmanuel Forbes ARKANSAS RUSHING Malik Hornsby	No. 2 0 0 0 0 Att. 8	Yds. 7 0 0 0 0 0 0 0 0 0 0 0 0 0 0 0 0 0 0	12 0 0 0 0	No. 0 2 0 0 0 Net	Yds. 0 64 0 0	0 33 0 0 0 Long 52	No. 0 0 1 1 1 Avg. 14.2	Yds. 0 0 7	0 0 7
Zavion Thomas Lideatrick Griffin Jackie Matthews Emmanuel Forbes ARKANSAS RUSHING Malik Hornsby Raheim Sanders Rashod Dubinion	No. 2 0 0 0 0 0 0 Att. 8 20 7	Yds. 7 0 0 0 0 0 Gain 116 86 30	12 0 0 0 Lost 2	No. 0 2 0 0 0 Net 114 86 28	Yds. 0 64 0 0 0 TD 0 1 0	0 33 0 0 0 Long 52 12	No. 0 1 1 1 Avg. 14.2 4.3 4.0	Yds. 0 0 7	0 0 7
Zavion Thomas Lideatrick Griffin Jackie Matthews Emmanuel Forbes ARKANSAS RUSHING Malik Hornsby Raheim Sanders Rashod Dubinion AJ Green	No. 2 0 0 0 0 Att. 8 20 7 6	Yds. 7 0 0 0 0 0 Gain 116 86 30 14	12 0 0 0 0 Lost 2 0	No. 0 2 0 0 0 Net 114 86 28 14	Yds. 0 64 0 0 TD 0 1 0 0	33 0 0 Long 52 12 12 5	No. 0 0 1 1 1 1 4.2 4.3 4.0 2.3	Yds. 0 0 7	0 0 7
Zavion Thomas Lideatrick Griffin Jackie Matthews Emmanuel Forbes ARKANSAS RUSHING Malik Hornsby Raheim Sanders Rashod Dubinion AJ Green Jadon Haselwood	No. 2 0 0 0 0 0 Att. 8 20 7 6 1	Yds. 7 0 0 0 0 0 0 0 0 0 0 0 0 0 0 0 0 0 0	12 0 0 0 0 Lost 2 0 2	No. 0 2 0 0 0 Net 114 86 28 14 8	Yds. 0 64 0 0 TD 0 0 0 0 0	0 33 0 0 0 Long 52 12 12 5	No. 0 0 1 1 1 1 1 1 1 1 1 1 1 1 1 1 1 1 1	Yds. 0 0 7	0 0 7
Zavion Thomas Lideatrick Griffin Jackie Matthews Emmanuel Forbes ARKANSAS RUSHING Malik Hornsby Raheim Sanders Rashod Dubinion AJ Green Jadon Haselwood Dominique Johnson	No. 2 0 0 0 0 0 Att. 8 20 7 6 1 1 1 1 Com	Yds. 7 0 0 0 Gain 116 86 30 14 8 0 0	12 0 0 0 0 Lost 2 0 2 0 0 0	No. 0 2 0 0 0 Net 114 86 28 14 8 0 (-9)	7ds. 0 64 0 0 1 1 0 0 0 1 1 0 0 0 1 TD	0 33 0 0 0 Long 52 12 12 5 8 0	Avg. 14.2 4.3 4.0 2.3 8.0 0.0 (-9.0)	Yds. 0 0 7	0 0 7
Zavion Thomas Lideatrick Griffin Jackie Matthews Emmanuel Forbes ARKANSAS RUSHING Malik Hornsby Raheim Sanders Rashod Dubinion AJ Green Jadon Haselwood Dominique Johnson Cade Fortin PASSING Malik Hornsby	No. 2 0 0 0 0 0 0 0 0 0 0 0 0 0 0 0 0 0 0	Yds. 7 0 0 0 Gain 116 86 30 14 8 0 0 Att 17	12 0 0 0 0 Lost 2 0 2 0 0 0	No. 0 2 0 0 0 Net 114 86 28 14 8 0 (-9) Yds 234	Yds. 0	0 33 0 0 0 Long 52 12 12 5 8 0 0	No. 0 0 1 1 1 1 1 1 1 1 1 1 1 1 1 1 1 1 1	Yds. 0 0 7	0 0 7
Zavion Thomas Lideatrick Griffin Jackie Matthews Emmanuel Forbes ARKANSAS RUSHING Malik Hornsby Raheim Sanders Rashod Dubinion AJ Green Jadon Haselwood Dominique Johnson Cade Fortin PASSING	No. 2 0 0 0 0 0 Att. 8 20 7 6 1 1 1 1 Com	Yds. 7 0 0 0 Gain 116 86 30 14 8 0 0	12 0 0 0 0 Lost 2 0 2 0 0 0	No. 0 2 0 0 0 Net 114 86 28 14 8 0 (-9)	7ds. 0 64 0 0 1 1 0 0 0 1 1 0 0 0 1 TD	0 33 0 0 0 Long 52 12 12 5 8 0	Avg. 14.2 4.3 4.0 2.3 8.0 0.0 (-9.0)	Yds. 0 0 7	0 0 7
Zavion Thomas Lideatrick Griffin Jackie Matthews Emmanuel Forbes ARKANSAS RUSHING Malik Hornsby Raheim Sanders Rashod Dubinion AJ Green Jadon Haselwood Dominique Johnson Cade Fortin PASSING Malik Hornsby Cade Fortin RECEIVING	No. 2 0 0 0 0 0 0 0 0 0 0 0 0 0 0 0 0 0 0	Yds. 7 0 0 0 0 0 0 0 0 0 0 0 0 0 0 0 0 0 0	12 0 0 0 0 0 2 0 2 0 0 0 0 9 Int 2	No. 0 2 0 0 0 Net 114 86 28 14 8 0 (-9) Yds 234 8 Long	Yds. 0	0 33 0 0 0 Long 52 12 12 5 8 0 0	No. 0 0 1 1 1 1 1 1 1 1 1 1 1 1 1 1 1 1 1	Yds. 0 0 7	0 0 7
Zavion Thomas Lideatrick Griffin Jackie Matthews Emmanuel Forbes ARKANSAS RUSHING Malik Hornsby Raheim Sanders Rashod Dubinion AJ Green Jadon Haselwood Dominique Johnson Cade Fortin PASSING Malik Hornsby Cade Fortin RECEIVING Raheim Sanders	No. 2 0 0 0 0 0 0 0 0 0 0 0 0 0 0 0 0 0 0	Yds. 7 0 0 0 0 0 0 0 0 0 0 0 0 0 0 0 0 0 0	12 0 0 0 0 0 2 0 0 0 0 0 0 0 0 0 0 0 0 0	No. 0 2 2 0 0 0 0 Vet 114 8 8 0 0 (-9) Vds 234 8 Long 23	Yds. 0	0 33 0 0 0 Long 52 12 12 5 8 0 0	No. 0 0 1 1 1 1 1 1 1 1 1 1 1 1 1 1 1 1 1	Yds. 0 0 7	0 0 7
Zavion Thomas Lideatrick Griffin Jackie Matthews Emmanuel Forbes AR KANSAS RUSHING Malik Hornsby Raheim Sanders Rashod Dubinion AJ Green Jadon Haselwood Dominique Johnson Cade Fortin PASSING Malik Hornsby Cade Fortin RECEIVING RAheim Sanders Jadon Haselwood Jadon Haselwood	No. 2 0 0 0 0 0 0 0 0 0 0 0 0 0 0 0 0 0 0	Yds. 7 0 0 0 0 0 0 0 0 0 0 0 0 0 0 0 0 0 0	12 0 0 0 0 0 2 0 0 0 0 0 0 0 0 0 0 0 0 0	No. 0 2 2 0 0 0 0 Vertage Net 114 86 28 14 8 0 (-9) Yds 234 8 Long 23 68	Yds. 0	0 33 0 0 0 Long 52 12 12 5 8 0 0	No. 0 0 1 1 1 1 1 1 1 1 1 1 1 1 1 1 1 1 1	Yds. 0 0 7	0 0 7
Zavion Thomas Lideatrick Griffin Jackie Matthews Emmanuel Forbes ARKANSAS RUSHING Malik Hornsby Raheim Sanders Rashod Dubinion AJ Green Jadon Haselwood Dominique Johnson Cade Fortin PASSING Malik Hornsby Cade Fortin RECEIVING Raheim Sanders	No. 2 0 0 0 0 0 0 0 0 0 0 0 0 0 0 0 0 0 0	Yds. 7 0 0 0 0 0 0 0 0 0 0 0 0 0 0 0 0 0 0	12 0 0 0 0 0 2 0 0 0 0 0 0 0 0 0 0 0 0 0	No. 0 2 2 0 0 0 0 Vet 114 8 8 0 0 (-9) Vds 234 8 Long 23	Yds. 0	0 33 0 0 0 Long 52 12 12 5 8 0 0	No. 0 0 1 1 1 1 1 1 1 1 1 1 1 1 1 1 1 1 1	Yds. 0 0 7	0 0 7
Zavion Thomas Lideatrick Griffin Jackie Matthews Emmanuel Forbes ARKANSAS RUSHING Malik Hornsby Raheim Sanders Rashod Dubinion AJ Green Jadon Haselwood Dominique Johnson Cade Fortin PASSING Malik Hornsby Cade Fortin RECEIVING Raheim Sanders Jadon Haselwood Bryce Stephens Ketron Jackson Jr.	No. 2 0 0 0 0 0 0 0 0 0 0 0 0 0 0 0 0 0 0	Yds. 7 0 0 0 0 0 0 0 0 0 0 0 0 0 0 0 0 0 0	12 0 0 0 0 0 0 0 0 0 0 0 0 0 0 0 0 0 0 0	No. 0 2 2 0 0 0 0 0 0 0 0 0 0 0 0 0 0 0 0	Yds. 0 64 0 0 0 0 0 0 0 0 0 0 0 0 0 0 0 0 0	0 33 0 0 Long 52 12 12 5 8 0 0 Long 68	No. 0 0 1 1 1 1 1 1 1 1 1 1 1 1 1 1 1 1 1	Yds. 0 0 7	0 0 7
Zavion Thomas Lideatrick Griffin Jackie Matthews Emmanuel Forbes ARKANSAS RUSHING Malik Hornsby Raheim Sanders Rashod Dubinion AJ Green Jadon Haselwood Dominique Johnson Cade Fortin PASSING Malik Hornsby Cade Fortin RECEIVING Raheim Sanders Jadon Haselwood Bryce Stephens	No. 2 0 0 0 0 0 0 0 0 0 0 0 0 0 0 0 0 0 0	Yds. 7 0 0 0 0 0 Gain 116 86 30 14 8 0 0 Att 17 6 Yds. 49 113 59 21 Yds.	12 0 0 0 0 0 0 0 0 0 0 0 0 0 0 0 0 0 0 0	No. 0 2 0 0 0 Net 114 86 28 0 (-9) Yds 234 8 Long 23 68 54 21 Long	Yds. 0	0 33 0 0 0 Long 52 12 12 5 8 0 0	No. 0 0 1 1 1 1 1 1 1 1 1 1 1 1 1 1 1 1 1	Yds. 0 0 7	0 0 7
Zavion Thomas Lideatrick Griffin Jackie Matthews Emmanuel Forbes ARKANSAS RUSHING Malik Hornsby Raheim Sanders Rashod Dubinion AJ Green Jadon Haselwood Dominique Johnson Cade Fortin PASSING Malik Hornsby Cade Fortin RECEIVING Raheim Sanders Jadon Haselwood Bryce Stephens Ketron Jackson Jr.	No. 2 0 0 0 0 0 0 0 0 0 0 0 0 0 0 0 0 0 0	Yds. 7 0 0 0 0 0 0 0 0 0 0 0 0 0 0 0 0 0 0	12 0 0 0 0 0 0 0 0 0 0 0 0 0 0 0 0 0 0 0	No. 0 2 2 0 0 0 0 0 0 0 0 0 0 0 0 0 0 0 0	Yds. 0 0 64 0 0 0 0 TD 0 0 0 0 0 0 0 TD 1 0 0	0 33 0 0 0 Long 52 12 12 5 8 0 0 Long 68	No. 0 0 1 1 1 1 1 1 1 1 1 1 1 1 1 1 1 1 1	Yds. 0 0 7	0 0 7

Punts

No. Yds.

ALL RETURNS

Bryce Stephens AJ Green **Kickoffs**

Yds.

No.

Lg.

Intercepted

Yds. Lg.

No.

Lg.

No. 23 Bulldogs Top Arkansas for Third Straight Win
No. 23 Mississippi State picked up its third consecutive win with a convincing 40-17 victory over Arkansas.

No. 23 Mississippi State picked up its third consecutive win with a convincing 40-17 victory over Arkansas. The Bulldogs struck early with a pair of first-quarter touchdowns, scored the game's first 21 points and led by at least two scores for most of the day. MSU quarterback **Will Rogers** threw for 395 yards and three touchdowns. Along the way, the junior signal caller also set a new Southeastern Conference career record for completions. While Rogers' had a big day through the air, running back **Dillon Johnson** paced State on the ground. Johnson finished with 89 yards and found the end zone twice. The Bulldogs also finished with their highest single-game team rushing total of the Leach era with 173 yards. Defensively, **Jett Johnson** led the Bulldogs with 11 tackles. **Tyrus Wheat** and **Jack Harris** both had sacks, while **Jackie Matthews** and **Emmanuel Forbes** each had interceptions.

Arkansas	0	10	7	0	17
No. 23 Mississippi State	14	7	13	6	40

1st	11:15	MS	Dillon Johnson 1 yd rush (Raybon kick)
1st	04:10	MS	Jaden Walley 5 yd pass from Will Rogers (Raybon kick)
2nd	09:03	MS	Austin Williams 10 yd pass from Will Rogers (Raybon kick)
2nd	05:56	ARK	Cam Little 51 yd field goal
2nd	01:11	ARK	Raheim Sanders 3 yd rush (Little kick)
3rd	11:16	MS	Caleb Ducking 33 yd pass from Will Rogers (Trafford rush failed)
3rd	03:33	ARK	Bryce Stephens 54 yd pass from Malik Hornsby (Little kick)
3rd	00:54	MS	Dillon Johnson 30 yd rush (Raybon kick)
4th	10:28	MS	Jo'quavious Marks 2 yd rush (Raybon kick)

Team Stats

	ARK	MSU	
FIRST DOWNS	18	33	
Rushing	11	10	
Passing	7	17	
Penalty	0	6	
NET YARDS RUSHING	241	162	
Rushing Attempts	44	36	
Average Per Rush	5.5	4.5	
Rushing Touchdowns	1	3	
Yards Gained Rushing	254	162	
Yards Lost Rushing	13	0	
NET YARDS PASSING	242	406	
Completions-Attempts-Int	10-23-2	32-49-0	
Average Per Attempt	10.5	8.3	
Average Per Completion	24.2	12.7	
Passing Touchdowns	1	3	
TOTAL OFFENSE YARDS	483	568	
Total offense plays	67	85	
Average Gain Per Play	7.2	6.7	
Fumbles: Number-Lost	1-0	0-0	
Penalties: Number-Yards	10-84	4-45	
PUNTS-YARDS	4-164	3-131	
KICKOFFS-YARDS	4-253	7-452	
Punt returns: Number-Yards-TD	13-0	2-7-0	
Kickoff returns: Number-Yds-TD	12-0	2-64-0	
Interceptions: Number-Yds-TD	0-0-0	2-7-0	
Fumble Returns: Number-Yds-TD	0-0-0	0-0-0	
Possession Time	24:19	35:41	
Third-Down Conversions	8 of 16	5 of 13	
Fourth-Down Conversions	0 of 3	3 of 4	
Red-Zone Scores-Chances	1-3	4-4	
Sacks By: Number-Yards	0-0	2-11	
PAT Kicks	2-2	4-5	
Field Goals	1-1	0-1	
Points off turnovers	0	6	

@HAILSTATEFB HAILSTATE.COM

GAME 7: MISSISSIPPI STATE AT NO. 22 KENTUCKY

Oct. 15, 2022 No. 16 Mississippi State 17 Kroger Field Lexington, Ky. No. 22 Kentucky 27 61,451 **MISSISSIPPI STATE** RUSHING Att. Gain Lost Net TD Long Avg. Dillon Johnson 16 16 16 Jo'quavious Marks 10 Will Rogers -8 [-4.0] **PASSING** Com Att Int Yds TD Sacks Long Will Rogers 25 37 203 30 1 RECEIVING Yds. TD No. Long Jo'quavious Marks 60 Caleb Ducking 32 12 34 Austin Williams 24 Dillon Johnson 32 Jaden Walley 30 10 Simeon Price Rara Thomas 15 Lideatrick Griffin Rufus Harvey PIINTING Yds. TR 120 No. Avg. Long George Georgopoulos 45 22 5 41 0 Archer Trafford 101 50.5 56 FIFI D GOALS Att. Made Long Kicks Massimo Biscardi 48 Good 48 **Punts Kickoffs** Intercepted **ALL RETURNS** Yds. Yds. Yds. Lg. Lideatrick Griffin **Emmanuel Forbes** 59 59 **KENTUCKY** RUSHING TD Att. Avg. Gain Lost Net Long Christopher Rodriguez Jr 31 200 197 47 JuTahn McClain Will Levis Kavosiey Smoke TEAM [-0.5]PASSING Yds TD Com Att Int Long Sacks Will Levis Kaiya Sheron RECEIVING No. Yds TD Barion Brown Rahsaan Lewis JuTahn McClain 48 Dekel Crowdus Dane Key 31 Chauncey Magwood Jordan Dingle Christopher Rodriguez Jr. 120 TB No. Yds. Avg. Long Colin Goodfellow 42 FIELD GOALS Att. Made Long **Kicks** Missed 51, Made 28, Made 37 Matt Ruffolo **Punts Kickoffs** Intercepted **ALL RETURNS** Yds. Yds. Yds.

No. 16 Bulldogs Come Up Short At No. 22 Kentucky Despite a couple of individual career achievements, No. 16 Mississippi State fell to No. 22 Kentucky by a score

of 27-17 on Saturday night at Kroger Field. Bulldog quarterback Will Rogers tied Dak Prescott's MSU record with the 70th touchdown pass of his career, and State cornerback **Emmanuel Forbes** tied the Southeastern Conference record with his fifth career pick-six, but it wasn't enough for the Dawgs. After the first two quarters were dominated by defense, Kentucky ultimately gained the edge in a back-and-forth second half. State and Kentucky traded field goals in the game's first 30 minutes. Massimo Biscardi gave the Bulldogs a second-quarter lead with his 48-yarder before the Wildcats tied things with a 28-yarder just before halftime. The Wildcats hit another field goal to take an early third-quarter lead. It didn't last long though as Rogers not only tied Prescott's career touchdown pass mark, he put the Dawgs in front on a one-yard scoring toss to Austin Williams. At that point, MSU held a 10-6 lead, but Kentucky scored the game's next 14 points to take control. Forbes served as a spark plug for a possible Bulldog comeback when he returned an interception 59 yards to the end zone to pull State back within three points midway through the fourth quarter. However, the MSU momentum wouldn't last. Kentucky capped the scoring with a touchdown with 5:30 left and State didn't answer.

No. 2	2 Kentud	:ky	0	3	10	14	27		
2nd	08:26	MS	Massi	mo Bisca	ardi 48 yd	field goa	l		
2nd	00:04	UK	Matt I	Ruffolo 2	8 yd field	goal			
3rd	11:34	UK	Matt I	Ruffolo 3	7 yd field	goal			
3rd	04:10	MS	Austir	William	s 1 yd pa	ss from V	Vill Rogers	(Biscardi kick)	
4th	11:43	UK	Rahsa	an Lewis	3 yd pas	s from W	ill Levis (Rı	iffolo kick)	
4th	08:33	MS	Emma	nuel For	bes 59 yd	intercept	tion return	Biscardi kick)	
4th	05:30	UK	Christ	opher Ro	driguez J	r. 7 yd rus	sh (Ruffolo	kick)	

7

17

3

Team Stats

No. 16 Mississippi State 0

	MSU	UK
FIRST DOWNS	13	24
Rushing	1	14
Passing	10	5
Penalty	2	5
NET YARDS RUSHING	22	239
Rushing Attempts	10	48
Average Per Rush	2.2	5.0
Rushing Touchdowns	0	2
Yards Gained Rushing	33	248
Yards Lost Rushing	11	9
NET YARDS PASSING	203	239
Completions-Attempts-Int	25-37-1	19-25-1
Average Per Attempt	5.5	9.6
Average Per Completion	8.1	12.6
Passing Touchdowns	1	1
TOTAL OFFENSE YARDS	225	478
Total offense plays	47	73
Average Gain Per Play	4.8	6.5
Fumbles: Number-Lost	0-0	1-1
Penalties: Number-Yards	13-109	11-84
PUNTS-YARDS	4-146	1-42
KICKOFFS-YARDS	4-253	6-390
Punt returns: Number-Yards-TD	0-0-0	2-8-0
Kickoff returns: Number-Yds-TD	1-32-0	1-17-0
Interceptions: Number-Yds-TD	1-59-1	1-8-0
Fumble Returns: Number-Yds-TD	0-0-0	0-0-0
Possession Time	20:38	39:22
Third-Down Conversions	3 of 11	6 of 15
Fourth-Down Conversions	1 of 2	4 of 5
Red-Zone Scores-Chances	1-1	5-6
Sacks By: Number-Yards	1-5	1-10
PAT Kicks	2-2	3-3
Field Goals	1-1	2-3
Points off turnovers	7	0

Barion Brown AJ Green

La. No. Lq.

No.

Lq.

No.

25

GAME 8: MISSISSIPPI STATE AT NO. 6 ALABAMA

No. 24 Mississippi State 6 No. 6 Alabama 30

Oct. 22, 2022 Bryant-Denny Stadium Tuscaloosa, Ála. 100,007

1.4		20		STA	TE
M	•		IDDI	SI	\ I ⊢

MISSISSIPPI STATE RUSHING	Att.	Gain	Lost	Net	TD	Long	Aug
	13				1 U	Long 7	Avg.
Jo'quavious Marks Simeon Price	8	53 37	1	53 36	0	12	4.1 4.5
	5	3/	30		0	3	
Will Rogers	0	J	30	-27	U	3	[-5.4]
PASSING	Com	Att	Int	Yds	TD	Long	Sacks
Will Rogers	30	60	0	231	0	21	4
TEAM	0	1	0	0	0	0	0
RECEIVING	No.	Yds.	TD	Long			
Rara Thomas	8	73	0	20			
Rufus Harvey	5	34	0	10			
Simeon Price	4	11	0	9			
Austin Williams	3	46	0	21			
Jaden Walley	3	13	0	5			
Lideatrick Griffin	2	24	0	12			
Caleb Ducking	2	11	0	6			
Jo'quavious Marks	2	0	0	0			
Justin Robinson	1	19	0	19			
PUNTING	No.	Yds.	Avg.	Long	120	TB	
George Georgopoulos	4	167	41.8	44	0	Ô	
Archer Trafford	2	76	38.0	60	1	0	
FIELD GOALS	Att.	Made	Long	Kicks			
Massimo Biscardi	1	0	43	Missed	43		
	Punts			Kickof	fs		Intercepted

Simeon Price ΔΙ ΔΒΔΜΔ

ALL RETURNS

Zavion Thomas Lideatrick Griffin

RUSHING	Att.	Gain	Lost	Net	TD	Long	Avg.	
Jahmyr Gibbs	10	47	10	37	1	19	3.7	
Jase McClellan	6	13	4	9	0	5	1.5	
Roydell Williams	6	8	1	7	0	3	1.2	
TEAM	1	0	11	-11	0	0	[-11.0]	
Bryce Young	4	2	15	-13	0	2	[-3.2]	

Yds.

42 28

32

Yds.

0

PASSING	Com	Att	Int	Yds	TD	Long	Sacks
Bryce Young	21	35	0	249	2	40	2
lalen Milroe	1	7	N	12	N	12	n

Yds. Lg.

Jalen Milroe	1	2	0	12	0	12	0		
RECEIVING	No.	Yds.	TD	Long					
Jahmyr Gibbs	4	33	0	13					
Ja'Corey Brooks	3	74	0	40					
JoJo Earle	3	38	1	31					
Jermaine Burton	2	40	0	23					
Traeshon Holden	2	23	1	17					
Roydell Williams	2	10	0	6					
Kobe Prentice	2	1	0	3					
Tyler Harrell	1	12	0	12					
Jase McClellan	1	11	0	11					
Cameron Latu	1	11	0	11					
Isaiah Bond	1	8	0	8					

PUNTING	No.	Yds.	Avg.	Long	120	TB
James Burnip	6	222	37.0	50	3	0

FIELD GOALS Made Long Kicks

Made 50, Made 33, Made 38 Will Reichard

	Punts			Kickof	fs		Interc	epted	
ALL RETURNS	No.	Yds.	Lg.	No.	Yds.	Lg.	No.	Yds.	Lg.
None									

No. 24 Bulldogs Fall At No. 6 Alabama
Mississippi State held the Alabama offense to its lowest yardage output all season long, but the No. 24
Bulldogs ultimately fell to the No. 6 Crimson Tide by a score of 30-6. State limited Alabama to just 290 yards of total offense, 84 yards less than the Crimson Tide's previous season low of 374 yards less than the Crimson Tide's previous season low of 374 yards. Alabama entered the game averaging 513.3 yards per game. The Bulldog offense also outgained the Tide. Led by 231 passing yards from **Will Rogers** and 53 yards on the ground from **Jo'quavious Marks**, MSU totaled 293 yards to Alabama's 290. Marks also accounted for State's lone score as he notched a one-yard touchdown run as time expired. Alabama scored the game's first 30 points, taking a 24-0 lead by halftime and adding on a pair of fourth-quarter field goals.

No. 24 Mississi No. 6 Alabama	ppi State	0 7	0 17	0 0	6 6	6 30	
1st 03:57	UA	JoJo E	arle 31 y	d pass f	rom Bryc	e Young (Reicha	ard kick)
2nd 11:38	UA	Jahmy	r Gibbs 1	9 yd rus	h (Reicha	rd kick)	
2nd 08:19	UA	Traesh	on Holde	n 6 yd p	ass from	Bryce Young (F	Reichard kick)
2nd 02:54	UA	Will R	eichard 5	O yd fiel	d goal	,	
4th 14:49	UA	Will R	eichard 3	3 yd fiel	d goal		
4th 09:13	UA	Will R	eichard 3	8 yd fiel	d goal		
4th 00:00	MS	Jo'aua	vious Ma	rks 1 vd	rush		

Team Stats

	MSU	UA	
FIRST DOWNS	20	21	
Rushing	7	4	
Passing	11	12	
Penalty	2	5	
NET YARDS RUSHING	62	29	
Rushing Attempts	26	27	
Average Per Rush	2.4	1.1	
Rushing Touchdowns	1	1	
Yards Gained Rushing	93	70	
Yards Lost Rushing	31	41	
NET YARDS PASSING	231	261	
Completions-Attempts-Int	30-61-0	22-37-0	
Average Per Attempt	3.8	7.1	
Average Per Completion	7.7	11.9	
Passing Touchdowns	0	2	
TOTAL OFFENSE YARDS	293	290	
Total offense plays	87	64	
Average Gain Per Play	3.4	4.5	
Fumbles: Number-Lost	1-1	3-0	
Penalties: Number-Yards	10-100	3-20	
PUNTS-YARDS	6-243	6-222	
KICKOFFS-YARDS	1-65	7-424	
Punt returns: Number-Yards-TD	1-3-0	0-0-0	
Kickoff returns: Number-Yds-TD	4-97-0	0-0-0	
Interceptions: Number-Yds-TD	0-0-0	0-0-0	
Fumble Returns: Number-Yds-TD	0-0-0	0-0-0	
Possession Time	30:29	29:31	
Third-Down Conversions	7 of 22	8 of 17	
Fourth-Down Conversions	3 of 6	0 of 0	
Red-Zone Scores-Chances	1-2	4-4	
Sacks By: Number-Yards	2-15	4-30	
PAT Kicks	0-0	3-3	
Field Goals	0-1	3-3	
Points off turnovers	0	3	

@HAILSTATEFB HAILSTATE.COM

GAME 9: MISSISSIPPI STATE VS. AUBURN

Auburn Mississippi :	State			33 39		Dav Sta	: 5, 2022 is Wade S rkville, Mi		
				-		57,7	/69		
MISSISSIPPI STA ' Rushing	Att.	Gain	Lost	Net	TD	Long	Avg.		
Jo'quavious Marks	7	46	1	45	1	14	6.4		
Dillon Johnson	3	3	4	-1	0	3	[-0.3]		
George Georgopoulos	1	0	11	-11	0	0	[-11.0]		
Will Rogers	7	18	38	-20	0	15	[-2.9]		
PASSING	Com	Att	Int	Yds	TD	Long	Sacks		
	42	59		357	3	Long 57			
Will Rogers FFAM	0	3	1 0	0	n N	0	5		
I LNI'I	U	J	U	U	U	U	U		
RECEIVING	No.	Yds.	TD	Long					
Rara Thomas	6	84	2	33					
Austin Williams	6	37	0	9					
Rufus Harvey	5	46	0	16					
Dillon Johnson	5	5	Ü	3					
Jaden Walley	4	41	Û	17					
Justin Robinson	4	31	0	11					
Jo'quavious Marks	4	4	0	4					
Lideatrick Griffin	2	58	0	57					
Caleb Ducking	2	31	1	18					
Scoobie Ford	2	13	Ö	9					
Simeon Price	2	7	0	5					
511110011 1 1100	-	,	Ü	Ü					
PUNTING	No.	Yds.	Avg.	Long	120	TB			
George Georgopoulos	3	107	35.7	41	0	0			
Archer Trafford	2	53	26.5	40	1	0			
FIELD GOALS	Att.	Made	Long	Kicks					
Massimo Biscardi	3	2	44	Made 2	8, Made	44, Misse	d 56		
	Punts			Kickof	fs		Interce	pted	
ALL RETURNS	No.	Yds.	Lg.	No.	Yds.	Lg.	No.	Yds.	Lg.
Lideatrick Griffin	1	-3	0	3	144	92	0	0	0
Simeon Price	0	0	0	3	35	17	0	0	0
AUBURN									
RUSHING	Att.	Gain	Lost	Net	TD	Long	Avg.		
Robby Ashford	18	129	21	108	2	20	6.0		
Tank Bigsby	13	98	9	89	1	41	6.8		
Jarquez Hunter	12	54	Ô	54	1	11	4.5		
Damari Alston	1	7	Ū	7	Ò	7	7.0		
Ja'Varrius Johnson	1	Ō	1	-1	Ō	0			
							[-1 0]		
							[-1.0] [-1.0]		
	1	0	1	-1	0	0	[-1.0] [-1.0]		
Dazalin Worsham	1	0	1	-1	0	0	[-1.0]		
Dazalin Worsham PASSING		0 Att	1 Int	-1 Yds		0 Long			
Dazalin Worsham PASSING	1 Com	0	1	-1	0 TD	0	[-1.0] Sacks		
Dazalin Worsham PASSING Robby Ashford	1 Com	0 Att	1 Int	-1 Yds 75	0 TD	0 Long	[-1.0] Sacks		
Dazalin Worsham PASSING Robby Ashford RECEIVING	1 Com 7 No.	0 Att 22 Yds.	1 Int 0 TD	-1 Yds 75 Long	0 TD	0 Long	[-1.0] Sacks		
Dazalin Worsham PASSING Robby Ashford RECEIVING Koy Moore	1 Com 7	0 Att 22	1 Int 0	-1 Yds 75	0 TD	0 Long	[-1.0] Sacks		
Dazalin Worsham PASSING RObby Ashford RECEIVING Koy Moore Camden Brown	1 Com 7 No. 3	0 Att 22 Yds. 23	1 Int 0 TD 0	-1 Yds 75 Long 17	0 TD	0 Long	[-1.0] Sacks		
Dazalin Worsham PASSING Robby Ashford RECEIVING Koy Moore Camden Brown Ja Varrius Johnson	1 Com 7 No. 3 2	0 Att 22 Yds. 23	1 Int 0 TD 0	-1 Yds 75 Long 17	0 TD	0 Long	[-1.0] Sacks		
Dazalin Worsham PASSING Robby Ashford RECEIVING Koy Moore Camden Brown Ja Varrius Johnson	1 Com 7 No. 3 2	0 Att 22 Yds. 23 14 29	1 Int 0 TD 0 0 0	-1 Yds 75 Long 17 9	0 TD	0 Long	[-1.0] Sacks		
Dazatin Worsham PASSING Robby Ashford RECEIVING Koy Moore Camden Brown Ja'Varrius Johnson Tank Bigsby	1 Com 7 No. 3 2	0 Att 22 Yds. 23 14 29	1 Int 0 TD 0 0 0	-1 Yds 75 Long 17 9	0 TD	0 Long	[-1.0] Sacks		
Dazalin Worsham PASSING ROBBY Ashford RECEIVING Koy Moore Camden Brown Ja Varrius Johnson Tank Bigsby PUNTING	1 Com 7 No. 3 2 1 1	0 Att 22 Yds. 23 14 29 9	1 Int 0 TD 0 0 0 0 0	-1 Yds 75 Long 17 9 29	0 TD 0	0 Long 29	[-1.0] Sacks		
Dazalin Worsham PASSING ROBBY Ashford RECEIVING Koy Moore Camden Brown Ja Varrius Johnson Tank Bigsby PUNTING	1 Com 7 No. 3 2 1 1 No.	0 Att 22 Yds. 23 14 29 9 Yds.	1 Int 0 TD 0 0 0 0 0 Avg.	-1 Yds 75 Long 17 9 29 9 Long	0 TD 0	0 Long 29	[-1.0] Sacks		
Dazatin Worsham PASSING ROBBY Ashford RECEIVING Koy Moore Camden Brown Da Varrius Johnson Fank Bigsby PUNTING Dscar Chapman	1 Com 7 No. 3 2 1 1 No.	0 Att 22 Yds. 23 14 29 9 Yds.	1 Int 0 TD 0 0 0 0 0 Avg.	-1 Yds 75 Long 17 9 29 9 Long	0 TD 0	0 Long 29	[-1.0] Sacks		
Dazalin Worsham PASSING Robby Ashford RECEIVING Koy Moore Camden Brown Ja'Varrius Johnson Tank Bigsby PUNTING Oscar Chapman FIELD GOALS	Com 7 No. 3 2 1 1 No. 7	0 Att 22 Yds. 23 14 29 9 Yds. 308	1 Int 0 TD 0 0 0 0 0 Avg. 44.0	-1 Yds 75 Long 17 9 29 9 Long 51 Kicks	0 TD 0	0 Long 29	[-1.0] Sacks 4		
Dazalin Worsham PASSING Robby Ashford RECEIVING Koy Moore Camden Brown Ja'Varrius Johnson Tank Bigsby PUNTING Oscar Chapman FIELD GOALS	1 Com 7 No. 3 2 1 1 No. 7 Att. 3	0 Att 22 Yds. 23 14 29 9 Yds. 308 Made 2	1 Int 0 TD 0 0 0 0 0 0 0 44.0 Long	-1 Yds 75 Long 17 9 29 9 Long 51 Kicks Made 2	0 TD 0	0 Long 29 TB 0	[-1.0] Sacks 4		
Dazatin Worsham PASSING ROBBY Ashford RECEIVING Koy Moore Camden Brown Da Varrius Johnson Fank Bigsby PUNTING Decar Chapman FIELD GOALS Anders Cartson	Com 7 No. 3 2 1 1 No. 7 Att. 3 Punts	0 Att 22 Yds. 23 14 29 9 Yds. 308 Made 2	1 Int 0 TD 0 0 0 0 0 0 0 44.0 Long 42	Yds 75 Long 17 9 29 9 Long 51 Kicks Made 2	0 TD 0 120 1 7, Made	Long 29 TB 0	(-1.0) Sacks 4 d 38 Interce		
Dazatin Worsham PASSING RObby Ashford RECEIVING Koy Moore Camden Brown Da Varrius Johnson Fank Bigsby PUNTING Doscar Chapman FIELD GOALS Anders Cartson	1 Com 7 No. 3 2 1 1 No. 7 Att. 3 Punts No.	0 Att 22 Yds. 23 14 29 9 Yds. 308 Made 2 Yds.	1 Int 0 TD 0 0 0 0 0 0 44.0 Long 42 Lg.	-1 Yds 75 Long 17 9 29 9 Long 51 Kicks Made 2 Kickof No.	0 TD 0 120 1 7, Made fs Yds.	U Long 29 TB 0 42, Misse	Gacks 4 d 38 Interce	Yds.	Lg.
Dazalin Worsham PASSING Robby Ashford RECEIVING Koy Moore Camden Brown Daz'Varrius Johnson Tank Bigsby PUNTING Oscar Chapman FIELD GOALS Anders Carlson ALL RETURNS Dazalin Worsham	Com 7 No. 3 2 1 1 No. 7 Att. 3 Punts No. 1	0 Att 22 Yds. 23 14 29 9 Yds. 308 Made 2 Yds. 5	1 Int 0 TD 0 0 0 0 0 0 Avg. 44.0 Long 42 Lg. 5	-1 Yds 75 Long 17 9 29 9 Long 51 Kicks Made 2 Kickof No. 0	0 TD 0 120 1 7, Made fs Yds. 0	0 Long 29 TB 0 42, Misse Lg. 0	(-1.0) Sacks 4 d 38 Interce No. 0	Yds.	0
Dazalin Worsham PASSING Robby Ashford RECEIVING Koy Moore Camden Brown Jal'Varrius Johnson Tank Bigsby PUNTING Dscar Chapman FIELD GOALS Anders Carlson ALL RETURNS Dazalin Worsham Jarquez Hunter	Com 7 No. 3 2 1 1 No. 7 Att. 3 Punts No. 1 0	0 Att 22 Yds. 23 14 29 9 Yds. 308 Made 2 Yds. 5	1 Int 0 TD 0 0 0 0 0 0 0 0 0 0 0 0 0 0 0 0 0	-1 Yds 75 Long 17 9 29 9 Long 51 Kicks Made 2 Kickof No. 0 2	120 1 77, Made fs Yds.	0 Long 29 TB 0 42, Misse Lg . 0 31	(-1.0) Sacks 4 d 38 Interce No. 0	Yds. 0	0
Dazalin Worsham PASSING Robby Ashford RECEIVING Koy Moore Camden Brown JarVarrius Johnson Tank Bigsby PUNTING Oscar Chapman FIELD GOALS Anders Carlson ALL RETURNS Dazalin Worsham Jarquez Hunter Sean Jackson Jaylin Simpson	Com 7 No. 3 2 1 1 No. 7 Att. 3 Punts No. 1	0 Att 22 Yds. 23 14 29 9 Yds. 308 Made 2 Yds. 5	1 Int 0 TD 0 0 0 0 0 0 Avg. 44.0 Long 42 Lg. 5	-1 Yds 75 Long 17 9 29 9 Long 51 Kicks Made 2 Kickof No. 0	0 TD 0 120 1 7, Made fs Yds. 0	0 Long 29 TB 0 42, Misse Lg. 0	(-1.0) Sacks 4 d 38 Interce No. 0	Yds.	0

MSU Gets Bowl Eligible With OT Win Over Auburn After playing a postseason game in each of the last 12 seasons, Mississippi State is bowl eligible once

After playing a postseason game in each of the last 12 seasons, Mississippi State is bowl eligible once again following a 39-33 overtime victory over Auburn on Saturday at Davis Wade Stadium. **Jo'quavious Marks** punched in the game-winning score for the Bulldogs with a five-yard run in the extra period. Marks' touchdown put a lid on a wild night in Starkville. Mississippi State controlled the game in its early stages. The Bulldogs built a 24-3 lead for themselves by the middle of the second quarter and were ahead 24-6 at halftime. State shined in all phases in the first half. Offensively, quarterback **Will Rogers** became the MSU career leader in both touchdown passes and passing yardage to help State pad its advantage. **Lideatrick Griffin** notched his second career kickoff return for a touchdown as MSU pulled away. However, Auburn scored 22 unanswered points and took a 25-24 lead with 6:36 left in regulation. The two teams then traded touchdowns down the stretch with the Tigers also converting a two-point conversion to go up 33-30 with 1:05 left on the clock in the fourth quarter. Mississippi State responded as the Bulldogs tied the game with none second left on a 44-yard field goal by **Massimo Biscardi**. Then in overtime, the MSU defense forced an Auburn field goal try which the Tigers missed and Marks ended the game with his touchdown run on the Bulldogs' ensuing drive.

Aubu	rn		0	6	13	14	0	33
Miss	issippi St	tate	10	14	0	9	6	39
1st	12:26	MS	Massir	no Bisca	rdi 28 yd	field goa	ıl	
1st	09:16	MS	Caleb	Ducking	13 yd pa	ss from V	Vill Roge	rs (Biscardi kick)
2nd	14:11	MS	Rara T	homas 2	2 yd pas:	s from Wi	ll Rogers	(Biscardi kick)
2nd	08:27	AU	Anders	Carlson	27 yd fi	eld goal		
2nd	08:12	MS	Lideat	rick Griff	in 92 yd	kickoff re	turn (Bis	cardi kick)
2nd	04:05	AU	Anders	Carlson	42 yd fi	eld goal		
3rd	10:18	AU	Robby	Ashford	20 yd rus	sh (Shenk	er pass f	from Ashford failed)
3rd	04:18	AU	Robby	Ashford	18 yd rus	sh (Carlso	n kick)	
4th	06:36	AU	Tank B	igsby 41	yd rush	(Pass fro	m Ashfor	d failed)
4th	03:49	MS	Rara T	homas 3	3 yd pas:	s from Wi	ll Rogers	(Thomas pass from Rogers failed)
4th	01:05	MS	Jarque	z Hunter	8 yd rus	h (Ashfor	d run)	·
4th	00:29	MS	Massir	no Bisca	rdi 44 yd	field goa	l	
0T1	00:00	MS		vious Ma				

Team Stats

Icalii Stats	AU	MSU	
FIRST DOWNS	14	21	
Rushing	10	4	
Passing	3	15	
Penalty	1	2	
NET YARDS RUSHING	256	13	
Rushing Attempts	46	18	
Average Per Rush	5.6	0.7	
Rushing Touchdowns	4	1	
Yards Gained Rushing	288	67	
Yards Lost Rushing	32	54	
NET YARDS PASSING	75	357	
Completions-Attempts-Int	7-22-0	42-62-1	
Average Per Attempt	3.4	5.8	
Average Per Completion	10.7	8.5	
Passing Touchdowns	0	3	
TOTAL OFFENSE YARDS	331	370	
Total offense plays	68	80	
Average Gain Per Play	4.9	4.6	
Fumbles: Number-Lost	1-1	5-2	
Penalties: Number-Yards	14-115	5-35	
PUNTS-YARDS	7-308	5-160	
KICKOFFS-YARDS	7-343	7-396	
Punt returns: Number-Yards-TD	1-5-0	13-0	
Kickoff returns: Number-Yds-TD	3-61-0	6-179-1	
Interceptions: Number-Yds-TD	1-17-0	0-0-0	
Fumble Returns: Number-Yds-TD	1-7-0	0-0-0	
Possession Time	32:07	27:53	
Third-Down Conversions	6 of 18	4 of 16	
Fourth-Down Conversions	0 of 2	1 of 2	
Red-Zone Scores-Chances	5-6	3-3	
Sacks By: Number-Yards	5-38	4-21	
PAT Kicks	1-1	3-3	
Field Goals	2-3	2-3	
Points off turnovers	0	0	

27

THE LAST TIME MISSISSIPPI STATE...

TEAM

Defense	Rushing
Allowed 60+ points South Carolina, 1995 [65]	Had 400+ yards rushing at Arkansas, 2019 [460
Allowed 50+ points at Auburn, 2019 (56)	Had 300+ yards rushing Abilene Christian, 2019 (372
Allowed 40+ points Georgia, 2022 (45)	Had 250+ yards rushing Abilene Christian, 2019 (372
Allowed 30+ points Georgia, 2022 (45)	Had 70+ rushing attempts Arkansas, 2010 (70
Held opponent scoreless Charleston Southern, 2017 (49-0)	Had 60+ rushing attempts Ole Miss, 2017 (62
Held opponent scoreless at Scott Field Charleston Southern, 2017 (49-0)	Had 50+ rushing attempts at Arkansas, 2019 (57
Held opponent scoreless on the road at South Carolina, 1998 (38-0)	
Held opponent scoreless at neutral site vs. Kansas, 1981 (10-0)	Had seven+ rushing TDs Middle Tennessee State, 2010 (7
Held two opponents scoreless in one season 2014 (Southern Miss, 49-0; Vanderbilt, 51-0)	Had six+ rushing TDs Louisiana, 2018 (6
Held three opponents scoreless in one season 1963 (Samford, 43-0; at Tennessee, 7-0; Houston, 20-0)	Had five+ rushing TDs Louisiana, 2018 (6
Held an SEC opponent scoreless Vanderbilt, 2014 [51-0]	Had four+ rushing TDs at Arkansas, 2019 (4
Held two SEC opponents scoreless in one season 1998 (Vanderbilt, 42-0; at South Carolina, 38-0)	Had three+ rushing TDs Arkansas, 2022 (3
Held opponent without an offensive touchdown at Vanderbilt, 2021 (45-6)	Had two+ players with 100 yards rushing at Arkansas, 2019 (Kylin Hill, 234; Nick Gibson, 129
Held opponent to 10 or fewer first downs at Vanderbilt, 2021 (5)	Had three+ players with 100 yards rushing ULM, 1996 (Tony Buckhalter, 119; Nakia Greer, 110; Robert Isaac, 103
Held opponent to 0 or fewer yards rushing vs. lowa, 2018 (-15 yds, 20 att.)	Receiving
Held opponent to 25 or fewer yards rushing at Vanderbilt, 2021 (9 yds., 17 att.)	Had two players with 100+ yards receiving at LSU, 2020 (Kylin Hill, 158; Osirus Mitchell, 183; JaVonta Payton, 122
Held opponent to 50 or fewer yards rushing at Alabama, 2022 (29 yds., 27 att.)	Had three players with 100+ yards receiving at LSU, 2020 (Kylin Hill, 158; Osirus Mitchell, 183; JaVonta Payton, 122
Held opponent to 50 or fewer yards passing Charleston Southern, 2017 (15)	nda ance payers war root yards receiving at 250, 2520 (ryan ring, 150, 051105 Pritorica, 160, 501010 Pritorica,
Held opponent to 100 or fewer yards passing Auburn, 2022 (75)	Had 10+ different receivers catch a pass Auburn, 2022 (11
	Had eight+ different receivers catch a pass Georgia, 2022 (9
Held opponent to 100 or fewer yards total offense Charleston Southern, 2017 (33)	T-1-1-0//
Held opponent to 200 or fewer yards total offense at Vanderbilt, 2021 (155)	Total Offense/Scoring
Held opponent to 250 or fewer yards total offense Bowling Green, 2022 (250)	Had 600+ yards total offense at LSU, 2020 (632
Recorded six+ takeaways at Kentucky, 2007 (6; 3 INT, 3 fumbles)	Had 550+ yards total offense Arkansas, 2022 (568
Recorded five+ takeaways Vanderbilt, 2020 (5; 3 INT, 2 fumbles)	Had 500+ yards total offense Arkansas, 2022 (568
	Had 400+ yards total offense Arkansas, 2022 (566
Intercepted five+ passes at Memphis, 2002 (5)	Ildu 400+ yalus totat olielise Alkalisas, 2022 (300
Intercepted four+ passes at Middle Tennessee, 2009 (4)	Totaled 100+ plays Arkansas, 2010 (100
Intercepted three+ passes at Arizona, 2022 (3)	Totaled 90+ plays Ole Miss, 2017 (94
Returned three+ interceptions for TDs Arkansas State, 1994 (Walt Harris, 41 yards; Jimmy Lipscomb, 28 yards; Dwayne Curry, 29 yards)	Totaled 80+ plays Auburn, 2022 (80
Returned two+ interceptions for TDs	Totaled 70+ plays Auburn, 2022 (80
Returned one interception for a TD at Kentucky, 2022 (Emmanuel Forbes, 59 yards)	Had 40 minutes+ of possession time Memphis, 2022 (41:11
Two players had 2+ interceptions at Middle Tennessee State, 2009 (Corey Broomfield, 2; Johnthan Banks, 2)	Had 35 minutes+ of possession time Arkansas, 2022 (35:41
Returned a fumble for a TD at Louisiana Tech, 2017 (Jeffery Simmons, 90 yards)	Had 30+ first downs Arkansas, 2022 (33
Scored a safety at Texas A&M, 2021	Had 20+ first downs Auburn, 2022 (21
Scored two+ safeties Charleston Southern, 2017 (2)	Scored 60+ points Stephen F. Austin, 2018 (63
Recorded nine+ sacks at Ole Miss, 1996 [9]	Scored 50+ points Missouri, 2020 (51
Recorded eight+ sacks Oklahoma State, 1999 (8)	Scored 40+ points Arkansas, 2022 (40
Recorded seven+ sacks Uktaholina State, 1979 (b) Recorded seven+ sacks at LSU, 2020 (7)	Scored 30+ points Auburn, 2022 (39
Recorded six+ sacks at LSU, 2020 (7)	Country to a single country to the single co
Recorded five+ sacks vs. Tulsa, 2020 (5)	Scored a two-point conversion passing LSU, 2021 (Will Rogers to Malik Heath
Did not record a sack Kentucky, 2021	Scored a two-point conversion rushing Ole Miss, 2017 (Keytaon Thompson rush
Recorded 10+ tackles for loss Auburn, 2022 [11]	Attempted a two-point conversion Georgia, 2022 (Griffin pass from Rogers failed Was held scoreless at Alabama, 2020 (0-41
	Was held scoreless at Scott Field LSU, 2007 (0-45
Had four players record 10+ tackles Texas A&M, 2012 (B. McKinney, 14; C. Lawrence, 13; N. Whitley, 12; M. Wells, 10)	Was held scoreless on the road at Alabama, 2020 (0-41
Had three players record 10+ tackles at Kentucky, 2022 (N. Watson, 17; D. Richardson, 11; J. Johnson, 10)	Was held scoreless at a neutral site vs. Florida, 1989 (0-21
Had two players record 10+ tackles LSU, 2022 (N. Watson, 11; D. Richardson, 11)	73. F (01) du 200 (00) de d'allour de Colon (10) de Colon
Doccing	Had 20+ penalties vs. Clemson, 1999 (21
Passing	Had 10+ penalties at Alabama, 2022 (10
Had 500+ yards passing at LSU, 2020 (623)	Had 100+ yards in penalties at Alabama, 2022 (100
Had 450+ yards passing Memphis, 2022 (450)	Had 300-yard passer and 100-yard rusher in a game BYU, 2001 (Kevin Fant 346 pass & Dicenzo Miller 119 rush
Had 400+ yards passing Arkansas, 2022 (406)	Had 100-yard receiver and 100-yard rusher in a game Stephen F. Austin, 2018 (Osirus Mitchell 114 receiving & Keytaon Thompson 109 rush
Had 300+ yards passing Auburn, 2022 (357)	
II-170	
Had 70+ pass attempts at Kentucky, 2020 [70]	
Had 60+ pass attempts at Alabama, 2022 (61) Had 50+ pass attempts Georgia, 2022 [51]	
Had 40+ pass attempts Georgia, 2022 [51] Had 30+ pass attempts Georgia, 2022 [51]	
Had 45+ pass completions at Vanderbilt, 2021 (46)	
Had 40+ pass completions Auburn, 2022 (42)	
Had 35+ pass completions Auburn, 2022 [42]	
Had 30+ pass completions Auburn, 2022 (42)	
Had five+ passing TDs Bowling Green, 2022 (6)	
Had four+ passing TDs Bowling Green, 2022 (6)	
Had three+ passing TDs Auburn, 2022 (3)	

MAILSTATEFB HAILSTATE.COM

T	uı	'n	0	V	e	ľ	S

Did not commit a turnover	Georgia, 2022
Did not commit a turnover in back-to-back games	Vanderbilt & at Georgia, 2020
Committed eight+ turnovers	at Arkansas, 2003 (8; 6 INT; 2 fumbles)
Committed seven+ turnovers	LSU, 2007 (7; 6 INT, 1 fumble)
Committed six+ turnovers	at Kentucky, 2020 (6; 6 INT)
Committed five+ turnovers	at Kentucky, 2020 (6; 6 INT)
Had five+ fumbles	Auburn, 2022 (5)
Lost four+ fumbles	Georgia Tech, 2009 (4)
Lost three+ fumbles	Louisiana Tech, 2021 (3)
Threw six+ interceptions	at Kentucky, 2020 (6)
Threw five+ interceptions	at Kentucky, 2020 (6)
Threw four+ interceptions	at Kentucky, 2020 (6)
Threw three+ interceptions	Alabama, 2021 (3)
Did not cause a turnover	at Alabama, 2022

Special Teams

Sheriar Icailis	
Returned a punt for a TD	Georgia, 2022 (Zavion Thomas - 63)
Returned a blocked punt for a TD	at Louisiana Tech, 2017 (Jeffery Simmons - 90)
Returned a kickoff for a TD	Auburn, 2022 (Lideatrick Griffin - 92)
Returned a blocked FG for a TD	Texas A&M, 2022 (Decamerion Richardson - 50)
Returned a blocked PAT kick	vs. Texas A&M, 2000 (Julius Griffith)
Blocked three punts	LSU, 1999 (3; Robert Bean, Eugene Clinton, Rob Knight)
Blocked two punts	LSU, 1999 (3; Robert Bean, Eugene Clinton, Rob Knight)
Blocked one punts	at Louisiana Tech, 2017 (Jeffery Simmons)
Blocked a field goal	Texas A&M, 2022 (Emmanuel Forbes)
Blocked a PAT kick	vs. Miami (Ohio), 2016 (Johnathan Calvin)
Punted 10+ times	at Alabama, 2020 (10)
Did not punt	Troy, 2013
Had a punt blocked	at Auburn, 2021
Had a field goal blocked	at Arkansas, 2013 (Devon Bell; 28-yard attempt)
Had a kicking PAT blocked	at Louisiana Tech, 2017
Missed a kicking PAT	at LSU, 2022
Recovered an onside kick	vs. Tulsa, 2020
Recovered two onside kicks	Missouri, 2020

INDIVIDUAL

Defense

Intercepted three+ passes	Mark McLaurin; vs. Louisville, 2017 (3)
Intercepted two+ passes	Emmanuel Forbes; Texas A&M, 2022 (2)
Returned two interceptions for a touchdown	Johnthan Banks; at Florida, 2009
Returned one interception for a touchdown	Emmanuel Forbes; at Kentucky, 2022
Recovered two+ fumbles	Leo Lewis; at Auburn, 2019 (2)
Forced two+ fumbles	Tyrus Wheat; Vanderbilt, 2020 (2)
Recorded five+ sacks	Greg Favors; at Ole Miss, 1996 (5.5)
Recorded four+ sacks	Greg Favors; at Ole Miss, 1996 (5.5)
Recorded three+ sacks	Montez Sweat; Auburn, 2018 (3.0)
Recorded two+ sacks	Tyrus Wheat; Auburn, 2022 (2.0)
Recorded five+ tackles for loss	Deljuan Robinson; Auburn, 2006 (5.0)
Recorded four+ tackles for loss	A.J. Jefferson; South Alabama, 2016 (4.0)
Recorded three+ tackles for loss	Tyrus Wheat; Auburn, 2022 (3.5)
Recorded 20+ tackles	Mario Haggan; Arkansas, 2000 (20)
Recorded 10+ tackles	Georgia, 2022 (N. Watson, 16; D. Richardson, 10)
Recorded 10+ tackles in back-to-back games	Nathaniel Watson, 2022; Auburn (10), Georgia (16)

Passing

Passed for 600+ yards	K.J. Costello; at LSU, 2020 (623)
Passed for 500+ yards	K.J. Costello; at LSU, 2020 (623)
Passed for 400+ yards	Will Rogers; Arkansas, 2022 (406)
Passed for 300+ yards	Will Rogers; Auburn, 2022 (357)
Attempted 60+ passes	Will Rogers; at Alabama, 2022 (60)
Attempted 50+ Passes	Will Rogers; Georgia, 2022 (51)
Attempted 40+ passes	Will Rogers; Georgia, 2022 (51)
Attempted 30+ passes	Will Rogers; Georgia, 2022 (51)
Completed 40+ passes	Will Rogers; Auburn, 2022 (42)
Completed 35+ passes	Will Rogers; Auburn, 2022 (42)
Completed 30+ passes	Will Rogers; Auburn, 2022 (42)
Threw five+ touchdown passes	Will Rogers; Bowling Green, 2022 (6)
Threw four+ touchdown passes	Will Rogers; Bowling Green, 2022 (6)
Threw three+ touchdown passes	Will Rogers; Auburn, 2022 (3)
Threw six+ interceptions	Michael Henig; LSU, 2007 (6)
Threw five+ interceptions	Michael Henig; LSU, 2007 (6)
Threw four+ interceptions	K.J. Costello; at Kentucky, 2020 (4)
Threw three+ interceptions	Will Rogers; Alabama, 2021 (3)
Completed pass for 90+ yards	Kevin Fant to Terrell Grindle; Kentucky, 2002 (91)
Completed pass for 80+ yards	Tommy Stevens to Kylin Hill; Abilene Christian, 2019 (88)
Completed pass for 70+ yards	Will Rogers to Rara Thomas; Texas A&M, 2022 (75)
Completed pass for 60+ yards	Will Rogers to Rara Thomas; Texas A&M, 2022 (75)
Completed pass for 50+ yards	Will Rogers to Lideatrick Griffin; Auburn, 2022 (57)

Rushing

Rushed 40+ times	Michael Davis; Ole Miss, 1993 (40)
Rushed 35+ times	James Johnson; Alabama, 1998 (36)
Rushed 30+ times	Vick Ballard; Arkansas, 2010 (33)
Rushed for 250+ yards	Nick Fitzgerald; at Ole Miss, 2016 (258)
Rushed for 200+ yards	Kylin Hill; at Arkansas, 2019 (234)
Rushed for 150+ yards	Kylin Hill; Abilene Christian, 2019 (153)
Rushed for 100+ yards	Kylin Hill; Ole Miss, 2019 (132)
Rushed for 100+ yards (QB)	Garrett Shrader; Kentucky, 2019 (125)
Rushed for four+ touchdowns	Nick Fitzgerald; Louisiana, 2018 (4)
Rushed for three+ touchdowns	Kylin Hill; at Arkansas, 2019 (3)
Rushed for two+ touchdowns	Dillon Johnson; Arkansas, 2022 (2)
Had a run of 80+ yards	James Johnson; at Alabama, 1997 (83)
Had a run of 70+ yards	Nick Fitzgerald; Texas A&M, 2018 (76)
Had a run of 60+ yards	Kylin Hill; at Arkansas, 2019 (62)
Had a run of 50+ yards	Kylin Hill; at Arkansas, 2019 (62)
Had a run of 40+ yards	Dillon Johnson; Bowling Green, 2022 (40)

Receiving

Caught 15+ passes	Kylin Hill; at Kentucky, 2020 (15)
Caught 10+ passes	Jo'quavious Marks; Arkansas, 2022 (11)
Had 200+ yards receiving	Donald Gray; Samford, 2016 (207)
Had 150+ yards receiving	Jaden Walley; at Ole Miss, 2020 (167)
Had 100+ yards receiving	Rara Thomas; Texas A&M, 2022 (134)
Caught three+ TD passes	Donald Gray; Samford, 2016 (3)
Caught two+ TD passes	Rara Thomas; Auburn, 2022 (2)

Total Offense/Scoring

Had 550+ yards total offense	K.J. Costello; at LSU, 2020 (585)
Had 500+ yards total offense	K.J. Costello; at LSU, 2020 (585)
Had 400+ yards total offense	Will Rogers; Memphis, 2022 (434)
Had 300+ yards total offense	Will Rogers; Auburn, 2022 (337)
Had both 100 yards passing and rushing	Garrett Shrader; Kentucky, 2019 (125 rush, 180 pass)
Scored four+ touchdowns	Nick Fitzgerald; Louisiana, 2018 (4 rush)
Scored three+ touchdowns	Joʻquavious Marks; Louisiana Tech, 2021 (2 rush, 1 receiving)
Scored two+ touchdowns	Dillon Johnson; Arkansas, 2022 (2 rushing)
Five+ touchdowns responsible for	Will Rogers; Bowling Green, 2022 (6 pass)
Four+ touchdowns responsible for	Will Rogers; Bowling Green, 2022 (6 pass)
Three+ touchdowns responsible for	Will Rogers; Auburn, 2022 (3 pass)
Scored two+ non-offensive TDs	Jeffery Simmons; at Louisiana Tech, 2017 (FR & blocked punt)

Special Teams

Scored 15+ points kicking	Derek DePasquale; UAB, 2010 (17)
Scored 10+ points kicking	Brandon Ruiz; Missouri, 2020 (12)
Attempted five+ field goals	Derek DePasquale; UAB, 2010 (5-for-5)
Attempted four+ field goals	Derek DePasquale; UAB, 2010 (5-for-5)
Attempted three+ field goals	Massimo Biscardi; Auburn, 2022 (2-for-3)
Made one field goal of 50+ yards	Ben Raybon; Bowling Green, 2022 (53)
Attempted two field goals of 50+ yards	Brian Hazelwood; Memphis, 1997 (51, 53)
Attempted one field goal of 50+ yards	Massimo Biscardi; Auburn, 2022 (56)
80+ yard punt	Mike Patrick; at Alabama, 1974
70+ yard punt	Tucker Day; LSU, 2019 (70)
60+ yard punt	Archer Trafford; at Arizona, 2022 (60)
Punted 10+ times	Blake McAdams; at Ole Miss, 2008 (12)
Totaled 175+ kickoff return yards	Jameon Lewis; at Ole Miss, 2012 (183, 5 ret.)
Totaled 150+ kickoff return yards	Jameon Lewis; at Ole Miss, 2012 (183, 5 ret.)
Totaled 100+ kickoff return yards	Lideatrick Griffin, Auburn, 2022 (144, 3 ret.)
Returned a kickoff off for a touchdown	Lideatrick Griffin, Auburn, 2022 (92 yards)
Returned the opening kickoff off for a touchdown	Lideatrick Griffin, NC State, 2021 (100 yards)

THE LAST TIME AN OPPONENT...

TEAM

Defense

Held MSU to 10 or fewer first downs	at Alabama, 2018 (7)
Recorded 10+ sacks	at Ole Miss, 2008 (11)
Recorded nine+ sacks	Alabama, 2019 (9)
Recorded eight+ sacks	Alabama, 2019 (9)
Recorded seven+ sacks	Alabama, 2021 (7)
Recorded six+ sacks	Alabama, 2021 (7)
Recorded five+ sacks	Auburn, 2022 (5)
Scored one safety	Texas A&M, 2013
Scored multiple safeties	Florida, 2005 (2)
Held MSU to 0 or fewer yards rushing	Alabama, 2021 (minus-1)
Held MSU to 25 or fewer yards rushing	Auburn, 2022 (13)
Held MSU to 50 or fewer yards rushing	Georgia, 2022 (47)
Held MSU to 50 or fewer yards passing	Florida, 2010 (33)
Held MSU to 100 or fewer yards passing	Auburn, 2018 (69)
Held MSU to 100 or less yards total offense	at Ole Miss, 2008 (37)
Held MSU to 200 or less yards total offense	at Alabama, 2020 (200)
Held MSU to 300 or less yards total offense	at Alabama, 2022 (293)
Held MSU to 100 or fewer yards both rushing & passing	at Ole Miss, 2008 (minus-51 rush, 88 pass)
Returned an interception for a TD	Alabama, 2021 (Jordan Battle; 40 yards)
Returned a fumble for a TD	at Memphis, 2021 (Blake Sanchez 49-yd fumble recovery)
Passing	

Had 450+ yards passing	Samford, 2016 (468)
Had 400+ yards passing	at Georgia, 2020 (401)
Had 300+ yards passing	at Auburn, 2021 (377)
Had 60+ pass attempts	Samford, 2016 (70)
Had 50+ pass attempts	at Arizona, 2022 (54)
Had 40+ pass attempts	at Arizona, 2022 (54)
Had 40+ pass completions	Samford, 2016 (42)
Had 30+ pass completions	NC State, 2021 (33)
Had 20+ pass completions	Georgia, 2022 (25)
Threw five+ passing TDs	Alabama, 2016 (5)
Threw four+ passing TDs	Alabama, 2021 (4)
Threw three+ passing TDs	Georgia, 2022 (3)

Rushing

Had 400+ yards rushing	Georgia Tech, 2014 (452)
Had 300+ yards rushing	Arkansas, 2016 (357)
Had 200+ yards rushing	Auburn, 2022 (256)
Had 70+ rushing attempts	Oklahoma State, 1998 (71)
Had 60+ rushing attempts	Georgia Tech, 2014 (61)
Had 50+ rushing attempts	Auburn, 2016 (58)
Had 40+ rushing attempts	Auburn, 2022 (46)
Had six+ rushing TDs	Auburn, 2019 (6)
Had five+ rushing TDs	Auburn, 2019 (6)
Had four+ rushing TDs	Auburn, 2022 (4)
Had two players with 100 yards rushing	Arkansas, 2016 (Rawleigh Williams III 205, Devwah Whalev 112)

Receiving

Had two players with 100 yards receiving in a game	at Auburn, 2021 (Hudson, Kobe, 107; Johnson, JaVarrius, 112)
Had 10+ players catch a pass	at Alabama, 2022 (11)
Had eight+ players catch a pass	at Alabama, 2022 (11)

Total Offense/Scoring

Had 600+ yards total offense	Arkansas, 2016 (661)
Had 500+ yards total offense	vs. Texas Tech, 2021 (512)
Had 400+ yards total offense	Georgia, 2022 (468)
Totaled 100+ plays	Samford, 2016 (104)
Totaled 90+ plays	Samford, 2016 (104)
Totaled 80+ plays	vs. Tulsa, 2020 (86)
Totaled 70+ plays	Georgia, 2022 (70)
Successful two-point conversion	Auburn, 2022 (rush)
Failed two-point conversion	Auburn, 2022 (pass)
Had 30+ first downs	Vanderbilt, 2020 (30)
Had 20+ first downs	Georgia, 2022 (20)
Had 10+ penalties	Auburn, 2022 (14)
Had 100+ yards in penalties	Auburn, 2022 (115)
Had 35 minutes+ of possession time	at Kentucky, 2022 (39:22)
Had two 100-yard rushers and one 100-yard receiver	Georgia Tech, 2014 (Days, 171 rush; Thomas, 121 rush; Waller, 114 rec.)
Had one 100-yard rusher and one 100-yard receiver	Arkansas, 2022 (Hornsby, 114 rush; Haselwood 113 rec.)

@HAILSTATEFB HAILSTATE.COM 29

Turnovers	
Committed six+ turnovers	at Kentucky, 2007 (6; 3 INT, 2 fumbles)
Committed five+ turnovers	Vanderbilt, 2020 (5; 3 INT, 2 fumbles)
Did not commit a turnover	Georgia, 2022
Had five+ fumbles	Ole Miss, 2011 (6)
Had four+ fumbles	Charleston Southern, 2017 (4)
Had three+ fumbles	Texas A&M, 2022 (3)
Lost four+ fumbles	LSU, 2004 (4)
Lost three+ fumbles	Auburn, 2019 (3)

Returned a punt for a TD	Kentucky, 2021 (Josh Ali - 74)
Returned a blocked punt for a TD	Ole Miss, 2013 (Terrell Grant - 0)
Returned a kickoff for a TD	NC State, 2021 (Lideatrick Griffin - 100)
Punted 10+ times	Vanderbilt, 2009 (11)
Did not punt	Arkansas, 2016
Missed two+ kicking PATs	Tulane, 2006 (2)
Missed one kicking PAT	Ole Miss, 2019
Blocked a field goal	Arkansas, 2013
Blocked a punt	at Auburn, 2021

INDIVIDUAL

Intercepted three+ passes	Craig Steltz; LSU, 2007 (3
Intercepted two+ passes	Jordan Battle; Alabama, 2021 (2
Recorded three+ sacks	Will Anderson Jr.; Alabama, 2021 (4.0
Recorded two+ sacks	Derick Hall; Auburn, 2022 (2.0
Passing	
Passed for 450+ yards	Devlin Hodges; Samford, 2016 (468
Passed for 400+ yards	JT Daniels; at Georgia, 2020 (401
Passed for 300+ yards	Bo Nix; at Auburn, 2021 (377
Attempted 60+ passes	Devlin Hodges; Samford, 2016 (69
Attempted 50+ passes	Devlin Hodges; Samford, 2016 (69
Attempted 40+ passes	Jayden de Laura; at Arizona, 2022 (45
Completed 40+ passes	Devlin Hodges; Samford, 2016 (42
Completed 30+ passes	Ken Seals; Vanderbilt, 2020 (31
Completed 20+ passes	Stetson Bennett; Georgia, 2022 (2
Threw five+ touchdown passes	Brandon Allen; Arkansas, 2015 (7
Threw four+ touchdown passes	Bryce Young; Alabama, 2021 (
Threw three+ touchdown passes	Stetson Bennett; Georgia, 2022 (3
Completed a pass for 80+ yards	Matt Corral to Braylon Sanders; at Ole Miss, 2020 (8
Completed a pass for 70+ yards	Bryce Young to Jameson Williams; Alabama, 2021 (7
Completed a pass for 60+ yards	Malik Hornsby to Jadon Haselwood; Arkansas, 2022 (6)
Completed a pass for 50+ yards	Will Levis to Dekel Crowdus; at Kentucky, 2022 (50
Rushing	
Rushed 40+ times	Deuce McAllister: Ole Miss 1998 (4

Completed a pass for 50+ yards	Will Levis to Dekel Crowdus; at Kentucky, 2022 (50)
Rushing	
Rushed 40+ times	Deuce McAllister; Ole Miss, 1998 (40)
Rushed 35+ times	Kamryn Pettway; Auburn, 2016 (39)
Rushed 30+ times	Christopher Rodriguez Jr.; at Kentucky, 2022 (31)
Rushed for 200+ yards	Rawleigh Williams III; Arkansas, 2016 (205)
Rushed for 150+ yards	Christopher Rodriguez Jr.; at Kentucky, 2022 (197)
Rushed for 100+ yards	Robby Ashford; Auburn, 2022 (108)
Rushed for five+ touchdowns	Carnell Williams; Auburn, 2003 (6)
Rushed for four+ touchdowns	Benny Snell; at Kentucky, 2018 (4)
Had a run of 80+ yards	Marquis Young; UMass, 2016 (83)
Had a run of 70+ yards	Ladd McConkey; Georgia, 2022 (70)
Had a run of 60+ yards	Ladd McConkey; Georgia, 2022 (70)
Had a run of 50+ yards	Ladd McConkey; Georgia, 2022 (70)

Receiving

Caught 10+ passes	Elijah Moore; at Ole Miss, 2020 (12)
Caught seven+ passes	Barion Brown; at Kentucky, 2022 (7)
Had two players with 10+ receptions	Keyon Henry-Brooks (11) and Cam Johnson (10); Vanderbilt, 2020
Had 200+ yards receiving	DeVonta Harris; at Alabama, 2020 (203)
Had 150+ yards receiving	Jermaine Burton; at Georgia, 2020 (197)
Had 100+ yards receiving	Jadon Haselwood; Arkansas, 2022
Caught four+ TD passes	DeVonta Harris; at Alabama, 2020 (4)
Caught three+ TD passes	DeVonta Harris; at Alabama, 2020 (4)
Caught two+ TD passes	Kayshon Boutte; LSU, 2021 (2)

Total Offense/Scoring

Had 400+ yards total offense	Jalen Hurts; Alabama, 2016 (447)
ilau 400+ yalus totat olielise	
Had 300+ yards of total offense	Stetson Bennett; Georgia, 2022 (303)
Had both 100 yards passing and rushing	Malik Hornsby; Arkansas, 2022 (234 pass/114 rush)
Scored four+ touchdowns	DeVonta Harris; at Alabama, 2020 (4)
Scored three+ touchdowns	Najee Harris; Alabama, 2019 (3 rush)
Seven+ touchdowns responsible for	Brandon Allen; Arkansas, 2015 (7 pass)
Six+ touchdowns responsible for	Brandon Allen; Arkansas, 2015 (7 pass)
Five+ touchdowns responsible for	Kellen Mond; at Texas A&M, 2019 (3 pass, 2 rush)
Four+ touchdowns responsible for	Stetson Bennett; Georgia, 2022 (3 pass, 1 rush)

Special Teams

Scored 10+ points kicking	Jonathan Garibay; vs. Texas Tech, 2021 (10)
Made five+ field goals	Austin MacGinnis; Kentucky, 2016 (5)
Made four+ field goals	Cole Tracy; at LSU, 2018 (4)

SCORING SUMMARY

-		<u>.</u> .		•	0 : B
	s Yds	Time	Result	Qtr.	Scoring Play
	nphis				
10	75	05:07	TD	1	Thomas 1-yd pass from Rogers (Biscardi kick)
13	88	06:32	TD	1	Walley 9-yd pass from Rogers (Biscardi kick)
9	61	03:48	TD	2	Marks 1-yd rush (Biscardi kick)
14	71	07:04	TD	2	Marks 2-yd rush (Biscardi kick)
6	60	02:46	TD	3	Ducking 35-yd pass from Rogers (Biscardi kick)
7	75	04:14	TD	4	Harvey 33-yd pass from Rogers (Biscardi kick)
5	39	01:08	TD	4	Robinson 23-yd pass from Rogers (Biscardi kick)
at A	rizona				
8	70	03:37	TD	1	Marks 9-yd rush (Biscardi kick missed)
3	22	01:11	TD	1	Ducking 9-yd pass from Rogers (Biscardi kick missed)
7	19	03:46	FG	1	Raybon 39-yd field goal
14	76	06:19	FG	2	Raybon 22-yd field goal
8	75	04:15	TD	3	Williams 5-yd from Rogers (Raybon kick)
4	11	01:49	TD	4	Williams 4-yd pass from Rogers (Raybon kick)
12	69	05:58	TD	4	Ducking 2-yd pass from Rogers (Raybon kick)
at LS	SII				
9	87	04:55	TD	1	Marks 37-yd rush (Raybon kick missed)
3	48	00:54	TD	2	Thomas 13-yd pass from Rogers (Raybon kick)
10	34	04:19	FG	3	Raybon 45-yd field goal
			10	Ü	najbon 40 ja nota godi
	ling Gre		TD	1	Dualing 22 and page from Dagara (Dayban kiak)
6 3	7.2 56	01:53	TD TD	1	Ducking 22-yd pass from Rogers (Raybon kick)
ง 12	37	01:06 06:02	FG	1	Price 32-yd pass from Rogers (Raybon kick) Raybon 53-yd field goal
5				2	, , ,
5 5	54 55	02:30	TD TD	2	Ducking 26-yd pass from Rogers (Raybon kick)
5		01:53	TD	3	Calvin 2-yd pass from Rogers (Raybon kick)
	65 72	01:43		ა 4	Griffin 9-yd pass from Rogers (Raybon kick)
8	72	03:10	TD	4	Walley 8-yd pass from Rogers (Raybon kick)
	ıs A&M				
11	94	04:35	TD	2	Ducking 5-yd pass from Rogers (Raybon kick)
9	70	03:19	TD	2	Harvey 4-yd pass from Rogers (Raybon kick)
			TD	3	Richardson 50-yd blocked field goal return (Raybon kick)
12	75	04:53	TD	4	Johnson 1-yd rush (Raybon kick)
1	75	00:11	TD	4	Thomas 75-yd pass from Rogers (Raybon kick)
			TD	4	Forbes 33-yd interception return (Raybon kick)
Arka	ansas				
9	65	03:45	TD	1	Johnson 1-yd rush (Raybon kick)
12	55	04:40	TD	1	Walley 5-yd pass from Rogers (Raybon kick)
9	40	03:02	TD	2	Williams 10-yd pass from Rogers (Raybon kick)
6	58	02:08	TD	3	Ducking 33-yd pass from Rogers (Trafford rush failed)
7	75	02:29	TD	3	Johnson 30-yd rush (Raybon kick)
6	70	03:16	TD	4	Marks 2-yd rush (Raybon kick failed)

Play	s Yds	Time	Result	Qtr.	Scoring Play
at Ke	entucky				
13	57	06:31	FG	2nd	Biscardi 48-yd field goal
8	75	03:06	TD	3rd	Williams 1-yd pass from Rogers (Biscardi kick)
			TD	4th	Forbes 59-yd interception return (Biscardi kick)
at Al	labama				
15	76	03:58	TD	4th	Marks 1-yd rush (No kick)
Aubu	urn				
8	52	02:27	FG	1st	Biscardi 28-yd field goal
4	78	01:38	TD	1st	Ducking 13-yd pass from Rogers (Biscardi kick)
3	25	00:45	TD	2nd	Thomas 22-yd pass from Rogers (Biscardi kick)
			TD	2nd	Griffin 92-yard kickoff return (Biscardi kick)
8	65	2:05	TD	4th	Thomas 33-yd pass from Rogers (Thomas pass from Rogers failed)
6	24	00:27	FG	4th	Biscardi 44-yd field goal
2	25		TD	0T1	Marks 5-yd rush
Geor	gia				
14	62	06:51	FG	2nd	Biscardi 25-yd field goal
5	49	01:31	FG	2nd	Biscardi 36-yd field goal
			TD	2nd	Z. Thomas 63-yd punt return
2	22	00:42	TD	3rd	Harvey 6-yd pass from Rogers (Biscardi kick)
ETSL	J				
at Ol	le Miss				

SCORING BREAKDOWN

MISSISSIPPI STATE DRIVES

Offense: 40 scoring drives (33 TD, 7 FG) Special Teams/Defensive: 4

LONGEST SCORING DRIVES BY:

Plays:	15	at Alabama (10/22)
	14	GEORGIA (11/12)
	14	at Arizona (9/10)
	14	MEMPHIS (9/3)
Yards:	94	TEXAS A&M (10/1)
	88	MEMPHIS (9/3)
Time:	7:04	MEMPHIS (9/3)
	6:51	GEORGIA (11/12)

OPPONENT DRIVES

Offense: 39 scoring drives (28 TD, 11 FG) Special Teams/Defensive: 0

LONGEST SCORING DRIVES BY:

Plays:	14	GEORGIA (11/12)
	14	TEXAS A&M (10/1)
	14	TEXAS A&M (10/1)
	14	at LSU (9/17)
Yards:	94	TEXAS A&M (10/1)
	93	BOWLING GREEN (9/24)
Time:	6:05	TEXAS A&M (10/1)
	6:01	at LSU (9/17)

@HAILSTATEFB HAILSTATE.COM 31

MISCELLANEOUS STATISTICS

Games with a Reception	'18	'19	'20	'21	'22	Streak	Care
Calvin, Jamire	12 (*17*)	12 ('18*)	4	12	4	 11	1
Ducking, Caleb Ford, Scoobie				3 7	10 3		1
Griffin, Lideatrick			4	9	10	12	7
Harmon, Antonio Harvey, Rufus				3	3 10	10	1
Jernighan, J.J.				6	1		
Johnson, Dillon			9	13	9	23	3
Johnson, Kwatrivous Jones, Kameron			1				
Marks, Jo'quavious			11	13	9	33	3
Mosley, Jordan				1	1,		
Price, Simeon Robinson, Justin				2	7	3	
Rogers, Will				1			
Thomas, Rara Walley, Jaden			 10	7 13	10 9	10 5	1
Williams, Austin	7	7	10	13	9	7	- 1
	440	410	100	104	100	•	
Games with 5+ Receptions Calvin, Jamire	18 1 (17*)	19 6 (18*)	'20	<u>'21</u>	'22	Career 8	
Ducking, Caleb					3	3	
ord, Scoobie				1	2	1	
Griffin, Lideatrick Harvey, Rufus				1	7	3 7	
Johnson, Dillon			3	7	4	14	
Marks, Jo'quavious			6	10	3	19 1	
Robinson, Justin Thomas, Rara				1	5	6	
Walley, Jaden			6	7		13	
Williams, Austin			4	4	2	10	
Receptions of 20+ Yards	'18	'19	'20	'21	'22	Career	
Calvin, Jamire	3 ('17*)	10 ('18*)	1	3		17	
Ducking, Caleb Ford, Scoobie				4	5	5 4	
Griffin, Lideatrick				11	4	15	
Harvey, Rufus					4	4	
Johnson, Dillon Marks, Jo'quavious				5 8	1	6 8	
Mosley, Jordan					1	1	
Price, Simeon					2	2	
Robinson, Justin Thomas, Rara				 5	1 10	1 15	
Walley, Jaden			11	9	4	24	
Williams, Austin	3	2	1	9	3	18	
Receptions of 50+ Yards	'18	'19	'20	'21	'22	Career	
Calvin, Jamire	('17*)	1 ('18*)				1	
Ducking, Caleb Griffin. Lideatrick					<u>1</u> 1	1	
Walley, Jaden			1			- i	
	44.0	110	100	104	100	•	
Receptions for a First Down Calvin, Jamire	18 12 (17)	19 26 (18)	'20 7	'21 12	'22	Career 58	
Ducking, Caleb				5	10	15	
Ford, Scoobie			1	13	1	14	
Griffin, Lideatrick Harmon, Antonio				14	16 4	31 4	
Harvey, Rufus				1	22	23	
Jernighan, J.J. Johnson, Dillon			6	4 18	11	4 35	
Marks, Jo'quavious			13	19	7	39	
Mosley, Jordan					2	2	
Price, Simeon Robinson, Justin				 1	2 11	2 12	
Thomas, Rara				11	17	28	
Walley, Jaden			32	33	11	76	
Williams, Austin	5	5	17	35	13	75	
100-Yards Receiving	'18	'19	'20	'21	'22	Career	
Calvin, Jamire	('17)	1 ('18)	1			2	
Thomas, Rara Walley, Jaden			4		1	1 4	
valley, Jauen			4			4	
Games with a Receiving TD	<u>'18</u>	<u>'19</u>	'20	<u>'21</u>	'22	Career	
Calvin, Jamire Ducking, Caleb	3 (*17)	1 ('18)	1	2	6	<u>8</u>	
Griffin, Lideatrick			1		1	2	
Harvey, Rufus				1	3	4	
Marks, Joʻquavious Price, Simeon				3	 1	3 1	
Robinson, Justin				1	1	2	
Thomas, Rara				4	4	8	
Nalley, Jaden Nilliams, Austin	2	2	3	6 2	3	11 12	
Games with Multiple Receiving TDs		'19	'20	'21	'22	Career	
Ducking, Caleb Thomas, Rara				1	2	2	
	1			1	<u> </u>	3	

Runs of 10+ Yards	'18	'19	'20	'21	'22	Career
Johnson, Dillon			4	11	13	28
Marks, Jo'quavious			9	8	9	26
Price, Simeon					2	2
Rogers, Will			5	4	1	10
Runs of 20+ Yards	'18	'19	'20	'21	'22	Career
Marks, Joʻquavious			2	2	2	6
Johnson, Dillon				4	3	7
Rushing First Downs	'18	'19	'20	'21	'22	Career
Jernighan, J.J.				2	1	3
Johnson, Dillon			12	26	19	57
Lovertich, Chance				1		1
Marks, Joʻquavious			18	35	22	75
Price, Simeon					3	3
Rogers, Will			6	6	4	16
Games with a Rushing Touchdown	'18	'19	'20	'21	'22	Career
Johnson, Dillon			3	3	2	8
Marks, Jo'quavious			3	5	6	14
Rogers, Will			1			1
Games with multiple Rushing TDs	'18	'19	'20	'21	'22	Career
Johnson, Dillon			1	1	1	3
Marks, Jo'quavious				1	1	2

Games with 300 yards passing	'18	'19	'20	'21	'22	Career
Rogers, Will			2	11	6	19
Games with 30+ completions	'18	'19	'20	'21	'22	Career
Rogers, Will			4	12	7	23
Completions of 20+ yards	'18	'19	'20	'21	'22	Career
Lovertich, Chance				1		1
Rogers, Will			17	51	36	104
Games with Multiple Passing TDs	'18	'19	'20	'21	'22	Career
Rogers, Will			7	9		17

33

LONG PLAY BREAKDOWN

BY YARDAGE

OFFENSE (41)

Yards	Type	Player(s)	Opponent
*75	Pass	Thomas, Rara from Rogers, Will	TEXAS A&M
57	Pass	Griffin, Lideatrick from Rogers, Will	AUBURN
47	Pass	Walley, Jaden from Rogers, Will	GEORGIA
40	Rush	Johnson, Dillon	BOWLING GREEN
38	Pass	Johnson, Dillon from Rogers, Will	ARKANSAS
*37	Rush	Marks, Jo'Quavious	at LSU
36	Pass	Harvey, Rufus from Rogers, Will	GEORGIA
35	Rush	Johnson, Dillon	at LSU
*35	Pass	Ducking, Caleb from Rogers, Will	MEMPHIS
*33	Pass	Thomas, Rara from Rogers Will	AUBURN
*33	Pass	Ducking, Caleb from Rogers, Will	ARKANSAS
33	Pass	Griffin, Lideatrick from Rogers, Will	ARKANSAS
*33	Pass	Harvey, Rufus from Rogers, Will	MEMPHIS
33	Pass	Ducking, Caleb from Rogers, Will	MEMPHIS
*32	Pass	Price, Simeon from Rogers, Will	BOWLING GREEN
*30	Rush	Johnson, Dillon	ARKANSAS
30	Pass	Walley, Jaden from Rogers, Will	at Kentucky
28	Pass	Mosley, Jordan from Rogers, Will	ARKANSAS
27	Pass	Griffin, Lideatrick from Rogers, Will	TEXAS A&M
27	Pass	Thomas, Rara from Rogers, Will	MEMPHIS
26	Rush	Marks, Jo'quavious	TEXAS A&M
*26	Pass	Ducking, Caleb from Rogers, Will	BOWLING GREEN
25	Pass	Thomas, Rara from Rogers, Will	TEXAS A&M
24	Pass	Thomas, Rara from Rogers, Will	GEORGIA
24	Pass	Williams, Austin from Rogers, Will	at Kentucky
24	Pass	Thomas, Rara from Rogers, Will	at LSÜ
*23	Pass	Robinson, Justin from Rogers Will	MEMPHIS
*23	Pass	Thomas, Rara from Rogers, Will	MEMPHIS
*22	Pass	Thomas, Rara from Rogers, Will	AUBURN
22	Pass	Walley, Jaden from Rogers Will	ARKANSAS
*22	Pass	Ducking, Caleb from Rogers, Will	BOWLING GREEN
22	Pass	Walley, Jaden from Rogers, Will	BOWLING GREEN
21	Pass	Williams, Austin from Rogers, Will	at Alabama
21	Pass	Thomas, Rara from Rogers, Will	TEXAS A&M
21	Pass	Griffin, Lideatrick from Rogers, Will	BOWLING GREEN
20	Pass	Thomas, Rara from Rogers, Will	at Alabama
20	Pass	Harvey, Rufus from Rogers, Will	ARKANSAS
20	Pass	Williams, Austin from Rogers, Will	ARKANSAS
20	Pass	Thomas, Rara from Rogers, Will	at LSU
20	Pass	Harvey, Rufus from Rogers, Will	at Arizona
20	Pass	Price, Simeon from Rogers, Will	MEMPHIS

SPECIAL TEAMS (21)

Yards	Type	Player(s)	Opponent
*92	KR	Griffin, Lideatrick	AUBURN
*63	PR	Thomas, Zavion	GEORGIA
*50	BLKF	Richardson, Decamerion	TEXAS A&M
42	KR	Griffin, Lideatrick	BOWLING GREEN
37	KR	Griffin, Lideatrick	at LSU
37	KR	Griffin, Lideatrick	MEMPHIS
35	KR	Griffin, Lideatrick	AUBURN
32	KR	Price, Simeon	at Alabama
32	KR	Griffin, Lideatrick	at Kentucky
31	KR	Griffin, Lideatrick	ARKANSAS
30	KR	Griffin, Lideatrick	GEORGIA
30	KR	Griffin, Lideatrick	at Arizona
28	KR	Griffin, Lideatrick	at Alabama
28	KR	Griffin, Lideatrick	BOWLING GREEN
27	KR	Griffin, Lideatrick	at LSU
26	KR	Griffin, Lideatrick	GEORGIA
26	PR	Thomas, Zavion	at LSU
23	KR	Price, Simeon	at Alabama
22	PR	Thomas, Zavion	at LSU
21	KR	Thomas, Zavion	BOWLING GREEN
20	PR	Thomas, Zavion	at Arizona

^{* -} touchdown scored on play

DEFENSE (5)

Yards	Type	Player(s)	Opponent
*59	IR	Forbes, Emmanuel	at Kentucky
51	IR	Watson, Nathaniel	at Arizona
*33	IR	Forbes, Emmanuel	TEXAS A&M
29	IR	Green, Jalen	at Arizona
20	IR	Preston, Shawn	BOWLING GREEN

MAILSTATEFB HAILSTATE.COM

LONG PLAY BREAKDOWN

LONG P	LAYS BY	THE NUM	BERS		
BY YARDAGE			BY TYPE		
Yards	No.	TD	Type	No.	TD
100+			Rushing	5	2
90-99	1	1	Passing	36	11
80-89			Punt returns	4	1
70-79	1	1	Kick returns	16	2
60-69	1	1	Interceptions	5	2
50-59	4	2	Fumble returns		
40-49	3		Other	1	1
30-39	22	8	TOTAL	67	18
20-29	35	5			

20+ YARD P	LAY	S BY F	PLAYER	?					
Player	No.	TD	Rush	Rec.	KR	PR	IR	FR	OTH
Ducking, Caleb	5	4		5					
Forbes, Emmanuel	2	2					2		
Green, Jalen	1						1		
Griffin, Lideatrick	16	1		4	12				
Harvey, Rufus	4	1		4					
Johnson, Dillon	4	1	3	1					
Marks, Jo'quavious	2	1	2						
Mosley, Jordan	1			1					
Preston, Shawn	1						1		
Price, Simeon	4	1		2	2				
Richardson, Decamerio	n 1	1							1
Robinson, Justin	1	1		1					
Thomas, Rara	10	4		10					
Thomas, Zavion	5	1			1	4			
Walley, Jaden	4			4					
Watson, Nathaniel	1						1		
Williams, Austin	3			3					
TOTAL	56	14	5	30	12	3	5		1

LONGEST	PLAYS OF THE YEAR	
Rushing 40	Johnson, Dillon	BOWLING GREEN (9/24)
Rushing Touchdov 37	vn Marks, Jo'quavious	at LSU (9/17)
Passing 75	Thomas, Rara	TEXAS A&M (10/1)
Passing Touchdov 75	vn Thomas, Rara	TEXAS A&M (10/1)
Punt Return 63	Thomas, Zavion	GEORGIA (11/12)
Kick Return 92	Griffin, Lideatrick	AUBURN (11/5)
Interception Retu 59	rn Forbes, Emmanuel	at Kentucky (10/15)
Fumble Return		
Punt 60	Trafford, Archer	at Alabama (10/22)
Field Goal 53	Raybon, Ben	BOWLING GREEN (9/24)

Play	#	Long	E (67 PLAYS) Play	Opponent
Passing	36	75*	Thomas, Rara from Rogers, Will	TEXAS A&M (10/1)
Rushing	5	40	Johnson, Dillon	BOWLING GREEN (9/24)
Kick Return	16	92	Griffin, Lideatrick	AUBURN (11/5)
Punt Return	4	63*	Thomas. Zavion	GEORGIA (11/12)
nterception	5	59*	Forbes, Emmanuel	at Kentucky (10/15)
Other '	1	50*	Richardson, Decamerion	TEXAS A&M (10/1)
Орр.	#	Long	Play	Туре
MEMPHIS	8	37	Griffin, Lideatrick	Kick Return
at Arizona	5	51	Watson, Nathaniel	Interception
at LSU	8	37	Jo'quavious Marks	Rush
BOWLING GREEN	10	40	Johnson, Dillon	Rush
TEXAS A&M	7	75	Thomas, Rara from Rogers, Will	Pass
ARKANSAS	9	38	Johnson, Dillon from Rogers, Will	Pass
at Kentucky	4	59	Forbes, Emmanuel	Interception
at Alabama	5	32	Price, Simeon	Kick Return
	5	92	Griffin, Lideatrick	Kick Return
AUBURN			T. 7 .	Punt Return
AUBURN GEORGIA	6	63	Thomas, Zavion	Pulli Retuili
	6	63 	Thomas, Zavion 	Pulit Retuili

		*		
Play	#	Long	Play	Opponent
Passing	32	54*	Stephens, Bryce from Hornsby Malik	ARKANSAS (10/8)
Rushing	13	70	McConkey, Ladd	GEORGIA (11/12)
Kick Return	9	42	Achane, Devon	TEXAS A&M (10/1)
Punt Return	1	20	Muhammad III, Moose	TEXAS A&M (10/1)
Interception				
Орр.	#	Long	Play	Туре
MEMPHIS	7	50*	Ducker, Jevyon	Rush
at Arizona	5	34*	Wiley, Michael	Rush
at LSU	3	47*	Goodwin, Armoni	Rush
BOWLING GREEN	3	31	Bench, Andrew from Orth, Camden	Pass
TEXAS A&M	9	42	Achane, Devon	Kick Return
ARKANSAS	7	54*	Stephens, Bryce from Hornsby, Malik	Pass
at Kentucky	6	50	Crowdus, Dekel from Levis, Will	Pass
at Alabama	3	40	Brooks, Ja'Corey from Young, Bryce	Pass
AUBURN	6	41*	Bigsby, Tank	Rush
GEORGIA	6	70*	McConkey, Ladd	Rush
EAST TENN. ST.				
at Ole Miss				

st - touchdown scored on play

35

STARTERS

()F	F	E	N	S	E

LI	LG	C	RG	RT	QB	RB	WR	WR	WR	WR
K. Johnson	N. Jones	Sharp	Smith	K. Jones	Rogers	Marks	R. Thomas	A. Williams	Harvey	Ducking
K. Johnson	N. Jones	Sharp	Smith	K. Jones	Rogers	Johnson	R. Thomas	A. Williams	Harvey	Ducking
K. Johnson	N. Jones	Sharp	Smith	K. Jones	Rogers	Johnson	R. Thomas	A. Williams	Harvey	Ducking
K. Johnson	N. Jones	Sharp	Smith	K. Jones	Rogers	Johnson	Griffin	A. Williams	Harvey	Ducking
N. Jones	Losoya	Sharp	Smith	K. Jones	Rogers	Johnson	Griffin	A. Williams	Walley	Ducking
N. Jones	Losoya	Sharp	Smith	K. Jones	Rogers	Johnson	R. Thomas	A. Williams	Harvey	Ducking
N. Jones	Losoya	Sharp	Smith	K. Jones	Rogers	Johnson	Griffin	A. Williams	Harvey	Ducking
N. Jones	K. Johnson	Losoya	Smith	K. Jones	Rogers	Marks	Griffin	A. Williams	Walley	Ducking
N. Jones	Losoya	Sharp	Smith	K. Jones	Rogers	Marks	R. Thomas	A. Williams	Walley	Robinson
N. Jones	Losoya	Sharp	Smith	K. Jones	Rogers	Marks	R. Thomas	A. Williams	Walley	Ducking
	K. Johnson K. Johnson K. Johnson N. Jones N. Jones N. Jones N. Jones N. Jones	K. Johnson N. Johnes K. Johnson N. Johnes K. Johnson N. Johnes K. Johnson N. Johnes N. Johnes Losoya N. Johnes Losoya N. Johnes Losoya N. Johnes K. Johnson N. Johnes Losoya	K. Johnson N. Johnes Sharp K. Johnson N. Johnes Sharp K. Johnson N. Johnes Sharp K. Johnson N. Jones Sharp N. Jones Losoya Sharp N. Jones Losoya Sharp N. Jones Losoya Sharp N. Jones K. Johnson Losoya N. Jones Losoya Sharp	K. Johnson N. Jones Sharp Smith N. Jones Losoya Sharp Smith N. Jones K. Johnson Losoya Smith N. Jones Losoya Sharp Smith	K. Johnson N. Jones Sharp Smith K. Jones N. Jones Losoya Sharp Smith K. Jones N. Jones K. Johnson Losoya Smith K. Jones N. Jones Losoya Sharp Smith K. Jones N. Jones Losoya Sharp Smith K. Jones	K. Johnson N. Jones Sharp Smith K. Jones Rogers K. Johnson N. Jones Sharp Smith K. Jones Rogers K. Johnson N. Jones Sharp Smith K. Jones Rogers K. Johnson N. Jones Sharp Smith K. Jones Rogers K. Johnson N. Jones Sharp Smith K. Jones Rogers N. Jones Losoya Sharp Smith K. Jones Rogers N. Jones K. Johnson Losoya Smith K. Jones Rogers N. Jones Losoya Sharp Smith K. Jones Rogers N. Jones Losoya Sharp Smith K. Jones Rogers	K. Johnson N. Jones Sharp Smith K. Jones Rogers Marks K. Johnson N. Jones Sharp Smith K. Jones Rogers Johnson K. Johnson N. Jones Sharp Smith K. Jones Rogers Johnson N. Jones Losoya Sharp Smith K. Jones Rogers Johnson N. Jones Losoya Sharp Smith K. Jones Rogers Johnson N. Jones Losoya Sharp Smith K. Jones Rogers Johnson N. Jones K. Johnson Losoya Smith K. Jones Rogers Marks N. Jones Losoya Sharp Smith K. Jones Rogers Marks	K. Johnson N. Jones Sharp Smith K. Jones Rogers Marks R. Thomas K. Johnson N. Jones Sharp Smith K. Jones Rogers Johnson R. Thomas K. Johnson N. Jones Sharp Smith K. Jones Rogers Johnson Griffin N. Jones Losoya Sharp Smith K. Jones Rogers Johnson Griffin N. Jones Losoya Sharp Smith K. Jones Rogers Johnson R. Thomas N. Jones Losoya Sharp Smith K. Jones Rogers Johnson Griffin N. Jones K. Johnson Losoya Smith K. Jones Rogers Marks Griffin N. Jones Losoya Sharp Smith K. Jones Rogers Marks R. Thomas	K. JohnsonN. JonesSharpSmithK. JonesRogersMarksR. ThomasA. WilliamsK. JohnsonN. JonesSharpSmithK. JonesRogersJohnsonR. ThomasA. WilliamsK. JohnsonN. JonesSharpSmithK. JonesRogersJohnsonR. ThomasA. WilliamsN. JonesLosoyaSharpSmithK. JonesRogersJohnsonGriffinA. WilliamsN. JonesLosoyaSharpSmithK. JonesRogersJohnsonR. ThomasA. WilliamsN. JonesLosoyaSharpSmithK. JonesRogersJohnsonGriffinA. WilliamsN. JonesLosoyaSharpSmithK. JonesRogersMarksGriffinA. WilliamsN. JonesLosoyaSharpSmithK. JonesRogersMarksR. ThomasA. Williams	K. Johnson N. Jones Sharp Smith K. Jones Rogers Marks R. Thomas A. Williams Harvey K. Johnson N. Jones Sharp Smith K. Jones Rogers Johnson R. Thomas A. Williams Harvey K. Johnson N. Jones Sharp Smith K. Jones Rogers Johnson Griffin A. Williams Harvey N. Jones Losoya Sharp Smith K. Jones Rogers Johnson Griffin A. Williams Harvey N. Jones Losoya Sharp Smith K. Jones Rogers Johnson R. Thomas A. Williams Harvey N. Jones Losoya Sharp Smith K. Jones Rogers Johnson Griffin A. Williams Harvey N. Jones K. Johnson Losoya Smith K. Jones Rogers Johnson Griffin A. Williams Harvey N. Jones K. Johnson Losoya Smith K. Jones Rogers Marks Griffin A. Williams Walley

at Ole Miss

DEFENSE

OPPONENT	DE	NG	DT	SLB	MLB	WLB	СВ	S	S	S	СВ
MEMPHIS	Pickering	Young	Charlton	Wheat	Watson	J. Johnson	Forbes	Matthews	Duncan	Green	Richardson
at Arizona	Pickering	Young	Charlton	Wheat	Watson	J. Johnson	Forbes	Matthews	Duncan	Green	Richardson
at LSU	Pickering	Young	Charlton	Wheat	Watson	J. Johnson	Forbes	Matthews	Duncan	Green	Richardson
BOWLING GREEN	Pickering	Young	Charlton	Wheat	Watson	J. Johnson	Forbes	Matthews	Duncan	Green	Richardson
TEXAS A&M	Pickering	Young	Davis	Wheat	Watson	J. Johnson	Forbes	Matthews	Duncan	Green	Richardson
ARKANSAS	Pickering	Young	Charlton	Wheat	Purvis	J. Johnson	Forbes	Matthews	Duncan	Green	Richardson
at Kentucky	Pickering	Young	Charlton	Wheat	Watson	J. Johnson	Forbes	Timbs (LB)	Duncan	Green	Richardson
at Alabama	Pickering	Young	Davis	Wheat	Watson	J. Johnson	Forbes	Matthews	Duncan	Preston	Richardson
AUBURN	Charlton	Young	Crumedy	Wheat	Watson	J. Johnson	Furdge	Matthews	Duncan	Preston	Richardson
GEORGIA	Charlton	Young	Crumedy	Wheat	Watson	J. Johnson	Forbes	Matthews	Duncan	Preston	Richardson
EAST TENNESSEE ST.											

at Ole Miss

CAREER STARTS

Player	Total	LT	LG	С	RG	RT	QB	RB	WR	DE	DT	NG	LB	СВ	S	Bulldog
Williams, Austin	36								36							
Crumedy, Jaden	32										20	12				
Forbes, Emmanuel	31													31		
Sharp, LaQuinston	31		4	22	5											
Wheat, Tyrus	31												31			
Charlton, Randy	30*									13	6					
Duncan, Collin	30														30	
Jones, Kameron	29		11			18										
Rogers, Will	29						29									
Green, Jalen	25*														17	
Smith, Cole	25		1	9	15											
Watson, Nathaniel	24												24			
Walley, Jaden	22								22							
Young, Cameron	22											22				
Marks, Jo'quavious	20							20								
Matthews, Jackie	18*														9	
Johnson, Jett	16												16			
Johnson, Kwatrivous	16	4	1		8	3										
Johnson, Dillon	14							14								
Preston Jr., Shawn	14														5	9
Griffin, Lideatrick	12								12							
Jones, Nick	11	7	4													
Pickering, Nathan	11										11					
Richardson, Decamerion	11													11		
Ducking, Caleb	9								9							
Thomas, Rara	9								9							
Harvey, Rufus	6								6							
Losoya, Steven	6		5	1												
Calvin, Jamire	5*								1							
urdge, Esaias	3													3		
Davis, Jordan	2										2					
Seven Tied	1	Ellinaton, l	Corev. S: Ford	l. Scoobie. W	R; Harris, Jac	k. DE: Purvis	s. J.P., LB: Ro	obinson. Justi	n. WR: Russe	ell. De'Monte.	DE: Timbs. S	Sherman, LB				

* - Total includes starts at previous school | By position starts MSU only

MAILSTATEFB HAILSTATE.COM

PARTICIPATION CHART

	GP/GS	MEM	ARZ	LSU	BG	TAMU	ARK	UK	ALA	AUB	UGA	ETSU	0M
Anderson, Deonte	4/0	Р	Р	Р	Р								
Banks, Jevon	9/0	Р	Р	Р	Р	Р	Р	Р	Р	Р			
Banks, Marcus	10/0	Р	Р	Р	Р	Р	Р	Р	Р	Р	Р		
Biscardi, Massimo	8/0	Р	Р		Р	Р		Р	Р	Р	Р		
Calvin, Jamire	8/0	Р	Р	Р	Р	Р	Р	Р	Р				
Charlton, Randy	10/8	ST	ST	ST	ST	Р	ST	ST	Р	ST	ST		
Cooper, Ty	1/0	Р											
Crumedy, Jaden	2/2									ST	ST		
Davis, Jordan	8/2	Р	Р		Р	ST		Р	ST	Р	Р		
Ducking, Caleb	10/9	ST	ST	ST	ST	ST	ST	ST	ST	Р	ST		
Duncan, Collin	10/10	ST	ST	ST	ST	ST	ST	ST	ST	ST	ST		
Ellington, Corey	9/0	Р	Р		Р	Р	Р	Р	Р	Р	Р		
Forbes, Emmanuel	9/9	ST	ST	ST	ST	ST	ST	ST	ST		ST		
Ford, Scoobie	7/0				Р	Р	Р	Р	Р	Р	Р		
Furdge, Esaias	7/1	Р	Р		Р			Р	Р	ST	Р		
Georgopoulos, George	10/0	Р	Р	Р	Р	Р	Р	Р	Р	Р	Р		
Green, Jalen	10/7	ST	ST	ST	ST	ST	ST	ST	Р	Р	Р		
Griffin, Lideatrick	10/4	Р	Р	Р	ST	ST	Р	ST	ST	Р	Р		
Hammond, Hayes	10/0	Р	Р	Р	Р	Р	Р	Р	Р	Р	Р		
Hargrove, KeTravion	1/0	Р											
Harmon, Antonio	4/0	Р	Р	Р	Р								
Harris, Jack	10/0	Р	Р	Р	Р	Р	Р	Р	Р	Р	Р		
Harvey, Rufus	10/6	ST	ST	ST	ST	Р	ST	ST	Р	Р	Р		
Jackson, Grant	10/0	Р	Р	Р	Р	Р	Р	Р	Р	Р	Р		
Jernighan, J.J.	3/0		Р		Р		Р						
Johnson, Dillon	9/6	Р	ST	ST	ST	ST	ST	ST		Р	Р		
Johnson, Jett	10/10	ST	ST	ST	ST	ST	ST	ST	ST	ST	ST		
Johnson, Kwatrivous	7/5	ST	ST	ST	ST			Р	ST	Р			
Jones, Kameron	10/10	ST	ST	ST	ST	ST	ST	ST	ST	ST	ST		
Jones, Nick	10/10	ST	ST	ST	ST	ST	ST	ST	ST	ST	ST		
Lawrence, Dylan	10/0	Р	Р	Р	Р	Р	Р	Р	Р	Р	Р		
Lewis, John	9/0		Р	Р	Р	Р	Р	Р	Р	Р	Р		
Lewis, Percy	10/0	Р	Р	Р	Р	Р	Р	Р	Р	Р	Р		
Losoya, Steven	10/6	Р	Р	Р	Р	ST	ST	ST	ST	ST	ST		
Marks, Jo'quavious	9/4	ST	Р	Р		Р	Р	Р	ST	ST	ST		
Mata'afa, Matai	2/0	Р			Р								
Matthews, Jackie	10/9	ST	ST	ST	ST	ST	ST	Р	ST	ST	ST		

													\mathbf{v}
	GP/GS	MEM	ARZ	LSU	BG	TAMU	ARK	UK	ALA	AUB	UGA	ETSU	OM
Mitchell, Nic	10/0	Р	Р	Р	Р	Р	Р	Р	Р	Р	Р		
Morant, Jordan	10/0	Р	Р	Р	Р	Р	Р	Р	Р	Р	Р		
Mosley, Jordan	3/0				Р	Р	Р						
Nicholson, DeCarlos	10/0	Р	Р	Р	Р	Р	Р	Р	Р	Р	Р		
Page, DeShawn	8/0	Р	Р	Р	Р			Р	Р	Р	Р		
Pickering, Nathan	10/8	ST	ST	ST	ST	ST	ST	ST	ST	Р	Р		
Preston Jr., Shawn	10/3	Р	Р	Р	Р	Р	Р	Р	ST	ST	ST		
Price, Simeon	10/0	Р	Р	Р	Р	Р	Р	Р	Р	Р	Р		
Purvis, J.P.	10/1	Р	Р	Р	Р	Р	ST	Р	Р	Р	Р		
Raybon, Ben	10/0	Р	Р	Р	Р	Р	Р	Р	Р	Р	Р		
Reese IV, Albert	10/0	Р	Р	Р	Р	Р	Р	Р	Р	Р	Р		
Richardson, Decamerio	n 10/10	ST	ST	ST	ST	ST	ST	ST	ST	ST	ST		
Robertson, Sawyer	4/0	Р	Р		Р		Р						
Robich, Rex	6/0	Р	Р	Р	Р	Р	Р						
Robinson, Justin	10/1	Р	Р	Р	Р	Р	Р	Р	Р	Р	Р		
Rogers, Will	10/10	ST	ST	ST	ST	ST	ST	ST	ST	ST	ST		
Russell, De'Monte	10/0	Р	Р	Р	Р	Р	Р	Р	Р	Р	Р		
Russell, Donterry	3/0				Р	Р		Р					
Sharp, LaQuinston	9/9	ST	ST	ST	ST	ST	ST	ST		ST	ST		
Shaw, Alexander	2/0				Р			Р					
Smith, Cole	10/10	ST	ST	ST	ST	ST	ST	ST	ST	ST	ST		
Thomas, Rara	10/6	ST	ST	ST	Р	Р	ST	Р	Р	ST	ST		
Thomas, Zavion	9/0	Р	Р	Р	Р	Р	Р	Р	Р		Р		
Timbs, Sherman	10/1	Р	Р	Р	Р	Р	Р	ST	Р	Р	Р		
Trafford, Archer	9/0	Р	Р	Р	Р	Р	Р	Р	Р	Р			
Walley, Jaden	10/4	Р	Р	Р	Р	ST	Р	Р	ST	ST	ST		
Washington, Hunter	8/0		Р	Р	Р	Р	Р	Р	Р	Р			
Watson, Nathaniel	10/9	ST	ST	ST	ST	ST	Р	ST	ST	ST	ST		
Wheat, Tyrus	10/10	ST	ST	ST	ST	ST	ST	ST	ST	ST	ST		
Williams, Austin	10/10	ST	ST	ST	ST	ST	ST	ST	ST	ST	ST		
Williams, Trevion	3/0			Р	Р			Р					
Young, Cameron	10/10	ST	ST	ST	ST	ST	ST	ST	ST	ST	ST		
Zakkak, JT	1/0				Р								

CAREER PARTICIPATION

Games/Starts	'18	'19	'20	'21	'22	Career
Anderson, Deonte					4/0	4/0
Banks, Jevon			4/0	6/0	9/0	19/0
Banks, Marcus		7/0*	9/0*	8/0*	10/0	34/0*
Biscardi, Massimo	12/0*	12/0*	12/0*	10/0*	8/0	54/0*
Buys, Reed				2/0		2/0
Calvin, Jamire^	13/0*		4/4*	13/2	8/0	51/6*^
Charlton, Randy	13/1*	10/5*	10/5*	12/11	10/8	55/30*
Cooper, Ty				8/0	1/0	9/0
Crumedy, Jaden	2/0	11/7	11/11	12/12	2/2	38/32
Davis, Jordan			9/0		8/2	17/2
Ducking, Caleb				7/0	10/9	17/9
Duncan, Collin		11/0	10/7	13/13	10/10	44/30
Ellington, Corey				8/1	9/0	17/1
Forbes, Emmanuel			11/9	13/13	9/9	33/31
Ford, Scoobie				8/1	7/0	15/1
Furdge, Esaias	2/0		10/2	6/0	7/1	25/3
Georgopoulos, George	11/0*	12/0*	4/0*	12/0*	10/0	49/0*
Green, Jalen	11/0*	10/7*	9/1*	12/10	10/7	52/25*
Griffin, Lideatrick			9/2	10/6	10/4	29/12
Hammond, Hayes				12/0	10/0	22/0
Hargrove, Ke'Travion				4/0	1/0	5/0
Harmon, Antonio				2/0	4/0	6/0
Harris, Jack		1/0	9/0	5/1	10/0	25/1
Harvey, Rufus				5/0	10/6	15/6
Jackson, Grant			3/0	12/0	10/0	25/0
Jernighan, J.J.				13/0	3/0	16/0
Johnson, Dillon			11/1	13/7	9/6	33/14
Johnson, Jett	2/0		5/0	13/6	10/10	30/16

Games/Starts	'18	'19	'20	'21	'22	Career
Johnson, Kwatrivous	2/0	2/0	8/3	11/8	7/5	30/16
Jones, Kameron			6/6	13/13	10/10	29/29
Jones, Nick				7/1	10/10	17/11
Lawrence, Dylan		1/0	1/0	11/0	10/0	23/0
Lewis, John				4/0	9/0	13/0
Lewis, Percy					10/0	10/0
Lovertich, Chance			6/1*	2/0		8/1
Losoya, Steven					10/6	10/6
Marks, Jo'quavious			11/8	13/8	9/4	33/20
Mata'afa, Matai				1/0	2/0	3/0
Matthews, Jackie			10/1*	13/8*	10/9	33/18*
Mitchell, Nic				2/0	10/0	12/0
Morant, Jordan				8/0*	10/0	18/0*
Mosley, Jordan				1/0*	3/0	4/0*
Nicholson, DeCarlos					10/0	10/0
Page, DeShawn				13/0	8/0	21/0
Pickering, Nathan		9/1	5/0	13/2	10/8	37/11
Preston Jr., Shawn	1/0	7/1	10/6	11/4	10/3	39/14
Price, Simeon				4/0	10/0	14/0
Purvis, J.P.		4/0	5/0	5/0	10/1	24/1
Raybon, Ben+		4/0*		11/0*	10/0	25/0*+
Reese IV, Albert				3/0	10/0	13/0
Richardson, D.			7/0	13/1	10/10	30/11
Robertson, Sawyer					4/0	4/0
Robich, Rex					6/0	6/0
Robinson, Justin			1/0*	8/0*	10/1	19/1*
Rogers, Will			9/6	13/13	10/10	32/29
Russell, De'Monte		4/0		11/1	10/0	25/1

Games/Starts	'18	'19	'20	'21	'22	Career
Russell, Donterry					3/0	3/0
Sharp, LaQuinston		9/5	9/4	13/13	9/9	40/31
Shaw, Alexander%	7/0*	7/0*	5/0*		2/0	23/0*%
Smith, Cole			10/9	13/6	10/10	33/25
Swanson, Cody			1/0	2/0		3/0
Thomas, Rara				10/3	10/6	20/9
Thomas, Zavion					9/0	9/0
Timbs, Sherman	1/0	12/0	10/0	13/0	10/1	46/1
Trafford, Archer				8/0	9/0	17/0
Walley, Jaden			11/8	13/10	10/4	34/22
Washington, Hunter				1/0*	8/0	9/0*
Watson, Nathaniel	2/0	7/0	11/3	12/12	10/9	42/24
Wheat, Tyrus			9/8	13/13	10/10	32/31
Williams, Austin	13/5	13/0	11/9	13/12	10/10	60/36
Williams, Trevion					3/0	3/0
Young, Cameron	1/0	8/0	8/0	12/12	10/10	39/22
Zakkak, JT					1/0	1/0

- * Includes prior school
- ^ Includes 13 games (0 starts) at Washington State in 2017
- + Includes 11 games (O starts) at Fort Lewis in 2017
- % Includes 2 games (0 starts) at Jackson State in 2017

2022 RESULTS & STATISTICS

Team Results

	Date	Opponent		Score	Att.
	09/03/2022	Memphis	W	49-23	54360
	09/10/2022	at Arizona	W	39-17	46275
*	09/17/2022	at LSU	L	16-31	98520
	09/24/2022	Bowling Green	w	45-14	48376
*	10/01/2022	Texas A&M	w	42-24	51930
*	10/08/2022	Arkansas	w	40-17	57849
*	10/15/2022	at Kentucky	L	17-27	61451
*	10/22/2022	at Alabama	L	6-30	100077
*	11/05/2022	Auburn	Wot1	39-33	57769
*	11/12/2022	Georgia	L	19-45	60352

Rushing

Player	gp	att	gain	loss	net	avg	td	lg	avg/g
Dillon Johnson	9	77	424	9	415	5.4	3	40	46.1
Jo'quavious Marks	9	84	403	5	398	4.7	7	37	44.2
Simeon Price	10	23	88	6	82	3.6	0	19	8.2
J.J. Jernighan	3	4	19	0	19	4.8	0	7	6.3
Sawyer Robertson	4	1	0	8	-8	-8.0	0	0	-2.0
George Georgopoulos	10	1	0	11	-11	-11.0	0	0	-1.1
Will Rogers	10	29	35	157	-122	-4.2	0	15	-12.2
Team	10	1	0	0	0	0.0	0	0	0.0
Total	10	220	969	196	773	3.5	10	40	77.3
Opponents	10	340	1752	218	1534	4.5	19	70	153.4

Passing

Player	gp	effic	comp-att-int	pct	yds	td	lg	avg/g
Will Rogers	10	137.7	329-490-5	67.1	3173	27	75	317.3
Sawyer Robertson	4	110.2	4-5-0	80.0	18	0	7	4.5
Team	10	0.0	0-5-0	0.0	0	0	0	0.0
Total	10	136.0	333-500-5	66.6	3191	27	75	319.1
Opponents	10	119.6	193-332-11	58.1	2181	13	68	218.1

Receiving

Player	gp	no.	yds	avg	td	lg	avg/g
Rufus Harvey	10	44	420	9.5	3	36	42.0
Jo'quavious Marks	9	40	223	5.6	0	19	24.8
Dillon Johnson	9	40	239	6.0	0	38	26.6
Caleb Ducking	10	39	416	10.7	8	35	41.6
Rara Thomas	10	38	563	14.8	5	75	56.3
Lideatrick Griffin	10	29	357	12.3	1	57	35.7
Austin Williams	10	26	234	9.0	4	24	23.4
Jaden Walley	10	24	262	10.9	3	47	26.2
Justin Robinson	10	17	172	10.1	1	23	17.2
Simeon Price	10	12	107	8.9	1	32	10.7
Jamire Calvin	8	10	50	5.0	1	9	6.3
Scoobie Ford	7	6	42	7.0	0	12	6.0
Antonio Harmon	4	5	61	12.2	0	16	15.3
Jordan Mosley	3	2	43	21.5	0	28	14.3
J.J. Jernighan	3	1	2	2.0	0	2	0.7
Total	10	333	3191	9.6	27	75	319.1
Opponents	10	193	2181	11.3	13	68	218.1

Game Records

Record	Overall	Home	Away	Neutral
ALL GAMES	6-4	5-1	1-3	0-0
CONFERENCE	3-4	3-1	0-3	0-0
NON-CONFERENCE	3-0	2-0	1-0	0-0

Team Statistics

leam Statistics		
	MSU	OPP
First Downs	228	190
Rushing	54	75
Passing	149	86
Penalty	25	29
Rushing Yardage	773	1534
Rushing attempts	220	340
Average per rush	3.5	4.5
Average per game	77.3	153.4
TDs Rushing	10	19
Passing Yardage	3191	2181
Comp-Att-Int	333-500-5	193-332-11
Average per pass	6.4	6.6
Average per catch	9.6	11.3
Average per game	319.1	218.1
TDs Passing	27	13
Total offense	3964	3715
Average per play	5.5	5.5
Average per game	396.4	371.5
Kick returns: #-Yards	25-681	21-383
Punt returns: #-Yards	16-171	11-60
Int returns: #-Yards	11-212	5-54
Fumbles-Lost	16-8	14-7
Penalties-Yards	68-673	73-562
Punts-Avg	41-40.2	46-42.0
Time of possession / game	29:12	29:39
3rd-down conversion	50/137	52/141
4rd-down conversion	14/26	8/20
PAT-attempts	(33-37) 89%	(28-28) 100%
2-point conversion-attempts	(0-3) 0%	(1-4) 25%

Interceptions

Player	no.	yds	avg	td	lg
Emmanuel Forbes	5	92	18.4	2	59
Jalen Green	1	29	29.0	0	29
Collin Duncan	1	13	13.0	0	13
Shawn Preston Jr.	1	20	20.0	0	20
Nathaniel Watson	1	51	51.0	0	51
Tyrus Wheat	1	0	0.0	0	0
Jackie Matthews	1	7	7.0	0	7
Total	11	212	19.3	2	59
Opponents	5	54	10.8	0	18

2022 RESULTS & STATISTICS

Field Goals	Field Goals													
Player	fg	pct.	01-19	20-29	30-39	40-49	50-99	lg	blk					
Massimo Biscardi	5-7	71.4	0-0	2-2	1-1	2-3	0-1	48	0					
Ben Raybon	4-6	66.7	0-0	1-1	1-2	1-2	1-1	53	0					
Opponents	13-16	81.3	0-0	4-4	4-5	3-4	2-3	51	1					

Player	fg	pct.	01-19	20-29	30-39	40-49	50-99	lg	blk
Massimo Biscardi	5-7	71.4	0-0	2-2	1-1	2-3	0-1	48	0
Ben Raybon	4-6	66.7	0-0	1-1	1-2	1-2	1-1	53	0
Opponents	13-16	81.3	0-0	4-4	4-5	3-4	2-3	51	1
					-				

				PAT					
Player	td	fg	kick	rush	rcv	pass	dxp	saf	pts
Caleb Ducking	8	-	-	-	-	-	-	-	48
Jo'quavious Marks	7	-	-	-	-	-	-	-	42
Ben Raybon	-	4-6	20-22	-	-	-	-	-	32
Rara Thomas	5	-	-	-	-	-	-	-	30
Massimo Biscardi	-	5-7	13-15	-	-	-	-	-	28
Austin Williams	4	-	-	-	-	-	-	-	24
Dillon Johnson	3	-	-	-	-	-	-	-	18
Jaden Walley	3	-	-	-	-	-	-	-	18
Rufus Harvey	3	-	-	-	-	-	-	-	18
Emmanuel Forbes	2	-	-	-	-	-	-	-	12
Lideatrick Griffin	2	-	-	-	-	-	-	-	12
Jamire Calvin	1	-	-	-	-	-	-	-	6
Decamerion Richardson	1	-	-	-	-	-	-	-	6
Justin Robinson	1	-	-	-	-	-	-	-	6
Simeon Price	1	-	-	-	-	-	-	-	6
Zavion Thomas	1	-	-	-	-	-	-	-	6
Total	42	9-13	33-37	0	0	0	0	0	312
Opponents	32	13-16	28-28	1	0	0	0	0	261

Score by Periods											
Team	1st	2nd	3rd	4th	ОТ	тот					
Mississippi St.	76	88	58	84	6	312					
Opponents	21	66	71	103	0	261					

Punting									
Player	no.	yds	avg	lg	tb	fc	i20	50+	blk
George Georgopoulos	26	1007	38.7	50	1	6	8	1	0
Archer Trafford	15	640	42.7	60	1	1	7	4	0
Total	41	1647	40.2	60	2	7	15	5	0
Opponents	46	1931	42.0	64	2	16	11	10	0

	Punt Returns					
s	Player	no.	yds	avg	td	lg
1	Zavion Thomas	12	170	14.2	1	63
	Austin Williams	3	4	1.3	0	3
	Lideatrick Griffin	1	-3	-3.0	0	0
١	Total	16	171	10.7	1	63
3	Opponents	11	60	5.5	0	20

layer	no.	yds	avg	td	lg
Lideatrick Griffin	18	561	31.2	1	92
Simeon Price	6	99	16.5	0	32
Zavion Thomas	1	21	21.0	0	21
Total	25	681	27.2	1	92
Opponents	21	383	18.2	0	42

All Purpose Player	g	rush	rcv	pr	kr	ir	total	avg/g
Lideatrick Griffin	10	0	357	-3	561	0	915	91.5
Dillon Johnson	9	415	239	0	0	0	654	72.7
Jo'quavious Marks	9	398	223	0	0	0	621	69.0
Rara Thomas	10	0	563	0	0	0	563	56.3
Rufus Harvey	10	0	420	0	0	0	420	42.0
Caleb Ducking	10	0	416	0	0	0	416	41.6
Simeon Price	10	82	107	0	99	0	288	28.8
Jaden Walley	10	0	262	0	0	0	262	26.2
Austin Williams	10	0	234	4	0	0	238	23.8
Zavion Thomas	9	0	0	170	21	0	191	21.2
Justin Robinson	10	0	172	0	0	0	172	17.2
Emmanuel Forbes	9	0	0	0	0	92	92	10.2
Antonio Harmon	4	0	61	0	0	0	61	15.3
Nathaniel Watson	10	0	0	0	0	51	51	5.1
lamire Calvin	8	0	50	0	0	0	50	6.3
Jordan Mosley	3	0	43	0	0	0	43	14.3
Scoobie Ford	7	0	42	0	0	0	42	6.0
Jalen Green	10	0	0	0	0	29	29	2.9
J.I. Jernighan	3	19	2	0	0	0	29	7.0
Shawn Preston Jr.	10	0	0	0	0	20	20	2.0
Collin Duncan	10	0	0	0	0	13	13	1.3
Jackie Matthews	10	0	0	0	0	7	7	0.7
Sawyer Robertson	4	-8	0	0	0	0	-8	-2.0
George Georgopoulos	10	-8	0	0	0	0	-8 -11	-2.0 -1.1
3 3 1	10	-112	0	0	0	0	-112	-1.1
Will Rogers								
Total	10	773	3191	171	681	212	5028	502.8
Opponents	10	1534	2181	60	383	54	4212	421.2

Player	g	plays	rush	pass	total	avg/g
Will Rogers	10	519	-122	3173	3051	305.1
Dillon Johnson	9	77	415	0	415	46.1
Jo'quavious Marks	9	84	398	0	398	44.2
Simeon Price	10	23	82	0	82	8.2
J.J. Jernighan	3	4	19	0	19	6.3
Sawyer Robertson	4	6	-8	18	10	2.5
George Georgopoulos	10	1	-11	0	-11	-1.1
Total	10	720	773	3191	3964	396.4
Opponents	10	672	1534	2181	3715	371.5

Team Defense

			Tackles			Sacks	Pass defense			Fumbles		blkd		
##	Player	gp	ua	а	tot	tfl/yds	no-yds	int-yds	brup	qbh	fr-yds	ff	kick	saf
14	Nathaniel Watson	10	42	52	94	8-38	4-30	1-51	1	2		1		
44	Jett Johnson	10	35	49	84	6-18	1-6		2	3	1-0			
3	Decamerion Richardson	10	35	32	67	0.5-1			3		1-0			
2	Tyrus Wheat	10	20	26	46	8-35	5-29	1-0	2	7	2-6			

2022 RESULTS & STATISTICS

				Ta	ckles		Sacks	Pass defense		Fumb	les	blko	d	
##	Player	gp	ua	а	tot	tfl/yds	no-yds	int-yds	brup	qbh	fr-yds	ff	kick	saf
19	Collin Duncan	10	22	22	44	3-21	2-18	1-13	4	1		2		_
0	Jalen Green	10	18	21	39	1.5-2		1-29	3	2	1-0			
8	Jackie Matthews	10	22	15	37	1-1		1-7	4					
93	Cameron Young	10	5	28	33	1-1			1					
13	Emmanuel Forbes	9	16	12	28			5-92	6				1	
5	Randy Charlton	10	12	15	27	4.5-32	3-28			1		1		
22	Nathan Pickering	10	10	13	23	4-7	2-6		1	2				
6	Jordan Davis	8	9	13	22	1.5-2				2		1		
16	DeShawn Page	8	10	11	21	3-5								
12	Shawn Preston Jr.	10	12	8	20	2-3		1-20	2	1	1-0			
26	J.P. Purvis	10	6	9	15	1.5-11	1.5-11			3				
10	Corey Ellington	9	7	7	14									
9	De'Monte Russell	10	3	8	11	1-3				2				_
92	Jevon Banks	9	1	10	11	1.5-6	0.5-4		1					
1	Marcus Banks	10	7	3	10	1-1			2					
27	Esaias Furdge	7	4	6	10	0.5-0			2					
94	Jaden Crumedy	2	2	5	7	2-4	1-2			1				
15	Jack Harris	10	4	3	7	1-2	1-2							
34	Sherman Timbs	10	1	5	6	1-4				1				
17	Jordan Morant	10	1	4	5									
7	Jo'quavious Marks	9	2	2	4									
4	DeCarlos Nicholson	10	1	2	3									
21	Hunter Washington	8	1	2	3									
45	Ty Cooper	1		2	2									
40	Nic Mitchell	10	2		2									
23	Trevion Williams	3		2	2	0.5-2								
24	Dylan Lawrence	10		2	2									
5	Lideatrick Griffin	10	1		1						1-0			
64	Steven Losoya	10		1	1									
37	John Lewis	9		1	1									
43	Hayes Hammond	10		1	1									
89	Ben Raybon	10	1		1									
23	Dillon Johnson	9	1		1									
66	Nick Jones	10	1		1									
63	LaQuinston Sharp	9	1		1									
57	Cole Smith	10	1		1									
18	Justin Robinson	10	1		1									
	Totals	10	317	392	709	54-199	21-136	11-212	34	28	7-6	5	1	0
	Opponents	10	333	408	741	48-221	20-159	5-54	57	26	8-68	10	0	0

#0 • RARA THOMAS • WR • 6-2 • 200 • SO.



GAME HIGHS

SEASON		CAREER
8 at Alabama (10/22)	Receptions	8 at Alabama (10/22/22)
134 vs. Texas A&M (10/1)	. Receiving Yards	. 134 vs. Texas A&M (10/1/22)
2 vs. Auburn (11/5)	Receiving TD	.2, 2x, Last vs. Auburn (11/5/22)
75 vs. Texas A&M (10/1)	. Long Reception .	75 vs. Texas A&M (10/1/22)

NOTABLES

- Led MSU with 84 receving yards and his second multi-TD game against Auburn (11/5)
- Led the team with 73 yards on a career-high eight catches at No. 6 Alabama (10/22)
- Posted a career-high 134 receiving yards against No. 17 Texas A&M (10/1)
- Caught a 75-yard touchdown, the longest reception by a Bulldog since 2020
- MSU's leading receiver at LSU (9/17) with 67 yards and a touchdown

CAREER	RECEIVING	STATS
--------	-----------	-------

Year	GP-GS	Rec.	Yds.	TD	Lg.	Rec./G	YPC	Avg./G
2021	10-3	18	252	5	37	1.8	14.0	25.2
2022	10-6	38	563	5	75	3.8	14.8	56.3
TOTALS	20-9	56	815	10	75	2.8	14.6	40.8

CAREER ALL PURPUSE										
Rush	Rec.	PR	KR	IR	Total	Avg./G				
0	252	0	0	0	252	25.2				
0	563	0	0	0	563	56.3				
$\overline{}$	915	0	n	<u> </u>	915	/N 8				

#2 • WILL ROGERS • QB • 6-2 • 210 • JR.



GAME HIGHS

SEASON	CAREER
42 vs. Auburn (11/5)	Completions 50 at Memphis (9/18/21)
60 at Alabama (10/22)	Attempts 67 at Memphis (9/18/21)
450 vs. Memphis (9/3)	Pass Yards450 vs. Memphis (9/3/22)
6 vs. Bowling Green (9/24)	Pass TD6, 2x, Last vs. Bowling Green (9/24/22)
75 vs. Texas A&M (10/1)	Long Pass 75 vs. Texas A&M (10/1/22)
5, 2x, Last at Alabama (10/22)	Rushes 9 vs. Alabama (10/16/21)
(-7) vs. Georgia (11/12)	Rush Yards 26 at Ole Miss (11/28/20)
-	Rush TD 1 vs. Tulsa (12/31/20)
15 vs. Auburn (11/5)	Long Rush18 vs. Ole Miss (11/25/21)

NOTABLES

- Broke MSU career passing yards and passing touchdowns records against Auburn (11/5)
- Broke the SEC career completions record against Arkansas (10/8)
- Leading the SEC in completions per game, passing TDs and passing yards
- Has thrown for at least 300 yards and three touchdowns in 15 of his 32 games
- Tied his school record with six TD passes against Bowling Green (9/24)

CAREER PASSING STATS

Year	GP-GS	C - A - I	Yds.	TD	Lg.	Pct.	YPA	Avg./G	Effic.
2020	9-6	239-346-7	1,976	11	51	69.1	5.7	219.6	123.5
2021	13-13	505-683-9	4,739	36	56	73.9	6.9	364.5	145.0
2022	10-10	329-490-5	3,173	27	75	67.1	6.5	317.5	137.7
TOTALS	32-29	1,073-1,519-21	9,888	74	75	70.6	6.5	309.0	138.6

CAREER TOTAL OFFENSE

Rush	Pass	Total	Avg./G	
-41	1,976	1,935	215.0	
-97	4,739	4,642	357.1	
-122	3,173	3,051	305.1	
-260	9.888	9.628	300.9	

#4 • CALEB DUCKING • WR • 6-5 • 205 • R-SR.



GAME HIGHS

NOTABLES

- Tied for 19th in the FBS and third in the SEC with eight receiving TDs
- Caught three passes for 14 yards and a touchdown against No. 17 Texas A&M (10/1)
- Posted a career-high 96 receiving yards with two TDs against Bowling Green (9/24)
- Hauled in a career-high and team-leading seven receptions for 56 yards at

Arizona (9/10), including his first career multi-touchdown game

CAREER RECEIVING STATS

Year	GP-GS	Rec.	Yds.	TD	Lg.	Rec./G	YPC	Avg./G
2021	7-0	9	83	0	18	1.3	9.2	11.9
2022	10-9	39	416	8	35	3.9	10.7	41.6
TOTALS	17-9	48	499	8	35	2.8	10 4	29 4

CAREER ALL PURPOSE

٠	VARIETI ALLI VIII VOL							
i	Rush	Rec.	PR	KR	IR	Total	Avg./G	
i	0	83	0	0	0	83	11.9	
i	0	416	0	0	0	416	41.6	
:	0	499	0	0	0	499	29.4	

#5 • LIDEATRICK "TULU" GRIFFIN • WR • 5-10 • 180 • JR.



GAME HIGHS

SEASON	CAREER
6 vs. Bowling Green (9/24)	Receptions 6 vs. Bowling Green (9/24/22)
60 vs. Memphis (9/3)	. Receiving Yards77 vs. Ole Miss (11/25/21)
1 vs. Bowling Green (9/24)	Receiving TD1, 2x, Last vs.Bowling Green (9/24/22)
57 vs. Auburn (11/5)	. Long Reception57 vs. Auburn (11/5/22)
3, 2x, Last vs. Georgia (11/12).	KO Returns4, 2x, Last vs. Ole Miss (11/25/21)
144 vs. Auburn (11/5)	. KO Return Yards 144, 2x, Last vs. Auburn (11/5/22)
1 vs. Auburn (11/5)	KO Return TD1, 2x, Last vs. Auburn (11/5/22)
92 vs. Auburn (11/5)	. Long KO Return100 vs. NC State (9/11/21)

NOTABLES

- Collected a career-high 199 all-purpose yards against Auburn (11/5)
- Totaled 144 kick return yards including a 92-yard touchdown against the Tigers
- Hauled in a career-long 33-yard reception against Arkansas (10/8)
- · Leads the FBS, averaging 33.2 yards per kickoff return this year
- Hauled in a career-high six receptions for 57 yards against Bowling Green (9/24)

CAREER	CAREER RECEIVING STATS								
Year	GP-GS	Rec.	Yds.	TD	Lg.	Rec./G	YPC	Avg./G	
2020	9-2	10	61	1	13	1.1	6.1	6.8	
2021	10-6	26	269	0	32	2.6	10.3	26.9	
2022	10-4	29	357	1	57	2.9	12.3	35.7	
TOTALS	29-12	65	687	2	57	2.2	10.6	23.7	

CAREER ALL PURPOSE							
Rush	Rec.	PR	KR	IR	Total	Avg./G	
0	61	0	261	0	322	35.8	
0	269	0	459	0	728	72.8	
0	357	-3	561	0	915	91.5	
0	687	-3	1,281	0	1,965	67.8	

#6 • JAMIRE CALVIN • WR • 5-10 • 160 • GR.



GAME HIGHS

JEAJUN		CANEEN
4 vs. Bowling Green (9/24)	Receptions	.7, 2x, Last at Utah (12/19/20)
17 vs. Bowling Green (9/24)	Receiving Yards	104 at Utah (12/19/20)
1 vs. Bowling Green (9/24)	Receiving TD	2 at Auburn (11/13/21)
9 at LSU (9/17)	Long Reception	54 at Stanford (10/27/18)

NOTABLES

CVDEED

CADEED

- Posted season highs in receptions (4) and yards (17) against Bowling Green (9/24)
- Also caught his frist touchdown of the year against the Falcons
- Caught three passes for 33 yards in State's road win last year at Texas A&M (10/2/21)
- Hauled in a season-high four receptions for 20 yards against Auburn (11/13/21)
- Picked up a pair of touchdowns at Auburn as well (11/13/21)

CAREE	R RECEI	VING	STATS

Year	GP-GS	Rec.	Yds.	TD	Lg.	Rec./G	YPC	Avg./G
2017 (WSU)	13-0	33	300	3	25	2.5	9.1	23.1
2018 (WSU)	13-1	42	497	1	54	3.2	11.8	38.2
2019 (WSU)			RE	DSHIRT SEAS	ON			
2020 (WSU)	4-4	17	183	1	49	4.3	10.8	45.8
2021	13-2	29	220	3	40	2.2	7.6	16.9
2022	8-0	10	50	1	9	1.3	5.0	6.3
TOTALS	51-7	131	1,250	9	54	2.6	9.5	25.0

CA	REEF	R ALL PU	RPOSE

	Rush	Rec.	PR	KR	IR	Total	Avg./G	
	0	300	0	0	0	300	23.1	
	0	497	0	0	0	497	38.2	
			RED	SHIRT SEAS	30N			
	0	183	0	0	0	183	45.8	
	0	220	0	0	0	220	16.9	
	0	50	0	0	0	50	6.3	
:		1 250	n	n	n	1 250	24.5	

#7 • JO'QUAVIOUS MARKS • RB • 5-10 • 205 • JR.

CEVCUN



GAME HIGHS

JEAJUN		CAREER
16 vs. Arkansas (10/8)	Rushes	20 vs. Kentucky (10/30/21)
54 vs. Texas A&M (10/1)	Rush Yards	72 vs. Tulsa (12/31/20)
2 vs. Memphis (9/3)	Rush TD2,	2x, Last vs. Memphis (9/3/22)
37 at LSU (9/17)	Long Rush	37 at LSU (9/17/22)
11 vs. Arkansas (10/8)	Receptions	11 vs. Arkansas (10/8/22)
80 vs. Arkansas (10/8)	Receiving Yards .	80 vs. Arkansas (10/8/22)
	Receiving TD	. 1, 3x, Last at Arkansas (11/6/21)
19 at Kentucky (10/15)	Long Recention	21 at Vanderhilt (10/23/21)

NOTABLES

- Second in school history with 179 career receptions, which is most by a RB
- Set career highs in receptions (11) and receiving yards (80) against Arkansas (10/8)
- Broke a career-long 37 yard rush for a touchdown at LSU (9/17)
- Tied a career-high with two rushing touchdowns against Memphis (9/3)
- Riding SEC's second-longest active streak of games with a reception (32)

CADEED DIISHING/DECEIVING STATS

CAREER	เ หบอกเทษ/	KECEIVINU J	IAIJ						
Year	GP-GS	Att.	Yds.	TD	Lg.	Rec.	Yds.	TD	Lg.
2020	11-0	70	312	3	28	60	268	0	19
2021	13-8	106	416	6	23	83	502	3	21
2022	9-4	84	398	7	37	40	223	0	19
TOTALS	33-12	260	1.126	16	37	183	993	3	21

CAREER ALL PURPOSE

Rush	Rec.	PR	KR	Total	Avg./G
312	268	0	0	580	52.7
416	502	0	231	1,149	88.4
398	223	0	0	621	69.0
1,126	993	0	231	2,350	71.2

PLAYER BIOS

2022 MISSISSIPPI STATE OFFENSIVE PLAYER PROFILES

#8 • JORDAN MOSLEY • WR • 6-0 • 195 • R-FR.



NOTABLES

- Hauled in a career-high 43 receiving yards against Arkansas (10/8)
- Made his MSU debut against Bowling Green (9/24)
- Transferred from Northwestern where he played four games
- Finished his senior season of high school with 34 receptions for 655 yards

and 11 touchdowns

CAREER	AREER RECEIVING STATS							
Year	GP-GS	Rec.	Yds.	TD	Lg.	Rec./G	YPC	Avg./G
2021 (NW)	4-0	1	7	0	7	0.3	7.0	2.3
2022	3-0	2	43	0	28	0.7	21.5	14.3
TOTALS	6-0	3	50	0	28	0.5	16.7	7.1

- 3	CAREER ALL PURPUSE									
_ :	Rush	Rec.	PR	KR	IR	Total	Avg./G			
	0	7	0	0	0	7	2.3			
	0	43	0	0	0	43	14.3			
-	0	7	0	0	0	7	7.1			

#11 • JADEN WALLEY • WR • 6-0 • 185 • JR.



SEASON		CAREER
4 vs. Auburn (11/5)	Receptions	9 at Ole Miss (11/28/20)
52 vs. Georgia (11/12)	. Receiving Yards	156 at Ole Miss (11/28/20)
1, 3x, Last vs. Arkansas (10/8)	Receiving TD1, 1	1x, Last vs. Arkansas (10/8/22)
47 vs. Georgia (11/12)	Long Reception	51 at Georgia (11/21/20)

GAME HIGHS

NOTABLES

- Hauled in a season-long 47-yard pass against No. 1 Georgia (11/12)
- Set season-highs in receptions (4) and receving yards (41) against Auburn (11/5)
- Hauled in his third touchdown of the season against Arkansas (10/8)
- Caught three passes for 30 yards and a touchdown against Memphis (9/3)
- Now 10th in MSU history with 131 career catches

\sim $^{\wedge}$	D	CCD	DE	CE	IVIN	C CI	TATS
LA	ın	CCR	RΕ	LE	IVIN	u a	IAIƏ

Year	GP-GS	Rec.	Yds.	TD	Lg.	Rec./G	YPC	Avg./G
2020	11-8	52	718	2	51	4.7	13.8	65.3
2021	13-10	55	628	6	29	4.2	11.4	48.3
2022	10-4	24	262	3	47	2.4	10.9	26.2
TOTALS	34-22	131	1,608	11	51	3.9	12.3	47.3

CAREER ALL PURPOSE									
Rush	Rec.	PR	KR	IR	Total	Avg./G			
0	718	21	11	0	750	68.2			
0	628	130	0	0	758	58.3			
0	262	0	0	0	262	26.2			
$\overline{}$	1.608	151	11	n	1 770	52 1			

#12 • SAWYER ROBERTSON • QB • 6-4 • 215 • R-FR.



SEASON CAREER
3 vs. Bowling Green (9/24) Completions3 vs. Bowling Green (9/24/22)
4 vs. Bowling Green (9/24)
11 vs. Bowling Green (9/24)Pass Yards 11 vs. Bowling Green (9/24/22)
Pass TD
7, 2x, Last vs. Bowling Green (9/24) Long Pass 7, 2X, Last vs. Bowling Green (9/24/22)
1 vs. Bowling Green (9/24)
(-8) vs. Bowling Green (9/24)Rush Yards(-8) vs. Bowling Green (9/24/22)
Rush TD.
(-8) vs. Bowling Green (9/24)Long Rush(-8) vs. Bowling Green (9/24/22)

GAME HIGHS

NOTABLES

- Went 3-for-4 for 18 yards against Bowling Green (9/24)
- Completed his first collegiate pass attempt at Arizona (9/10)
- Made his first appearance as a Bulldog against Memphis (9/3)
- Redshirted in his first year with the program
- Threw for 11,302 yards and 135 touchdowns throughout his high school career

CAREER	PASSING	STATS
--------	----------------	-------

OMILE	VANLER I AUGINU VIAIU									
Year	GP-GS	C-A-I	Yds.	TD	Lg.	Pct.	YPA	Avg./G	Effic.	
2022	4-0	4-5-0	18	0	7	80.0	3.3	4.5	110.2	
TOTALS	4-0	4-5-0	18	0	7	80.0	3.3	4.5	110.2	

CARE	EK IVIA	L UFFER	1SE	
Rush	Pass	Total	Avg./G	
-	18	18	4.5	
	18	18	4.5	

#18 • JUSTIN ROBINSON • WR • 6-4 • 220 • R-SO.



as A&M (10/1)	rds 50 vs. Texas A&M (10/1/22) D1, 2x, Last vs. Memphis (9/3/22)
emphis (9/3)Long Recept	ion23 vs. Memphis (9/3/22)
as A&M (10/1) Receptions xas A&M (10/1) Receiving Ya	s6 vs. Texas A&M (10/1/2 rds 50 vs. Texas A&M (10/1/2 D1, 2x, Last vs. Memphis (9/3/2

GAME HIGHS

NOTABLES

- Made four receptions for 31 yards in his first collegiate start against Auburn (11/5)
- Led the team with a career-high five receptions against No. 17 Texas A&M (10/1)
- Caught two passes for 20 yards against Bowling Green (9/24)

CARFER ALL PURPOSE

• In first MSU game hauled in a touchdown on a career-long reception of 23

yards against Memphis (9/3)

CAREER RECEIVING STATS											
Year	GP-GS	Rec.	Yds.	TD	Lg.	Rec./G	YPC	Avg./G			
2020 (UGA)	1-0	0	0	0	0	0.0	0.0	0.0			
2021 (UGA)	8-0	2	18	1	12	0.3	9.0	2.3			
2022	10-1	17	172	1	23	1.7	10.1	17.2			
TOTALS	19-1	19	190	2	23	1.0	10.0	10.0			

CARLLE ALL I ORI OOL										
Rush	Rec.	PR	KR	IR	Total	Avg./G				
0	0	0	0	0	0	0/0				
0	18	0	0	0	18	2.3				
0	172	0	0	0	172	17.2				
	190	0	0	0	190	10.0				

#22 • SIMEON PRICE • RB • 6-0 • 205 • R-FR.



NOTABLES

- Set career-highs in rushes (8), rushing yards (36), receptions (4) and kick return yards (55) at No. 6 Alabama (10/22)
- Hauled in a career-long 32-yard pass for his first career touchdown against Bowling Green (9/24)
- Made his first career reception against Memphis (9/3)

CAREER	CAREER RUSHING/RECEIVING STATS											
Year	GP-GS	Att.	Yds.	TD	Lg.	Rec.	Yds.	TD	Lg.			
2021	4-0	0	0	0	0	0	0	0	0			
2022	10-0	23	82	0	19	12	107	1	32			
TOTALS	14-0	23	82	0	19	12	107	1	32			

CAREER ALL PURPUSE									
 Rush	Rec.	PR	KR	Total	Avg./G				
0	0	0	0	0	0.0				
82	107	0	99	288	28.8				
82	107	0	99	288	20.6				

#23 • DILLON JOHNSON • RB • 6-0 • 215 • JR.



SEASON	CAREER
16 vs. Arkansas (10/8)	Rushes 16 vs. Arkansas (10/8/22)
89 vs. Arkansas (10/8)	Rush Yards 89 vs. Arkansas (10/8/22)
2 vs. Arkansas (10/8)	Rush TD2, 3x, Last vs. Arkansas (10/8/22)
40 vs. Bowling Green (9/24)	Long Rush 40 vs. Bowling Green (9/24/22)
6, 2x, Last at Arizona (9/10)	Receptions 9, 2x, Last vs. Ole Miss (11/25/21)
60 vs. Arkansas (10/8)	Receiving Yards 70 vs. NC State (9/11/21)
	Receiving TD 1 at Auburn (11/13/20)
38 vs. Arkansas (10/8)	Long Reception 38 vs. Arkanssas (10/8/22)

GAME HIGHS

NOTABLES

- Rushed for a career-high 89 yards with two TDs against Arkansas (10/8)
- Averaging 5.99 yards per carry, which is 11th in the SEC
- Rushed for 69 yards and a touchdown against No. 17 Texas A&M (10/1)
- Had a career-long 40 yard rush against Bowling Green (9/24)
- Ranks eighth in MSU history with 132 career receptions

CAREER	CAREER RUSHING/RECEIVING STATS CAREER ALL PURPOSE														
Year	GP-GS	Att.	Yds.	TD	Lg.	Rec.	Yds.	TD	Lg.	Rush	Rec.	PR	KR	Total	Avg./G
2020	11-1	51	225	4	11	36	157	0	10	225	157	0	0	382	34.7
2021	13-7	89	485	4	32	65	422	1	26	485	422	0	42	949	73.9
2022	9-6	77	415	3	40	40	219	0	38	415	239	0	0	654	72.7
TOTALS	33-14	217	1,125	11	40	141	818	1	38	1,125	818	0	42	1,985	60.2

#24 • SCOOBIE FORD • WR • 5-11 • 175 • R-SR.



OANE IIIOIIO
SEASON CAREER
3 vs. Bowling Green (9/24) Receptions 4 at Texas A&M (10/2/21)
20 vs. Bowling Green (9/24) Receiving Yards 65 at Arkansas (11/6/21)
Receiving TD
12 vs. Bowling Green (9/24) Long Reception29 at Arkansas (11/6/21)

GAME HIGHS


NOTABLES

- Caught three passes for 20 yards in his season debut against Bowling Green (9/24)
- Made his first career start on the road at Auburn (11/13/21)
- Had a season-high five receptions for 63 yards against the Commodores (10/23/21)
- Hauled in a season-high 65 receiving yards on three catches against Arkansas (11/6/21)
- Former walk-on who earned a scholarship with the program in 2021

CAREER RECEIVING STATS											
Year	GP-GS	Rec.	Yds.	TD	Lg.	Rec./G	YPC	Avg./G			
2021	8-1	19	247	0	29	2.4	13.0	30.9			
2022	7-0	6	42	0	12	0.9	7.0	6.0			
TOTALS	15-1	25	289	0	29	1.7	11.6	19.3			

CAREER ALL PURPOSE										
Rush	Rec.	PR	KR	IR	Total	Avg./G				
0	247	0	0	0	247	30.9				
0	42	0	0	0	42	6.0				
0	289	0	0	0	289	19.3				

#57 • COLE SMITH • OL • 6-3 • 305 • R-SR.



SEASON		CAREER
69.0 vs. Texas A&M (10/1)	Offensive	73.2 vs. Tennessee State (11/20/21)
83.8 vs. Arkansas (10/8)	Pass Blocking	87.5 at Arkansas (11/6/21)
76.3 vs. Texas A&M (10/1)	Run Blocking.	. 76.3 vs. Texas A&M (10/1/22)

GAME HIGHS

CAREER BLOCKING STATS							
Year	GP-GS	OFF*	PBLK*	RBLK*	*per PFF.com		
2018 (LSU)	2-0	-	-	-			
2019	-	-	-	-			
2020	10-9	41.3	31.5	43.3			
2021	13-6	61.8	74.3	60.2			
2022	10-10	62.6	65.3	59.7			
TOTALS	35-25	-	-	-			

NOTABLES

- Earned a career-high run block grade (76.3) against No. 17 Texas A&M (10/1)
- Tied for MSU's highest pass blocking grade of the week (87.5) against Arkansas (11/6/21)
- Paved the way for State to rack of 600 yards of total offense versus Tennessee St. (11/20/21)
- Made first career start at left guard in the Liberty Bowl (12/28/21)
- MSU's offense gained over 400 yards a game in all five of his 2021 starts at right guard

#58 • KAMERON JONES • OL • 6-5 • 315 • R-SR.



GAME HIGHS

SEASON		CAREER
35.7 vs. Arkansas (10/8)	Offensive	80.4 vs. Arkansas (10/8/22)
30.3 vs. Memphis (9/3)	Pass Blocking	.87.8 at Texas A&M (10/2/21)
36.4 vs. Arkansas (10/8)	Run Blocking	85.8 at Memphis (9/18/21)

CAREER BLOCKING STATS

Year	GP-GS	OFF*	PBLK*	RBLK*	*per PFF.com
2020	6-6	54.6	61.5	52.0	
2021	13-13	68.8	78.6	67.4	
2022	10-10	63.1	65.0	62.7	
TOTALS	29-29		-	-	

NOTABLES

- Had a career-high 85.7 offensive grade against Arkansas (10/8)
- Started all 13 games on the offensive line in 2021
- In his first start at left guard, the Bulldogs churned out 435 yards of total offense
- Posted MSU's highest run blocking grade (77.6) according to PFF against LSU (9/25/21)
- Recorded MSU's highest pass blocking grade (87.8) at Texas A&M (10/2/21)

#63 • LAQUINSTON SHARP • OL • 6-3 • 310 • GR.



GAME HIGHS

SEASON		CAREER
78.0 vs. Texas A&M (10/1)	Offensive	85.7 at Louisiana (8/31/19)
86.2 at Arizona (9/10)	Pass Blocking .	89.0 at Alabama (10/31/20)
73.1 vs. Auburn (11/5)	Run Blocking	90.9 at Louisiana (8/31/19)

CAREER BLOCKING STATS

Year	GP-GS	OFF*	PBLK*	RBLK*	*per PFF.com
2019	9-5	61.1	50.8	62.5	
2020	9-4	55.0	70.0	42.7	
2021	13-13	76.6	83.8	73.8	
2022	9-9	68.2	80.2	61.6	
TOTALS	/0-21				

NOTABLES

- Posted 70-plus grades in offense, pass blocking and run blocking against
 No. 17 Texas A&M (10/1)
- Pass blocking grade of 84.6 was fifth in the FBS in Week 5
- Named SEC Co-Offensive Lineman of the Week (9/5 and 9/12)
- Posted an 86.2 pass blocking grade at Arizona (9/10), which was No. 3 among FBS centers in Week 2

#64 • STEVEN LOSOYA III • OL • 6-4 • 310 • R-JR.



GAME HIGHS

SEASON		CAREER
76.9 vs. Bowling Green (9/24)	Offensive	76.9 vs. Bowling Green (9/24/22)
86.8 vs. Texas A&M (10/1)	Pass Blocking	86.8 vs. Texas A&M (10/1/22)
79.2 vs. Bowling Green (9/24)	Run Blocking	79.2 vs. Bowling Green (9/24/21)

CAREER BLOCKING STATS

Year	GP-GS	OFF*	PBLK*	RBLK*	*per PFF.com
2019 (MT)	3-0	60.1	-	60.1	
2020 (MT)	7-3	57.8	56.0	56.3	
2021 (MT)	13-11	58.9	53.2	60.7	
2022	10-6	59.8	70.3	56.0	
TOTALS	33-20	-	-	-	

NOTABLES

- Played 35 snaps at center at No. 22 Kentucky (10/15) and started there at No. 6 Alabama (10/22)
- In his first MSU start, led the team with a career-high 86.8 pass blocking grade against No. 17 Texas A&M (10/1), which was second among SEC linemen
- Made his Bulldog debut against Memphis (9/3)

#66 • NICK JONES • OL • 6-3 • 300 • R-JR.



GAME HIGHS

SEASUN		CAREER
66.4 at Arizona (9/10)	Offensive	75.4 vs. Tennessee State (11/20/21)
80.0 at Arizona (9/10)	Pass Blocking.	87.8 vs. Texas Tech (12/28/21)
65.1 at Kentucky (10/15)	Run Blocking.	.88.4 vs. Tennessee State (11/20/21)

CAREER BLOCKING STATS

	•				
Year	GP-GS	OFF*	PBLK*	RBLK*	*per PFF.com
2021	7-1	75.8	88.4	78.6	
2022	10-10	62.4	71.9	55.4	
TOTALS	17-11	-	-	-	

NOTABLES

- Turned in a season-high 80.0 pass blocking grade at Arizona (9/10)
- Appeared in seven games and made one start in his initial season with the Bulldogs
- Made MSU debut against NC State (9/11/21)
- Earned first MSU start in the Liberty Bowl vs. Texas Tech (12/28/21)
- Three-star junior college prospect at East Mississippi C.C.

#69 • KWATRIVOUS JOHNSON • OL • 6-7 • 320 • R-SR.

CEACON



GAME HIGHS

JEAJUN		CAREER
68.5 at Kentucky (10/15)	Offensive	72.1 vs. Tennessee State (11/20/21)
85.8 at Kentucky (10/15)	Pass Blocking	85.8 at Kentucky (10/15/22)
71.0 at Arizona (9/10)	Run Blocking.	80.5 at Memphis (9/18/21)

CAREER BLOCKING STATS

Year	GP-GS	OFF*	PBLK*	RBLK*	*per PFF.com
2018	2-0	59.5	-	59.0	
2019	2-0	62.8	80.6	58.3	
2020	8-3	32.7	22.7	52.6	
2021	11-8	68.7	74.4	75.6	
2022	7-5	53.0	33.8	62.4	
TOTALS	30-16	-	-	-	

NOTABLES

CADEED

- Posted a career-high pass blocking grade (85.8) at Kentucky (10/15)
- Appeared in 11 games and made eight starts at right guard in 2021
- Against Louisiana Tech, graded as the top run-blocker with a 79.9 grade (9/4/21)
- Received a team-best 84.2 pass blocking grade against LSU (9/25/21)
- Started the Liberty Bowl against Texas Tech (12/28/21)

#75 • PERCY LEWIS • OL • 6-8 • 335 • JR.



GAME HIGHS

SEASUN		CAREER
60.0, 3x, Last vs. Arkansas (10/8)	Offensive	. 60.0, 3x, Last vs. Arkansas (10/8/22)
72.5 at Alabama (10/22)	. Pass Blocking	72.5 at Alabama (10/22/22)
60.0, 3x, Last vs. Arkansas (10/8)	Run Blocking.	60.0, 3x, Last vs. Arkansas (10/8/22)

CAREER BLOCKING STATS

Year	GP-GS	OFF*	PBLK*	RBLK*	*per PFF.com
2022	10-0	51.8	68.1	40.1	
TOTALS	10-0	•	-	-	

NOTABLES

- Posted a career-high pass blocking grade (72.5) at No. 6 Alabama (10/22)
- Made his first MSU appearance against Memphis (9/3)
- Transferred from Mississippi Gulf Coast C.C.
- Played in seven games as a sophomore and five games a a freshman
- Rated as the No. 2 junior college prospect in the nation

#76 • ALBERT REESE IV • OL • 6-7 • 320 • R-FR.



GAME HIGHS

SEASUN		CAREER
62.9 vs. Arkansas (10/8)	Offensive	62.9 vs. Arkansas (10/8/22)
73.5 vs. Arkansas (10/8)	. Pass Blocking	73.5 vs. Arkansas (10/8/22)
60.8 vs. Arkansas (10/8)	Run Blocking	60.8 vs. Arkansas (10/8/22)

CAREER BLOCKING STATS

Year	GP-GS	OFF*	PBLK*	RBLK*	*per PFF.com
2021	3-0	64.9	84.5	52.6	
2022	10-0	56.1	60.3	53.2	
TOTALS	13-0	•	-	-	

NOTABLES

- · Redshirted his initial year with the program
- · As a junior in high school, helped lead an offensive unit average 512 yards per game
- Paved the way for a pair of 1,000-yard rushers and seven 100-yard rushing games
- Rated as a top-100 offensive line recruit per ESPN (No. 99)

#81 • ANTONIO HARMON • WR • 6-3 • 215 • R-FR.



GAME HIGHS

SEASON		CAREER
3 vs. Memphis (9/3)	Receptions	3 vs. Memphis (9/3/22)
30 vs. Memphis (9/3)	Receiving Yards	30 vs. Memphis (9/3/22)
	Receiving TD	
16 at Arizona (9/10)	Long Reception	16 at Arizona (9/10/22)

NOTABLES

- Caught one pass for 15 yards against Bowling Green (9/24)
- Made a career-long 16-yard reception at Arizona (9/10)
- Hauled in his first three career receptions for 30 yards in the season-opener against Memphis (9/3)
- Saw action in two games in 2021

CHILLI	/ IVECTIALIA	JUNIU						
Year	GP-GS	Rec.	Yds.	TD	Lg.	Rec./G	YPC	Avg./G
2021	2-0	0	0	0	0	0.0	0.0	0.0
2022	4-0	5	61	0	16	1.3	12.2	15.3
TOTALS	6-0	5	61	0	16	1.3	12.2	10.2

CAREER ALL PURPOSE												
Rush	Rec.	PR	KR	IR	Total	Avg./G						
0	0	0	0	0	0	0.0						
0	61	0	0	0	61	15.3						
0	61	0	0	0	61	10.2						

#82 • RUFUS HARVEY • WR • 5-10 • 165 • R-SO.



GAME HIGHS

SEASON CAREER
6, 2x, Last vs. Georgia (11/12) Receptions 6, 2x, Last vs. Georgia (11/12/22
64 vs. Georgia (11/12) Receiving Yards 64 vs. Georgia (11/12/22)
1, 2x, Last vs. Texas A&M (10/1) Receiving TD 1, 3x, Last vs. Texas A&M (10/1/22
36 vs. Georgia (11/12) Long Reception 36 vs. Georgia (11/12/22)

NOTABLES

- Posted a career-high 64 receiving yards with a career-long 36-yard catch while matching his career high in receptions (6) against No. 1 Georgia (11/12)
- Caught five passes for 41 yards and a touchdown against No. 17 Texas A&M (10/1)
- Had six catches for 54 yards at Arizona (9/10)
- Made five catches for 61 yards against Memphis (9/3) including a 33-yard TD

CAREER RECEIVING STATS

Year	GP-GS	Rec.	Yds.	TD	Lg.	Rec./G	YPC	Avg./G
2021	5-0	5	39	1	11	1.0	7.8	7.8
2022	10-6	44	420	3	36	4.4	9.5	42.0
TOTALS	15-6	49	459	4	36	3.3	9.4	30.6

CAREER ALL PURPOSE												
Rush	Rec.	PR	KR	IR	Total	Avg./G						
0	39	0	0	0	39	7.8	_					
0	420	0	0	0	420	42.0						
	/50	_	_	<u> </u>	/50	220 7						

#85 • AUSTIN WILLIAMS • WR • 6-3 • 205 • GR.




NOTABLES

- Hauled in a season-high 46 receiving yards at No. 6 Alabama (10/22)
- Had three catches for 34 yards and a touchdown at Kentucky (10/15)
- Top 10 in MSU career history in receptions (6th) and receiving TDs (6th)
- Caught three passes for 42 yards and a TD against Arkansas (10/8)
- Two-time Campbell Trophy Finalist and Wuerffel Trophy Semifinalist

CAREER	RECEIVING	STATS							: CARE	ER ALL F	URPOS	E			
Year	GP-GS	Rec.	Yds.	TD	Lg.	Rec./G	YPC	Avg./G	Rush	Rec.	PR	KR	IR	Total	Avg./G
2018	13-5	10	137	3	33	0.8	13.7	10.5	0	137	0	0	0	137	10.5
2019	13-0	11	119	2	28	0.8	10.8	9.2	0	119	0	0	0	119	9.2
2020	11-9	43	372	3	24	3.9	8.7	33.8	0	372	48	0	0	420	38.2
2021	13-12	52	617	4	34	4.0	11.9	47.5	0	617	21	0	0	638	49.1
2022	10-10	26	234	4	24	2.6	9.0	23.4	0	234	4	0	0	238	23.8
TOTALS	60-36	142	1,479	16	34	2.4	10.4	24.7	0	1,479	73	0	0	1,552	25.9

#0 • JALEN GREEN • S • 6-1 • 200 • 5TH



GAME HIGHS

SEASON CAREER
7, 2x, Last vs. Arkansas (10/8) Total Tackles11 vs. Ole Miss (11/25/21)
1.0 vs. Georgia (11/12) TFL 1.0, 5x, Last vs. Georgia (11/12/22)
Sacks
1 at Arizona (9/10)
1, 3x, Last at Alabama (10/22) Pass Breakups 2, 2x, Last vs. NC State (9/11/21)
Forced Fumbles
1 at Kentucky (10/15) Fumbles Recoveries . 1, 2x, Last at Kentucky (10/15/22)

NOTABLES

- Recorded a tackle for loss against No. 1 Georgia (11/12)
- Recovered his second career fumble at No. 22 Kentucky (10/15)
- Recorded a season-high seven tackles against No. 17 Texas A&M (10/1)
- Tallied three tackles and an interception at Arizona (9/10)
- Broke up a pass in the end zone in the season opener against Memphis (9/3)

CAD	CCD	DEE	CNCI	VE CT	ATC.
LAK	CCK	VEF	EMOI	VE ST/	413

Year	GP-GS	Solo	Ast	Total	TFL-Yards	Sacks-Yards	Int	BrUp	FF	FR
2018 (TEX)	11-0	1	1	2	0.0-0	0.0-0	0	0	0	0
2019 (TEX)	10-7	21	9	30	2.0-10	0.0-0	0	5	0	0
2020 (TEX)	9-1	11	3	14	1.0-4	0.0-0	1	2	0	0
2021	12-10	22	19	41	1.5-5	0.0-0	2	4	0	1
2022	10-7	18	21	39	1.5-2	0.0-0	1	3	1	1
TOTALS	52-25	73	53	126	6.0-21	0.0-0	4	14	1	2

#1 • MARCUS BANKS • CB • 6-0 • 190 • SR.



GAME HIGHS

SEASUN CAREER
3, 2x, Last vs. Bowling Green (9/24) Total Tackles
1.0 vs. Memphis (9/3) TFL 1.0, 2x, last vs. Memphis (9/3/22)
Sacks
1, 2x, Last at Alabama (10/22) Pass Breakups1, 2x, Last at Alabama (10/22/22)
Forced Fumbles
Fumbles Recoveries

NOTABLES

- Tied his season high with three tackles against Bowling Green (9/24)
- Made a tackle at the 3-yard line, allowing a 0-yard punt return at LSU (9/17)
- Recorded his first career pass breakup at Arizona (9/10)
- Picked up three tackles including 1.0 for a loss in his MSU debut against Memphis (9/3)
- Transfer from Alabama where he posted six tackles and an interception in 2021

CAREER DEFENSIVE STATS

Year	GP-GS	Solo	Ast	Total	TFL-Yards	Sacks-Yards	Int	BrUp	FF	FR
2019 (ALA)	7-0	0	0	0	0.0-0	0.0-0	0	0	0	0
2020 (ALA)	9-0	1	1	2	0.0-0	0.0-0	0	0	0	0
2021 (ALA)	8-1	4	2	6	0.5-0	0.0-0	1	0	0	0
2022	10-0	7	3	10	1.0-1	0.0-0	0	2	0	0
TOTALS	34-1	12	6	18	1.5-1	0.0-0	1	2	0	0

#2 • TYRUS WHEAT • LB • 6-2 • 260 • GR.



GAME HIGHS

SEASON		CAREER
7 at Alabama (10/22)	Total Tackles	8 at Arkansas (11/6/21)
3.5 vs. Auburn (11/5)	TFL	3.5 vs. Auburn (11/5/22)
2.0 vs. Auburn (11/5)	Sacks 2.0,	3x, Last vs. Auburn (11/5/22)
1 vs. Georgia (11/12)	Interceptions.1,	, 3x, Last vs. Georgia (11/12/22)
1, 2x, Last at Arizona (9/10)	Pass Breakups	1, 6x, Last at Arizona (9/10/22)
	Forced Fumbles	. 1, 3x, Last at Texas A&M (10/2/21)
1, 2x, Last vs. Texas A&M (10/1)	Fumbles Recoveries	s1, 5x, Last vs. Texas A&M(10/1/22)

NOTABLES

- Has 17.5 career sacks, which is ninth in MSU history
- Now has five career fumble recoveries, which is tied for eighth in MSU history
- Picked off a pass at the line of scrimmage against Georgia (11/12)
- Posted a career-high 3.5 tackles for loss and two sacks against Auburn (11/5)
- Logged a sack and split a tackle for loss at No. 22 Kentucky (10/15)

CAREER DEFENSIVE STATS

Year	GP-GS	Solo	Ast	Total	TFL-Yards	Sacks-Yards	Int	BrUp	FF	FR
2020	9-8	12	18	30	6.0-29	5.0-27	1	2	2	2
2021	13-13	20	26	46	10.5-58	7.5-52	1	2	1	1
2022	10-10	20	26	46	8.0-35	5.0-29	1	2	0	2
TOTALS	32-31	52	70	122	24.5-122	17.5-108	3	6	3	5

#3 • DECAMERION RICHARDSON • CB • 6-2 • 190 • JR.




NOTABLES

- Posted his third career double-digit tackle game against No. 1 Georgia (11/12)
- Tied his career-high in tackles with 11 tackles at No. 22 Kentucky (10/15)
- Returned a blocked field goal 50 yards for a TD against No. 17 Texas A&M (10/1)
- 67 tackles ranks second among SEC safeties and corners
- Broke up a career-high two passes and had three tackles at Arizona (9/10)

CADEED	DEFENSIVE	CTATC
CAREER	DELEMOIAE	JIAIJ

Year	GP-GS	Solo	Ast	Total	TFL-Yards	Sacks-Yards	Int	BrUp	FF	FR
2020	7-0	0	0	0	0.0-0	0.0-0	0	0	0	0
2021	13-1	13	0	13	0.0-0	0.0-0	0	0	0	0
2022	9-9	35	32	67	0.5-1	0.0-0	0	3	0	1
TOTALS	29-10	48	32	80	0.5-1	0.0-0	0	3	0	1

#4 • DECARLOS NICHOLSON • CB • 6-3 • 190 • JR.



GP-GS

SEASON CAREER
2 vs. Bowling Green (9/24) Total Tackles2 vs. Bowling Green (9/24/22)
TFL
Sacks
Interceptions
Pass Breakups
Forced Fumbles
Fumbles Recoveries

GAME HIGHS

NOTABLES

- Notched a career-high two tackles against Bowling Green (9/24)
- Made first career tackle at Arizona (9/10)
- Transfered from Mississippi Gulf Coast Community College
- Made 19 tackles with 16 pass breakups in 2021
- Converted to cornerback after playing quarterback his freshman year at MGCCC

#5 • RANDY CHARLTON • DE • 6-3 • 270 • 5TH



07 ti 12 till 0110
SEASON CAREER
5 vs. Arkansas (10/8) Total Tackles 7 at Marshall (12/23/19)
1.0, 4x, Last vs. Auburn (11/5) TFL 2.0, 2x, Last vs. Tulane (8/29/20)
1.0, 3x, Last at Alabama (10/22) Sacks 2.0 vs. Tulane (8/29/20)
Interceptions
1 at Alabama (10/22) Forced Fumbles1, 2x, Last at Alabama (10/22/22)
Fumbles Recoveries

GAME HIGHS

NOTABLES

0.0-0 0.0-0

- Recorded a strip sack at No. 6 Alabama (10/22) for second career forced fumble
- Notched four tackles including a sack at Arizona (9/10)
- Picked up a pair of tackles including 0.5 for loss against Memphis (9/3)
- Tied for the team-lead with seven QB hurries in 2021
- Tallied a sack in four different games throughout the 2021 campaign

CAREER DEFENSIVE STATS

Year	GP-65	Solo	Ast	Iotal	IFL-Yards	Sacks-Yards	Int	Brup	<u> </u>	<u>FR</u>
2018 (UCF)	13-1	10	11	21	3.0-10	1.0-6	0	2	0	0
2019 (UCF)	10-5	12	16	28	3.5-19	1.0-13	0	0	0	0
2020 (UCF)	5-5	13	5	18	4.0-21	2.0-17	0	2	0	0
2021	12-11	14	21	35	5.0-27	4.0-25	0	0	1	0
2022	10-8	12	15	27	4.5-32	3.0-28	0	0	1	0
TOTALS	50-30	61	68	129	20.0-109	11.0-89	0	4	2	0

#6 • JORDAN DAVIS • DE • 6-4 • 270 • GR.



SEASON		CAREER
4, 2x, Last at Kentucky (10/1	l5) Total Tackles	6 at LSU (9/26/20)
0.5, 3x, Last vs. Georgia (11,	/12) TFL 0.5, 3)	k, Last vs. Georgia (11/12/22)
	Sacks	
	Interceptions	
	Pass Breakups	1 at LSU (9/26/20)
1 vs. Memphis (9/3)	Forced Fumbles	1 vs. Memphis (9/3/22)
	Fumbles Recoveries	

GAME HIGHS


NOTABLES

- Made first career start with 0.5 tackles for loss against Texas A&M (10/1)
- Tallied a season-high four tackles against Bowling Green (9/24)
- Registered 0.5 tackles for loss and his first career forced fumble against Memphis (9/3)
- Forced to miss entire 2021 campaign due to injury
- In 2020, totaled 22 tackles as well as one pass breakup

CAREER DEFENSIVE STATS

Year	GP-GS	Solo	Ast	Total	TFL-Yards	Sacks-Yards	Int	BrUp	FF	FR
2020	9-0	7	15	22	0.0-0	0.0-0	0	1	0	0
2021					REDSHIRT SEASON					
2022	8-2	9	13	22	1.5-2	0.0-0	0	0	1	0
TOTALS	17-2	16	28	44	1.5-2	0.0-0	0	1	1	0

#8 • JACKIE MATTHEWS • S • 6-0 • 190 • GR.



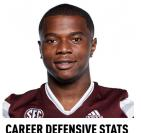
NOTABLES

- Broke up a career-high two passes against Georgia (11/12)
- Tied his career-high with seven tackles and a PBU at No. 22 Kentucky (10/15)
- Recorded his first MSU interception against Arkansas (10/8)
- Had six stops including a tackle for loss against No. 17 Texas A&M (10/1)
- Totaled six tackles and a pass breakup at LSU (9/17)

CAREER	DEFENSIV	/E STATS

Year	GP-GS	Solo	Ast	Total	TFL-Yards	Sacks-Yards	Int	BrUp	FF	FR
2020 (WVU)	10-1	3	0	3	0.0-0	0.0-0	0	0	0	0
2021 (WVU)	13-8	34	9	43	6.5-22	1.0-10	1	3	0	0
2022	10-10	22	15	37	1.0-1	0.0-0	1	4	0	0
TOTALS	33-19	59	24	83	7.5-23	1.0-10	2	7	0	0

#9 • DE'MONTE RUSSELL • DE • 6-4 • 260 • R-JR.



GP-GS

4-0

11-1

10-0

Year 2019

2020

SEASON CAREER
3 vs. Bowling Green (9/24) Total Tackles 5 vs. Tennessee State (11/20/21)
0.5, 2x, Last vs. Arkansas (10/8) TFL 1.0, 2x, Last vs. Texas Tech (12/28/21)
Sacks
Interceptions
Pass Breakups
Fumbles Recoveries

Total

13

10

TFL-Yards

0.0-0

REDSHIRT SEASON

2.5-13 1 N-3

3.5-16

GAME HIGHS

NOTABLES

- Split a tackle for loss against Arkansas (10/8)
- Tallied a season-high three tackles including 0.5 for loss against Bowling Green (9/24)
- Notched a career-high five tackles against Tennessee State (11/20/21)
- Earned at least half of a tackle for loss on three seperate occasions in 2021
- Forced a fumble in the comeback win against Auburn, the first of his career (11/13/21)

TOTALS 25-1 8 16 24 #10 • COREY ELLINGTON • S • 6-3 • 200 • SO.



UAME HIUNG
SEASON CAREER
SEASON CAREER 5 vs. Memphis (9/3)Total Tackles 8 vs. Texas Tech (12/28/21)
TFL
Sacks
Interceptions
Fumbles Recoveries
Interceptions

CAME HIGHE

NOTABLES

Int

Sacks-Yards

0.0-0

0.0-0

0.0-0

- Notched five tackles, which was second on the team, in the season-opener against Memphis (9/3)
- Earned his first start against Texas Tech in the Liberty Bowl (12/28/21)
- Totaled eight tackles in the Liberty Bowl against the Red Raiders (12/28/21)
- Added a pair of tackles at Vanderbilt (10/23/21)

CAREER	K DELEMOIA	ESIAIS								
Year	GP-GS	Solo	Ast	Total	TFL-Yards	Sacks-Yards	Int	BrUp	FF	FR
2021	8-1	8	4	12	0.0-0	0.0-0	0	0	0	0
2022	9-0	7	7	14	0.0-0	0.0-0	0	0	0	0
TOTALS	17-1	15	11	26	U U-U	0 0-0	<u> </u>	<u> </u>	n	n

#12 • SHAWN PRESTON JR. • S • 6-0 • 205 • R-SR.



SEASON	CAR	EER
	Total Tackles 12 at Ole Miss (11/28,	/20)
1.0, 2x, Last vs. Auburn (11/5)) TFL1.5 at Georgia (11/21,	/20)
	Sacks	
1 vs. Bowling Green (9/24)	Interceptions 1, 2x, Last vs. Bowling Green (9/2	4/22)
2 at Alabama (10/22)	Pass Breakups2, 2x, Last at Alabama (10/22	(22)
	Forced Fumbles	
1 vs. Memphis (9/3)	Fumbles Recoveries 1 vs. Memphis (9/3,	/22)

GAME HIGHS

NOTABLES

- Made a season-high six tackles against Auburn (11/5)
- Made a career-high two pass breakups at No. 6 Alabama (10/22), both in the end zone
- Returned his second career interception a career-best 20 yards against Bowling Green (9/24)
- Recovered his first fumble in the season-opener against Memphis (9/3)

49

CAREER DEFENSIVE STATS

Year	GP-GS	Solo	Ast	Total	TFL-Yards	Sacks-Yards	Int	BrUp	FF	FR
2018	1-0	1	0	1	0.0-0	0.0-0	0	0	0	0
2019	7-1	15	10	25	0.0-0	0.0-0	0	2	0	0
2020	10-6	35	30	65	3.0-5	0.0-0	0	4	0	0
2021	11-4	11	18	29	0.0-0	0.0-0	1	1	0	0
2022	10-3	12	8	20	2.0-3	0.0-0	1	2	0	1
TOTALS	39-14	74	66	140	5 በ-8	N N-N	2	9	n	1

#13 • EMMANUEL FORBES • CB • 6-0 • 180 • JR.



SEASON	CAREER
6 vs. Arkansas (10/8)	Total Tackles 11 vs. NC State (9/11/21)
	TFL 1.5 vs. NC State (9/11/21)
	Sacks 1.0 vs. NC State (9/11/21)
2 vs. Texas A&M (10/1)	Interceptions 2, 2x, Last vs. Texas A&M (10/1/20)
2 at Arizona (9/10)	Pass Breakups 2, 4x, Last at Arizona (9/10/21)
	Forced Fumbles 1 at Texas A&M (10/2/21)
	Fumbles Recoveries

GAME HIGHS

NOTABLES

- Named a midseason All-American and semifinalist for the Bednarik and Thorpe Awards
- Holds the MSU career record and tied for SEC career record for pick-sixes (5)
- Leads the nation since 2020 and is now fourth in MSU history with 13 INTs
- Named SEC and National Defensive Player of the Week (10/1) after posting two interceptions, one returned for a touchdown, and blocking a field goal against No. 17 Texas A&M (10/1)

CAREER DEFENSIVE STATS

Year	GP-GS	Solo	Ast	Total	TFL-Yards	Sacks-Yards	Int	BrUp	FF	FR
2020	11-9	24	20	44	0.5-1	0.0-0	5	6	0	0
2021	13-13	46	14	60	5.0-23	1.0-15	3	5	1	0
2022	9-9	16	12	28	0.0-0	0.0-0	5	6	0	0
TOTALS	33-31	86	46	132	5.5-24	1.0-15	13	17	1	0

#14 • NATHANIEL WATSON • LB • 6-2 • 240 • R-SR.



UAME NIUNG
SEASON CAREER
17 at Kentucky (10/15)Total Tackles 17 at Kentucky (10/15/22)
1.5 vs. Georgia (11/12) TFL 1.5, 2x, Last vs. Georgia (11/12/22)
1.0, 3x, Last at Alabama (10/22) Sacks 1.0, 8x, Last at Alabama (10/22/22)
1 at Arizona (9/10) 1 at Arizona (9/10/22)
1 at LSU (9/17)
1 vs. Texas A&M (10/1) Forced Fumbles 1 vs. Texas A&M (10/1/22)
Fumbles Recoveries

CVME HIGHS


NOTABLES

- Has led MSU in tackles seven times this year is tied for the SEC lead with 94 tackles
- Eight career 10+ tackle games are ninth-most by a Bulldog since 1988
- Collected 16 tackles and a career-high with 1.5 TFL against No. 1 Georgia (11/12)
- Totaled a career-high 17 tackles at No. 22 Kentucky (10/15), which is tied for 14th-most by a Bulldog since 1988

CAREER DEFENSIVE STATS

Year	GP-GS	Solo	Ast	Total	TFL-Yards	Sacks-Yards	Int	BrUp	FF	FR
2018	2-0	2	1	3	0.0-0	0.0-0	0	0	0	0
2019	7-0	1	1	2	1.0-1	0.0-0	0	0	0	0
2020	11-3	15	25	40	3.0-6	0.0-0	0	1	0	0
2021	12-12	33	51	84	6.0-39	5.0-36	0	1	0	0
2022	10-9	42	52	94	8.0-38	4.0-30	1	1	1	0
TOTALS	50-24	93	130	223	18.0-84	9.0-61	1	3	1	0

#16 • DESHAWN PAGE • LB • 6-2 • 225 • R-JR.



SEASON		CAREER
4 at Alabama (10/22)	Total Tackles8 vs.	. Tennessee State (11/20/21)
2.0 at Alabama (10/22)	TFL	2.0 at Alabama (10/22/22)
	Sacks	
	Interceptions	
	Pass Breakups	
	Fumbles Recoveries	

TFL-Yards

GAME HIGHS

NOTABLES

- Set a career-high with 2.0 tackles for loss at No. 6 Alabama (10/22)
- Split a tackle for loss at No. 22 Kentucky (10/15)
- Totaled a trio of tackles against Bowling Green (9/24)
- Tallied a career-high and team-leading eight tackles against

Tennessee State (11/20/21) with 1.5 tackles for loss

#19 •	COLLIN	DUNCAN	•	s •	6-0	•	210	•	SR.
π I / ~	COLLIN	DUNCAN	_	J	UU	_	210	_	JIV.



SEASON CAREER
9 at Kentucky (10/15)
1.0, 3x, Last at Alabama (10/22) TFL.1.0, 4x, Last at Alabama (10/22/22)
1.0, 2x, Last vs. Bowling Green (9/24) Sacks 1.0, 2x, Last vs. Bowling Green (9/24/22)
1 vs. Georgia (11/12)Interceptions1, 3x, Last vs. Georgia (11/12/22)
1, 4x, Last vs. Auburn (11/5) Pass Breakups 2 vs. Louisiana Tech (9/2/21)
1, 2x, Last at Kentucky (10/15) Forced Fumbles 1, 3x, Last at Kentucky(10/15/22)
Fumbles Recoveries

GAME HIGHS

NOTABLES

Sacks-Yards 0.0-0

- 87.0 coverage grade per PFF leads all SEC safeties and is 17th among Power 5 safeties
- Intercepted his third career pass against No. 1 Georgia (11/12)
- Made a career-high nine tackles and forced a fumble at No. 22 Kentucky (10/15)
- Logged five stops and forced a fumble against No. 17 Texas A&M (10/1)
- Recorded his first career sack and a pass breakup at Arizona (9/10)

CAREER DEFENSIVE STATS

Year	GP-GS	Solo	Ast	Total	TFL-Yards	Sacks-Yards	Int	BrUp	FF	FR
2019	11-0	1	0	1	0.0-0	0.0-0	0	0	0	0
2020	10-7	21	25	46	2.5-4	0.0-0	2	4	1	0
2021	13-13	21	25	46	1.5-3	0.0-0	0	4	0	0
2022	10-10	22	22	44	3.0-21	2.0-18	1	4	2	0
TOTALC	//_20	4 E	72	127	7 0.20	2 በ.10	,	12	2	0

#22 • NATHAN PICKERING • DT • 6-4 • 290 • SR.



GAME HIGHS

EASON CAREER
, 3x, Last at Kentucky (10/15) Total Tackles5, 3x, Last at Kentucky (10/15/22)
.0, 3x, Last at Alabama (10/22) TFL 2.5 vs. Abilene Christian (11/23/19)
.0, 2x, Last at LSU (9/17)Sacks 2.0 vs. Tennessee State (11/20/21)
Interceptions
vs. Arkansas (10/8)
Forced Fumbles

.Fumbles Recoveries.....

NOTABLES

- Made a tackle for loss at No. 6 Alabama (10/22) and has 18.5 in his career
- Made five tackles with 0.5 tackles for loss at No. 22 Kentucky (10/15)
- Notched the first pass breakup of his career along with five tackles against Arkansas (10/8)
- Recorded a career-high five tackles, including a sack, at LSU (9/17)
- Picked up his first sack of the season against Memphis (9/3)

CAREER DEFENSIVE STATS

Year	GP-GS	Solo	Ast	Total	TFL-Yards	Sacks-Yards	Int	BrUp	FF	FR
2019	9-1	5	6	11	6.0-46	3.0-26	0	0	0	0
2020	5-0	2	14	16	2.0-10	2.0-10	0	0	0	0
2021	13-13	13	14	27	7.0-35	4.0-31	0	0	0	0
2022	10-8	9	13	21	4.0-7	2.0-6	0	1	0	0
TOTALS	37-22	29	47	75	19.0-98	11.0-73	0	1	0	0

#24 • DYLAN LAWRENCE • S • 6-4 • 205 • R-JR.



GAME HIGHS

SEASON CAREER
1, 2x, Last vs. Arkansas (10/8) Total Tackles 4 vs. Tennessee State (11/20/21)
TFL. 1.0 vs. Tennessee State (11/20/21)
Sacks
Interceptions
Pass Breakups
Fumbles Recoveries

NOTABLES

- Appeared in 11 games for the Bulldogs in 2021
- Assisted on one tackle against the Crimson Tide (10/16/21)
- Registered four total tackles, including two solo stops and a tackle for loss versus Tennessee State (11/20/21)
- Also forced a fumble in State's win over the Tigers (11/20/21)

CAREER DEFENSIVE STATS

Year	GP-GS	Solo	Ast	Total	TFL-Yards	Sacks-Yards	Int	BrUp	FF	FR
2019	1-0	1	0	1	0.0-0	0.0-0	0	0	0	0
2020	1-0	0	3	3	0.0-0	0.0-0	0	0	0	0
2021	11-0	2	3	5	1.0-4	0.0-0	0	0	1	0
2022	10-0	0	2	2	0.0-0	0.0-0	0	0	0	0
TOTALS	23-0	3	8	11	1.0-4	0.0-0	0	0	1	0

#26 • J.P. PURVIS • LB • 6-1 • 235 • R-JR.



GAME HIGHS

SEASON	CAREER
7 vs. Texas A&M (10/1)	Total Tackles 7 vs. Texas A&M (10/1/22)
1.5 vs. Texas A&M (10/1)	TFL 1.5 vs. Texas A&M (10/1/22)
1.5 vs. Texas A&M (10/1)	Sacks 1.5 vs. Texas A&M (10/1/22)
	Interceptions
	Pass Breakups
	Forced Fumbles
	Fumbles Recoveries

NOTABLES

- Logged six tackles in first career start with a pair of hurries against Arkansas (10/8)
- Set career highs in tackles (7), tackles for loss (1.5) and sacks (1.5) against No. 17 Texas A&M (10/1)
- Picked up a solo tackle in the season-opener against Memphis (9/3)
- Appeared in five games in 2021, mostly on special teams

CAREER DEFENSIVE STATS

Year	GP-GS	Solo	Ast	Total	TFL-Yards	Sacks-Yards	Int	BrUp	FF	FR
2019	4-0	0	0	0	0.0-0	0.0-0	0	0	0	0
2020	5-0	2	0	2	0.0-0	0.0-0	0	0	0	0
2021	5-0	1	1	2	0.0-0	0.0-0	0	0	0	0
2022	9-1	6	9	15	1.5-11	1.5-11	0	0	0	0
TOTALS	23-1	9	10	19	1.5-11	1.5-11	0	0	0	0

CVDEED

#27 • ESAIAS FURDGE • CB • 6-0 • 185 • GR.



GAME HIGHS

JLAJUN		CANLLIN
4, 2x, Last vs. Auburn (11/5)	Total Tackles 4	3x, Last vs. Auburn (11/5/22)
0.5 vs. Bowling Green (9/24)	TFL 0.5 v	rs. Bowling Green (9/24/22)
	Sacks	
	Interceptions	1 at LSU (9/26/20)
2 vs. Auburn (11/5)	.Pass Breakups	2 vs. Auburn (11/5/22)
	Forced Fumbles	
Fu	ımbles Recoveries.	1 vs. Vanderbilt (11/7/20)

NOTABLES

- Made acareer-high two pass breakups against Auburn (11/5)
- Tied a career-high with four tackles and split his first career tackle for loss against Bowling Green (9/24)
- Appeared in six games in 2021 with four tackles
- Boasts one career interception and fumble recovery both in 2020

CAREER DEFENSIVE STATS

Year	GP-GS	Solo	Ast	Total	TFL-Yards	Sacks-Yards	Int	BrUp	FF	FR
2018	2-0	0	0	0	0.0-0	0.0-0	0	0	0	0
2019	-	-	-	-	-	-	-	-	-	-
2020	10-2	11	3	14	0.0-0	0.0-0	1	0	0	1
2021	6-0	1	3	4	0.0-0	0.0-0	0	0	0	0
2022	7-1	4	6	10	0.5-0	0.0-0	0	2	0	0
TOTALS	25-3	16	12	28	0.5-0	0.0-0	1	2	0	1

#34 • SHERMAN TIMBS • LB • 6-2 • 255 • GR.



GAME HIGHS

SEASON		CAREER
3 vs. Texas A&M (10/1)	Total Tackles3, 2:	x, Last vs. Texas A&M (10/1/22)
0.5, 2x, Last vs. Auburn (11/5).	TFL	1.0 vs. Tulsa (12/31/20)
	Sacks	1.0 vs. Tulsa (12/31/20)
	Interceptions	
	Forced Fumbles	
Fu		

NOTABLES

- Nominated for the Burlsworth Trophy, given to the nation's top former walk-on
- Made his first career start at No. 22 Kentucky (10/15)
- Had a trio of tackles and split a tackle for loss against No. 17 Texas A&M (10/1)
- Recorded a tackle and a quarterback hurry against Bowling Green (9/24)
- Made 13 appearances for MSU last year mostly on special teams

CAREER DEFENSIVE STATS

Year	GP-GS	Solo	Ast	Total	TFL-Yards	Sacks-Yards	Int	BrUp	FF	FR
2018	1-0	0	0	0	0.0-0	0.0-0	0	0	0	0
2019	13-0	1	2	3	0.0-0	0.0-0	0	0	0	0
2020	10-0	4	3	7	1.0-10	1.0-10	0	0	0	0
2021	13-0	4	8	12	1.0-4	0.0-0	0	0	0	0
2022	10-1	1	6	7	1.0-4	0.0-0	0	0	0	0
TOTALS	47-1	10	19	29	3.0-18	1.0-10	0	0	0	0

#44 • JETT JOHNSON • LB • 6-2 • 235 • GR.



GAME HIGHS

SEASON		CAREER
13 vs. Memphis (9/3)	Total Tackles	13 vs. Memphis (9/3/22)
2.0 at Alabama (10/22)	TFL	2.0 at Alabama (10/22/22)
1.0 vs. Auburn (11/5)	Sacks	1.0 vs. Auburn (11/5/22)
	Interceptions	1 vs. Ole Miss (11/25/21)
1 at Arizona (9/10)	Pass Breakups	1, 4x, Last at Arizona (9/10/22)
	Forced Fumbles	1 vs. NC State (9/11/21)
	Fumbles Recoveries	1 2x Last vs. Tennessee State (11/20/21)

NOTABLES

- Logged his first career sack against Auburn (11/5)
- Made a career-high 2.0 tackles for loss at No. 6 Alabama (10/22)
- Fifth in the SEC with 84 total tackles
- Has four double-digit tackle games this year and six in his career
- Six career 10+ tackle games are 12th most by a Bulldog since 1988

CARFER DEFENSIVE STATS

CANLLI	V DEI FIADIA	LJIAIJ								
Year	GP-GS	Solo	Ast	Total	TFL-Yards	Sacks-Yards	Int	BrUp	FF	FR
2018	2-0	0	2	2	0.0-0	0.0-0	0	0	0	0
2019	-	-	-	-	-	-	-	-	-	-
2020	5-0	0	3	3	0.5-1	0.0-0	0	0	0	0
2021	13-6	37	49	86	6.0-10	0.0-0	1	3	1	2
2022	10-10	35	49	84	6.0-18	1.0-6	0	1	0	1
TOTALS	30-16	72	103	175	12 5-20	1 በ-ሬ	1	1	1	2

#93 • CAMERON YOUNG • DT • 6-3 • 315 • R-SR.



OALIE IIIOIIO
SEASON CAREER
7 vs. Georgia (11/12) Total Tackles 8 at Arkansas (11/6/21)
0.5, 2x, Last at Kentucky (10/15) TFL1.0, 3x, Last at Texas A&M (10/2/21)
1 vs. Bowling Green (9/24)Pass Breakups 1, 4x, Last vs. Bowling Green (9/24/22)
Forced Fumbles
Fumbles Recoveries

GAME HIGHS

NOTABLES

- Collected a season-high seven tackles against No. 1 Georigia (11/12)
- Tallied a season-high five tackles against Arkansas (10/8)
- Batted a pass at the line of scrimmage against Bowling Green (9/24)
- Has started 22 straight games
- Had a career-high eight tackles with 0.5 TFL and a pass breakup at Arkansas (11/6/21)

CAR	FFR	DEFEN	ISIVE	STATS

Year	GP-GS	Solo	Ast	Total	TFL-Yards	Sacks-Yards	Int	BrUp	FF	FR
2018	1-0	0	0	0	0.0-0	0.0-0	0	0	0	0
2019	8-0	2	3	5	1.0-2	0.0-0	0	0	0	0
2020	8-0	5	8	13	2.5-13	1.0-7	0	1	0	0
2021	12-12	18	33	51	2.5-7	0.0-0	1	2	0	0
2022	10-10	5	27	32	1.0-1	0.0-0	0	1	0	0
TOTALS	39-22	30	71	101	7.0-23	1.0-7	1	4	0	0

#94 • JADEN CRUMEDY • DT • 6-5 • 315 • GR.



	OAPIE IIIOIIO
SEASON	CAREER
4 vs. Georgia (11/12)	
1.5 vs. Auburn (11/5)	TFL 1.5, 2x, Last vs. Auburn (11/5/22)
1.0 vs. Auburn (11/5)	Sacks . 1.0, 4x, Last vs. Auburn (11/5/22)
	Interceptions
	Pass Breakups 1, 3x, Last at Memphis (9/18/21)
	Forced Fumbles 1 at Auburn (11/13/21)
	Fumbles Recoveries

GAMF HIGHS

NOTABLES

- Made a season-high four stops against No.1 Georgia (11/12)
- Tied his career-highs with 1.5 tackles for loss and 1.0 sacks in his season debut against Auburn (11/5)
- Started all 12 regular season games for the Bulldogs in 2021
- Blocked a game-winning 46-yard field goal against Louisiana Tech (9/4/21)

CAREER DEFENSIVE STATS

Year	GP-GS	Solo	Ast	Total	TFL-Yards	Sacks-Yards	Int	BrUp	FF	FR
2018	2-0	0	0	0	0.0-0	0.0-0	0	0	0	0
2019	11-7	8	10	18	2.0-7	1.0-6	0	0	0	0
2020	11-11	8	23	31	3.5-17	2.0-12	0	2	0	0
2021	12-12	8	12	20	2.0-9	1.0-8	0	1	1	0
2022	2-2	2	5	7	2.0-4	1.0-2	0	0	0	0
TOTALS	38-32	26	50	76	9.5-37	5.0-28	0	3	1	0

2022 MISSISSIPPI STATE SPECIAL TEAMS PLAYER PROFILES

#29 • MASSIMO BISCARDI • K • 5-11 • 205 • GR.



NOTABLES

- Made a game-tying field goal from 44-yards out against Auburn (11/5)
- Made a season-long 48-yard field goal at No. 22 Kentucky (10/15)
- Went a perfect 7-for-7 on extra points in his MSU debut against Memphis (9/3)
- Graduate from Coastal Carolina where he holds the career field goals record (46)
- Totaled 67 points in 2021 with seven made field goals and 46 PATs

	KICKING	

Year	GP	FGM-FGA	FG%	Long	0-19	20-29	30-39	40-49	50+	Kickoffs	Yards	Average	TB	OB	XP	XP Att	PAT%	PTS	
2018 (CCU)	12	13-16	81.3	50	0-0	5-5	5-6	2-3	1-2	45	2,504	55.6	9	0	33	36	91.7	72	_
2019 (CCU)	12	15-20	75.0	53	0-0	4-6	5-8	5-5	1-1	55	3,170	57.6	15	4	34	36	94.4	79	_
2020 (CCU)	12	11-13	84.6	51	0-0	5-5	2-2	3-5	1-1	80	4,382	54.8	17	1	48	52	92.3	81	_
2021 (CCU)	10	7-8	87.5	50	1-1	2-2	1-1	2-3	1-1	7	395	56.4	1	0	46	48	95.8	67	
2022	8	5-7	71.4	48	0-0	2-2	1-1	2-3	0-1	9	572	63.6	5	0	13	15	86.7	28	_
TOTALS	54	51-64	79.7	53	1-1	18-20	14-18	14-19	4-6	196	11,023	56.2	47	5	174	187	93.0	327	

#56 • ARCHER TRAFFORD • P • 6-2 • 230 • R-SR.



SEASON	CAREER
3 at LSU (9/17)	Punts 5, 3x, Last vs. Texas Tech (12/28/21)
133 at LSU (9/17)	Yards212 vs. Texas Tech (12/28/21)
60, 2x, Last at Alabama (10/22)	Long60, 2x, Last at Alabama (10/22/22)
1 at Kentucky (10/15)	TB 1, 2x, Last at Kentucky (10/15/22)
2 at LSU (9/17)	120 4 vs. Texas Tech (12/28/21)
1, 4x, Last at Alabama (10/22)	50+ 1, 7x, Last at Alabama (10/22/22)

GAME HIGHS

NOTABLES

- Tied his career-long with a 60-yard punt at No. 6 Alabama (10/22)
- Downed a punt on the one-yard line against Arkansas (10/8)
- Downed two of three punts inside the 20 at LSU (9/17)
- Launched his only punt a career-long 60 yards at Arizona (9/10)
- Saw his only punt go for 53 yards against Memphis (9/3)

CAREER PUNTING STATS

Year	GP	Punts	Yards	Average	Long	TB	120	50+
2021	8	26	1,103	42.4	57	1	12	3
2022	9	15	640	45.7	60	1	6	4
TOTALS	17	41	1.743	42.5	60	2	18	7

#88 • GEORGE GEORGOPOULOS • P • 6-2 • 230 • GR.



GAME HIGHS									
SEASON		CAREER							
5 vs. Georgia (11/12)	. Punts	11 vs. Liberty (11/2/19)							
182 vs. Georgia (11/12)	Yards	463 vs. Liberty (11/2/19)							
50 at LSU (9/17)									
1 vs. Bowling Green (9/24)	ТВ	2 vs. Liberty (11/2/19)							
2, 2x, Last vs. Bowling Green (9/24)	120	4 at Florida State (10/23/21)							
1 at LSU (9/17)	50+	5 vs. Toledo (10/2/21)							

NOTABLES


- Set seasonhighs in punts (5) and yards (182) against No. 1 Georgia (11/12)
- Set season-highs in punts (4) and total yardage (167) at No. 6 Alabama (10/22)
- Punted three times for an average of 45.3 yards against Bowling Green (9/24)
- Averaged 45.0 yards per punt on three punts at LSU (9/17)
- Had two punts for an average of 43.0 yards at Arizona (9/10)

CAREER PUNTING STATS

Year	GP	Punts	Yards	Average	Long	TB	120	50+
2018 (UMASS)	11	39	1,529	39.2	60	0	4	7
2019 (UMASS)	12	79	3,116	39.4	57	3	22	8
2020 (UMASS)	4	29	1,214	41.9	73	2	5	6
2021 (UMASS)	12	65	2,864	44.1	66	1	21	19
2022	10	26	1,007	38.7	50	1	8	1
TOTALS	48	238	9 730	4N 9	73	7	AN .	41

2022 MISSISSIPPI STATE SPECIAL TEAMS PLAYER PROFILES

#89 • BEN RAYBON • K • 5-11 • 185 • R-SR.



GAME HIGHS

SEASON		CAREER
2 at Arizona (9/10)	FGM . 3,	3x, Last at Northern Ariz. (10/5/19)
2 at Arizona (9/10)	FGA	4 at N.M. Highlands (11/4/17)
53 vs. Bowling Green (9/24)	Long	57 vs. Lamar (9/18/21)
8, 2x , Last at Arizona (9/10)	Kickoffs	9, 2x, Last at Houston Baptist (9/11/21)
520 at Arizona (9/10)	KO Yards	552 vs. South Dakota Mines (10/28/17)
8 at Arizona (9/10)	TB	8 at Arizona (9/10/22)
6, 2x, Last vs. Texas A&M (10/1)	PAT6,	2x, Last vs. Texas A&M (10/1/22)
6. 2x. Last vs. Texas A&M (10/1)	PAT Att	6. 2x. Last vs. Texas A&M (10/1/22)

NOTABLES

- Made a 53-yard field goal, tied for the second-longest in MSU history, against Bowling Green (9/24)
- Went a perfect 2-2 on field goals and 3-3 on extra points at Arizona (9/10)
- Kicked off eight times, averaging 60.4 yards in his MSU debut against Memphis (9/3)
- \bullet Transfer from Northern Colorado where he was 2-2 on field goals over 50 yards in 2021

CAREER KICKING STATS

•																		
Year	GP	FGM-FGA	FG%	Long	0-19	20-29	30-39	40-49	50+	Kickoffs	Yards	Average	TB	OB	XP	XP Att	PAT%	PTS
2017 (FLC)	11	14-17	82.4	46	0-0	6-7	4-4	4-5	0-1	51	3,119	61.2	23	2	27	28	96.4	69
2018					AT	GARDEN CI	TY [KS] CON	MUNITY CO	LLEGE									
2019 (NOCO)	3	5-7	71.4	45	0-0	1-2	3-3	1-2	0-0	2	124	62.0	1	0	8	8	100.0	23
2020 (NOCO)					NO	RTHERN CO	LORADO DI	D NOT PLAY										
2021 (NOCO)	11	8-14	57.1	57	0-0	2-2	2-2	2-8	2-2	39	2,079	53.3	22	0	20	20	100.0	44
2022	10	4-6	66.7	53	0-0	1-1	1-2	1-2	1-1	50	3,115	62.3	31	0	20	22	90.9	31
TOTALS	35	31-44	70.5	57	0-0	10-12	10-11	8-17	3-4	142	8.437	59.4	77	2	75	78	96.1	168

2022 ROSTERS

ALPHABETICAL ROSTER

No.	Name	Pos.
91	Deonte Anderson	<u>DE</u>
92	Jevon Banks	<u>DE</u>
1	Marcus Banks	<u>CB</u>
30	Nicholas Bargains	<u>CB</u>
89	Andrew Berquist	<u>WR</u>
<u> 29</u>	Massimo Biscardi	<u>K</u>
72	Canon Boone	<u>OL</u>
35	Javaris Bufford	RB
51	Reed Buys	OL
6	Jamire Ćalvin	WR
54	Jackson Cannon	OL
70	Hastings Carruth	- OL
68	Gabe Cavazos Jr.	OL
5	Randy Charlton	DE
99	Jacarius Clayton	DL
86	Braden Coffey	WR
32	Audavion Collins	CB
45	Ty Cooper	LB
94	Jaden Crumedy	DT
6	Jordan Davis	DE
56	Wesley Davis	OL
35	Kalvin Dinkins	DL
83	Marquez Dortch	WR
4	Caleb Ducking	WR
38	Ashtanyrein Duncan	RB
	Collin Duncan	<u> </u>
19		
10	Corey Ellington	<u>S</u>
13	Emmanuel Forbes	CB
24	Scoobie Ford	WR
27	Esaias Furdge	<u>CB</u>
88	George Georgopoulos	<u>P</u>
31	Javae Gilmore	LB
3	Daniel Greek	QB
0	Jalen Green	<u>S</u>
5	Lideatrick Griffin	WR
43	Hayes Hammond	LS
46	William Hardrick	<u>CB</u>
21	Ke'Travion Hargrove	<u>RB</u>
81	Antonio Harmon	WR
<u>15</u>	Jack Harris	<u>DE</u>
82	Rufus Harvey	WR
49	Marlon Hauck	K
41	Manuel Hillman	LS
90	Hudson Hollenbeck	K
84	Jarnorris Hopson	WR
52	Grant Jackson	OL
32	J.J. Jernighan	RB
23	Dillon Johnson	RB
44	Jett Johnson	LB
69	Kwatrivous Johnson	OL
28	Tanner Duke Johnson	S
58	Kameron Jones	- OL
66	Nick Jones	OL
98	Jordan Kennedy	K
80	Kade Kolka	WR
79	Jakson LaHue	OL.
88	Nick Lauderdale	WR
24	Dylan Lawrence	S
37	John Lewis	LB
37 75		
	Percy Lewis Broadyn Locko	OL QB
16	Braedyn Locke	
64	Steven Losoya III	<u>OL</u>
9	Chance Lovertich	QB
7	Jo'quavious Marks	<u> </u>
50	Matai Mata'afa	DL

NUMERICAL ROSTER

NU	MERICAL RUSIER						
No.	Name	Pos.	Ht.	Wt.	Cl.	Exp.	Hometown (Previous School)
0	Jalen Green	S	6-1	200	5th	1L	Houston, Texas / Houston Heights HS (Texas)
0	Rara Thomas	WR	6-2	200	So.	1 <u>L</u>	Eufaula, Ala. / Eufaula HS
1	Marcus Banks	CB	6-0	190	Sr.	TR	Houston, Texas / Dekaney HS (Alabama)
2	Will Rogers	QB	6-2	210	Jr.	2L	Brandon, Miss. / Brandon HS
2	Tyrus Wheat	LB	6-2	260	Gr.	2L	Amite, La. / Amite HS (Copiah-Lincoln [Miss.] CC)
3	Daniel Greek	QB	6-4	220	R-Fr.	RS	Argyle, Texas / Liberty Christian School
3	Decamerion Richardson	CB	6-2	190	Jr.	2L	Cullen, La. / Bossier HS
4		WR	6-5	200	R-Sr.	1L	Rolling Fork, Miss. / South Delta HS (Holmes [Miss.] CC)
	Caleb Ducking	CB		190		JC	
4	DeCarlos Nicholson		6-3		Jr. 5th		Petal, Miss. / Petal HS (Mississippi Gulf Coast CC)
5	Randy Charlton	DE	6-3	270		1L	Miami, Fla. / Miami Southridge HS (UCF)
5	Lideatrick Griffin	WR	5-10	185	Jr.	2L	Philadelphia, Miss. / Philadelphia HS
6	Jamire Calvin	WR	5-10	160	Gr.	1L	Pasadena, Calif. / Cathedral HS (Washington State)
6	Jordan Davis	DE	6-4	270	Gr.	1L	Memphis, Tenn. / Southwind HS (Copiah-Lincoln [Miss.] CC)
7	Jo'quavious Marks	RB	5-10	210	Jr.	2L	Atlanta, Ga. / Carver HS
8	Jackie Matthews	S	6-0	195	Gr.	GTR	Pinson, Ala. / Pinson Valley HS (West Virginia)
8	Jordan Mosley	WR	6-0	195	R-Fr.	TR	Mobile, Ala. / McGill Toolen HS (Northwestern)
9	Chance Lovertich	QB	5-11	185	Gr.	1L	Brandon, Miss / Jackson Prep (South Alabama)
9	De'Monte Russell	DE	6-4	260	R-Jr.	1L	Jackson, Miss. / Provine HS
10	Corey Ellington	S	6-3	200	So.	1L	Lexington, Miss. / Holmes County Central HS
11	Jaden Walley	WR	6-0	190	Jr.	2L	D'Iberville, Miss. / D'Iberville HS
12	Shawn Preston Jr.	S	6-0	205	R-Sr.	3L	St. James, La. / St. James HS
12	Sawyer Robertson	QB	6-4	215	R-Fr.	RS	Lubbock, Texas / Coronado HS
13	Emmanuel Forbes	CB	6-0	180	Jr.	2L	Grenada, Miss. / Grenada HS
14	Nathaniel Watson	LB	6-2	240	R-Sr.	3L	Maplesville, Ala. / Maplesville HS
15	Jack Harris	DE	6-3	265	R-Jr.	2L	Sumrall, Miss. / Oak Grove HS
15	Jake Weir	QB	6-2	205	R-Fr.	RS	Tupelo, Miss. / Tupelo HS
16	Braedyn Locke	QB	6-1	210	Fr.	HS	Rockwall, Texas / Rockwall HS
16	DeShawn Page	LB	6-2	225	R-Jr.	1L	Knoxville, Tenn. / Fulton HS (East Mississippi CC)
17	Jordan Morant	S	6-0	210	R-So.	TR	Parsippany, N.J. / Bergen Catholic HS (Michigan)
18	Justin Robinson	WR	6-4	220	R-So.	TR	McDonough, Ga. / Eagles Landing HS (Georgia)
19	Collin Duncan	S	6-0	210	Sr.	2L	Montgomery, Ala. / St. James School
20	Alexander Shaw	СВ	5-11	190	Sr.	TR	Vicksburg, Miss. / Warren Central HS (Jackson State)
21	Ke'Travion Hargrove	RB	5-11	200	R-Fr.	RS	Ruston, La. / Ruston HS
21	Hunter Washington	S	5-11	185	R-Fr.	TR	Katy, Texas / Katy HS (Florida State)
22	Nathan Pickering	DT	6-4	290	Sr.	3L	Mount Olive, Miss. / Seminary HS
22	Simeon Price	RB	6-0	205	R-Fr.	RS	Pensacola, Fla. / West Florida HS
23	Dillon Johnson	RB	6-0	215	Jr.	2L	Greenville, Miss. / St. Joseph HS
23	Trevion Williams	DL	6-4	275	Fr.	HS	Crystal Springs, Miss. / Crystal Springs HS
24	Scoobie Ford	WR	5-11	175	R-Sr.	1L	Atlanta, Ga. / Marietta HS (Iowa Central CC)
24	Dylan Lawrence	S	6-4	205	R-Jr.	2L	George County, Miss. / George County HS
25	Wesley Miller	S	5-10	185	Fr.	HS	Columbus, Miss. / Heritage Academy
26	J.P. Purvis	LB	6-1	235	R-Jr.	1L	Pelahatchie, Miss. / Pelahatchie Attendance Center
27	Esaias Furdge	CB	6-0	185	Gr.	1L	Clarksdale, Miss. / Clarksdale HS
28	Tanner Duke Johnson	S	6-0	175	Fr.	HS	Kyle, Texas / Lehman HS
28	Brinston Williams	RB	6-2	220	Fr.	HS	Suwanee, Ga. / North Gwinnett HS
29	Massimo Biscardi	K	5-11	205	Gr.	GTR	Downingtown, Pa. / Downingtown West HS (Coastal Carolina)
29	Kaydin Pope	WR	6-0	175	Fr.	HS	Savannah, Tenn. / Hardin County HS
						HS	
30	Nicholas Bargains Javae Gilmore	CB LB	5-9 6-4	165	Fr. Fr.	HS	Allen, Texas / Allen HS
31		CB		215			Amite, La. / Amite HS Covington, Ga. / Newton HS
32	Audavion Collins		6-0	165	Fr.	HS	
32	J.J. Jernighan	RB	5-11	215	Gr.	1L	Amory, Miss. / Amory HS (Copiah-Lincoln [Miss.] CC)
33	Trent Singleton	S	6-0	190	Fr.	HS	Edwards, Miss. / Raymond HS
34	Kione Roberson	RB	5-9	185	Fr.	HS	Wesley Chapel, Fla. / Cypress Creek HS
34	Sherman Timbs	LB	6-2	255	Gr.	1L	Indianola, Miss. / Indianola Academy
35	Javaris Bufford	RB	5-11	180	R-Fr.	HS	Charlotte, N.C. / Charlotte Latin School
35	Kalvin Dinkins	DL	6-2	315	Fr.	HS	Lake, Miss. / Lake HS
36	Donterry Russell	DL	6-4	215	Fr.	HS	Jackson, Miss. / Provine HS
37	John Lewis	LB	6-3	230	R-Fr.	RS	Canton, Miss. / Germantown HS
38	Ashtanyrein Duncan	RB	5-10	195	R-So.	HS	Lithia Springs, Ga. / Lithia Springs HS
39	Avery Sledge	LB	6-3	210	Fr.	HS	Hattiesburg, Miss. / Forrest County Agricultural HS
40	Nic Mitchell	LB	6-2	230	R-Fr.	RS	Jacksonville, Fla. / Mandarin HS
41	Manuel Hillman	LS	6-0	200	Jr.	HS	Petal Miss. / Petal HS (East Central [Miss.] CC)
41	Cody Swanson	S	6-0	195	R-Jr.	SQ	Madison, Miss. / Madison-Ridgeland Academy
43	Hayes Hammond	LS	5-10	190	R-So.	1L	Tupelo, Miss. / Tupelo HS
44	Jett Johnson	LB	6-2	235	Gr.	2L	Tupelo, Miss. / Tupelo HS

2022 ROSTERS

NUMERICAL ROSTER

Wt. Cl. Ht. Exp. Hometown (Previous School) No. Name Pos. 45 Tv Cooper LB 6-4 250 So. 1L Louisville, Miss. / Louisville HS 46 William Hardrick CB 170 R-Fr. RS Adamsville, Ala. / Minor HS 6-1 Phoenix, Ariz. / Desert Vista HS / Southern Illinois 49 Marlon Hauck 6-3 185 TR Fr. R-Fr. 50 Matai Mata'afa DL 235 RS Lahaina, Hawaii / Lahainaluna HS 6-1 Vicksburg, Miss. / Warren Central HS (Jones [Miss.] JC) 51 Reed Buys 0L 6-4 300 R-Jr. RS Brookhaven, Miss. / West Lincoln HS 52 Grant Jackson ΟI 315 R-So. 1L 6-6 52 Khalid Moore LB 220 HS Poplarville, Miss. / Poplarville HS 6-2 Fr. HS Forsyth, Ga. / Ola HS 54 Jackson Cannon 0L 6-5 315 Fr. 55 RS Palm Coast, Fla. / Matanzas HS Rex Robich LS 215 R-Fr. 6-4 55 Michael Robinson LB 6-2 225 R-Fr. RS Vicksburg, Miss. / St. Aloysius Fr. Collierville, Tenn. / Briarcrest Christian HS 56 Wesley Davis 0L 6-4 290 HS Shreveport, La. / CE Byrd HS (Air Force Prep / Air Force) 56 Archer Trafford 6-2 220 R-Sr. 1L 57 Cole Smith OL 305 R-Sr. 2L Pontotoc, Miss. / Pontotoc HS (LSU) 6-3 Starkville, Miss. / Starkville HS 58 0L 315 R-Sr. Kameron Jones 6-5 2L 63 LaQuinston Sharp 0L 310 3L Columbus, Miss. / Columbus HS (East Mississippi CC) 6-3 Gr. Steven Losoya III R-Jr. TR Nashville, Tenn. / John Overton HS (Middle Tennessee) 64 0L 6-4 310 65 JT Zakkak 0L 6-3 290 R-So. RS Gulfport, Miss. / Gulfport HS 300 1L Byhalia, Miss. / Byhalia HS (East Mississippi CC) 66 Nick Jones 0L 6-3 R-Jr. 68 Gabe Cavazos Jr. OL 6-4 295 R-Fr. RS Lake Cormorant, Miss. / Lake Cormorant HS 69 Kwatrivous Johnson 0L 6-7 320 R-Sr. 2L Greenwood, Miss. / Greenwood HS Fr. 70 Hastings Carruth 6-6 290 HS Summit, Miss. / Parklane Academy 71 290 R-Fr. RS luka, Miss. / Tishomingo County HS Jim Riley 0L 6-4 Kemah, Texas / Dickinson HS 295 RS 72 Canon Boone OL 6-4 R-Fr. 73 DL 280 R-Fr. RS Key West, Fla. / Key West HS Max Ryan 6-4 75 Percy Lewis 0L 6-8 335 Jr. JC Sallis, Miss. / McAdams HS (Mississippi Gulf Coast CC) 76 Albert Reese IV 320 R-Fr. 1L Edmonton, Alberta / Clearwater (Fla.) Academy International 6-7 77 Lucas Taylor 0L 6-5 315 Fr. HS Mobile, Ala. / St. Paul's Episcopal School 78 Sam Westmoreland 0L 6-4 260 HS Tupelo, Miss. / Tupelo HS Fr. 79 6-5 310 HS Azle, Texas / Azle HS Jakson LaHue 0L Fr. 80 Tallahassee, Fla. / Lawton Chiles HS Kade Kolka WR 5-11 185 R-Jr. RS 81 Antonio Harmon WR 215 R-Fr. RS Kosciusko, Miss. / Kosciusko HS 6-3 WR 1L Starkville, Miss. / Starkville HS 82 Rufus Harvey 5-10 165 R-So. Lucedale, Miss. / George County HS 83 Marquez Dortch WR 165 HS 6-0 Fr. 84 Jarnorris Hopson WR 5-11 190 Fr. HS Tunica, Miss. / Horn Lake HS 85 Austin Williams WR Ocean Springs, Miss. / Ocean Springs HS 6-3 205 Gr. 4L 86 **Braden Coffey** WR 200 HS Sparta, N.J. / Pope John XXIII HS 6-4 Fr. 87 **Zavion Thomas** WR 5-11 190 HS Woodmere, La. / John Ehret HS Fr. 88 230 TR Greenville, S.C. / J.L. Mann HS (UMass) George Georgopoulos Р 6-2 Gr. WR Jackson, Miss. / Central Hines HS (Hinds [Miss.] CC) 88 Nick Lauderdale 6-3 210 JC Sr. 89 **Andrew Berquist** WR 200 R-Fr. RS Ponte Vedra Beach, Fla. / Homeschooled 6-2 185 Arvada, Colo. / Ralston Valley HS (Garden City [Kan.] CC / Northern Colorado) 89 Ben Raybon K 5-11 Gr. TR Collierville, Tenn. / Collierville HS 90 Hudson Hollenbeck 195 HS 6-3 Fr. Miami, Fla. / Fort Meade Senior HS 91 Deonte Anderson DE 6-3 250 R-Fr. RS Olive Branch, Miss. / Olive Branch HS 92 Jevon Banks DE 6-2 300 R-So. 2L Crosby, Miss. / Franklin County HS 93 Cameron Young DT 6-3 315 R-Sr. 3L 94 DT 315 Hattiesburg, Miss. / Oak Grove HS Jaden Crumedy 6-5 Gr. 3L 96 DL 245 HS Birmingham, Ala. / Oak Mountain HS Gavin Nelson 6-5 Fr. 98 6-0 175 HS Concord, Calif. / De La Salle HS Jordan Kennedy K Fr. 99 DL 250 HS Tupelo, Miss. / Tupelo HS Jacarius Clayton 6-6 Fr.

ALPHABETICAL ROSTER

No.	Name	Pos.
8	Jackie Matthews	S
<u>25</u>	Wesley Miller	S
<u>40</u>	Nic Mitchell	LB
<u>52</u>	Khalid Moore	LB
<u>17</u>	Jordan Morant	S
8	Jordan Mosley	WR
96	Gavin Nelson	DL
4	DeCarlos Nicholson	CB
16	DeShawn Page	LB
22	Nathan Pickering	DT
29	Kaydin Pope	WR
12	Shawn Preston Jr.	S
22	Simeon Price	RB
26	J.P. Purvis	LB
89	Ben Raybon	K
76	Albert Reese IV	0L
3	Decamerion Richardson	CB
71	Jim Riley	OL
34	Kione Roberson	RB
12	Sawyer Robertson	QB
55	Rex Robich	LS
18	Justin Robinson	WR
55	Michael Robinson	LB
2	Will Rogers	QB
9	De'Monte Russell	DE
36	Donterry Russell	DL
73	Max Ryan	DL
63	LaQuinston Sharp	OL
20	Alexander Shaw	CB
33	Trent Singleton	S
39	Avery Sledge	LB
57	Cole Smith	OL.
41	Cody Swanson	S
77	Lucas Taylor	OL
0	Rara Thomas	WR
87	Zavion Thomas	WR
34	Sherman Timbs	LB
56	Archer Trafford	<u>LD</u>
11	Jaden Walley	WR
21	-	
	Hunter Washington	<u>S</u> LB
14	Nathaniel Watson	
<u>15</u>	Jake Weir	QB
78	Sam Westmoreland	<u> </u>
2	Tyrus Wheat	LB
85	Austin Williams	WR
28	Brinston Williams	RB
23	Trevion Williams	DL
93	Cameron Young	DT OI
65	JT Zakkak	0L

PRONUNCIATION GUIDE

2	Tyrus Wheat	TIE-russ
3	Decamerion Richardson	Dee-cam-ree-on
5	Lideatrick "Tulu" Griffin	TOO-loo
6	Jamire Calvin	JAH-meer
7	Jo'quavious Marks	jo-QUAY-vee-US
9	Chance Lovertich	LOVE-er-titch
9	De'Monte Russell	Duh-mahn-tay
15	Jake Weir	Ware

27	Esaias Furdge	ee-SIGH-us
29	Massimo Biscardi	Moss-uh-mo
38	Ashtanyrein Duncan	Ash-tuh-nigh-wren
49	Marlon Hauck	Hawk (Like the bird)
50	Matai Mata'afa	Muh-tie Mah-tuh-off-uh
52	Khalid Moore	Kuh-LID
56	Rex Robich	Row-bick
65	JT Zakkak	Zack-ack

68	Gabe Cavazos Jr.	Cuh-vah-zohs
69	Kwatrivous Johnson	Kwa-TRAY-vee-us
83	Marquez Dortch	Mar-qwez
89	Andrew Berquist	Burr-kwist
94 99	Jaden Crumedy	Crum-eh-DEE
99	Jacarius Clayton	Juh-care-ee-us